

CALL NO. <u>318</u> CONTRACT ID. <u>192012</u> <u>VARIOUS COUNTIES</u> FED/STATE PROJECT NUMBER <u>FE01 121 DW19 0120000</u> DESCRIPTION <u>VARIOUS ROUTES IN DISTRICT 12</u> WORK TYPE <u>WATERBOURNE PAINT STRIPING</u> PRIMARY COMPLETION DATE <u>8/15/2019</u>

LETTING DATE: February 22,2019

Sealed Bids will be received electronically through the Bid Express bidding service until 10:00 AM EASTERN STANDARD TIME February 22,2019. Bids will be publicly announced at 10:00 AM EASTERN STANDARD TIME.

NO PLANS ASSOCIATED WITH THIS PROJECT.

REQUIRED BID PROPOSAL GUARANTY: Not less than 5% of the total bid.

TABLE OF CONTENTS

PART I SCOPE OF WORK

- PROJECT(S), COMPLETION DATE(S), & LIQUIDATED DAMAGES
- CONTRACT NOTES
- STATE CONTRACT NOTES
- NATIONAL HIGHWAY
- SPECIAL NOTE(S) APPLICABLE TO PROJECT
- COORDINATION OF WORK WITH OTHER CONTRACTS
- TRAFFIC CONTROL PLAN
- SKETCH MAP(S)
- SUMMARY SHEET(S)
- DETAIL SHEET(S)

PART II SPECIFICATIONS AND STANDARD DRAWINGS

- SPECIFICATIONS REFERENCE
- SUPPLEMENTAL SPECIFICATION
- 2016 STANDARD DRAWINGS THAT APPLY
- CENTERLINE RUMBLE STRIPS
- CENTERLINE RUMBLE STRIP 4 INCH STRIPING
- CENTERLINE RUMBLE STRIP 6 INCH STRIPING
- SHOULDER AND EDGE LINE RUMBLE STRIP DETAILS
- EDGE LINE RUMBLE STRIP DETAILS TWO LANE ROADWAYS
- SHOULDER RUMBLE STRIP DETAILS TWO LANE ROADWAYS
- RUMBLE STRIP DETAILS MULTI-LANE ROADWAYS AND RAMPS

PART III EMPLOYMENT, WAGE AND RECORD REQUIREMENTS

- LABOR AND WAGE REQUIREMENTS
- EXECUTIVE BRANCH CODE OF ETHICS
- KENTUCKY EQUAL EMPLOYMENT OPPORTUNITY ACT OF 1978 LOCALITY / STATE
- PROJECT WAGE RATES / STATE
- PART IV INSURANCE
- PART V BID ITEMS

PART I

SCOPE OF WORK

ADMINISTRATIVE DISTRICT - 12

CONTRACT ID - 192012

FE01 121 DW19 0120000

COUNTY - VARIOUS

PCN - MP12100001912 FE01 121 DW19 0120000

VARIOUS ROUTES IN DISTRICT 12 .WATERBOURNE PAINT STRIPING GEOGRAPHIC COORDINATES LATITUDE 37:38:39.00 LONGITUDE 82:34:42.00

COMPLETION DATE(S):

COMPLETED BY 06/01/2019SPECIFIED COMPLETION DATE - PRIORITY ROUTES5 WORKING DaysREMOVE STRIPING ERRORS RESTRIPING SECTIONS WITH FAILED RETROREFLECTIVITY	COMPLETED BY 08/15/2019	SPECIFIED COMPLETION DATE - ALL ITEMS IN CONTRACT
RESTRIPING SECTIONS WITH	COMPLETED BY 06/01/2019	
	5 WORKING Days	REMOVE STRIPING ERRORS
	15 CALENDAR Days	

CONTRACT NOTES

PROPOSAL ADDENDA

All addenda to this proposal must be applied when calculating bid and certified in the bid packet submitted to the Kentucky Department of Highways. Failure to use the correct and most recent addenda may result in the bid being rejected.

BID SUBMITTAL

Bidder must use the Department's electronic bidding software. The Bidder must download the bid file located on the Bid Express website (www.bidx.com) to prepare a bid packet for submission to the Department. The bidder must submit electronically using Bid Express.

JOINT VENTURE BIDDING

Joint venture bidding is permissible. All companies in the joint venture must be prequalified in one of the work types in the Qualifications for Bidders for the project. The bidders must get a vendor ID for the joint venture from the Division of Construction Procurement and register the joint venture as a bidder on the project. Also, the joint venture must obtain a digital ID from Bid Express to submit a bid. A joint bid bond of 5% may be submitted for both companies or each company may submit a separate bond of 5%.

UNDERGROUND FACILITY DAMAGE PROTECTION

The contractor shall make every effort to protect underground facilities from damage as prescribed in the Underground Facility Damage Protection Act of 1994, Kentucky Revised Statute KRS 367.4901 to 367.4917. It is the contractor's responsibility to determine and take steps necessary to be in compliance with federal and state damage prevention directives. When prescribed in said directives, the contractor shall submit Excavation Locate Requests to the Kentucky Contact Center (KY811) via web ticket entry. The submission of this request does not relieve the contractor from the responsibility of contacting non-member facility owners, whom shall be contacted through their individual Protection Notification Center. Non-compliance with these directives can result in the enforcement of penalties.

REGISTRATION WITH THE SECRETARY OF STATE BY A FOREIGN ENTITY

Pursuant to KRS 176.085(1)(b), an agency, department, office, or political subdivision of the Commonwealth of Kentucky shall not award a state contract to a person that is a foreign entity required by <u>KRS 14A.9-010</u> to obtain a certificate of authority to transact business in the Commonwealth ("certificate") from the Secretary of State under <u>KRS 14A.9-030</u> unless the person produces the certificate within fourteen (14) days of the bid or proposal opening. If the foreign entity is not required to obtain a certificate as provided in <u>KRS 14A.9-010</u>, the foreign entity should identify the applicable exception. Foreign entity is defined within <u>KRS 14A.1-070</u>.

For all foreign entities required to obtain a certificate of authority to transact business in the Commonwealth, if a copy of the certificate is not received by the contracting agency within the time frame identified above, the foreign entity's solicitation response shall be deemed non-responsive or the awarded contract shall be cancelled.

Businesses can register with the Secretary of State at <u>https://secure.kentucky.gov/sos/ftbr/welcome.aspx</u>.

SPECIAL NOTE FOR PROJECT QUESTIONS DURING ADVERTISEMENT

Questions about projects during the advertisement should be submitted in writing to the Division of Construction Procurement. This may be done by fax (502) 564-7299 or email to <u>kytc.projectquestions@ky.gov</u>. The Department will attempt to answer all submitted questions. The Department reserves the right not to answer if the question is not pertinent or does not aid in clarifying the project intent.

The deadline for posting answers will be 3:00 pm Eastern Daylight Time, the day preceding the Letting. Questions may be submitted until this deadline with the understanding that the later a question is submitted, the less likely an answer will be able to be provided.

The questions and answers will be posted for each Letting under the heading "Questions & Answers" on the Construction Procurement website (<u>www.transportation.ky.gov/contract</u>). The answers provided shall be considered part of this Special Note and, in case of a discrepancy, will govern over all other bidding documents.

HARDWOOD REMOVAL RESTRICTIONS

The US Department of Agriculture has imposed a quarantine in Kentucky and several surrounding states, to prevent the spread of an invasive insect, the emerald ash borer. Hardwood cut in conjunction with the project may not be removed from the state. Chipping or burning on site is the preferred method of disposal.

INSTRUCTIONS FOR EXCESS MATERIAL SITES AND BORROW SITES

Identification of excess material sites and borrow sites shall be the responsibility of the Contractor. The Contractor shall be responsible for compliance with all applicable state and federal laws and may wish to consult with the US Fish and Wildlife Service to seek protection under Section 10 of the Endangered Species Act for these activities.

ACCESS TO RECORDS

The contractor, as defined in KRS 45A.030 (9) agrees that the contracting agency, the Finance and Administration Cabinet, the Auditor of Public Accounts, and the Legislative Research Commission, or their duly authorized representatives, shall have access to any books, documents, papers, records, or other evidence, which are directly pertinent to this contract for the purpose of financial audit or program review. Records and other prequalification information confidentially

disclosed as part of the bid process shall not be deemed as directly pertinent to the contract and shall be exempt from disclosure as provided in KRS 61.878(1)(c). The contractor also recognizes that any books, documents, papers, records, or other evidence, received during a financial audit or program review shall be subject to the Kentucky Open Records Act, KRS 61.870 to 61.884.

In the event of a dispute between the contractor and the contracting agency, Attorney General, or the Auditor of Public Accounts over documents that are eligible for production and review, the Finance and Administration Cabinet shall review the dispute and issue a determination, in accordance with Secretary's Order 11-004.

April 30, 2018

SPECIAL NOTE FOR RECIPROCAL PREFERENCE

RECIPROCAL PREFERENCE TO BE GIVEN BY PUBLIC AGENCIES TO RESIDENT BIDDERS

By reference, KRS 45A.490 to 45A.494 are incorporated herein and in compliance regarding the bidders residency. Bidders who want to claim resident bidder status should complete the Affidavit for Claiming Resident Bidder Status along with their bid in the electronic bidding software. Submittal of the Affidavit should be done along the bid in Bid Express.

April 30, 2018

VARIOUS COUNTIES FE01 121 DW19 0120000

NATIONAL HIGHWAY

Be advised that some routes in this project are on the NATIONAL HIGHWAY SYSTEM.

SPECIAL NOTES FOR WATERBORNE PAINT STRIPING AND DURABLE WATERBORNE PAINT STRIPING 2019 DISTRICT WIDE CONTRACTS

DESCRIPTION

Except as specified herein, perform all work according to the Commonwealth of Kentucky, Transportation Cabinet, Department of Highways' <u>2012 Standard Specifications for Road and Bridge Construction</u>; Supplemental Specifications; applicable Standard and Sepia Drawings; applicable Special Notes and Special Provisions; and Kentucky Methods; current editions. Section references are to the Standard Specifications.

SCOPE OF WORK

Furnish and apply waterborne striping paint for 4 inch lines and durable waterborne striping paint for 6 inch lines, reflectorized with glass beads, to the sections of roadway provided in this Contract with an updated listing provided at the pre-construction meeting. This Contract is for the installation of centerlines, lane lines, edgelines, ramp lines, dotted lines and gore markings only. Gore marking materials shall be the same as the mainline of the roadway. Special markings such as stop bars, crosswalks, cross-hatching, railroad markings, etc. are not to be installed under this Contract.

Intersection approach markings such as the edgelines of large painted islands or edgelines on mountable medians may be included at the discretion of the Engineer provided they can be painted by the striping truck. Markings that would require application by equipment other than the striping truck are not to be installed under this Contract.

Retrace existing lines on the listed routes. The Department will pre-mark any section of roadway where there are no existing markings, old markings are no longer visible, or where the existing markings are to be changed. Do not place edge lines on any section of roadway where edgelines do not currently exist without written authorization from the Chief District Engineer.

MATERIALS FOR WATERBORNE AND DURABLE WATERBORNE PAINT STRIPING

<u>PAINT</u>: Furnish paint materials for this project to meet the performance requirements detailed in Sections 842 and 846 of the Standard Specifications, except that yellow composition shall have a contrast ratio at 15 mils wet film thickness of 0.980.

Submit initial samples for each paint formulation for approval prior to initiation of the striping operation. The Contractor's paint manufacturer may submit the initial sample directly to the Department. The Department will obtain subsequent samples of paint in accordance with the

Waterborne & Durable Waterborne Paint Striping Page 2 of 13

Materials Field Sampling Manual when striping operations are in progress. A minimum of one sample will be obtained per color, per truck, per week and shall represent the quantity of striping applied per week. Deductions for application of non-specification paint shall be assessed to the quantity of striping represented by the sample.

<u>BEADS</u>: Use sufficient beads to ensure the pavement marking material meets retroreflectivity requirements. The Department will evaluate beads as part of the installed pavement marking in accordance with Kentucky Method 202 or 203 as applicable. Testing of the coatings, gradation and quality of the product applied shall be the responsibility of the Contractor.

MATERIALS SAMPLING AND ACCEPTANCE

If two or more random samples obtained during striping operations fail to meet minimum compositional requirements, striping operations shall be discontinued at the discretion of the Engineer. In the event striping operations are discontinued, the Department will randomly sample and test each batch of paint the Contractor has in stock at the storage location.

For batches of paint that fail to meet the minimum compositional criteria, the stock material will be rejected. The Contractor will be required to remove all failing paint from his central storage location. Batches that are tested and found to be in compliance with the compositional requirements may be used. After the Department has sampled all of the material at the central storage area, sampling and testing will resume according to the Materials Field Sampling Manual as soon as striping operations resume.

A deduction in payment will be made for any paint used that fails to meet material requirements according to Sections 842 and 846 as applicable.

<u>EQUIPMENT</u>

Each striper shall be equipped with electrical foot counters. The counters shall individually tabulate the amount of footage applied by each striping gun on the carriage, whether solid or dashed. The counters shall be capable of measuring up to six digits and shall have a reset feature. The counters shall be calibrated in the presence of a Department representative to insure an accurate measurement of the paint applied. Perform the calibration prior to starting striping operations and as necessary thereafter. When done, the Department's representative will record the calibrations on the Engineer's Daily Work Report (DWR).

Each striper shall be equipped with an accurate dashing mechanism, capable of being adjusted to retrace existing lane line, dotted lines or centerline markings as directed by the Engineer. The striper shall also be equipped with a detection device that will automatically cutoff the paint guns when a raised or recessed pavement marker is detected in the pavement. The Contractor, at his own expense, shall replace or adequately clean any pavement marker lens that is painted.

Waterborne & Durable Waterborne Paint Striping Page 3 of 13

Equip each striper with a Data Logging System (DLS) that will record operational details during striping operations, store data, and generate and export reports on a daily basis to the manufacturer's secure server. Provide only DLS equipment certified by the manufacturer. Ensure the data is in Microsoft Excel format, or a comma or spaces delimited text file adequate for insertion into a computerized spreadsheet. The DLS shall monitor and report the quantities of paint and beads consumed in line and calculate, in real time, the gallons of paint per mile, average wet film thickness, and pounds of beads per gallon of paint for each line application. The DLS shall monitor and report the ambient temperature, pavement temperature, and paint temperature, and record the data at the beginning of each line application and at a minimum of 1 mile increments during application. The DLS shall be capable of storing and supplying the necessary scaling and calibration parameters to the flow meters, and shall provide a means of adjusting the scaling factor as necessary. The DLS shall include a remote cab mounted display, which shall indicate in real time, payement temperature, application rate of paint in gallons per mile, paint film thickness in mils, and application rate of beads in pounds per gallon. In addition the Contractor's striper shall also be equipped with a calibrated measuring device for monitoring quantities of paint and beads consumed in line.

Export to the secure server a DLS report as raw data, and as an Excel spreadsheet containing the following information: route; the beginning and ending mile points; the beginning and ending coordinates determined by a Global Positioning System receiver with a 16 foot accuracy, and the direction of travel; line type, indicated as CL (Yellow Center Line Double-Solid, Monodirectional passing, or Bi-directional passing); EL (White Edge Line on all roads or Yellow Edge Line on Solid Median Multi-Lane Highways and Interstates); LL (Solid Yellow or White Lane Line to define turn or merge lanes); SK (Dashed Yellow or White Line 10'stripe/30'gap); GM (Gore Marking installed at 2x the Edge Line Width); DTLE (Dashed Yellow or White Line Extension 3'stripe/9'gap); line width; line color; direction of application (this must be indicated for each direction travelled i.e. must include a separate entry for both the North and South directions, cannot be one entry that says direction was North/South); weight of paint applied in pounds or number of strokes counted, appropriate scaling factors; paint film thickness in mils; paint application rate in gallons per mile; bead application rate in pounds per gallon; paint temperature obtained immediately after the heat exchanger; ambient temperature; pavement temperature; and vehicle speed in miles per hour. Report application and temperature data in one-mile increments for each line applied. Provide GPS mapping system that is capable of real time (within 20 minutes) tracking of material application rates, film thickness, beads pounds per gallon, vehicle speed, time, date, project numbers, operator manual data, and color coded alarms for film thickness. Film thickness alarms must have a tolerance of ± 0.5 mils.

Provide access to stored data on a secure password protected website. The Department reserves the right to obtain any and all raw data recorded by the DLS at any time during this Contract. The Engineer may require field verification of the DLS operation and calibration at any time to ensure the accuracy of the DLS data and output. If field personnel suspect that the DLS data and/or output are not accurate, the Engineer may direct additional checks be performed.

Waterborne & Durable Waterborne Paint Striping Page 4 of 13

The secure server shall allow the Department to be able to create a Daily Striping Report which automatically fills from the DLS's data. It shall auto-populate all fields shown on the attached DSR except for Route Type, Mobile, and Corrective Re-stripe. These fields will be drop downs to be chosen by the user. The route length shall be calculated from the GPS data and not the manually entered milepoints. The DSR shall compute the total striped line length in "Totals Summary" once the user picks the "Route Type."

Prior to starting striping operations, make all stripers available at a central location within Kentucky designated by the Department for inspection by the Department for compliance to Kentucky Method 64-267 and DLS requirements. Striping trucks that can fulfill the requirements of this method and these notes will be approved for use on this Contract. Striping trucks that have not been approved for use by Department personnel will not be allowed to stripe as part of this Contract. The Department reserves the right to perform random field verifications of striping equipment during this Contract.

The Engineer may require the Contractor to provide detailed operating instructions from the manufacturer of the striping equipment and/or the DLS if quality or reporting issues arise at any time during the Contract. The Contractor shall then be required to operate the striping equipment within the suggested operating guidelines of the manufacturer, with particular emphasis on the speed of the striping operation, or make other adjustments until the quality of the striping is satisfactory to the Engineer.

The Contractor shall provide a separate sweeping unit powerful enough to remove normal highway dirt and debris. This unit shall not be a part of the striper.

CONSTRUCTION

Except as specified herein apply all striping according to Section 713.

SURFACE PREPARATION

Prepare the pavement surface for the striping operation in accordance with Section 713.03.02. Sweep all pavement surfaces prior to striping and maintain the cleaning operation far enough in advance of the striping operation to prevent any dust from the cleaning operation from mixing with the paint. The sweeper must maintain contact with the roadway. When the Engineer determines abnormal amounts of debris or other material have accumulated beyond the capability of the required sweeping unit which will require shoveling or other means to remove, the Engineer will make arrangements, prior to painting, to have the material removed by the Department or that section of roadway will be deleted from the Contract.

Waterborne & Durable Waterborne Paint Striping Page 5 of 13

QUALITY CONTROL (QC) and QUALITY ASSURANCE (QA)

The Contractor shall designate a Quality Control Coordinator (QCC) for the project who will be the contact person for any questions or concerns regarding the quality of the work performed under this Contract. The QCC shall:

- Hold current qualification from the Department as a Pavement Marking Inspection Technician;
- Plan and oversee the Contractor's evaluation of the lines applied on the project;
- Complete and submit Daily Striping Reports to the Engineer within 24 hours of completion of that days striping;
- Ensure that the DLS manufacturer submits electronic DLS raw data and Excel spreadsheets from the secure server by e-mail, at the e-mail addresses provided at the preconstruction meeting, to designated field personnel no later than the first working day following application of the pavement markings.
- Verify the electronic records are completed and received by the Engineer prior to the records being removed from the pavement marking equipment.
- Coordinate and review or Perform KM-202, for each section of striping and provide completed test reports (electronic copy) along with printouts from the handheld retroreflectometer to the Engineer within one (1) working day of completion (failure to provide the printouts will cause the Department to not accept that section and require corrective work in order to be eligible for the final 50% payment);
- Document all adjustments made to the application process to consistently produce the quality of line desired;
- Notify the Engineer of any changes in the striping work plan that are determined necessary
- Inform and mobilize crews to complete restriping or corrective work (after notification by the Department);
- Supply the appropriate certifications for paint and the DLS to the Engineer assigned to the particular project at the time of sampling;
- Track the quantities of materials supplied by the Contractor's vendors and applied by the painting crew;
- Meet with the Engineer to discuss and/or conduct field reviews on the project throughout the execution of the Contract;
- Perform QC testing in accordance with KM-202 for each section of striping on zones selected by the Department based on KM-64-113 The Department will **NOT** provide advanced notice of the randomly selected zones to the Contractor prior to the striping being placed, but will only provide the locations for each randomly selected zone on the day of the test. The Department's QA inspector will coordinate the date of the test with the Contractor's QCC.

Waterborne & Durable Waterborne Paint Striping Page 6 of 13

At the Pre-construction Conference, the Contractor shall furnish the Department for approval a Quality Control Plan (QCP) that covers in detail the following items:

- The name, address, phone and fax numbers for the QCC;
- The names of individuals other than the QCC taking readings in accordance with KM-202 (these people shall hold qualification from the Department as Pavement Marking Inspection Technicians);
- An overall work plan which states the estimated starting and completion dates for the entire project, the number of crews to be used on the project and a general description of how the project will be completed;
- A description of the striping equipment to be used on the project, including make and model of each striper, minimum and maximum operating speeds, and type of instruments to be used to calibrate the flow of paint and beads;
- The frequency and method to be used to monitor application rates and quality of the line (specifically with regard to retroreflectivity, width, thickness, bead distribution, tracing accuracy, etc.);
- A list of paint(s) and bead(s) to be used in this Contract along with a statement from the paint manufacturer that indicates the recommended minimum and maximum application temperatures for ambient temperature, pavement temperature, paint temperature, and guidelines for any other environmental factors that would adversely affect the successful performance of the paint;
- The contact person, phone, e-mail and fax numbers for reporting claims for paint on vehicles
- A description and product literature of the reflectometer to be used by the Contractor;
- A description, product literature, and manufacturer's certification of the DLS to be used by the Contractor;
- The manufacturer's sampling procedure for sampling paint from the tote.

Obtain the Engineer's acceptance of the Contractor's QCP prior to the start of work. The Department reserves the right to require the Contractor to make changes in the QCP to obtain the quality specified in the Contract.

After acceptance by the Department, the Contractor shall notify the Engineer in writing of any proposed change(s) to the QCP. Proposed changes are subject to acceptance by the Department.

The Department will perform Quality Assurance (QA) testing on (at least) one segment of each section of striping completed by the Contractor. QA testing is intended to verify the Contractor's QC test data. Upon receipt of the Contractor's QC test reports for each section, the QA Inspector will randomly select (at least) one segment for QA evaluation. The Department will **NOT** provide advance notice to the Contractor of the selected segment. The Department will perform the test in accordance with KM-202 with the exception that QA testing will be conducted within the later of 30-60 calendar days after the striping application or 2 weeks of receipt of the Contractor's QC report.

Waterborne & Durable Waterborne Paint Striping Page 7 of 13

The Department will base payment for each section evaluated in accordance with KM-202 on the Contractor's QC test results if the QC and QA mean values for each segment selected for QA testing differ by less than 10% of the QA mean value.

If a dispute should arise regarding the acceptability of the Contractor's QC test results the dispute resolution shall be conducted as follows:

- 1. If the retroreflectivity values obtained during the QA testing within a segment indicate a change in pay quantities (i.e. QC readings are passing and QA readings are failing) and the mean values differ by more than 10% of the QA mean value; additional testing will be required. Discard the original QC and QA test results for the section in question. The QA will randomly establish three new zones, in accordance with KM-113, in each segment within the section in question. The QC and QA will jointly evaluate each new zone within the section in accordance with KM-202 (with the exception of the evaluation period if greater than 60 days). The QC test results for each segment differ by less than 10% of the QA mean value.
- 2. If the variance between QC and QA testing does not indicate a change in the pay quantities for the section (i.e. QC and QA readings are both passing) however, the QC mean values differ by more than 10% of the QA mean value, additional readings will not be required. Accept the QC test results for evaluation of the section. However, additional testing within the section in question should be conducted as soon as possible to determine the cause of the discrepancy. The Contractor and the Engineer shall document the resolution to the discrepancy.
- 3. If resolution to a dispute or variance of QC and QA test results cannot be achieved by the QC and QA, additional testing will be required. Discard the QC and QA test results for the section in question. Additional testing will be conducted by the QC, QA, and representatives of Central Office Division of Materials. Additional testing will be conducted within two weeks of receipt of a written request from the Engineer to the Division of Materials for each section in question. Three new zones, randomly selected in accordance with KM-113, will be established by the QA for each segment of the section in question. Each instrument to be used for testing will be calibrated in the presence of Central Office representatives prior to initiation of testing. The QC, QA and Central Office representatives will obtain readings for each new zone in accordance with KM-202 (with the exception of the evaluation period if greater than 60 days). The QC test results for each segment will be used for evaluation of the section if the OC mean values for each segment differ by less than 10% to the mean value obtained by Central Office. The OA test results for each segment will be used for evaluation of the section if the QC mean values differ by more than 10% to the mean value obtained by Central Office and the QA mean value differs by less than 10% to the Central Office mean value. If neither the QC nor QA mean values meet these requirements, the Central Office mean value for each segment will be used to evaluate the section in question. These results will be final and the basis of payment for the section in question.

Waterborne & Durable Waterborne Paint Striping Page 8 of 13

The Contractor shall incur all costs associated with additional testing performed by Department personnel for dispute resolution that does not result in the use of QC test data as the basis of payment. These costs will include the cost to maintain and control traffic.

The Department reserves the right to take over the QC portion of testing. In the event that the Department exercises this option, the Contractor will incur the cost of testing performed by the Department.

The Department reserves the right to evaluate retroflectivity on designated routes, in whole or in part, in accordance with KM-203. The Department will identify routes or portions of routes to be evaluated in accordance with KM-203. The evaluation of a section in accordance with KM-203 will be conducted at the Departments expense.

The Department will require the Department's approved vendor performing retroflectivity evaluation in accordance with KM-203 to successfully demonstrate compliance to his/her quality control procedures prior to collection of data for this Contract. The Department will select an appropriate test site for demonstration purposes and conduct joint evaluations of both yellow and white longitudinal markings within the test site using approved 30M geometry handheld instruments. The demonstration will be deemed successful if the mean average obtained by the approved vendor differs by less than 10% to the mean average obtained by the Department for each marking evaluated within the test site.

The Department will base payment for each section evaluated in accordance with KM-203 solely on the test results obtained by the Department's approved vendor. Completed test results submitted by the Department's approved vendor will be considered final and are not subject to dispute.

The Department will furnish the Contractor with a blank electronic copy of the Contractors Daily Striping Report (DSR). The Contractor shall complete and furnish this standard DSR to the Engineer's office the next calendar day for each crew for each color and width of line applied. The information on the DSR shall reflect the milepoints and quantities for striping completed for that day and for that crew. The Contractor shall also include with the DSR the certification for the paint used on that day's striping according to Section 842.05 and 846.05, as applicable.

Export DLS reports each calendar day to the manufacturer's secure server. Ensure that the DLS manufacturer submits electronic DLS raw data and Excel spreadsheets from the secure server by e-mail, at the e-mail addresses provided at the preconstruction meeting, to the designated field personnel no later than the first working day following application of the pavement markings. Verify the electronic records are completed and received by the Engineer prior to the records being removed from the pavement marking equipment.

Waterborne & Durable Waterborne Paint Striping Page 9 of 13

APPLICATION OF STRIPING

Roadways shall be marked with 4", 6", 8" and 12" lines as indicated in the summaries and/or as directed by the Engineer. The four-inch line shall be not less than four inches nor more than five inches in width. The six-inch line shall be not less than six inches nor more than seven inches in width. The centerline of all newly applied lines shall be within one inch of the centerline of the existing stripe. Mark all Interstate and Parkway System Routes and other routes listed on the summaries for 6 inch striping using Durable Waterborne Paint meeting the requirements of Section 846, except as specified herein. Mark all other routes with four-inch lines using Waterborne Paint meeting the requirements of Section 842, except as specified herein. Apply Gore area markings at twice the width of the normal line width on that portion of roadway. All lines shall have distinct, clean edges with proper bead distribution across the entire width and length of the line.

Passing zones and lane lines shall be installed as a 10' segment of paint with a 30' gap. The length of the 10' segment shall not be less than 10' nor longer than 10 feet 6 inches. The stripe-gap cycle shall be not less than 39 feet 6 inches and no longer than 40 feet 6 inches.

Apply paint, in a single pass, in accordance with the application rates in Section 713.03.03. Contrary to Section 713.03.03, the Contractor may apply beads at any application rate that meets the retroreflectivity requirements of Section 713.03.05.

The Contractor shall be responsible for protecting the painted line from traffic until dry in order to eliminate tracking. Retroreflectivity readings will be taken on zones with substantial amounts of tracking and the readings will be used in the calculation of payment. If the Contractor elects to use additional traffic control devices beyond what is specified in the TRAFFIC CONTROL PLAN, the additional cost shall be incidental to the bid item "Maintain and Control Traffic".

If the Engineer determines that the quality of the striping applied by the Contractor is unsatisfactory with regard to retroreflectivity, bead distribution, paint thickness, overspray, accuracy of retracing, line width, consistency, tracking, etc., the Engineer may stop the striping operation immediately until the Contractor can demonstrate that the problem has been corrected. If it is determined by the Engineer that the striping is not applied at the specified application rate, restriping will be required.

CLEANING OF APPLIED STRIPING

The Contractor has the option to clean accumulated debris from affected route prior to performing QC testing. Cleaning is defined as a single pass using the broom truck to remove accumulated debris from the affected striping. Notify the Engineer 48 hours prior to performing the cleaning operations.

Waterborne & Durable Waterborne Paint Striping Page 10 of 13

MARKING REMOVAL

The Contractor shall be responsible for all necessary cleanup of any paint or other material that is spilled onto the pavement or elsewhere as a result of his operations and for correcting any striping error (including tracking and rain damage) that the Engineer determines removal to be required. Contrary to Section 713.03.04, remove all striping errors or paint spills by water blasting only (see attached note) at no additional cost to the Department. This removal process shall be performed in a manner that shall not be detrimental to the pavement. Upon notification of a striping error or paint spill by the Engineer, the Contractor shall be required to begin the process of correcting the striping error or paint spill within five (5) working days and shall work continuously to complete the corrective work prior to striping any other section of roadway included in this Contract.

Prior to retracing, the Engineer will notify the Contractor if existing striping errors need to be removed. Contrary to Section 713.03.04, remove all existing striping errors by water blasting only (see attached note). The Department will measure and pay for water blasting removal of existing stripes directed by the Engineer in linear feet.

PAINT ON VEHICLES

The Contractor shall be responsible for addressing disputes with the public regarding paint on vehicles that occur as a result of his operations. All complaints from the public shall be addressed in a timely manner and the Contractor must demonstrate a "good faith" attempt to resolve disputes to the satisfaction of the citizen. However, the Contractor shall have the right to dispute fault and refuse settlement in cases where the Contractor feels that paint on the vehicle was a result of negligence on the part of the citizen. Unresolved disputes involving paint on vehicles shall be handled through the legal system. The Department shall not be held responsible for paint on vehicles under any circumstances.

RETROREFLECTIVITY REQUIREMENTS

The minimum retroreflectivity requirements shall be in accordance with Section 713.03.05A of the Standard Specifications.

Restriping will be required for striping that fails to meet the minimum retroreflectivity requirements. The provisions for restriping are described in the section of this Contract entitled MEASUREMENT AND PAYMENT. Complete the restriping within 15 calendar days after notification by the Engineer except that restriping will be suspended after **October 15, 2019** until the following spring at the discretion of the Engineer. All re-striping not completed by October 15, 2019 will be re-striped at the Engineer's discretion as a priority route in the spring of 2020 and completed by **June 1, 2020**. All aspects of this specification shall apply to lines that are repainted due to failure to meet the requirements of this specification including the retroreflectivity requirements.

Waterborne & Durable Waterborne Paint Striping Page 11 of 13

SCHEDULING

At the Pre-construction conference, the Engineer may provide the Contractor with a list of Priority Routes (not to exceed 10 percent of the total project estimate) which are to be striped prior to June 1, 2019. The painting of all scheduled routes shall be completed by August 15, 2019.

The Contractor shall coordinate the daily striping schedule, one week in advance, with the Engineer. Unless approved by the Engineer, complete all striping in a county, for that type of paint, before starting striping for that type of paint in another county (for this Contract there are four types of paint striping: 4" yellow, 4" white, 6" yellow. and 6" white). The Contractor shall ensure that once striping begins on a section that ALL striping on that section must be completed within one week. Failure to comply with this requirement will result in withholding of pay estimates.

The Engineer may eliminate any route from the schedule at any time prior to striping if it is determined that the route does not require retracing. Also, the Engineer may add additional routes to be striped. The Contractor shall be notified of added routes prior to July 1, 2019.

CONTRACT COMPLETION AND LIQUIDATED DAMAGES

All priority routes shall be striped by June 1, 2019. Contrary to the Standard Specifications, no time extension will be granted for failure to complete striping of these priority routes by the June 1, 2019 milestone completion date. Liquidated damages in the amount specified in Section 108.09 of the Standard Specifications will be assessed for each day that any priority route remains unstriped after June 1, 2019.

Sections that are required to be re-striped due to failure to meet retroreflectivity requirements must be completed within 15 calendar days after notification by the Engineer. The Department will assess Liquidated Damages in the amount specified in Section 108.09 of the Standard Specifications for each day beyond the 15 calendar days that the restriping is not completed and shall accrue until October 15, 2019. Failure to complete all necessary corrective work by the October 15, 2019 deadline will result in no additional payment for the stripe beyond the 50% that was initially paid for the installation of the stripe and payment will be based upon the Payment Schedule. At the Engineer's discretion, necessary corrective work not completed by the October 15, 2019 deadline may be required to be re-striped in the spring of 2020 as a priority route with a completion date of June 1, 2020. Any re-stripe required by the Engineer that is not completed by June 1, 2020 shall accrue liquidated damages until October 15, 2020.

All routes that are required to be striped under this Contract shall be completed by August 15, 2019. Contrary to the Standard Specifications, no time extension will be granted. Liquidated damages will apply in accordance with Section 108.09 of the Standard Specifications for failure to complete the striping by August 15, 2019. Liquidated damages will accrue until October 15, 2019; no striping shall be performed after this date.

Waterborne & Durable Waterborne Paint Striping Page 12 of 13

Remove all striping errors and spills within five (5) working days after notification by the Engineer. Liquidated damages, in the amount specified in Section 108.09 of the Standard Specifications, shall apply for each day beyond the five (5) working days that the Contractor has not begun to correct the striping error/spill or continuously work to complete the corrective work.

The Department will apply all Liquidated Damages accumulatively.

RE-TESTING OF FAILURES

The Department's costs associated with re-testing of striping failures for Kentucky Method 203 shall be reimbursed to the Department by the Contractor. The reimbursement shall include mobilization of the Department's mobile striping vendor's mobile testing machine as well as the current per mile rate for the mobile striping according to the Cabinet's Master Agreement.

MEASUREMENT AND PAYMENT

STRIPING: The Department will measure the paint striping of each type in linear miles of paint stripe. The Department will measure the quantity at twice the rate for a 4-inch line when an 8-inch line is applied or twice the rate for a 6-inch line when a 12-inch line is applied.

The Department will pay 50% of the Contract Unit Bid price for the applicable bid items after application of all striping to a particular section of roadway. Contrary to Section 104.02.02, the overrun and underrun formula shall not apply to this Contract. The remaining payment will be made based upon the following procedure and the Payment Schedule:

- 1. Each section of striping will be evaluated in accordance with KM-202 or KM-203, as applicable, and the QC/QA testing specified herein, for the purpose of evaluating retroreflectivity.
- 2. If a Section is accepted in accordance with the appropriate Kentucky Methods, the Department will make final payment according to the Payment Schedule listed below.
- 3. If a section is not accepted in accordance with the appropriate Kentucky Methods, restripe the entire section within fifteen (15) calendar days after notification by the Engineer subject to the same requirements as the original striping at no additional cost to the Department. If the restriped Section is accepted in accordance with the appropriate Kentucky Methods, the Department will make final payment according to the following Payment Schedule. If the section is not restriped by October 15, 2019, the Department will not make final payment and re-striping may be required in the spring of 2020 where the corrective work will become a priority route and re-striping must be completed by June 1, 2020. If the Engineer does not require re-striping to be completed in the spring of 2020, the Contractor shall accept the deduction in payment for the section that has been determined to be unacceptable.

Waterborne & Durable Waterborne Paint Striping Page 13 of 13

Payment Schedule

	Initial Payment	Final Payment	Total Payment
Section is Accepted	50%	50%	100%
Section is Not Accepted	50%	0%	50%

<u>OUALITY CONTROL</u>: The Department will measure and pay the quantity as one lump sum. The Department will not measure the QCP, the DLS, any actions and personnel required to carry out the QCP, any testing, any testing equipment, or any other work necessary to perform the specified QC/QA procedures for payment, but will consider them incidental to this item of work.

MAINTAIN AND CONTROL TRAFFIC: See Traffic Control Plan.

LAW ENFORCEMENT OFFICER: See Traffic Control Plan.

WATER BLASTING EXISTING STRIPE: See Special Note for Water Blasting Existing Stripe.

SPECIAL NOTE FOR CENTERLINE & EDGELINE RUMBLE STRIPES

Be advised there may be some centerline and edgeline rumble stripes to be retraced. Place centerline rumble stripes according to Standard Drawings TPM-155-02 and TPM-160-02. Place edgeline rumble stripes according to the detail drawings for centerline and edgeline rumble strips. Notify the Engineer if questions arise regarding the striping patterns. If necessary, the Engineer will obtain guidance from the District Traffic Engineer and/or the Division of Traffic.

"

SPECIAL NOTE FOR WATER'BLASTING GZKUVKPI 'STRIPE

Vj ku"Ur gekcn"P qvg"y km"cr r n{ "y j gtg"kpf kecvgf "qp" yj g"r rcpu"qt "kp" yj g"r tqr qucn0" Ugevkqp" tghgtgpegu" j gtgkp" ctg" vq" yj g"F gr ctvo gpvøu" 4234" Uvcpf ctf "Ur gekhkecvkqpu" hqt "Tqcf" cpf " Dtkf i g"Eqpuvt wevkqp0

1.0 DESCRIPTION.""Tgo qxg"r cxgo gpv'uvtkr kpi ."vgo r qtct { "qt "r gto cpgpv."htqo "cur j cnv" qt"eqpetgvg'r cxgo gpv'wukpi "wntc/j ki j "r tguuwtg"y cvgt0'

2.0 MATERIALS AND EQUIPMENT.

2.1 Truck Mounted Ultra-high Pressure Pump and Water Tank.""Wug"c"xtweni' j cxkpi "c"ugr ctcvg" j {f tquvcve" vtcpuo kuukqp"ecr cdrg" qh'ur ggf "kpetgo gpvu" qh" \tilde{O} 8"hqqv'r gt" o kpwg"cv'q gtcvqtøu'f kuetgvkqp0"Wug"c"r wo r "ecr cdrg" qh'f grkxgtkpi "c"o kpko wo "qh'52.222" r uk'vq"c"dwo r gt"o qwpvgf "f geni'eqpvckpkpi "cp"qr gtcvqt "eqpvtqmgf "tqvcvkpi "o cpkhqrf" vj cv'ku" ur ggf "xctkcdrg" wr "vq"cv' ngcuv' 5.222" tr o "cpf" ceegr uu'kpytej cpi gcdrg" y cvgtlgv' pq| | ngu0" Rtqxkf g" cmi pgeguuct {" y cvgtlgv' pq| | ng" ugwr u" cpf " r cvgtpu" vq" gpuvtg" ergcp" uvkhkelgpv' tgo qxcrt/Gpuvtg" y g'f gemøu''f kuej cti g"f kgeuu''y g"y cvgt"cpf "tgo qxcrd'o cvgtkcrilkp"c"o cppgt" y cvklu'pqv'j c| ctf qwu'vq"xgj kengu'qt" gguvtcpu0'

2.2 Water.""Eqphqto "\q"Uge\kqp": 250"

3.0 CONSTRUCTION. Dghqtg"uxctvkpi "y qtm"r tqxkf g" y g"Gpi kpggt" y kj "c"eqpvtcevqt" y qtm"j knqt{"qh'4"r tqlgevu'y j gtg"uvtkr kpi "tgo qxcn'y cu'eqo r ngvgf "ceegr vcdn{"hqt"c"uko krct" v{r g"qh'r cxgo gpv0"Kh'pq"j knqt{"ku'cxckrcdng."eqo r ngvg"3.222"hpgct"hggv'qh'uvtkr kpi "tgo qxcn" cpf "qdvckp" y g"Gpi kpggtøu'cr r tqxcn'dghqtg"eqpvkpvkpi 0'

Eqpf wev'uvtkr kpi "tgo qxcrl'wpf gt "ncpg"enquwtgu"o ggykpi "yj g"eqpf kkqpu"qh'yj g"O WVEF" cpf "Mgpwent "Ucpf ctf "F tcy kpi u"cpf "Ur gekheckqpu0'Y cygtdncuv"vq"tgo qxg"ygo r qtct {"qt" r gto cpgpv"uvtkr kpi "eqo r ngygt "cu"yj g"Gpi kpggt"f ktgevt0""F q"pqv"f co ci g"yj g"r cxgo gpv"kp" cp{"y c{"cpf"r tqygev"cm"lqkpv"ugcnt0"Ki"f co ci g"ku"qdugtxgf."uvqr "yj g"tgo qxcn"r tqeguu"wpvki" yj g"qr gtcvqt"ecp"o cng"ej cpi gu"cpf "f go qpuvtcvg"ceegr vcdng"uvtkr kpi "tgo qxcn0"Tgr ckt"cp{" f co ci g"vq"yj g"r cxgo gpv0'Xcewwo "cm"o ctmkpi "o cygtkcn"cpf "tgo qxcn"f gdtku"eqpewttgpvn{" y kj "yj g"dncuvkpi "qr gtcvkqp0'

4.0 MEASUREMENT."Vj g"F gr ctvo gpv"y kni'o gcuvtg"yj g"s vcpvkv{ "kp"nkpgct"hggv0'Y j gp" yj g"tgo qxcn'ctgcøu"y kf yj "gzeggf u": "kpej gu"cpf "c"ugeqpf "r cuu"ku"tgs vktgf ."vj g"F gr ctvo gpv" y kni'o gcuvtg" yj g"ngpi yj "qh" yj g"cf f kkqpcn'r cuu"hqt "Rc{o gpv0" Vj g"F gr ctvo gpv" y kni'pqv" o gcuvtg"hqt "r c{o gpv"cf f kkqpcn'r cuugu"hqt "y kf yj u"qh": "kpej gu"qt "nguu"qt "r cuugu" q"hwt yj gt" gtcf kecvg" o ctnkpi u0'Vj g"F gr ctvo gpv" y kni'pqv" o gcuvtg"tgr ckt "qh"f co ci gf "r cxgo gpv"hqt" r c{o gpv"cpf "y kni'eqpukf gt"kv'kpekf gpvcn'vq''yj ku'kgo "qh'y qtn0"

5.0 PAYMENT. Vj g"F gr ct vo gpv"y km"o cmg"r c {o gpv"hqt" vj g"eqo r mygf "cpf "ceegr vgf " s vcpvkskgu"vpf gt "vj g"hqmqy kpi <

 Eqf g''
 Rc { 'Kgo '''
 "
 Rc { 'Wpkv

 44886GP ''''''Y cvgt 'Drcuvkpi 'Gz kuvkpi 'Uvt kr g''''''''Nkpgct ''Hqqv''

Vj g"F gr ctvo gpv'y km'eqpukf gt"r c{o gpv"cu"hvm'eqo r gpucvkqp"hqt"cm'y qtm'tgs vktgf "vpf gt" y ku'pqvg0'

Qevqdgt'52.''4234''

SPECIAL NOTE FOR PROJECTS TO BE RESURFACED IN 2019

Be advised that some projects listed herein may be scheduled for resurfacing in 2019. The Engineer may delete the striping on these routes from this Contract.

COORDINATION OF WORK WITH OTHERS

Be advised, the Department may issue permits for work on the Department's right of way adjacent to or within the limits of this project. See Sections 107.06 and 107.14. The Engineer will coordinate the work of the Contractor and the permit holders.

Be advised, there may be an active project(s) adjacent to or within this project. The Engineer will coordinate the work of the Contractors. See Section 105.06.

Be advised the Department may be performing work adjacent to or within this project. The Engineer will coordinate the Department's operations with the Contractor's work. See Section 105.11.

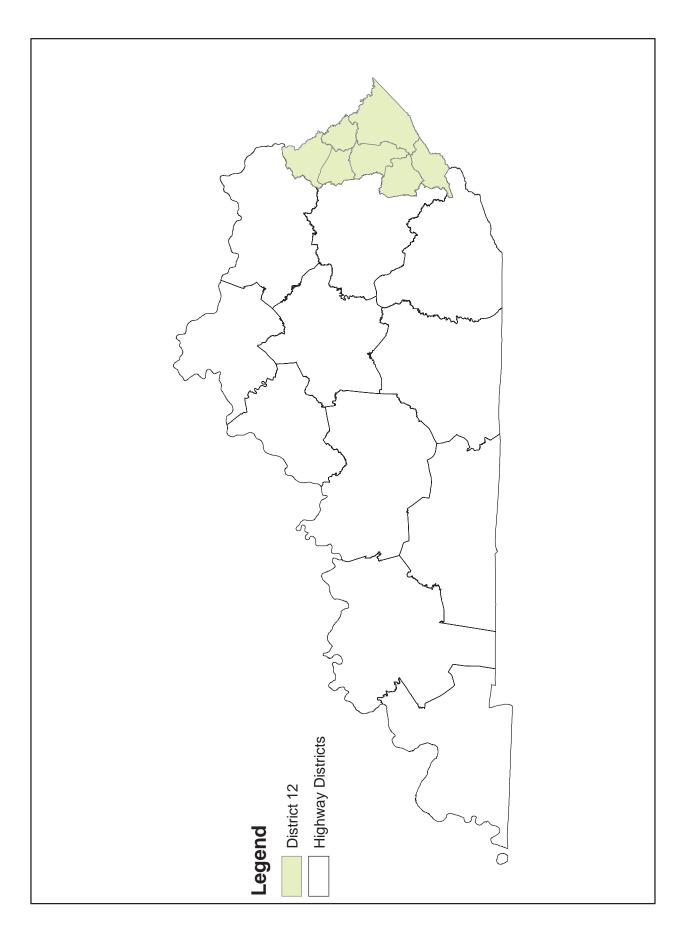
The Department will not grant any time extension or monetary consideration, and will not consider any claims if the Contractor's forces are delayed in their operations.

TRAFFIC CONTROL PLAN DURABLE WATERBORNE AND WATERBORNE PAINT STRIPING

- 1. Maintain and Control Traffic in accordance with the <u>Standard Specifications for</u> <u>Road and Bridge Construction</u>, Supplemental Specification, Standard and Sepia Drawings, and the <u>MUTCD</u>, current editions.
- 2. Contrary to Section 112, include all items necessary to maintain and control traffic in the lump sum bid item "Maintain and Control Traffic". The Department will measure and pay only the bid items listed; consider all other work and necessary items to be incidental to the listed bid items. The Department will measure and pay "Maintain and Control Traffic" as one lump sum.
- 3. Maintain possession of all temporary traffic control items, devices, materials, and incidentals, unless otherwise specified in the proposal, when no longer needed.
- 4. If the Contractor desires to deviate from the traffic control scheme outlined in the Standard Drawings, prepare an alternate plan and present it in writing to the Engineer. Do not use the alternate plan until reviewed and approved by the District Engineer and the Divisions of Construction, Maintenance, and Traffic Operations.
- 5. Provide for the Contractor's vehicles to always move with and not across or against the flow of traffic. Do not allow vehicles to make U-turns at any location. Do not allow the striper to stop and back down the road or ramps to stripe gore lines and turn lanes. Require vehicles to enter or leave work areas in a manner that will not be hazardous to, or interfere with, normal traffic flow. Do not allow vehicles to park or stop within the right-of-way except within work areas designated by the Engineer. Do not allow personal vehicles to park within the right-of-way except in specific areas designated by the Engineer.
- 6. Do not allow the paint supply truck to operate as one of the traffic control vehicles shown on the Standard Drawings. If one of the required traffic control vehicles experiences mechanical problems or for some other reason is not available to remain in position as shown in the traffic control scheme, cease the striping operation until all required vehicles are in place.
- 7. Do not perform striping operations on any roadway during the peak times of the day, holiday periods, or special events as determined by the Engineer.
- 8. On two-lane, two-way highways, make provisions to the satisfaction of the Engineer to periodically allow traffic to safely pass the train of vehicles in the striping operation.

Traffic Control Plan Durable Waterborne & Waterborne Paint Striping Page 2 of 2

- 9. In low speed, urban situations, the Engineer may permit the Contractor to delete the intermediate trail vehicle between the striper and the final trail vehicle shown on the Standard Drawings.
- 10. If requested by the Contractor, the Engineer may approve Law Enforcement Officer Police Support on Interstate highways when striping operations are taking place. If the Contractor requests Law Enforcement Officer Police Support on other than Interstate Highways, provide written justification for the Engineer's approval. If approved, provide two (2) police support units for each lane closure, each unit consisting of an off-duty law enforcement officer from any police agency having lawful jurisdiction and a police car equipped with externally mounted flashing blue lights. Place the police support unit at locations determined by the Engineer. The Department will measure and pay for each approved individual police support unit on a per hour basis for the officer with the police vehicle.



MILEPOINTS ROADWAY **4" LINE** EDGE COUNTY ROUTE COMMENTS BEGIN END MILES YELLOW WHITE LINES KΥ 0.000 4.585 SKIP FLOYD 4.585 9.170 Yes 3 KΥ 0.000 12.787 12.787 SKIP FLOYD 7 25.574 Yes FLOYD KY 80 S 0.000 0.222 0.222 SKIP 0.444 Yes KΥ 12.517 FLOYD 114 0.000 12.517 SKIP 25.034 Yes 0.000 12.575 FLOYD KY 302 12.575 25.150 SKIP Yes FLOYD KY 8.160 8.160 SKIP 404 0.000 16.320 Yes FLOYD KY 550 0.000 4.575 4.575 SKIP 9.150 Yes FLOYD KY 680 10.457 14.388 3.931 SKIP 7.862 Yes FLOYD KY 777 8.065 8.995 0.930 SKIP 1.860 Yes FLOYD KY 979 0.000 18.447 18.447 36.894 SKIP Yes FLOYD KY 1428 0.000 15.153 15.153 SKIP 30.306 Yes KΥ 1428 15.153 16.802 3.710 FLOYD 1.649 SKIP Yes 3-Lane 17.257 0.455 FLOYD KY 1428 16.802 SKIP 0.910 Yes FLOYD KY 2555 0.000 2.344 2.344 SKIP 4.688 Yes FLOYD KΥ 3024 0.000 2.975 2.975 SKIP 5.950 Yes 2.201 2.652 FLOYD KY 3051 0.451 SKIP 0.902 Yes 1.265 SKIP 2.530 FLOYD KY 3188 0.000 1.265 Yes N/A FLOYD KΥ 3190 0.000 0.498 0.498 0.996 No JOHNSON KY 11.872 13.699 1.827 SKIP 40 4.111 Yes 3-lane JOHNSON KY 40 13.699 23.269 9.570 SKIP 19.140 Yes JOHNSON KY 172 0.000 12.370 12.370 24.740 SKIP Yes JOHNSON KΥ 302 0.000 6.486 6.486 SKIP 12.972 Yes JOHNSON KY 321 0.000 7.133 7.133 SKIP 14.266 Yes JOHNSON KY 321 7.133 8.791 1.658 SKIP 3.731 Yes 9.562 JOHNSON KΥ 321 8.791 0.771 SKIP 2.005 Yes 4-Lane 0.000 4.575 JOHNSON KY 581 4.575 SKIP 9.150 Yes 1.165 JOHNSON KY 825 0.000 1.165 N/A 2.330 Yes JOHNSON KY 825 1.165 1.417 0.252 0.504 0.504 Yes JOHNSON KY 825 1.417 5.115 3.698 N/A 7.396 Yes JOHNSON KY 825 5.115 14.105 8.990 17.980 N/A No JOHNSON KY 1107 0.000 3.329 3.329 6.658 N/A No JOHNSON KY 1107 3.329 4.988 1.659 3.318 3.318 Yes KΥ 6.483 1.495 N/A JOHNSON 1107 4.988 2.990 No JOHNSON KY 1145 0.000 0.280 0.280 SKIP 0.560 Yes 1145 0.280 1.918 Yes JOHNSON KY 1.239 0.959 N/A JOHNSON KY 1428 2.897 3.290 0.393 0.786 N/A No JOHNSON KY 1624 0.000 3.020 3.020 6.040 N/A No JOHNSON KY 2318 0.000 0.150 0.150 N/A 0.300 Yes JOHNSON KY 2333 0.000 0.647 0.647 1.294 N/A No JOHNSON KY 2378 0.000 0.125 0.125 0.250 N/A No JOHNSON 0.000 2.191 2.191 4.382 SKIP KY 2381 Yes JOHNSON KY 2560 0.000 0.423 0.423 0.846 N/A No KΥ 0.000 9.329 9.329 SKIP KNOTT 15 18.658 Yes KNOTT KΥ 550 0.000 26.557 26.557 53.114 SKIP Yes KNOTT KY 582 0.000 12.729 25.458 SKIP 12.729 Yes KY 0.000 14.160 SKIP KNOTT 899 14.160 28.320 Yes

2019 WATERBORNE PAINT STRIPING - DISTRICT 12 MP SYSTEM - 4 INCH LINES

2019 WATERBORNE PAINT STRIPING - DISTRICT 12 MP SYSTEM - 4 INCH LINES

			MILEP	OINTS	ROADWAY	<u>4" I</u>	INE	EDGE	
COUNTY	R	OUTE	BEGIN	END	MILES	YELLOW	WHITE	LINES	COMMENTS
LAWRENCE	KY	3	0.000	34.479	34.479	SKIP	68.958	Yes	
LAWRENCE	KY	3 S	0.000	0.135	0.135	SKIP	0.270	Yes	
LAWRENCE	KY	32 C	0.000	0.234	0.234	SKIP	0.468	Yes	
LAWRENCE	KY	201	0.000	18.069	18.069	SKIP	36.138	Yes	
LAWRENCE	KY	644	0.000	2.821	2.821	5.642	N/A	No	
LAWRENCE	KY	2563	0.000	0.348	0.348	0.696	N/A	No	
LAWRENCE	KY	2566	0.000	1.110	1.110	2.220	N/A	No	
LAWRENCE	N1	2300	0.000	1.110	1.110	2.220		NO	
LETCHER	US	119	0.000	19.189	19.189	SKIP	38.378	Yes	
LETCHER	US	119	19.189	20.298	1.109	SKIP	2.883	Yes	4-Lane
LETCHER	US	119	20.298	24.074	3.776	SKIP	7.552	Yes	
LETCHER	US	119	24.074	25.515	1.441	SKIP	3.747	Yes	4-Lane
LETCHER	US	119	25.515	27.922	2.407	SKIP	5.416	Yes	3-Lane
LETCHER	KY	7	0.000	27.564	27.564	55.128	SKIP	Yes	
LETCHER	KY	15	0.000	2.319	2.319	SKIP	5.218	Yes	Part 3-Lane
LETCHER	KY	15	2.319	6.225	3.906	SKIP	7.812	Yes	
LETCHER	KY	15	6.225	9.216	2.991	SKIP	5.982	Yes	
LETCHER	KY	15	9.216	10.675	1.459	SKIP	3.283	Yes	Part 3-Lane
LETCHER	KY	113	2.505	4.449	1.944	3.888	N/A	No	
LETCHER	KY	160	0.000	1.854	1.854	SKIP	3.708	Yes	
LETCHER	KY	160	15.376	21.843	6.467	SKIP	12.934	Yes	
LETCHER	KY	317	0.000	8.936	8.936	SKIP	17.872	Yes	
LETCHER	KY	343	0.000	0.075	0.075	0.150	N/A	No	
LETCHER	KY	343	3.695	4.225	0.530	N/A	1.060	Yes	
LETCHER	KY	463	0.000	3.307	3.307	6.614	6.614	Yes	
LETCHER	KY	588	0.000	0.185	0.185	0.370	N/A	No	
LETCHER	KY	588	0.185	2.710	2.525	N/A	5.050	Yes	
LETCHER	KY	588	2.710	5.009	2.299	4.598	N/A	No	
LETCHER	KY	588	7.495	11.197	3.702	7.404	N/A	No	
LETCHER	KY	803	0.000	1.200	1.200	2.400	N/A	No	
LETCHER	KY	805	0.000	13.677	13.677	27.354	SKIP	Yes	
LETCHER	KY	931	0.000	18.388	18.388	SKIP	36.776	Yes	
LETCHER	KY	1862	3.150	3.800	0.650	N/A	1.300	Yes	
LETCHER	KY	1862	3.800	8.000	4.200	8.400	N/A	No	
LETCHER	KY	1862	9.200	9.763	0.563	1.126	N/A	No	
LETCHER	KY	2550	0.000	0.950	0.950	1.900	N/A	No	
LETCHER	KY	3073	0.000	1.380	1.380	2.760	N/A	No	
LETCHER	KY	3401	0.000	0.938	0.938	1.876	N/A	Yes	
LETOHER	KI.	5401	0.000	0.550	0.330	1.070	11/A	163	
MARTIN	KY	3	10.019	21.235	11.216	SKIP	22.432	Yes	
MARTIN	KY	40	0.000	20.266	20.266	SKIP	40.532	Yes	
MARTIN	KY	292	0.000	13.160	13.160	SKIP	26.320	Yes	
MARTIN	KY	645	0.000	9.177	9.177	SKIP	23.860	Yes	4-Lane
MARTIN	KY	908	5.711	11.028	5.317	10.634	N/A	No	
MARTIN	KY	1714	5.150	10.762	5.612	11.224	SKIP	Yes	
MARTIN	KY	2032	0.000	4.525	4.525	SKIP	9.050	Yes	

	_		MILEP	OINTS	ROADWAY	4" L	INE	EDGE	
COUNTY	R	OUTE	BEGIN	END	MILES	YELLOW	WHITE	LINES	COMMENTS
PIKE	US	23	0.000	26.284	26.284	52.568	SKIP	Yes	4-Lane
PIKE	US	23	26.284	29.850	3.566	7.132	SKIP	Yes	6-Lane
PIKE	US	23	29.850	32.828	2.978	5.956	SKIP	Yes	4-Lane
PIKE	US	119	0.000	2.672	3.558	7.116	SKIP	Yes	4-Lane
PIKE	US	119	2.672	10.640	7.968	15.936	SKIP	Yes	4-Lane
PIKE	US	119	4.698	4.942	0.244	0.488	SKIP	Yes	4-Lane 1441 Bridge
PIKE	US	119	6.160	6.364	0.204	0.408	SKIP	Yes	4-Lane Win Br Brg
PIKE	US	119	7.873	8.138	0.265	0.530	SKIP	Yes	4-Lane 194 Bridge
PIKE	US	119	9.463	9.578	0.115	0.230	SKIP	Yes	4-Lane 1426 Bridge
PIKE	US	119	10.640	13.507	2.867	5.734	SKIP	Yes	4-Lane
PIKE	US	119	13.507	16.929	3.422	6.844	SKIP	Yes	4-Lane
PIKE	US	119	16.929	18.720	1.791	3.582	SKIP	Yes	4-Lane
PIKE	US	119	18.720	25.721	7.001	14.002	SKIP	Yes	4-Lane
PIKE	US	119 S	0.000	0.056	0.056	0.112	SKIP	Yes	
PIKE	US	460	0.000	25.345	25.345	50.690	SKIP	Yes	Part 3-Lane
PIKE	KY	122	0.000	5.100	5.100	10.200	SKIP	Yes	
PIKE	KY	122	5.100	6.800	1.700	SKIP	3.400	Yes	
PIKE	KY	122	10.370	15.942	5.572	11.144	SKIP	Yes	
PIKE	KY	194	6.141	72.819	66.678	SKIP	133.356	Yes	
PIKE	KY	195	5.340	11.560	6.220	12.440	SKIP	Yes	
PIKE	KY	197	0.000	16.620	16.620	33.240	SKIP	Yes	
PIKE	KY	199	8.226	9.876	1.650	3.300	SKIP	Yes	
PIKE	KY	199	9.876	10.060	0.184	0.368	SKIP	Yes	
PIKE	KY	199	10.060	11.444	1.384	2.768	SKIP	Yes	
PIKE	KY	292	5.058	12.866	7.808	SKIP	15.616	Yes	
PIKE	KY	319	0.000	4.600	4.600	9.200	SKIP	Yes	
PIKE	KY	610	0.000	8.944	8.944	17.888	SKIP	Yes	
PIKE	KY	805	0.000	6.860	6.860	13.720	SKIP	Yes	
PIKE	KY	1056	7.614	11.716	4.102	SKIP	8.204	Yes	
PIKE	KY	1384	0.000	0.200	0.200	SKIP	0.400	Yes	
PIKE	KY	1384	4.995	6.787	1.792	SKIP	3.584	Yes	
PIKE	KY	1384	6.787	7.539	0.752	SKIP	1.955	Yes	4-Lane
PIKE	KY	1441	6.531	9.161	2.630	5.260	N/A	No	
PIKE	KY	1441	9.161	11.816	2.655	5.310	SKIP	Yes	
PIKE	KY	1469	5.230	14.102	8.872	17.744	SKIP	Yes	
PIKE	KY	1499	0.000	6.100	6.100	12.200	SKIP	Yes	
PIKE	KY	3218	0.000	3.247	3.247	6.494	SKIP	Yes	
PIKE	KY	3220	0.000	4.081	4.081	SKIP	8.162	Yes	
PIKE	KY	3495	0.000	0.816	0.816	1.632	SKIP	Yes	
PIKE	KY	3501	0.000	0.629	0.629	SKIP	1.258	Yes	
			I						

2019 WATERBORNE PAINT STRIPING - DISTRICT 12 MP SYSTEM - 4 INCH LINES

TOTAL MP SYSTEM 4 INCH LINES

760.720 772.572 770.084

NOTES: 1. 4 INCH LINES - SECTION 842

2. ESTIMATED QUANTITIES ONLY. RETRACE AS DIRECTED BY THE ENGINEER. THE DEPARTMENT WILL MEASURE AND PAY ONLY ACTUAL QUANTITIES TRACED.

2019 WATERBORNE PAINT STRIPING - DISTRICT 12 RS SYSTEM - 4 INCH LINES

			MILEP	OINTS	ROADWAY	4" L	INE*	EDGE	
COUNTY	R	OUTE	BEGIN	END	MILES	YELLOW	WHITE	LINES	COMMENTS
FLOYD	KY	306	0.401	2.088	1.687	3.374	N/A	No	
FLOYD	KY	1426	0.000	14.258	14.258	28.516	SKIP	Yes	
FLOYD	KY	1427	0.000	4.580	4.580	N/A	9.160	Yes	
FLOYD	KY	3382	0.000	0.490	0.490	N/A	0.980	Yes	
FLOYD	KY	3383	0.000	0.888	0.888	N/A	1.776	Yes	
FLOYD	KY	3384	0.000	1.700	1.700	N/A	3.400	Yes	
FLOYD	KY	3384	1.700	1.922	0.222	0.444	0.444	Yes	
FLOYD	KY	3385	0.000	4.282	4.282	N/A	8.564	Yes	
FLOYD	KY	3386	0.000	3.350	3.350	N/A	6.700	Yes	
	тот	AL FLOY	D RS		31.457	32.334	31.024		
		504	0 770	44.000	4 400			X	
JOHNSON	KY	581	6.776	11.209	4.433	N/A	8.866	Yes	
JOHNSON	KY	993	0.000	1.290	1.290	N/A	2.580	Yes	
JOHNSON	KY	1100	0.000	0.334	0.334	0.668	N/A	No	
JOHNSON	KY	1559	0.000	1.933	1.933	N/A	3.866	Yes	
JOHNSON JOHNSON	KY KY	1750 2039	0.000	3.980 3.031	3.980 3.031	7.960 6.062	N/A N/A	No No	
JOHNSON	KY	2039	0.000	0.180	0.180	0.360	0.360	Yes	
JOHNSON	KY	2040	0.000	2.990	2.810	N/A	5.620	Yes	
JOHNSON	KY	2040	2.990	3.229	0.239	0.478	0.478	Yes	
JOHNSON	KY	3389	0.000	0.822	0.239	N/A	1.644	Yes	
				0.022	19.052	15.528	23.414	163	
					13.032	10.020	20.414		
KNOTT	ΚY	160	12.960	15.682	2.722	N/A	5.444	Yes	
KNOTT	KY	721	0.000	6.600	6.600	N/A	13.200	Yes	
KNOTT	KY	1091	0.000	2.178	2.178	4.356	N/A	No	
KNOTT	KY	1098	0.000	11.904	11.904	23.808	N/A	No	
KNOTT	KY	1098	11.904	16.105	4.201	8.402	N/A	No	
KNOTT	KY	1102	0.000	2.686	2.686	N/A	5.372	Yes	
KNOTT	KY	3392	0.000	2.795	2.795	N/A	5.590	Yes	
KNOTT	KY	3392	2.795	2.896	0.101	0.202	0.202	Yes	
	тот	AL KNOT	TRS		33.187	36.768	29.808		
LAWRENCE	KY	469	0.000	2.002	2.002	4.004	4.004	Yes	
LAWRENCE	KY	1715	0.000	5.600	5.600	11.200	N/A	No	
LAWRENCE	KY	1760	0.000	5.400	5.400	10.800	N/A	No	
LAWRENCE	KY		7.430	9.630			N/A	No	
LAWRENCE	KY	2037	0.000	3.623	3.623	N/A	7.246	Yes	
LAWRENCE	KY	3395	0.000	1.354	1.354	N/A	2.708	Yes	
LAWRENCE	KY	3396	0.000	0.125		0.250	0.250	Yes	
LAWRENCE	KY	3396	0.125	2.424	2.299	N/A	4.598	Yes	
LAWRENCE	KY	3397	0.000	1.573	1.573	N/A	3.146	Yes	
LAWRENCE	KY	3399	0.000	3.615	3.615	N/A	7.230	Yes	
	OTAL	LAWREN	ICE RS		27.791	30.654	29.182		

2019 WATERBORNE PAINT STRIPING - DISTRICT 12 RS SYSTEM - 4 INCH LINES

			MILEP		ROADWAY	4" I	INE*	EDGE	
COUNTY	R	OUTE	BEGIN	END	MILES	YELLOW	WHITE	LINES	COMMENTS
LETCHER	KY	113	0.000	4.000	4.000	8.000	N/A	No	
LETCHER	KY	343	0.000	3.700	3.700	7.400	7.400	Yes	
LETCHER	KY	343	3.700	4.225	0.525	N/A	1.050	Yes	
LETCHER	KY	932	0.000	5.148	5.148	10.296	N/A	No	
LETCHER	KY	1410	0.000	1.557	1.557	3.114	N/A	No	
LETCHER	KY	1469	0.000	2.416	2.416	N/A	4.832	Yes	
LETCHER	KY	1862	0.000	1.502	1.502	N/A	3.004	Yes	
LETCHER	KY	2034	1.895	4.867	2.972	N/A	5.944	Yes	
LETCHER	KY	2545	0.600	2.101	1.501	3.002	SKIP	Yes	
LETCHER	KY	3404	0.135	0.799	0.664	1.328	N/A	No	
	1	L LETCH	1 1		23.985	33.140	22.230		
MARTIN	KY	292	13.160	15.727	2.567	5.134	SKIP	Yes	
MARTIN	KY	292	15.727	26.080	10.353	20.706	N/A	No	
MARTIN	KY	292	26.080	28.900	2.820	5.640	SKIP	Yes	
MARTIN	KY	908	0.000	1.200	1.200	N/A	2.400	Yes	
MARTIN	KY	908	1.200	5.420	4.220	8.440	N/A	No	
MARTIN	KY	1224	0.000	0.800	0.800	N/A	1.600	Yes	
MARTIN	KY	1224	0.800	5.160	4.360	8.720	N/A	No	
MARTIN	KY	1439	0.000	0.165	0.165	N/A	0.330	Yes	
MARTIN	KY	1439	0.165	4.545	4.380	8.760	N/A	No	
MARTIN	KY	1714	0.000	1.225	1.225	N/A	2.450	Yes	
MARTIN	KY	3411	0.000	0.490	0.490	N/A	0.980	Yes	
MARTIN	KY	3412	0.000	1.440	1.440	N/A	2.880	Yes	
				1.440	34.020	57.400	10.640	100	
					04.020	07.400	10.040		
PIKE	ΚY	199	5.676	6.597	0.921	N/A	1.842	Yes	
PIKE	KY	366	0.000	0.350	0.350	0.700	N/A	No	
PIKE	KY	611	0.000	5.993	5.993	N/A	11.986	Yes	
PIKE	KY	612	0.000	8.636	8.636	17.272	N/A	No	
PIKE	KY	881	5.925	10.870	4.945	N/A	9.890	Yes	
PIKE	KY	1056	0.000	0.200	0.200	0.400	0.400	Yes	
PIKE	KY	1056	0.200	4.651	4.451	8.902	N/A	No	
PIKE	KY	1373	0.000	6.706	6.706	N/A	13.412	Yes	
PIKE	KY	1373	6.706	9.752	3.046	6.092	N/A	No	
PIKE	KY	1426	0.000	2.000	2.000	N/A	4.000	Yes	
PIKE	KY		1.825	6.531	4.706	N/A	9.412	Yes	
PIKE	KY	1758	3.715	7.552	3.837	N/A	7.674	Yes	
PIKE	KY	1758	6.580	7.552	0.972	1.944	N/A	No	
PIKE	KY	2059	0.000	7.800	7.800	N/A	15.600	Yes	
PIKE	KY	2061	0.000	7.140	7.140	14.280	N/A	No	
PIKE	KY	2062	0.000	3.132	3.132	6.264	N/A	No	
PIKE	KY	3227	1.576	8.042	6.466	N/A	12.932	Yes	
PIKE	KY	3415	0.000	2.837	2.837	5.674	N/A	No	
PIKE	KY	3416	0.000	1.669	1.669	3.338	N/A	No	
PIKE	KY	3418	0.000	10.100	10.100	N/A	20.200	Yes	
PIKE	KY	3527	0.000	0.610	0.610	1.220	SKIP	Yes	
		TAL PIKE			86.517	66.086	107.348		

NOTES: 1. 4 INCH LINES - SECTION 842

2. ESTIMATED QUANTITIES ONLY. RETRACE AS DIRECTED BY THE ENGINEER. THE DEPARTMENT WILL MEASURE AND PAY ONLY ACTUAL QUANTITIES TRACED.

port
Re
ping
, Stri
Daily

Add More Rows to	Information
Clear Boute Information	
l lear Inetructione	

Route

	•
	-
	•
-	
	•

2 E: District Wide Striping E: E: E: F: Permanent ACEPT AT 50% PAY I: ACEPT AT 50% PAY I: ACEPT AT 50% PAY I:	Ē				ctor & Di	Contractor & District Information	ormation							
Induction of the product of		2	CONTRACTOR											
Director Vide Original constrained Director Vide Original Constraine Director Vide Original Constrained														
Image: constrained by the constrained b	PROJECT TYPE:													
mutuality mutuality 0 Mutuality	FUNDING STRIP:													
0 1	CONTRACT ID:													
Emotion Demotion 0 Monot 0 CUTATION ACPAINTION ACPAINTION ACPAINTION ACPAINTION	APPLICATION DATE:													
1 1 0 402F14 500 MV 4000 MV	APPLICATION TYPE:													
0 0010 0	FIRST DAY TO TEST:													
Activity Model Activi	LAST DAY TO TEST:													
Alter interview Alter interview none love love <thlow< th=""> love lov</thlow<>	SECTION STATUS:													
Motion Include Include <t< td=""><td></td><td></td><td></td><td></td><td>Route Ir</td><td>nformatio</td><td>u</td><td></td><td></td><td></td><td></td><td></td><td></td><td></td></t<>					Route Ir	nformatio	u							
	County	Route	Direction	Color	Width	Line Type	Starting Milepoint	Ending Milepoint	Striped Line Length (Miles)	Route Length (Miles)			Mobile (KM C 203)?	orrective Re- stripe?
1 2 2 2 2 2 2 2 2 2										0.000				
										0.000				
$ \left \begin{array}{c c c c c c c c c c c c c c c c c c c $										0.000				
										0.000				
1 1 1 1 1 1 1 1 1										0.000				
$ \begin{array}{ c c c c c c c c c c c c c c c c c c c$										0.000				
$ \left \begin{array}{c c c c c c c c c c c c c c c c c c c $										0.000				
= 1 + 1 + 1 + 1 + 1 + 1 + 1 + 1 + 1 + 1										0.000				
$ \ \ \ \ \ \ \ \ \ \ \ \ \ $										0.000				
$ \left \begin{array}{c c c c c c c c c c c c c c c c c c c $										0.000				
$ \left \begin{array}{c c c c c c c c c c c c c c c c c c c $										0.000				
$ \left \begin{array}{c c c c c c c c c c c c c c c c c c c $										0.000				
$ \left \begin{array}{c c c c c c c c c c c c c c c c c c c $										0.000				
$ \left \begin{array}{c c c c c c c c c c c c c c c c c c c $										0.000				
$ \left \begin{array}{c c c c c c c c c c c c c c c c c c c $										0.000				
										0.000				
										0.000				
$ \begin{array}{ c c c c c c c c c c c c c c c c c c c$										0.000				
$ \begin{array}{ c c c c c c c c c c c c c c c c c c c$										0.000				
$ \begin{array}{ c c c c c c c c c c c c c c c c c c c$										0.000				
$ \begin{array}{ c c c c c c c c c c c c c c c c c c c$										0.000				
Image: constraint of the second se										0.000				
Comments 0.000 0.000 Image: comments Comments 0.000 Image: comments Striped Line Length MP 4" W MP 6" W Image: comments MP 6" W MP 6" W RS 4" W										0.000				
Comments Totals Summary Image: Striped Line Length MP 4" W MP 6" W MP 6" W RS 4" W Image: MP 4" W MP 4" W MP 4" W MP 6" W RS 4" W RS 4" W										0.000				
Image: Striped Line Length MP 4" W MP 6" W MP 6" Y RS 4" W RS 4" W RS 4" Y RS 4" W RS 4" Y RS 4" W RS 4	Materials	Comments							Totals Sumn	nary				
				Striped Lir	ne Length	MP 4" W	MP 4" Y	MP 6" W	MP 6" Y			RS 4" W	RS 4" Y	
				(Mil)	es)									
											•			

PART II

SPECIFICATIONS AND STANDARD DRAWINGS

SPECIFICATIONS REFERENCE

Any reference in the plans or proposal to previous editions of the *Standard Specifications* for Road and Bridge Construction and Standard Drawings are superseded by Standard Specifications for Road and Bridge Construction, Edition of 2012 and Standard Drawings, Edition of 2016.

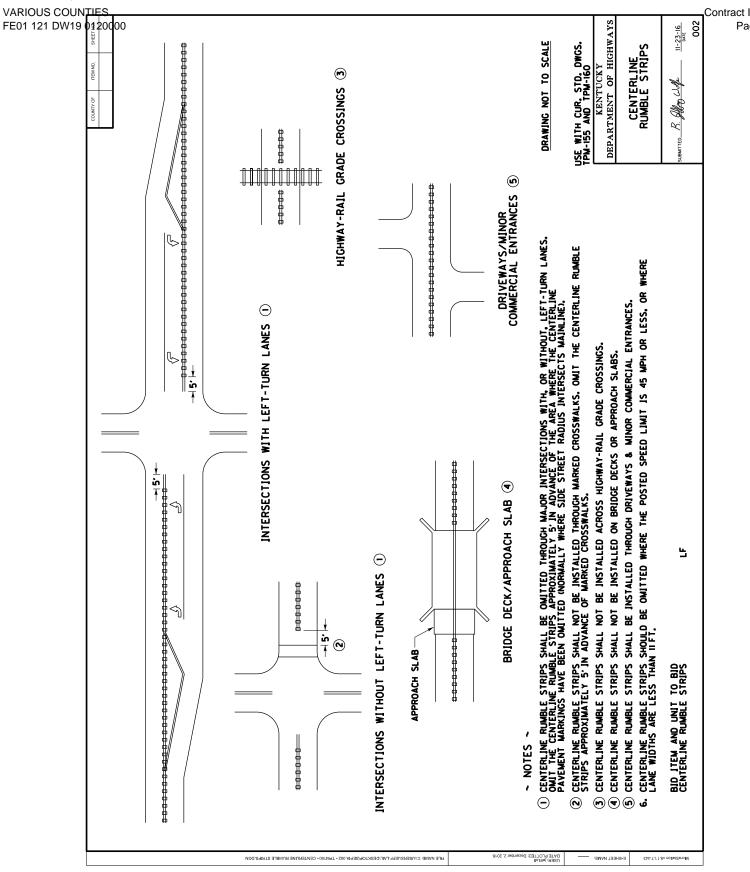
SUPPLEMENTAL SPECIFICATIONS

The contractor shall use the Supplemental Specifications that are effective at the time of letting. The Supplemental Specifications can be found at the following link:

http://transportation.ky.gov/Construction/Pages/Kentucky-Standard-Specifications.aspx

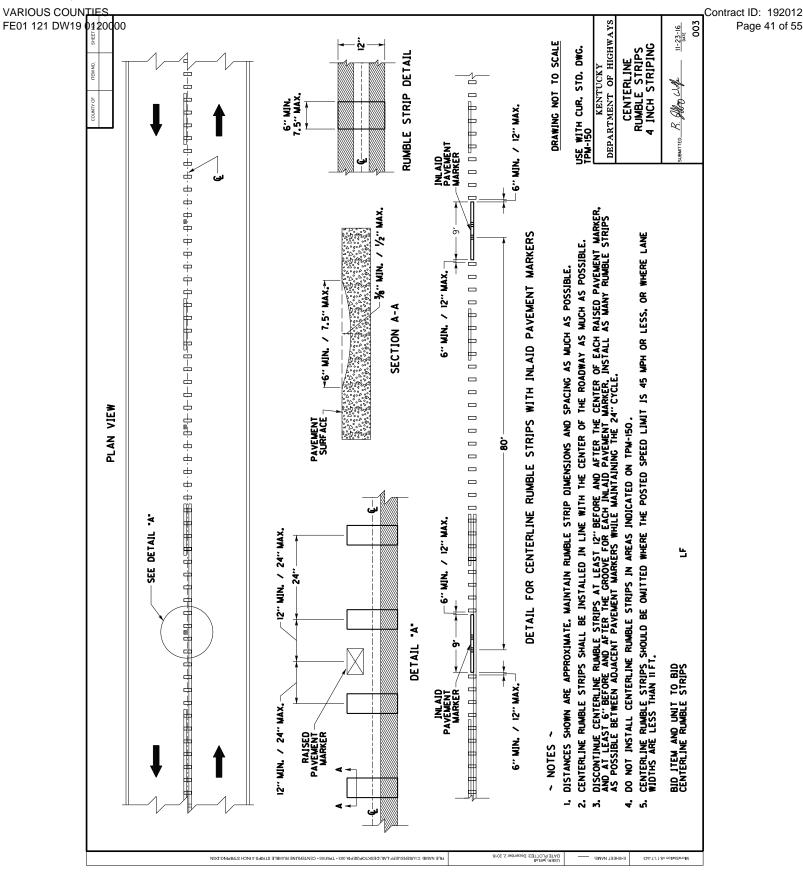
2016 STANDARD DRAWINGS THAT APPLY

APPROACHES, ENTRANCES, AND MAIL BOX TURNOUT	RPM-110-07
PAVEMENT MARKER ARRANGEMENTS MULTI-LANE ROADWAYS	TPM-100-03
PAVEMENT MARKER ARRANGEMENTS MULTI-LANE ROADWAYS	TPM-105-03
PAVEMENT MARKER ARRANGEMENTS MULTI-LANE ROADWAYS	TPM-110-03
PAVEMENT MARKER ARRANGEMENTS TWO-LANE TWO-WAY ROADWAYS	
PAVEMENT MARKER ARRANGEMENT TWO-LANE TO FOUR-LANE TRANSITIONS	
PAVEMENT MARKER ARRANGEMENT EXIT-GORE AND OFF-RAMP	
PAVEMENT MARKER ARRANGEMENT FOR PARALLEL DECELERATION LANE	
PAVEMENT MARKER ARRANGEMENT FOR FARABLELE DECLEDERATION LANE	
PAVEMENT MARKER ARRANGEMENT ON-RAMP WITH PARALLEL ACCELERATION LANE	
PAVEMENT MARKER ARRANGEMENTS TWO-WAY LEFT TURN LANE	
PAVEMENT MARKER ARRANGEMENT CHANNELIZED INTERSECTION	
CENTERLINE RUMBLE STRIPS	
CENTERLINE RUMBLE STRIP 4 INCH STRIPING	TPM-155-02
CENTERLINE RUMBLE STRIP 6 INCH STRIPING	
MOBILE OPERATION FOR PAINT STRIPING CASE I	TTS-100-02
MOBILE OPERATION FOR PAINT STRIPING CASE II	
MOBILE OPERATION FOR PAINT STRIPING CASE III	TTS-110-02
MOBILE OPERATION FOR PAINT STRIPING CASE IV	
MOBILE OPERATION FOR DURABLE STRIPING CASE I	
MOBILE OF ERATION FOR DURABLE STRIPING CASE II	
MOBILE OPERATION FOR DURABLE STRIPING CASE III	
MOBILE OPERATION FOR DURABLE STRIPING CASE IV	TTS-135-02

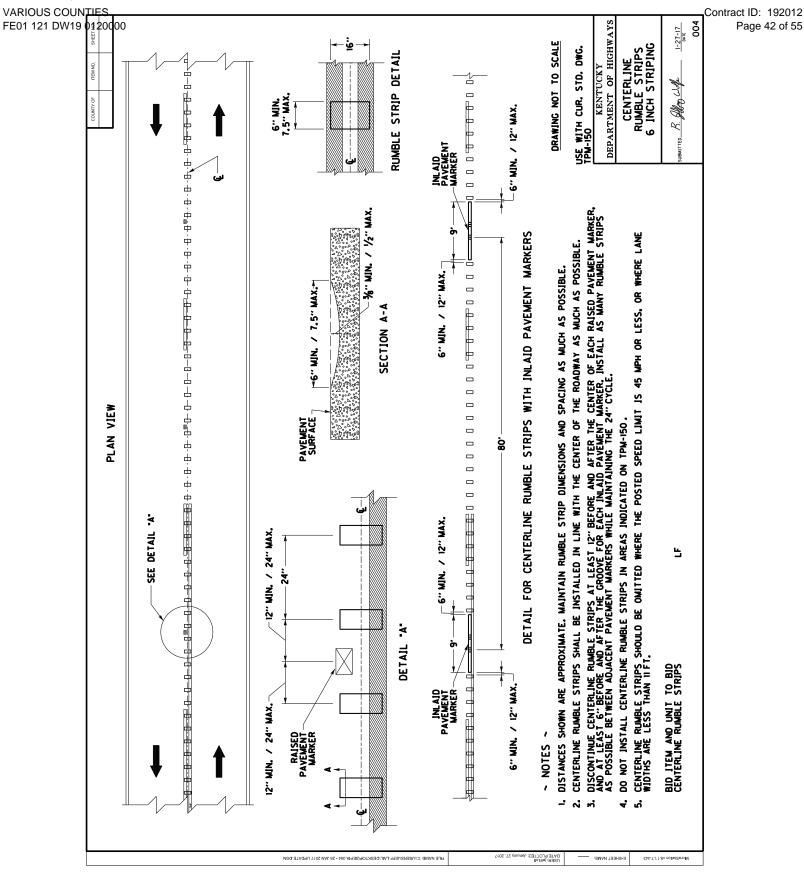


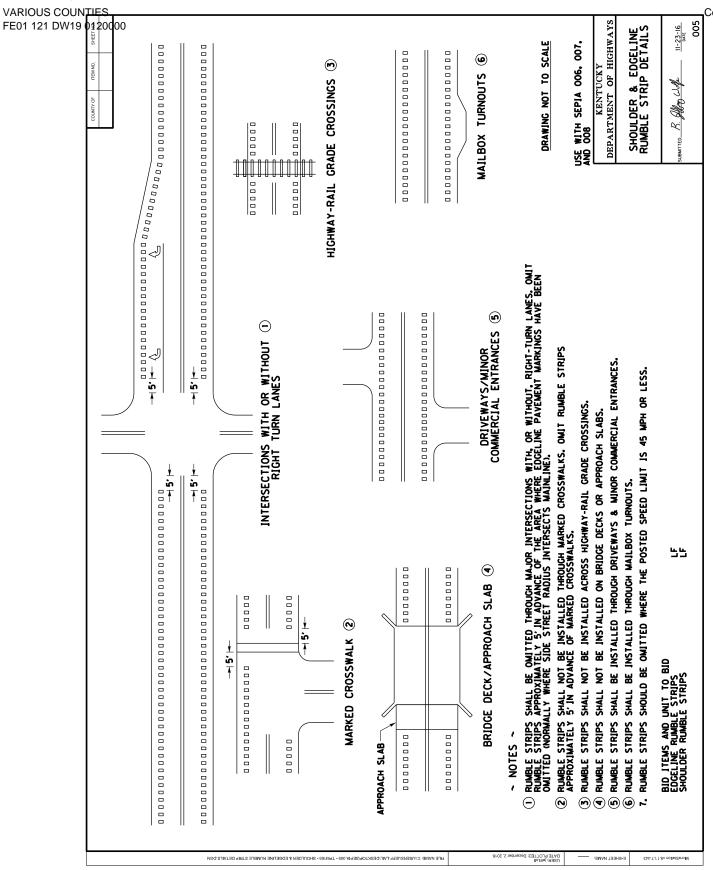
Contract ID: 192012

Page 40 of 55



Page 41 of 55



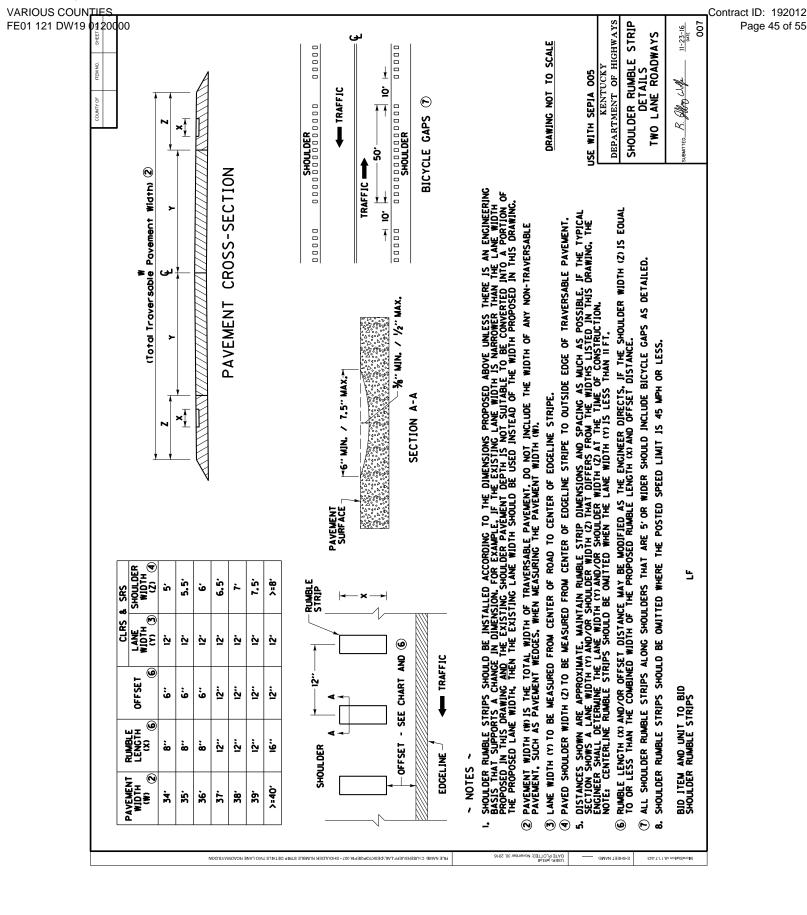


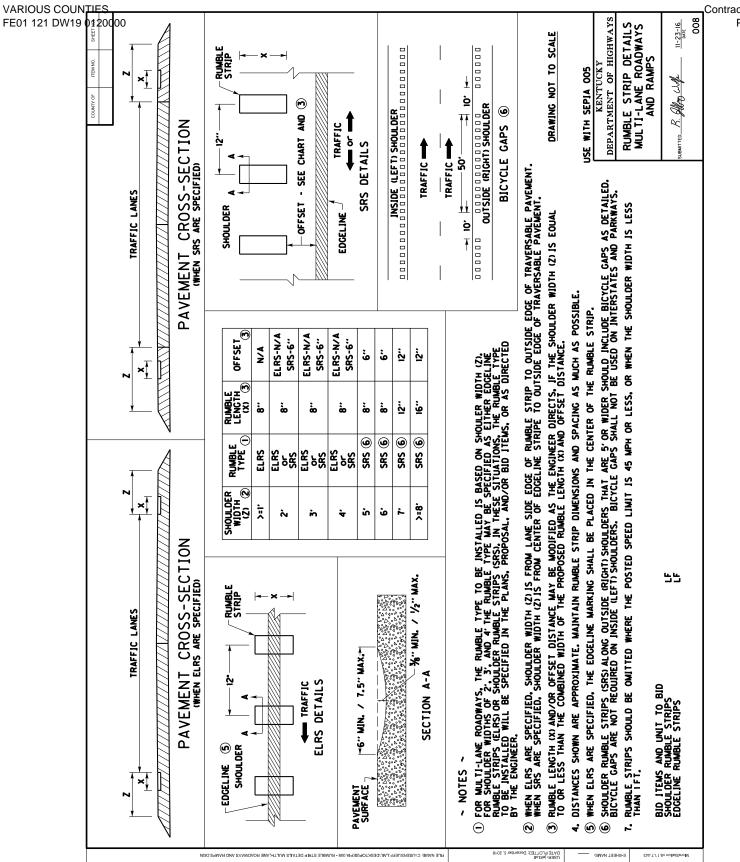
Contract ID: 192012 Page 43 of 55

With the transmission of the states of the state	COUNTY OF A COUNTY				PAVEMENT CROSS-SECTION]	TRAFFJC			UNH ACE ≤6" MIN. / 7.5" MAX.+		SECTION A-A	OVE UNLESS THERE IS AN ENCINEERING IS NARROWER THAN THE LANE WIDTH TO BE CONVERTED INTO A PORTION OF E WIDTH PROPOSED IN THIS DRAWING. WIDTH OF ANY NON-TRAVERSABLE	P. SIDE EDGE OF TRAVERSABLE PAVEMENT. DRAWING MOT TO SCALE		USE WITH	IS EQUAL IO OR LESS IHAN IHE DEPARTMENT OF HIGHWAYS	LESS. DETAILS	Submitted R. Mar Way and State	Contract P
AVEWENT WIDIH WIDIH WIDIH 20" ELRS WIDIH B ONLY F CLRS A ELRS WIDIH WIDIH WIDIH B CLRS A F 20" 8" 9.5 1 7 N/A 5 20" 8" 9.5 1 7 N/A 5 21" 8" 9.5 1 7 N/A 7 7 21" 8" 10" 1.5 N/A 11" 5 22" 8" 10" 1.5 N/A 11" 5 23" 8" 10" 1.5 N/A 11" 5 26" 8" N/A N/A 11" 5 11" 5 11" 5 11" 5 <t< td=""><td></td><td></td><td><u> </u></td><td>A</td><td>/A</td><td>/A</td><td>Ð</td><td>5.</td><td>à</td><td>à.</td><td>à</td><td>5.</td><td>.</td><td></td><td></td><td>ň</td><td></td><td>TO THE DIMENSIONS PROPOSED "LE, JF THE EXISTING LANE WIDT AVEMENT DEPTH IS NOT SUITABI H SHOULD BE USED INSTEAD OF PAVEMENT, DO NOT INCLUDE THE HE PAVEMENT WIDTH (M).</td><td>) Lane side edge of rumble st de edge of rumble strip to o</td><td>ALL DIAL CONTRACT AND SPACING AS ALL DIFFERS FROM THE WID ON DIFFER VIDIAL (2) AT THE TIME (2)</td><td>EN THE LANE WIDTH (Y) IS LESS</td><td>ECIS, JF THE SHOULDER WIDTH (2</td><td>LE STRIP. Osted Speed Limit is 45 MPH</td><td></td><td></td></t<>			<u> </u>	A	/A	/A	Ð	5.	à	à.	à	5.	.			ň		TO THE DIMENSIONS PROPOSED "LE, JF THE EXISTING LANE WIDT AVEMENT DEPTH IS NOT SUITABI H SHOULD BE USED INSTEAD OF PAVEMENT, DO NOT INCLUDE THE HE PAVEMENT WIDTH (M).) Lane side edge of rumble st de edge of rumble strip to o	ALL DIAL CONTRACT AND SPACING AS ALL DIFFERS FROM THE WID ON DIFFER VIDIAL (2) AT THE TIME (2)	EN THE LANE WIDTH (Y) IS LESS	ECIS, JF THE SHOULDER WIDTH (2	LE STRIP. Osted Speed Limit is 45 MPH		
		CLRS & ANE (V) 3			/A	/A			_									LED ACCORDING Ion, For Examples NG Shollder P Ing Lane Widti Traversable N Measuring T	ER OF ROAD TO FROM LANE SI	VIN RUMBLE STR HOULDER WIDTH	BE ONITTED WH			5	
		ONL Y SHOULDE (7)	i -	-		1.5'	1.5	N/A	N/A	N/A	N/A	N/A	N/A	N/A	N/A	N/A		LD BE INSTAL CE IN DIMENSI D THE EXISTI EN THE EXIST EN THE EXIST TAL WIDTH OF WEDGES, WHEI	D FROM CENTI BE MEASURED	MATE, MAINTA (Y) AND/OR SH	SIPS SHOULD I	NFJED AS THE	in the center LD be omitte		
		MIDTH (Y)	δ	9.5	.0	.0	10.5′	N/A	N/A	N/A	N/A	N/A	N/A	N/A	N/A	N		TRIPS SHOU TRIPS SHOU DRAWING AN DITH, TH IS THE TO PAVEMENT	BE MEASURE DTH (Z) TO	RE APPROX	RUMBLE STI	ENGTH (X).	E MARKING TRIPS SHOU	to BJD Trips	
		RUMBLE LENGTH (X)		8	8	8"		;0 8	8; 8	.8	8	8	8	8,	8	3	1	RUMBLE S AT SUPPOR IN THIS I OSED LANE WIDTH (W	TH (Y) TO [SHOWN A SHOWS A L SHOWS A L	INTERLINE	RUMBLE L	e edgelini Rumble s	and unit Rumble S	
		PAVEMENT WIDTH (W)		21.	22.	23'	24	22.	26 '	27'	58 ,	53.	30	31	32'	33.								BJD JTEM EDGELINE	

act ID: 192012

Page 44 of 55





Contract ID: 192012 Page 46 of 55

PART III

EMPLOYMENT, WAGE AND RECORD REQUIREMENTS

TRANSPORTATION CABINET DEPARTMENT OF HIGHWAYS

LABOR AND WAGE REQUIREMENTS APPLICABLE TO OTHER THAN FEDERAL-AID SYSTEM PROJECTS

I. Application

II. Nondiscrimination of Employees (KRS 344)

I. APPLICATION

1. These contract provisions shall apply to all work performed on the contract by the contractor with his own organization and with the assistance of workmen under his immediate superintendence and to all work performed on the contract by piecework, station work or by subcontract. The contractor's organization shall be construed to include only workmen employed and paid directly by the contractor and equipment owned or rented by him, with or without operators.

2. The contractor shall insert in each of his subcontracts all of the stipulations contained in these Required Provisions and such other stipulations as may be required.

3. A breach of any of the stipulations contained in these Required Provisions may be grounds for termination of the contract.

II. NONDISCRIMINATION OF EMPLOYEES

AN ACT OF THE KENTUCKY GENERAL ASSEMBLY TO PREVENT DISCRIMINATION IN EMPLOYMENT KRS CHAPTER 344 EFFECTIVE JUNE 16, 1972

The contract on this project, in accordance with KRS Chapter 344, provides that during the performance of this contract, the contractor agrees as follows:

1. The contractor shall not fail or refuse to hire, or shall not discharge any individual, or otherwise discriminate against an individual with respect to his compensation, terms, conditions, or privileges of employment, because of such individual's race, color, religion, national origin, sex, disability or age (forty and above); or limit, segregate, or classify his employees in any way which would deprive or tend to deprive an individual of employment opportunities or otherwise adversely affect his status as an employee, because of such individual's race, color, religion, national origin, sex, disability or age forty (40) and over. The contractor agrees to post in conspicuous places, available to employees and applicants for employment, notices to be provided setting forth the provisions of this nondiscrimination clause.

2. The contractor shall not print or publish or cause to be printed or published a notice or advertisement relating to employment by such an employer or membership in or any classification or referral for employment by the employment agency, indicating any preference, limitation, specification, or discrimination, based on race, color, religion, national origin, sex, or age forty (40) and over, or because the person is a qualified individual with a disability, except that such a notice or advertisement may indicate a preference, limitation, or specification based on religion, national origin, sex, or age forty (40) and over, or because the person is a qualified individual with a disability, when religion, national origin, sex, or age forty (40) and over, or because the person is a qualified individual with a disability, is a bona fide occupational qualification for employment. 3. If the contractor is in control of apprenticeship or other training or retraining, including on-the-job training programs, he shall not discriminate against an individual because of his race, color, religion, national origin, sex, disability or age forty (40) and over, in admission to, or employment in any program established to provide apprenticeship or other training.

4. The contractor will send to each labor union or representative of workers with which he has a collective bargaining agreement or other contract or understanding, a notice to be provided advising the said labor union or workers' representative of the contractor's commitments under this section, and shall post copies of the notice in conspicuous places available to employees and applicants for employment. The contractor will take such action with respect to any subcontract or purchase order as the administrating agency may direct as a means of enforcing such provisions, including sanctions for non-compliance.

Revised: January 25, 2017

EXECUTIVE BRANCH CODE OF ETHICS

In the 1992 regular legislative session, the General Assembly passed and Governor Brereton Jones signed Senate Bill 63 (codified as KRS 11A), the Executive Branch Code of Ethics, which states, in part:

KRS 11A.040 (7) provides:

No present or former public servant shall, within six (6) months following termination of his office or employment, accept employment, compensation, or other economic benefit from any person or business that contracts or does business with, or is regulated by, the state in matters in which he was directly involved during the last thirty-six (36) months of his tenure. This provision shall not prohibit an individual from returning to the same business, firm, occupation, or profession in which he was involved prior to taking office or beginning his term of employment, or for which he received, prior to his state employment, a professional degree or license, provided that, for a period of six (6) months, he personally refrains from working on any matter in which he was directly involved during the last thirtysix (36) months of his tenure in state government. This subsection shall not prohibit the performance of ministerial functions, including but not limited to filing tax returns, filing applications for permits or licenses, or filing incorporation papers, nor shall it prohibit the former officer or public servant from receiving public funds disbursed through entitlement programs.

KRS 11A.040 (9) states:

A former public servant shall not represent a person or business before a state agency in a matter in which the former public servant was directly involved during the last thirty-six (36) months of his tenure, for a period of one (1) year after the latter of:

- a) The date of leaving office or termination of employment; or
- b) The date the term of office expires to which the public servant was elected.

This law is intended to promote public confidence in the integrity of state government and to declare as public policy the idea that state employees should view their work as a public trust and not as a way to obtain private benefits.

If you have worked for the executive branch of state government within the past six months, you may be subject to the law's prohibitions. The law's applicability may be different if you hold elected office or are contemplating representation of another before a state agency.

Also, if you are affiliated with a firm which does business with the state and which employs former state executive-branch employees, you should be aware that the law may apply to them.

In case of doubt, the law permits you to request an advisory opinion from the Executive Branch Ethics Commission, 3 Fountain Place, Frankfort, Kentucky 40601; telephone (502) 564-7954.

Revised: January 27, 2017

Kentucky Equal Employment Opportunity Act of 1978

The requirements of the Kentucky Equal Employment Opportunity Act of 1978 (KRS 45.560-45.640) shall apply to this Contract. The apparent low Bidder will be required to submit EEO forms to the Division of Construction Procurement, which will then forward to the Finance and Administration Cabinet for review and approval. No award will become effective until all forms are submitted and EEO/CC has certified compliance. The required EEO forms are as follows:

- EEO-1: Employer Information Report
- Affidavit of Intent to Comply
- Employee Data Sheet
- Subcontractor Report

These forms are available on the Finance and Administration's web page under *Vendor Information, Standard Attachments and General Terms* at the following address: <u>https://www.eProcurement.ky.gov</u>.

Bidders currently certified as being in compliance by the Finance and Administration Cabinet may submit a copy of their approval letter in lieu of the referenced EEO forms.

For questions or assistance please contact the Finance and Administration Cabinet by email at **finance.contractcompliance@ky.gov** or by phone at 502-564-2874.

UNDER T	DEPENDENCE PROVIDENT OF LABOR WAGE AND HOUR DIVISION	Contract ID: 192012 Page 51 of 55
	\$7.25 PER HOUR	
	BEGINNING JULY 24, 2009	
OVERTIME PAY	At least 1^{1}_{2} times your regular rate of pay for all hours worked over 40 in a workweek.	
CHILD LABOR	An employee must be at least 16 years old to work in most non-farm jobs and at least 18 to work in non-farm jobs declared hazardous by the Secretary of Labor.	
	Youths 14 and 15 years old may work outside school hours in various non-manufactur- ing, non-mining, non-hazardous jobs under the following conditions:	
	 No more than 3 hours on a school day or 18 hours in a school week; 8 hours on a non-school day or 40 hours in a non-school week. 	
	Also, work may not begin before 7 a.m. or end after 7 p.m. , except from June 1 through Labor Day, when evening hours are extended to 9 p.m. Different rules apply in agricultural employment.	
TIP CREDIT	Employers of "tipped employees" must pay a cash wage of at least \$2.13 per hour if they claim a tip credit against their minimum wage obligation. If an employee's tips combined with the employer's cash wage of at least \$2.13 per hour do not equal the minimum hourly wage, the employer must make up the difference. Certain other conditions must also be met.	
ENFORCEMENT	The Department of Labor may recover back wages either administratively or through court action, for the employees that have been underpaid in violation of the law. Violations may result in civil or criminal action.	
	Employers may be assessed civil money penalties of up to \$1,100 for each willful or repeated violation of the minimum wage or overtime pay provisions of the law and up to \$11,000 for each employee who is the subject of a violation of the Act's child labor provisions. In addition, a civil money penalty of up to \$50,000 may be assessed for each child labor violation that causes the death or serious injury of any minor employee, and such assessments may be doubled, up to \$100,000, when the violations are determined to be willful or repeated. The law also prohibits discriminating against or discharging workers who file a complaint or participate in any proceeding under the Act.	
ADDITIONAL INFORMATION	 Certain occupations and establishments are exempt from the minimum wage and/or overtime pay provisions. Special provisions apply to workers in American Samoa and the Commonwealth of the Northern Mariana Islands. Some state laws provide greater employee protections; employers must comply with both. The law requires employers to display this poster where employees can readily see it. Employees under 20 years of age may be paid \$4.25 per hour during their first 90 	

• Employees under 20 years of age may be paid \$4.25 per hour during their first 90 consecutive calendar days of employment with an employer.

• Certain full-time students, student learners, apprentices, and workers with disabilities may be paid less than the minimum wage under special certificates issued by the Department of Labor.



U.S. Department of Labor | Wage and Hour Division

PART IV

INSURANCE

INSURANCE

The Contractor shall procure and maintain the following insurance in addition to the insurance required by law:

- Commercial General Liability-Occurrence form not less than \$2,000,000 General aggregate, \$2,000,000 Products & Completed Aggregate, \$1,000,000 Personal & Advertising, \$1,000,000 each occurrence.
- 2) Automobile Liability- \$1,000,000 per accident
- 3) Employers Liability:
 - a) \$100,000 Each Accident Bodily Injury
 - b) \$500,000 Policy limit Bodily Injury by Disease
 - c) \$100,000 Each Employee Bodily Injury by Disease
- 4) The insurance required above must be evidenced by a Certificate of Insurance and this Certificate of Insurance must contain one of the following statements:
 - a) "policy contains no deductible clauses."
 - b) "policy contains ______ (amount) deductible property damage clause but company will pay claim and collect the deductible from the insured."
- 5) KENTUCKY WORKMEN'S COMPENSATION INSURANCE. The contractor shall furnish evidence of coverage of all his employees or give evidence of self-insurance by submitting a copy of a certificate issued by the Workmen's Compensation Board.

The cost of insurance is incidental to all contract items. All subcontractors must meet the same minimum insurance requirements.

PART V

BID ITEMS

PROPOSAL BID ITEMS

192012

Report Date 1/28/19

Page 1 of 1

Section: 0001 - ROADWAY FLOYD RS ROUTES

LINE	BID CODE	ALT	DESCRIPTION	QUANTITY	UNIT	UNIT PRIC	FP	AMOUNT
0010	06520		PAVE STRIPING-WB PAINT-4 IN W MP ROUTES	770.08	MILE		\$	
0020	06520		PAVE STRIPING-WB PAINT-4 IN W RS ROUTES	253.65	MILE		\$	
0030	06521		PAVE STRIPING-WB PAINT-4 IN Y MP ROUTES	772.57	MILE		\$	
0040	06521		PAVE STRIPING-WB PAINT-4 IN Y RS ROUTES	273.91	MILE		\$	

Section: 0002 - OVERALL CONTRACT ITEMS

LINE	BID CODE	ALT	DESCRIPTION	QUANTITY	UNIT	UNIT PRIC	FP	AMOUNT
0050	02572		QUALITY CONTROL	1.00	LS		\$	
0060	02650		MAINTAIN & CONTROL TRAFFIC	1.00	LS		\$	
0070	20411ED		LAW ENFORCEMENT OFFICER	25.00	HOUR		\$	
0080	22664EN		WATER BLASTING EXISTING STRIPE	1,000.00	LF		\$	

Section: 0003 - DEMOBILIZATION

LINE	BID CODE	ALT	DESCRIPTION	QUANTITY	UNIT	UNIT PRIC	FP	AMOUNT
0090	02569		DEMOBILIZATION	1.00	LS		\$	