

CALL NO. 102
CONTRACT ID. 201301
GRAYSON COUNTY
FED/STATE PROJECT NUMBER NHPP 0021 (052)
DESCRIPTION WENDELL H FORD-WESTERN KY PARKWAY (WK 9001)
WORK TYPE ASPHALT REHAB INTERSTATE/PARKWAY
PRIMARY COMPLETION DATE 7/1/2021

LETTING DATE: September 25,2020

Sealed Bids will be received electronically through the Bid Express bidding service until 10:00 am EASTERN DAYLIGHT TIME September 25,2020. Bids will be publicly announced at 10:00 am EASTERN DAYLIGHT TIME.

NO PLANS ASSOCIATED WITH THIS PROJECT.

DBE CERTIFICATION REQUIRED - 12%

REQUIRED BID PROPOSAL GUARANTY: Not less than 5% of the total bid.

TABLE OF CONTENTS

PART I SCOPE OF WORK

- PROJECT(S), COMPLETION DATE(S), & LIQUIDATED DAMAGES
- CONTRACT NOTES
- FEDERAL CONTRACT NOTES
- SIGNIFICANT PROJECT -PROJECT TRAFFIC COORDINATOR
- FUEL AND ASPHALT PAY ADJUSTMENT
- ASPHALT PAVEMENT RIDE QUALITY CAT A
- COMPACTION OPTION A
- HOLD AWARD
- SPECIAL NOTE(S) APPLICABLE TO PROJECT
- SPECIAL NOTE FOR INTELLIGENT COMPACTION FOR ASPHALT MIXTURES
- SPECIAL NOTE FOR PAVER MOUNTED TEMPERATURE PROFILES
- RIGHT OF WAY CERTIFICATION
- UTILITY IMPACT & RAIL CERTIFICATION NOTES
- GUARDRAIL DELIVERY VERIFICATION SHEET

PART II SPECIFICATIONS AND STANDARD DRAWINGS

- SPECIFICATIONS REFERENCE
- SUPPLEMENTAL SPECIFICATION
- [SN-11] PORTABLE CHANGEABLE SIGNS
- [SN-11N] LONGITUDINAL PAVEMENT JOINT ADHESIVE

PART III EMPLOYMENT, WAGE AND RECORD REQUIREMENTS

- FEDERAL-AID CONSTRUCTION CONTRACTS FHWA 1273
- NONDISCRIMINATION OF EMPLOYEES
- EXECUTIVE BRANCH CODE OF ETHICS
- PROJECT WAGE RATES LOCALITY 3 / FEDERAL
- NOTICE OF REQUIREMENT FOR AFFIRMATIVE ACTION TO ENSURE EEO GRAYSON

PART IV INSURANCE

PART V BID ITEMS

PART I SCOPE OF WORK

Contract ID: 201301 Page 4 of 141

ADMINISTRATIVE DISTRICT - 04

CONTRACT ID - 201301

NHPP 0021 (052)

COUNTY - GRAYSON

PCN - DE04390012001 NHPP 0021 (052)

WENDELL H FORD-WESTERN KY PARKWAY (WK 9001) ADDRESS PAVEMENT CONDITION BOTH DIRECTIONS FROM MILEPOINT 107.75 TO MILEPOINT 111.25, A DISTANCE OF 03.50 MILES.ASPHALT REHAB INTERSTATE/PARKWAY SYP NO. 04-20000.00.

GEOGRAPHIC COORDINATES LATITUDE 37:28:33.00 LONGITUDE 86:14:47.00

COMPLETION DATE(S):

COMPLETED BY 07/01/2021

APPLIES TO ENTIRE CONTRACT

CONTRACT NOTES

PROPOSAL ADDENDA

All addenda to this proposal must be applied when calculating bid and certified in the bid packet submitted to the Kentucky Department of Highways. Failure to use the correct and most recent addenda may result in the bid being rejected.

BID SUBMITTAL

Bidder must use the Department's electronic bidding software. The Bidder must download the bid file located on the Bid Express website (www.bidx.com) to prepare a bid packet for submission to the Department. The bidder must submit electronically using Bid Express.

JOINT VENTURE BIDDING

Joint venture bidding is permissible. All companies in the joint venture must be prequalified in one of the work types in the Qualifications for Bidders for the project. The bidders must get a vendor ID for the joint venture from the Division of Construction Procurement and register the joint venture as a bidder on the project. Also, the joint venture must obtain a digital ID from Bid Express to submit a bid. A joint bid bond of 5% may be submitted for both companies or each company may submit a separate bond of 5%.

UNDERGROUND FACILITY DAMAGE PROTECTION

The contractor shall make every effort to protect underground facilities from damage as prescribed in the Underground Facility Damage Protection Act of 1994, Kentucky Revised Statute KRS 367.4901 to 367.4917. It is the contractor's responsibility to determine and take steps necessary to be in compliance with federal and state damage prevention directives. When prescribed in said directives, the contractor shall submit Excavation Locate Requests to the Kentucky Contact Center (KY811) via web ticket entry. The submission of this request does not relieve the contractor from the responsibility of contacting non-member facility owners, whom shall be contacted through their individual Protection Notification Center. Non-compliance with these directives can result in the enforcement of penalties.

REGISTRATION WITH THE SECRETARY OF STATE BY A FOREIGN ENTITY

Pursuant to KRS 176.085(1)(b), an agency, department, office, or political subdivision of the Commonwealth of Kentucky shall not award a state contract to a person that is a foreign entity required by KRS 14A.9-010 to obtain a certificate of authority to transact business in the Commonwealth ("certificate") from the Secretary of State under KRS 14A.9-030 unless the person produces the certificate within fourteen (14) days of the bid or proposal opening. If the foreign entity is not required to obtain a certificate as provided in KRS 14A.9-010, the foreign entity should identify the applicable exception. Foreign entity is defined within KRS 14A.1-070.

For all foreign entities required to obtain a certificate of authority to transact business in the Commonwealth, if a copy of the certificate is not received by the contracting agency within the time frame identified above, the foreign entity's solicitation response shall be deemed non-responsive or the awarded contract shall be cancelled.

Businesses can register with the Secretary of State at https://secure.kentucky.gov/sos/ftbr/welcome.aspx .

SPECIAL NOTE FOR PROJECT QUESTIONS DURING ADVERTISEMENT

Questions about projects during the advertisement should be submitted in writing to the Division of Construction Procurement. This may be done by fax (502) 564-7299 or email to kytc.projectquestions@ky.gov. The Department will attempt to answer all submitted questions. The Department reserves the right not to answer if the question is not pertinent or does not aid in clarifying the project intent.

The deadline for posting answers will be 3:00 pm Eastern Daylight Time, the day preceding the Letting. Questions may be submitted until this deadline with the understanding that the later a question is submitted, the less likely an answer will be able to be provided.

The questions and answers will be posted for each Letting under the heading "Questions & Answers" on the Construction Procurement website (www.transportation.ky.gov/contract). The answers provided shall be considered part of this Special Note and, in case of a discrepancy, will govern over all other bidding documents.

HARDWOOD REMOVAL RESTRICTIONS

The US Department of Agriculture has imposed a quarantine in Kentucky and several surrounding states, to prevent the spread of an invasive insect, the emerald ash borer. Hardwood cut in conjunction with the project may not be removed from the state. Chipping or burning on site is the preferred method of disposal.

INSTRUCTIONS FOR EXCESS MATERIAL SITES AND BORROW SITES

Identification of excess material sites and borrow sites shall be the responsibility of the Contractor. The Contractor shall be responsible for compliance with all applicable state and federal laws and may wish to consult with the US Fish and Wildlife Service to seek protection under Section 10 of the Endangered Species Act for these activities.

ACCESS TO RECORDS

The contractor, as defined in KRS 45A.030 (9) agrees that the contracting agency, the Finance and Administration Cabinet, the Auditor of Public Accounts, and the Legislative Research Commission, or their duly authorized representatives, shall have access to any books, documents, papers, records, or other evidence, which are directly pertinent to this contract for the purpose of financial audit or program review. Records and other prequalification information confidentially

GRAYSON COUNTY NHPP 0021 (052)

disclosed as part of the bid process shall not be deemed as directly pertinent to the contract and shall be exempt from disclosure as provided in KRS 61.878(1)(c). The contractor also recognizes that any books, documents, papers, records, or other evidence, received during a financial audit or program review shall be subject to the Kentucky Open Records Act, KRS 61.870 to 61.884.

In the event of a dispute between the contractor and the contracting agency, Attorney General, or the Auditor of Public Accounts over documents that are eligible for production and review, the Finance and Administration Cabinet shall review the dispute and issue a determination, in accordance with Secretary's Order 11-004.

April 30, 2018

FEDERAL CONTRACT NOTES

The Kentucky Department of Highways, in accordance with the Regulations of the United States Department of Transportation 23 CFR 635.112 (h), hereby notifies all bidders that failure by a bidder to comply with all applicable sections of the current Kentucky Standard Specifications, including, but not limited to the following, may result in a bid not being considered responsive and thus not eligible to be considered for award:

102.02 Current Rating 102.08 Preparation and Delivery of Proposals

102.13 Irregular Bid Proposals 102.14 Disqualification of Bidders

102.09 Proposal Guaranty

CIVIL RIGHTS ACT OF 1964

The Kentucky Department of Highways, in accordance with the provisions of Title VI of the Civil Rights Act of 1964 (78 Stat. 252) and the Regulations of the Federal Department of Transportation (49 C.F.R., Part 21), issued pursuant to such Act, hereby notifies all bidders that it will affirmatively insure that the contract entered into pursuant to this advertisement will be awarded to the lowest responsible bidder without discrimination on the ground of race, color, or national origin.

NOTICE TO ALL BIDDERS

To report bid rigging activities call: 1-800-424-9071.

The U.S. Department of Transportation (DOT) operates the above toll-free "hotline" Monday through Friday, 8:00 a.m. to 5:00 p.m. eastern time. Anyone with knowledge of possible bid rigging, bidder collusion, or other fraudulent activities should use the "hotline" to report such activities.

The "hotline" is part of the DOT's continuing effort to identify and investigate highway construction contract fraud and abuse and is operated under the direction of the DOT Inspector General. All information will be treated confidentially and caller anonymity will be respected.

SECOND TIER SUBCONTRACTS

Second Tier subcontracts on federally assisted projects shall be permitted. However, in the case of DBE's, second tier subcontracts will only be permitted where the other subcontractor is also a DBE. All second tier subcontracts shall have the consent of both the Contractor and the Engineer.

DISADVANTAGED BUSINESS ENTERPRISE PROGRAM

It is the policy of the Kentucky Transportation Cabinet ("the Cabinet") that Disadvantaged Business Enterprises ("DBE") shall have the opportunity to participate in the performance of highway construction projects financed in whole or in part by Federal Funds in order to create a level playing field for all businesses who wish to contract with the Cabinet. To that end, the Cabinet will comply with the regulations found in 49 CFR Part 26, and the definitions and requirements contained therein shall be adopted as if set out verbatim herein.

The Cabinet, contractors, subcontractors, and sub-recipients shall not discriminate on the basis of race, color, national origin, or sex in the performance of work performed pursuant to Cabinet contracts. The contractor shall carry out applicable requirements of 49 CFR 26 in the award and administration of federally assisted highway construction projects. The contractor will include this provision in all its subcontracts and supply agreements pertaining to contracts with the Cabinet.

Failure by the contractor to carry out these requirements is a material breach of its contract with the Cabinet, which may result in the termination of the contract or such other remedy as the Cabinet deems necessary.

DBE GOAL

The Disadvantaged Business Enterprise (DBE) goal established for this contract, as listed on the front page of the proposal, is the percentage of the total value of the contract.

The contractor shall exercise all necessary and reasonable steps to ensure that Disadvantaged Business Enterprises participate in a least the percent of the contract as set forth above as goals for this contract.

OBLIGATION OF CONTRACTORS

Each contractor prequalified to perform work on Cabinet projects shall designate and make known to the Cabinet a liaison officer who is assigned the responsibility of effectively administering and promoting an active program for utilization of DBEs.

If a formal goal has not been designated for the contract, all contractors are encouraged to consider DBEs for subcontract work as well as for the supply of material and services needed to perform this work.

Contractors are encouraged to use the services of banks owned and controlled by minorities and women.

GRAYSON COUNTY NHPP 0021 (052)

CERTIFICATION OF CONTRACT GOAL

Contractors shall include the following certification in bids for projects for which a DBE goal has been established. BIDS SUBMITTED WHICH DO NOT INCLUDE CERTIFICATION OF DBE PARTICIPATION WILL NOT BE ACCEPTED. These bids will not be considered for award by the Cabinet and they will be returned to the bidder.

"The bidder certifies that it has secured participation by Disadvantaged Business Enterprises ("DBE") in the amount of _____ percent of the total value of this contract and that the DBE participation is in compliance with the requirements of 49 CFR 26 and the policies of the Kentucky Transportation Cabinet pertaining to the DBE Program."

The certification statement is located in the electronic bid file. All contractors must certify their DBE participation on that page. DBEs utilized in achieving the DBE goal must be certified and prequalified for the work items at the time the bid is submitted.

DBE PARTICIPATION PLAN

Lowest responsive bidders must submit the *DBE Plan/ Subcontractor Request*, form TC 14-35 DBE, within 5 days of the letting. This is necessary before the Awards Committee will review and make a recommendation. The project will not be considered for award prior to submission and approval of the apparent low bidder's DBE Plan/Subcontractor Request.

The DBE Participation Plan shall include the following:

- 1. Name and address of DBE Subcontractor(s) and/or supplier(s) intended to be used in the proposed project;
- 2. Description of the work each is to perform including the work item, unit, quantity, unit price and total amount of the work to be performed by the individual DBE. The Proposal Line Number, Category Number, and the Project Line Number can be found in the "material listing" on the Construction Procurement website under the specific letting;
- 3. The dollar value of each proposed DBE subcontract and the percentage of total project contract value this represents. DBE participation may be counted as follows;
 - a. If DBE suppliers and manufactures assume actual and contractual responsibility, the dollar value of materials to be furnished will be counted toward the goal as follows:
 - The entire expenditure paid to a DBE manufacturer;
 - 60 percent of expenditures to DBE suppliers that are not manufacturers provided the supplier is a regular dealer in the product involved. A regular dealer must be engaged in, as its principal business and in its own name, the sale of products to the public, maintain an inventory and own and operate distribution equipment; and
 - The amount of fees or commissions charged by the DBE firms for a bona fide service, such as professional, technical, consultant, or managerial services and assistance in the procurement of essential personnel, facilities, equipment, materials, supplies, delivery of materials and supplies or for furnishing bonds, or insurance, providing such fees or commissions are determined to be reasonable and customary.

- b) The dollar value of services provided by DBEs such as quality control testing, equipment repair and maintenance, engineering, staking, etc.;
- c) The dollar value of joint ventures. DBE credit for joint ventures will be limited to the dollar amount of the work actually performed by the DBE in the joint venture;
- 4. Written and signed documentation of the bidder's commitment to use a DBE contractor whose participation is being utilized to meet the DBE goal; and
- 5. Written and signed confirmation from the DBE that it is participating in the contract as provided in the prime contractor's commitment.

UPON AWARD AND BEFORE A WORK ORDER WILL BE ISSUED

Contractors must submit the signed subcontract between the contractor and the DBE contractor, along with the DBE's certificate of insurance. If the DBE is a supplier of materials for the project, a signed purchase order must be submitted to the Division of Construction Procurement.

Changes to DBE Participation Plans must be approved by the Cabinet. The Cabinet may consider extenuating circumstances including, but not limited to, changes in the nature or scope of the project, the inability or unwillingness of a DBE to perform the work in accordance with the bid, and/or other circumstances beyond the control of the prime contractor.

CONSIDERATION OF GOOD FAITH EFFORTS REQUESTS

If the DBE participation submitted in the bid by the apparent lowest responsive bidder does not meet or exceed the DBE contract goal, the apparent lowest responsive bidder must submit a Good Faith Effort Package to satisfy the Cabinet that sufficient good faith efforts were made to meet the contract goals prior to submission of the bid. Efforts to increase the goal after bid submission will not be considered in justifying the good faith effort, unless the contractor can show that the proposed DBE was solicited prior to the letting date. DBEs utilized in achieving the DBE goal must be certified and prequalified for the work items at the time the bid is submitted. One complete set (hard copy along with an electronic copy) of this information must be received in the Division of Contract Procurement no later than 12:00 noon of the tenth calendar day after receipt of notification that they are the apparent low bidder.

Where the information submitted includes repetitious solicitation letters it will be acceptable to submit a sample representative letter along with a distribution list of the firms solicited. Documentation of DBE quotations shall be a part of the good faith effort submittal as necessary to demonstrate compliance with the factors listed below which the Cabinet considers in judging good faith efforts. This documentation may include written subcontractors' quotations, telephone log notations of verbal quotations, or other types of quotation documentation.

The Good Faith Effort Package shall include, but may not be limited to information showing evidence of the following:

- 1. Whether the bidder attended any pre-bid meetings that were scheduled by the Cabinet to inform DBEs of subcontracting opportunities;
- 2. Whether the bidder provided solicitations through all reasonable and available means;
- 3. Whether the bidder provided written notice to all DBEs listed in the DBE directory at the time of the letting who are prequalified in the areas of work that the bidder will be subcontracting;
- 4. Whether the bidder followed up initial solicitations of interest by contacting DBEs to determine with certainly whether they were interested. If a reasonable amount of DBEs within the targeted districts do not provide an intent to quote or no DBEs are prequalified in the subcontracted areas, the bidder must notify the Disadvantaged Enterprise Business Liaison Officer (DEBLO) in the Office of Civil Rights and Small Business Development to give notification of the bidder's inability to get DBE quotes;
- 5. Whether the bidder selected portions of the work to be performed by DBEs in order to increase the likelihood of meeting the contract goals. This includes, where appropriate, breaking out contract work items into economically feasible units to facilitate DBE participation, even when the prime contractor might otherwise perform these work items with its own forces;
- 6. Whether the bidder provided interested DBEs with adequate and timely information about the plans, specifications, and requirements of the contract;
- 7. Whether the bidder negotiated in good faith with interested DBEs not rejecting them as unqualified without sound reasons based on a thorough investigation of their capabilities. Any rejection should be so noted in writing with a description as to why an agreement could not be reached;
- 8. Whether quotations were received from interested DBE firms but were rejected as unacceptable without sound reasons why the quotations were considered unacceptable. The fact that the DBE firm's quotation for the work is not the lowest quotation received will not in itself be considered as a sound reason for rejecting the quotation as unacceptable. The fact that the bidder has the ability and/or desire to perform the contract work with its own forces will not be considered a sound reason for rejecting a DBE quote. Nothing in this provision shall be construed to require the bidder to accept unreasonable quotes in order to satisfy DBE goals;
- 9. Whether the bidder specifically negotiated with subcontractors to assume part of the responsibility to meet the contract DBE goal when the work to be subcontracted includes potential DBE participation;
- 10. Whether the bidder made any efforts and/or offered assistance to interested DBEs in obtaining the necessary equipment, supplies, materials, insurance and/or bonding to satisfy the work requirements of the bid proposal; and
- 11. Any other evidence that the bidder submits which may show that the bidder has made reasonable good faith efforts to include DBE participation.

FAILURE TO MEET GOOD FAITH REQUIREMENT

Where the apparent lowest responsive bidder fails to submit sufficient participation by DBE firms to meet the contract goal and upon a determination by the Good Faith Committee based upon the information submitted that the apparent lowest responsive bidder failed to make sufficient reasonable efforts to meet the contract goal, the bidder will be offered the opportunity to meet in person for administrative reconsideration. The bidder will be notified of the Committee's decision within 24 hours of its decision. The bidder will have 24 hours to request reconsideration of the Committee's decision. The reconsideration meeting will be held within two days of the receipt of a request by the bidder for reconsideration.

The request for reconsideration will be heard by the Office of the Secretary. The bidder will have the opportunity to present written documentation or argument concerning the issue of whether it met the goal or made an adequate good faith effort. The bidder will receive a written decision on the reconsideration explaining the basis for the finding that the bidder did or did not meet the goal or made adequate Good Faith efforts to do so.

The result of the reconsideration process is not administratively appealable to the Cabinet or to the United States Department of Transportation.

The Cabinet reserves the right to award the contract to the next lowest responsive bidder or to rebid the contract in the event that the contract is not awarded to the low bidder as the result of a failure to meet the good faith requirement.

SANCTIONS FOR FAILURE TO MEET DBE REQUIREMENTS OF THE PROJECT

Failure by the prime contractor to fulfill the DBE requirements of a project under contract or to demonstrate good faith efforts to meet the goal constitutes a breach of contract. When this occurs, the Cabinet will hold the prime contractor accountable, as would be the case with all other contract provisions. Therefore, the contractor's failure to carry out the DBE contract requirements shall constitute a breach of contract and as such the Cabinet reserves the right to exercise all administrative remedies at its disposal including, but not limited to the following:

- Disallow credit toward the DBE goal;
- Withholding progress payments;
- Withholding payment to the prime in an amount equal to the unmet portion of the contract goal; and/or
- Termination of the contract.

PROMPT PAYMENT

The prime contractor will be required to pay the DBE within seven (7) working days after he or she has received payment from the Kentucky Transportation Cabinet for work performed or materials furnished.

CONTRACTOR REPORTING

All contractors must keep detailed records and provide reports to the Cabinet on their progress in meeting the DBE requirement on any highway contract. These records may include, but shall not be limited to payroll, lease agreements, cancelled payroll checks, executed subcontracting agreements, etc. Prime contractors will be required to complete and submit a <u>signed and notarized</u> Affidavit of Subcontractor Payment (<u>TC 18-7</u>) and copies of checks for any monies paid to each DBE subcontractor or supplier utilized to meet a DBE goal. These documents must be completed and signed within 7 days of being paid by the Cabinet.

Payment information that needs to be reported includes date the payment is sent to the DBE, check number, Contract ID, amount of payment and the check date. Before Final Payment is made on this contract, the Prime Contractor will certify that all payments were made to the DBE subcontractor and/or DBE suppliers.

***** IMPORTANT *****

Please mail the original, signed and completed TC (18-7) Affidavit of Subcontractor Payment form and all copies of checks for payments listed above to the following address:

Office of Civil Rights and Small Business Development 6th Floor West 200 Mero Street Frankfort, KY 40622

The prime contractor should notify the KYTC Office of Civil Rights and Small Business Development seven (7) days prior to DBE contractors commencing work on the project. The contact in this office is Mr. Melvin Bynes. Mr. Bynes' current contact information is email address – melvin.bynes2@ky.gov and the telephone number is (502) 564-3601.

DEFAULT OR DECERTIFICATION OF THE DBE

If the DBE subcontractor or supplier is decertified or defaults in the performance of its work, and the overall goal cannot be credited for the uncompleted work, the prime contractor may utilize a substitute DBE or elect to fulfill the DBE goal with another DBE on a different work item. If after exerting good faith effort in accordance with the Cabinet's Good Faith Effort policies and procedures, the prime contractor is unable to replace the DBE, then the unmet portion of the goal may be waived at the discretion of the Cabinet.

PROHIBITION ON TELECOMMUNICATIONS EQUIPMENT OR SERVICES

In accordance with the FY 2019 National Defense Authorization Act (NDAA), 2 CFR 200.216, and 2 CFR 200.471, Federal agencies are prohibited, after August 13, 2020, from obligating or expending financial assistance to obtain certain telecommunications and video surveillance services and equipment from specific producers. As a result of these regulations, contractors and subcontractors are prohibited, on projects with federal funding participation, from providing telecommunication or video surveillance equipment, services, or systems produced by:

- Huawei Technologies Company or ZTE Corporation (or any subsidiary or affiliate of such entities)
- Hytera Communications Corporation, Hangzhou Hikvision Digital Technology Company, or Dahua Technology Company (or any subsidiary or affiliate of such entities)

<u>LEGAL REQUIREMENTS AND RESPONSIBILITY TO THE PUBLIC – CARGO PREFERENCE ACT (CPA).</u>

(REV 12-17-15) (1-16)

SECTION 7 is expanded by the following new Article:

102.10 <u>Cargo Preference Act – Use of United States-flag vessels.</u>

Pursuant to Title 46CFR Part 381, the Contractor agrees

- To utilize privately owned United States-flag commercial vessels to ship at least 50 percent of the gross tonnage (computed separately for dry bulk carriers, dry cargo liners, and tankers) involved, whenever shipping any equipment, material, or commodities pursuant to this contract, to the extent such vessels are available at fair and reasonable rates for United States-flag commercial vessels.
- To furnish within 20 days following the date of loading for shipments originating within the United States or within 30 working days following the date of loading for shipments originating outside the United States, a legible copy of a rated, 'on-board' commercial ocean bill-of-lading in English for each shipment of cargo described in paragraph 1 of this section to both the Contracting Officer (through the prime contractor in the case of subcontractor bills-of-lading) and to the Division of National Cargo, Office of Market Development, Maritime Administration, Washington, DC 20590.
- To insert the substance of the provisions of this clause in all subcontracts issued pursuant to this contract.

GRAYSON COUNTY NHPP 0021 (052)

Contract ID: 201301 Page 16 of 141

PROJECT TRAFFIC COORDINATOR (PTC)

Be advised this project is a significant project pursuant to section 112.03.12.

FUEL AND ASPHALT PAY ADJUSTMENT

The Department has included the Contract items Asphalt Adjustment and Fuel Adjustment for possible future payments at an established Contract unit price of \$1.00. The Department will calculate actual adjustment quantities after work is completed. If existing Contract amount is insufficient to pay all items on the contract with the adjustments, the Department will establish additional monies with a change order.

ASPHALT PAVEMENT RIDE QUALITY CATEGORY A

The Department will apply Pavement Rideability Requirements on this project in accordance with Section 410, Category A.

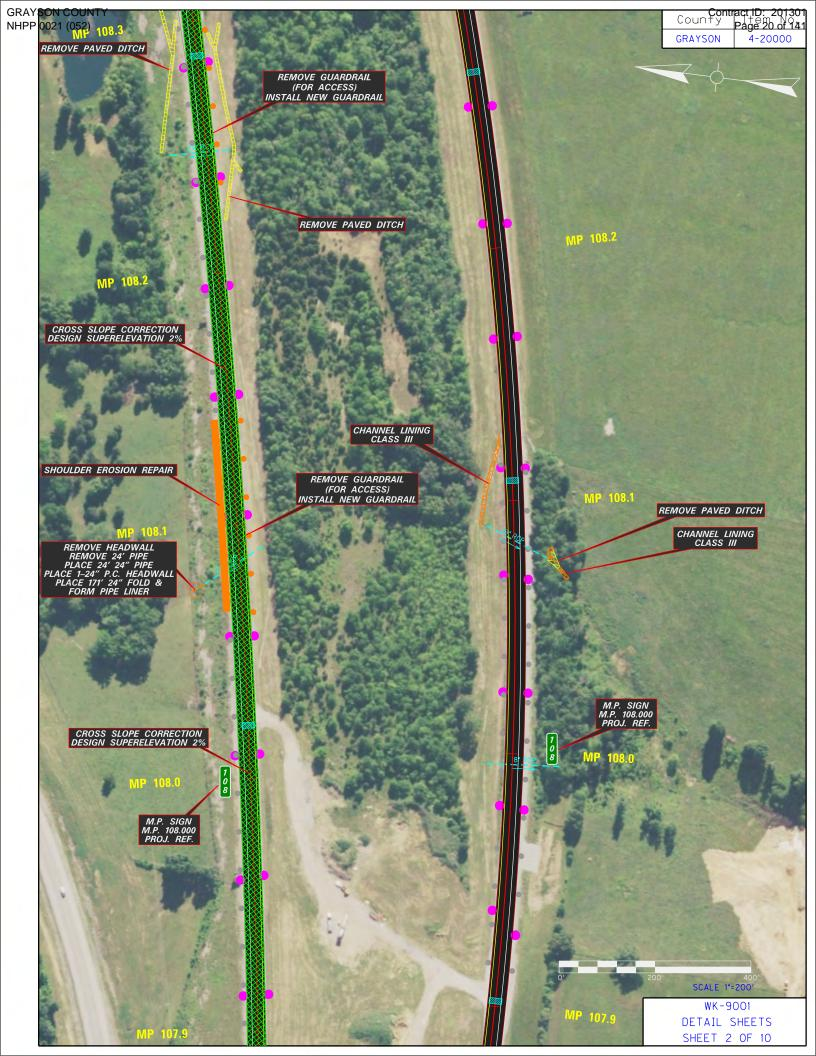
OPTION A

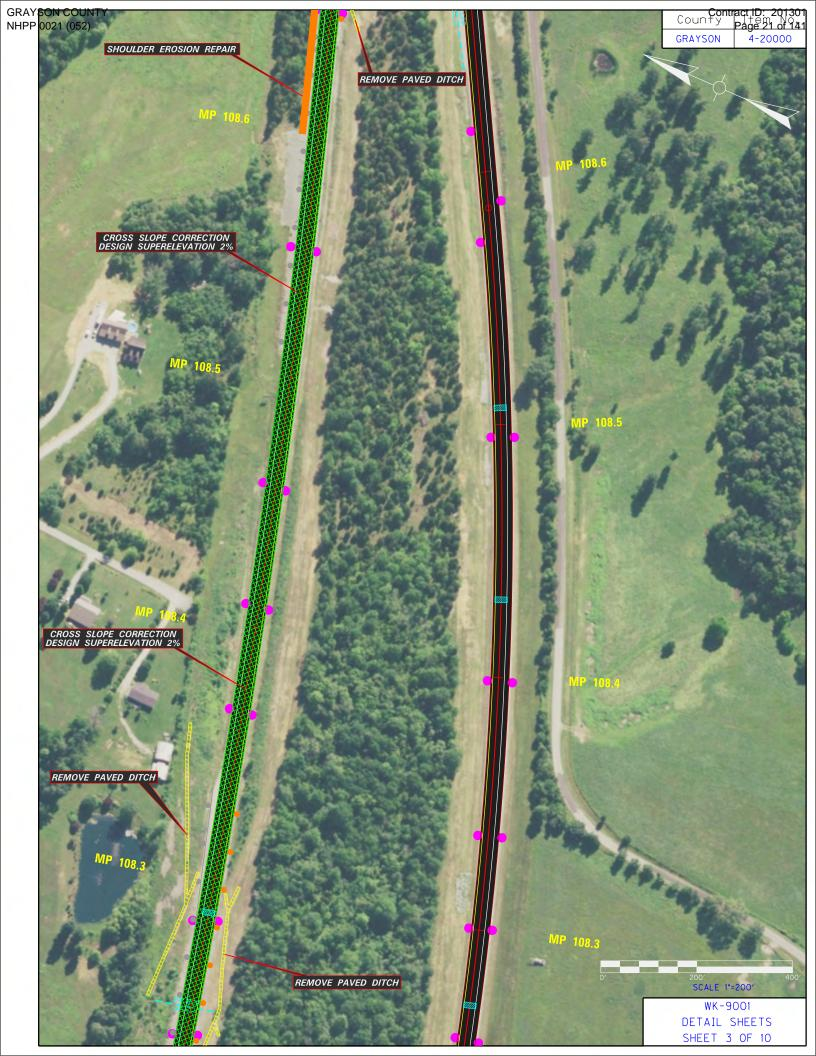
Be advised that the Department will accept compaction of asphalt mixtures furnished for driving lanes and ramps, at 1 inch (25mm) or greater, on this project according to OPTION A in accordance with Section 402 and Section 403 of the current Standard Specifications. The Department will require joint cores as described in Section 402.03.02 for surface mixtures only. The Department will accept compaction of all other asphalt mixtures according to OPTION B.

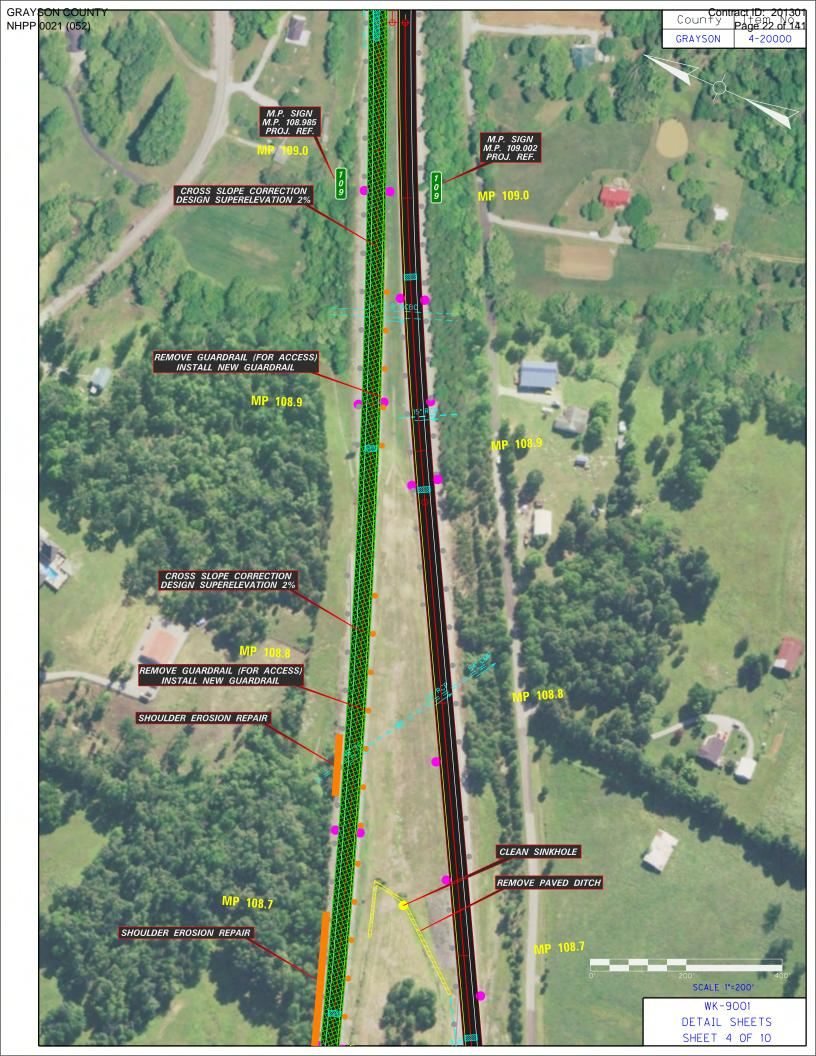
SPECIAL NOTE FOR AWARD OF CONTRACT

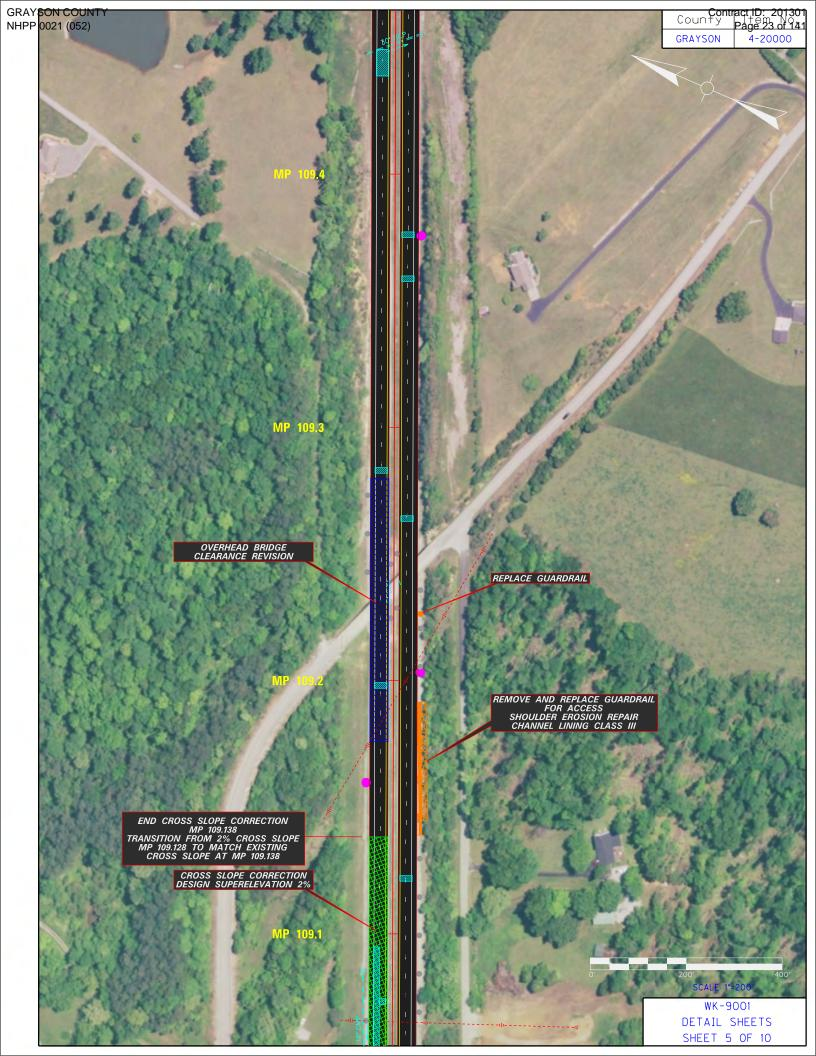
In accordance to section 103.02 of the Standard Specifications for Road and Bridge Construction, the Department may hold and not award the contract for a period not to exceed sixty (60) calendar days from the date of letting.

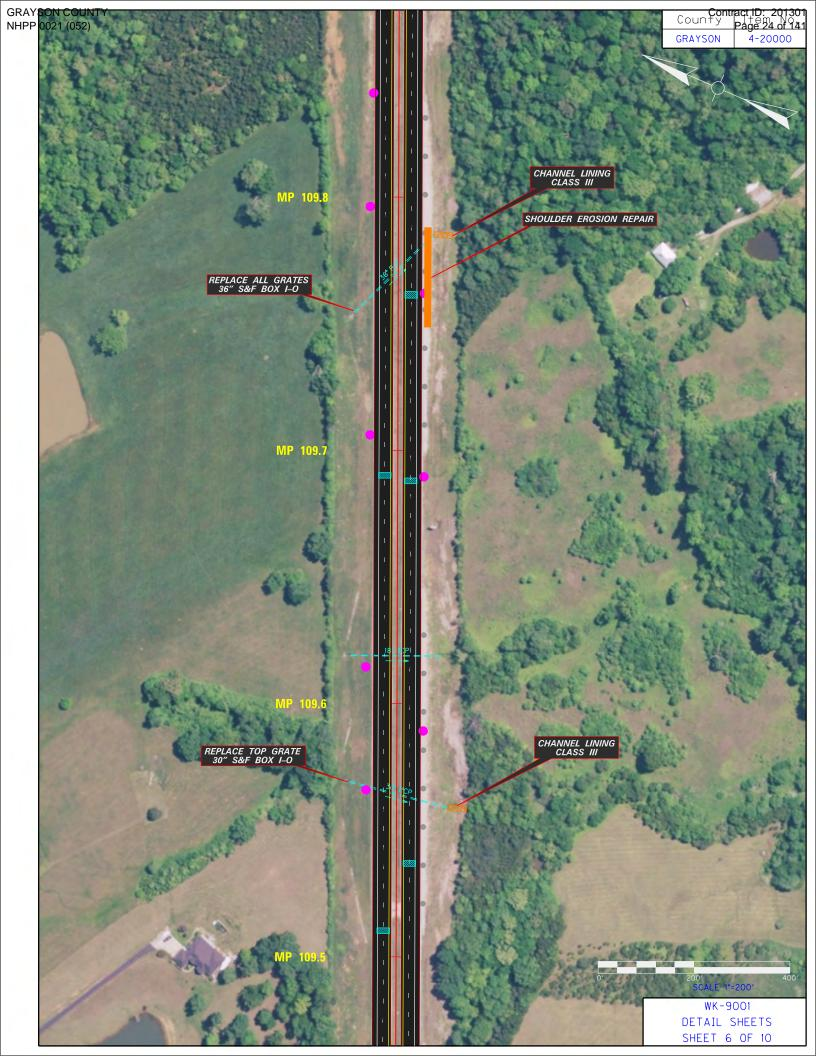


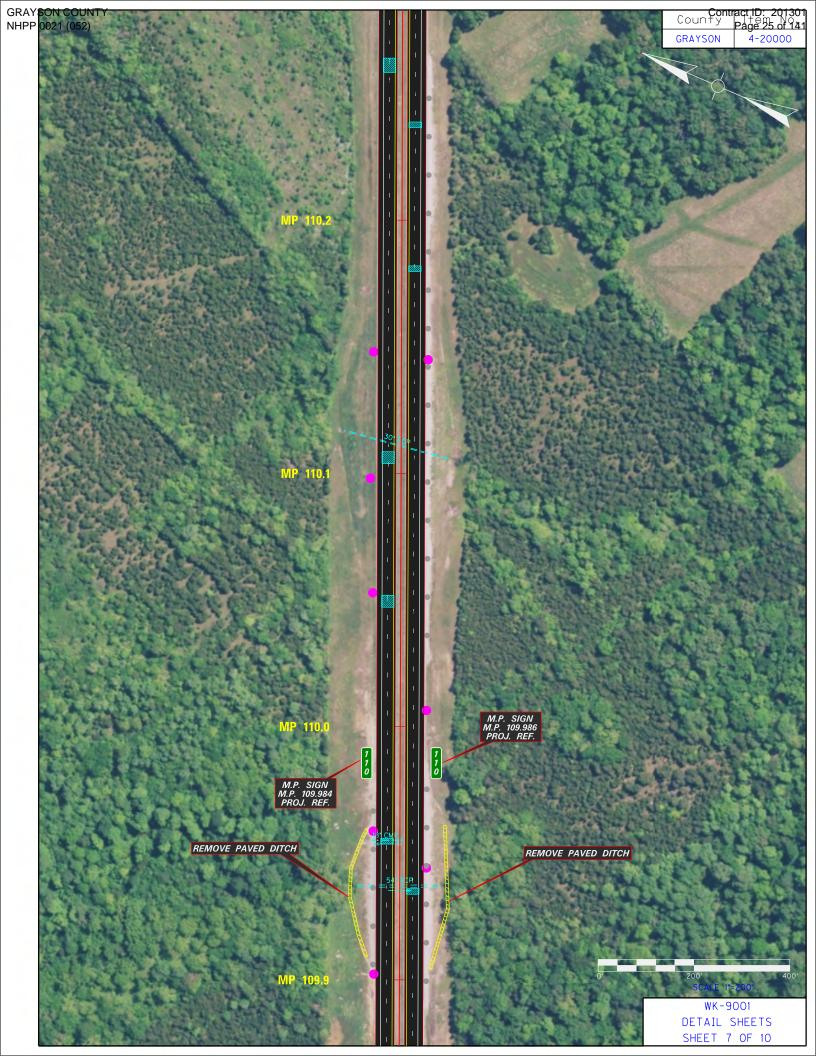


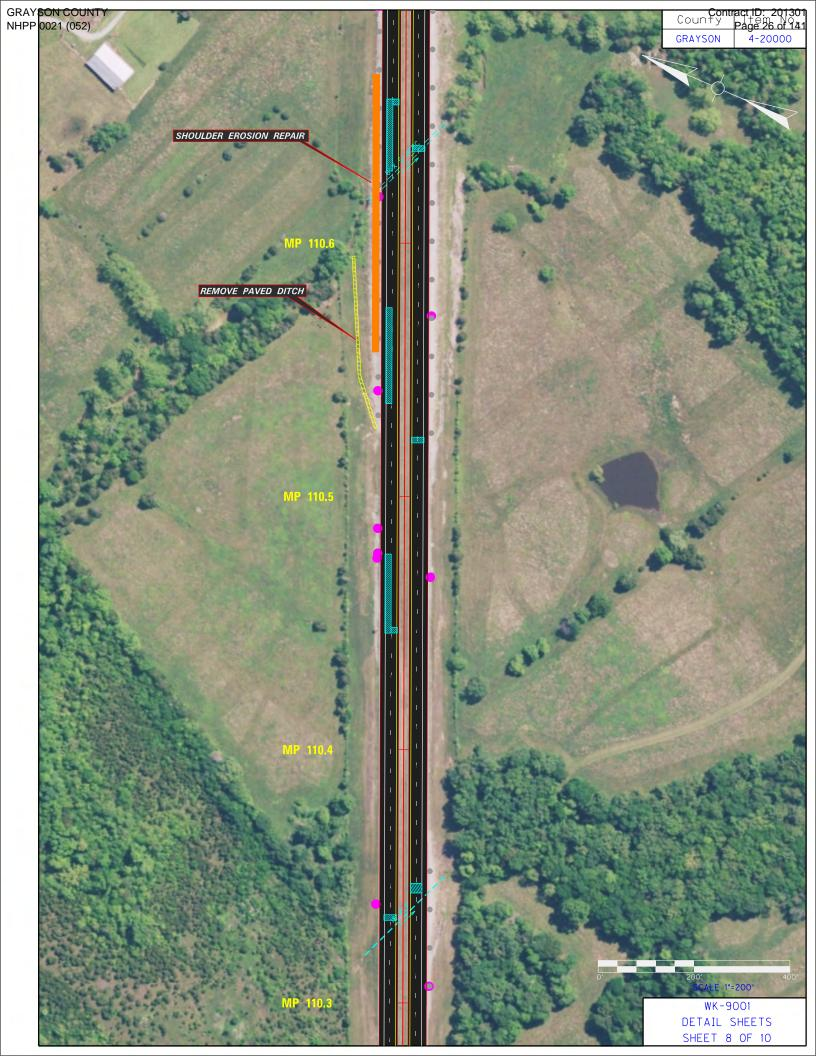


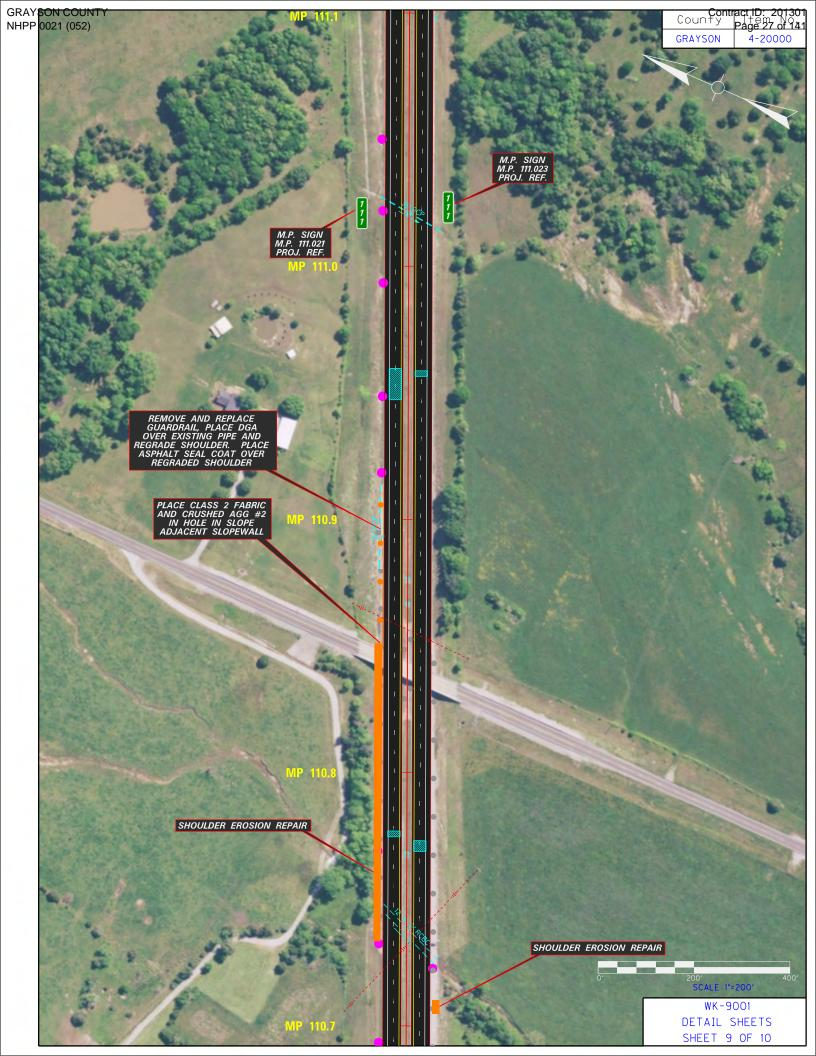


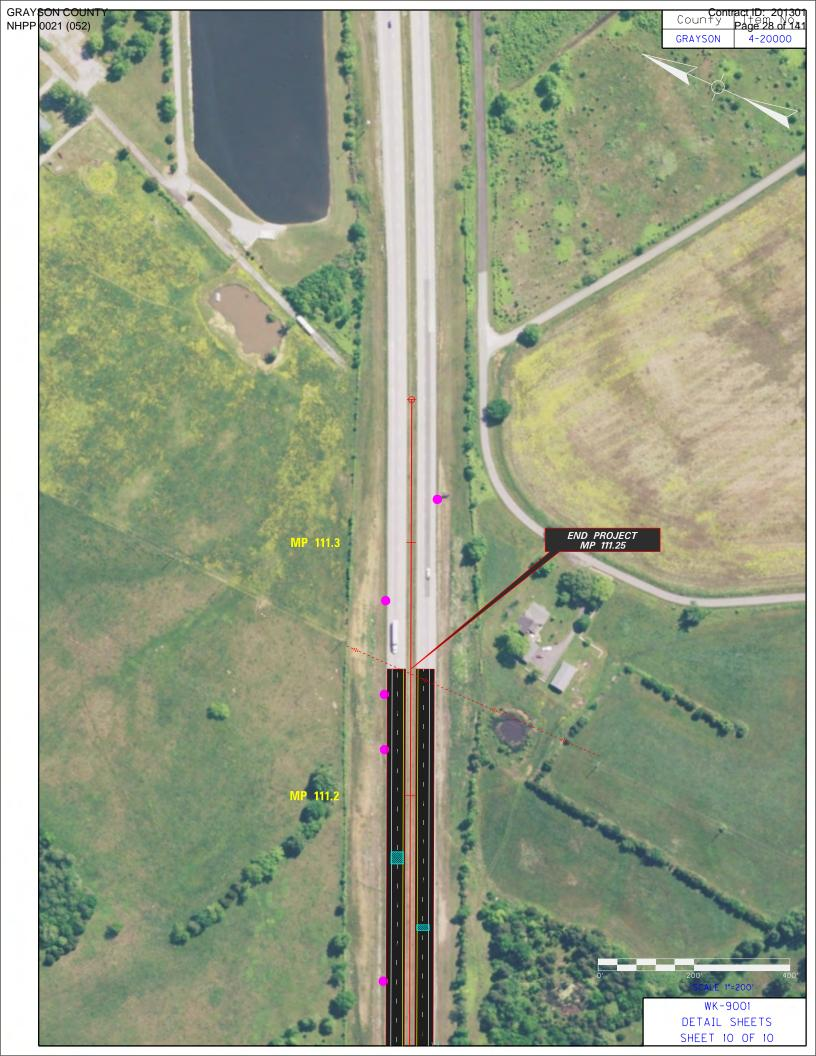


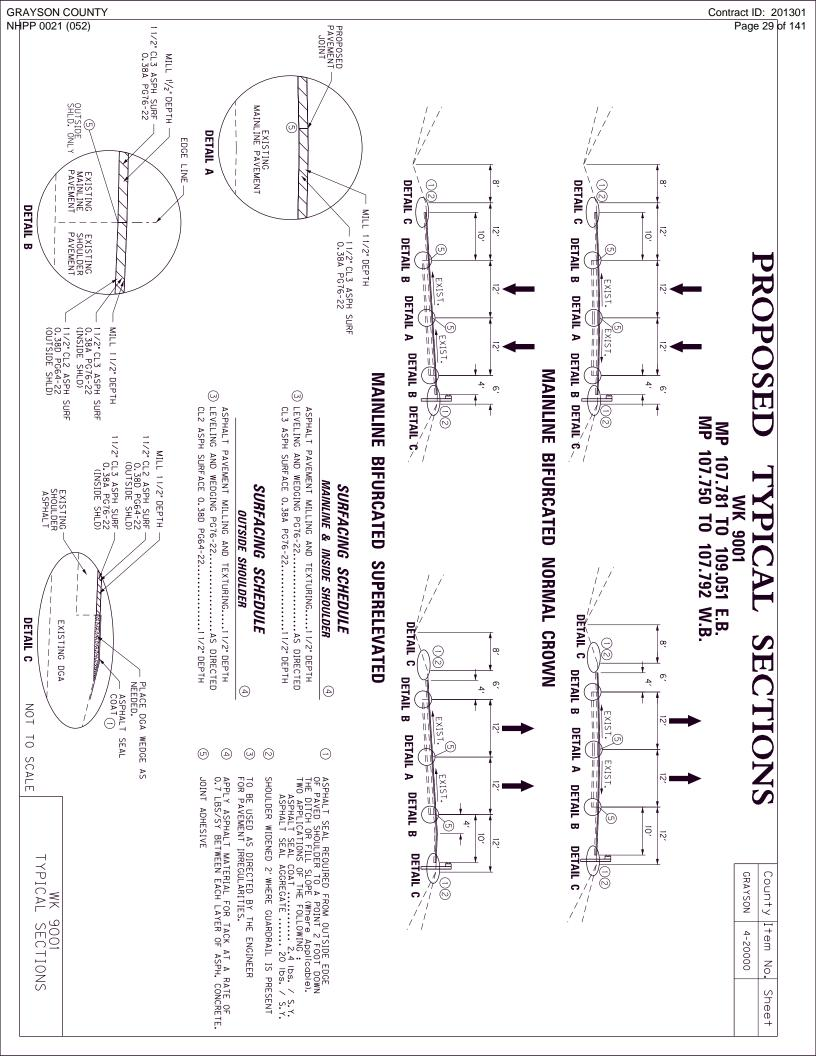


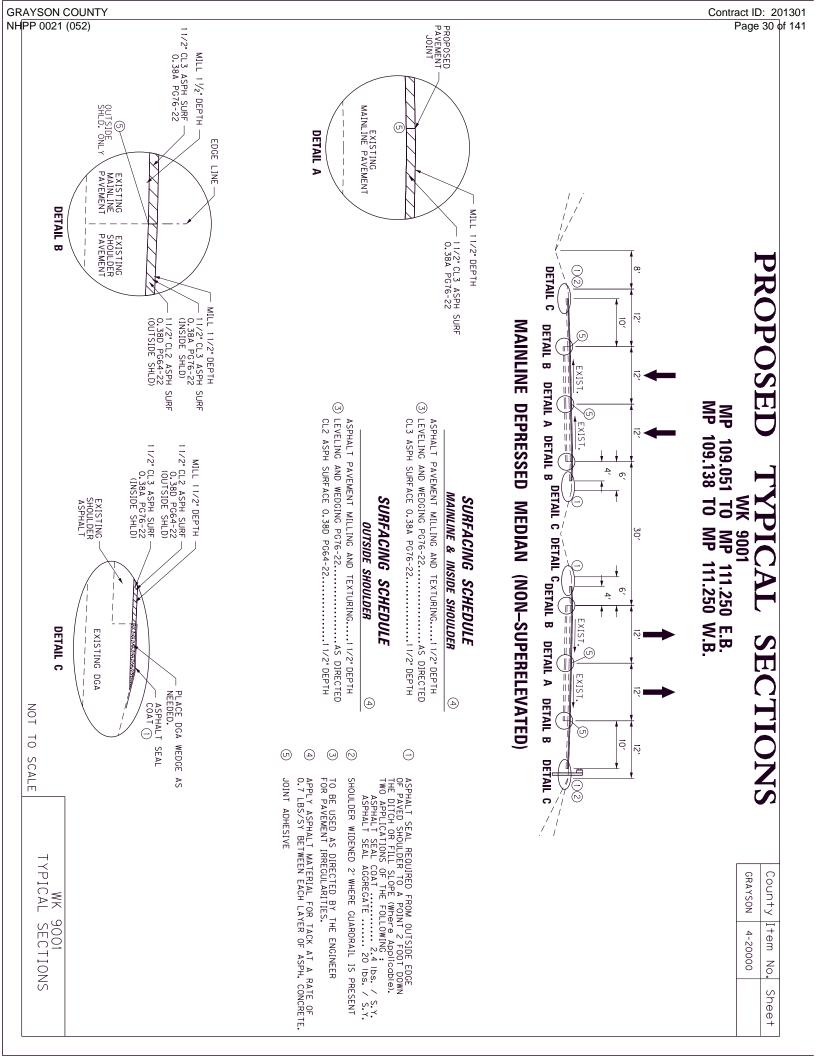












Page 31 of 141

PROPOSED SECTIONS

GRAYSON County

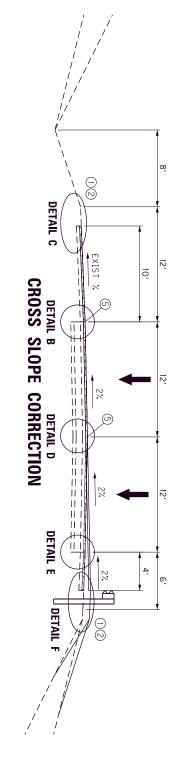
Item 4-20000

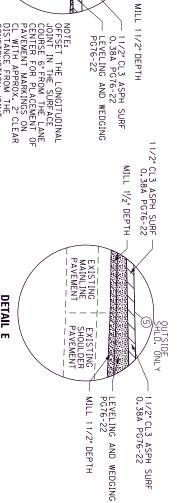
No.

Sheet

WK 9001







PROPOSED

MAINLINE PAVEMENT

DETAIL D

CONSTRUCTION JOINT

DETAIL E

LANE LINE

ASPHALT PAVEMENT MILLING AND TEXTURING....11/2" DEPTH

MAINLINE & INSIDE SHOULDER

SURFACING SCHEDULE

③ LEVELING AND WEDGING PG76-22.....AS DIRECTED CL3 ASPH SURFACE 0.38A PG76-22.....11/2" DEPTH

SURFACING SCHEDULE *OUTSIDE SHOULDER*

4

③ LEVELING AND WEDGING PG76-22.....AS DIRECTED CL2 ASPH SURFACE 0.38D PG64-22......11/2" DEPTH ASPHALT PAVEMENT MILLING AND TEXTURING.....11/2" DEPTH

LEVELING AND WEDGING PG76-22 11/2" CL3 ASPH SURF 0.38A PG76-22 MILL 11/2" DEPTH APPROX. 2:1 SLOPE
WHERE GUARDRAIL
PRESENT. APPROX.
4:1 SLOPE WHERE NO
GUARDRAIL EXISTS PLACE DGA WEDGE NEEDED. COAT (1) SEAL AS

COMPLETE JOINT RELIEF REPAIRS PRIOR TO THIS OPERATION

SEE TYPICAL NORMAL SECTION SHEETS.

DETAIL B & DETAIL C

NOTE:

MILL TYPICAL 1½" THICKNESS TO REMOVE EXISING OXIDIZED SURFACE COURSE PRIOR TO APPLICATION OF LEVELING AND WEDGING.

ALLOW THE EXISTING WHITE LINE ELEVATION TO CONTROL THE PROPOSED PROFILE GRADE. BY USE OF GRADE CONTROL COUPMENT ON THE PAARN AND BY CHECKING CROSS SLOPES WITH A LEVEL, SMART LEVEL, OR OTHER APPROVED METHODS, PLACE LEVELING AND WEDGING TO THE DESIRED PAVENUENT CROSS SLOPE. USE 0.75 NOMINAL SIZE AGGREGATE BASE FOR LEVELING OVER 2'IN THICKNESS. PLACE LEVELING IN MULTIPLE PASSES WHERE REQUIRED BY SPECIFICATION TO NOT EXCEED ALLOWABLE LAY DOWN THICKNESSES. LEVELING SHOULD RESULT IN A WEDGE OF 0'THICKNESS AT THE EXISTING WESTBOUND WHITE LINE, RANGING TO A DEPTH REQUIRED AT THE OUTSIDE OF THE INSIDE SHOULDER NEEDED TO ACHIEVE A 2'Z CROSS SLOPE (REVERSE CROWN). ROTATE FROM EXISTING PAVENENT ELEVATIONS TO THE DESIRED CROSS SLOPES AT THE STATIONS DESIGNATED ON THE PLAN

GRAYSON COUNTY NHPP 0021 (052)

 Θ

(2) SHOULDER WIDENED 2' WHERE GUARDRAIL IS PRESENT

W SLOPE CORRECTION. TO BE USED AS DIRECTED BY THE ENGINEER FOR PAVEMENT IRREGULARITIES AND CROSS

<u>(4</u>) APPLY ASPHALT MATERIAL FOR TACK AT A RATE OF 0.7 LBS/SY BETWEEN EACH LAYER OF ASPH. CONCRETE.

(5) JOINT ADHESIVE

CROSS YPICAL SECTIONS S SLOPE CORRECTION WK 9001 GRAYSON COUNTY Contract ID: 201301

GRAYSON COUNTY

ITEM NO. 4-20000, PAVEMENT REHABILITIATION MILEPOINT 107.781 E.B. & 107.750 W.B. TO 111.250 GENERAL SUMMARY

| ITENA NILINADED | GENERAL SOMMARY | | LINUT | OLIANITITY |
|-----------------|---|-----|-------|------------|
| ITEM NUMBER | ITEM | | UNIT | QUANTITY |
| 00001 | DGA BASE | (1) | TON | 4,270 |
| 00100 | ASPHALT SEAL AGGREGATE | 1 | TON | 165 |
| 00103 | ASPHALT SEAL COAT | 1 | TON | 20 |
| 00301 | CL2 ASPH SURF 0.38D PG64-22 | 1 | TON | 3,382 |
| 00336 | CL3 ASPH SURF 0.38A PG76-22 | 1 | TON | 9,468 |
| 24970EC | ASPHALT MATERIAL FOR TACK NON-TRACKING | 1 | TON | 63 |
| 02676 | MOBILIZATION FOR MILL & TEXT | 1 | LS | 1 |
| 02677 | ASPHALT PAVE MILLING & TEXTURING | 1 | TON | 13,260 |
| 20071EC | JOINT ADHESIVE | 1 | LF | 73,920 |
| 00216 | CL3 ASPH BASE 1.00D PG76-22 | 1 | TON | 903 |
| 00194 | LEVELING & WEDGING PG76-22 | 1 | TON | 2,856 |
| 20509ED | BLOW UP/RELIEF JOINT | 1 | SQYD | 3,195 |
| | | | | |
| 00464 | CULVERT PIPE-24 IN | 2 | LF | 24 |
| 01208 | PIPE CULVERT HEADWALL-24 IN | 2 | EACH | 1 |
| 01310 | REMOVE PIPE | 2 | LF | 24 |
| 02165 | REMOVE PAVED DITCH | 2 | SQYD | 1,960 |
| 02484 | CHANNEL LINING CLASS III | (2) | TON | 2,614 |
| 02625 | REMOVE HEADWALL | (2) | EACH | 1 |
| 22660EN | REPLACE GRATE | 2 | LB | 1,433 |
| 24863EC | PVC FOLD AND FORM PIPE LINER-24 IN | (2) | LF | 171 |
| | | Ū | | |
| 21802EN | G/R STEEL W BEAM-S FACE (7 FT POST) | (3) | LF | 5,450 |
| 02381 | REMOVE GUARDRAIL | (3) | LF | 5,750 |
| 01982 | DELINEATOR FOR GUARDRAIL MONO DIRECTIONAL WHITE | (3) | EACH | 46 |
| 02367 | GUARDRAIL END TREATMENT TYPE 1 | (3) | EACH | 6 |
| 02369 | GUARDRAIL END TREATMENT TYPE 2A | (3) | EACH | 4 |
| | | | | |
| 02159 | TEMP DITCH | | LF | 9,240 |
| 02160 | CLEAN TEMP DITCH | | LF | 4,620 |
| 02703 | SILT TRAP TYPE A | | EACH | 2 |
| 02704 | SILT TRAP TYPE B | | EACH | 2 |
| 02705 | SILT TRAP TYPE C | | EACH | 2 |
| 02706 | CLEAN SILT TRAP TYPE A | | EACH | 2 |
| 02707 | CLEAN SILT TRAP TYPE B | | EACH | 2 |
| 02708 | CLEAN SILT TRAP TYPE C | | EACH | 2 |
| 02700 | | | | _ |
| 02575 | DITCHING AND SHOULDERING | | LF | 18,480 |
| 05950 | EROSION CONTROL BLANKET | | SQYD | 6,000 |
| | ROM DAVING SLIMMARY | | 3410 | 0,000 |

1 CARRIED OVER FROM PAVING SUMMARY

⁽²⁾ CARRIED OVER FROM PIPE SUMMARY

⁽³⁾ CARRIED OVER FROM GUARDRAIL SUMMARY

GRAYSON COUNTY Contract ID: 201301

GRAYSON COUNTY

ITEM NO. 4-20000, PAVEMENT REHABILITIATION MILEPOINT 107.781 E.B. & 107.750 W.B. TO 111.250 GENERAL SUMMARY

| | CENTER OF SOME | | |
|-------------|-------------------------------------|------|-----------|
| ITEM NUMBER | ITEM | UNIT | QUANTITY |
| 05952 | TEMP MULCH | SQYD | 6,453 |
| 05953 | TEMP SEEDING AND PROTECTION | SQYD | 4,840 |
| 05963 | INITIAL FERTILIZER | TON | 0.9 |
| 05964 | MAINTENANCE FERTILIZER | TON | 0.5 |
| | | | |
| 05985 | SEEDING AND PROTECTION | SQYD | 9,680 |
| 05992 | AGRICULTURAL LIMESTONE | TON | 6 |
| 40030 | TEMPORARY SILT FENCE | LF | 9,240 |
| | | | |
| 02562 | TEMPORARY SIGNS | SQFT | 800 |
| 02650 | MAINTAIN & CONTROL TRAFFIC | LS | 1 |
| 02671 | PORTABLE CHANGEABLE MESSAGE SIGN | EACH | 4 |
| 02775 | ARROW PANEL | EACH | 2 |
| 06549 | PAVE STRIPING-TEMP REM TAPE-B | LF | 9,000 |
| 06550 | PAVE STRIPING-TEMP REM TAPE-W | LF | 3,600 |
| 06551 | PAVE STRIPING-TEMP REM TAPE-Y | LF | 3,600 |
| 06511 | PAVE STRIPING-TEMP PAINT-6 IN | LF | 166,320 |
| | | | 100,020 |
| 02696 | SHOULDER RUMBLE STRIPS | LF | 73,920 |
| 06401 | FLEXIBLE DELINEATOR POST-M/W | EACH | 242 |
| 06542 | PAVE STRIPING-THERMO-6 IN W | LF | 46,200 |
| 06543 | PAVE STRIPING-THERMO-6 IN Y | LF | 36,960 |
| 24489EC | INLAID PAVEMENT MARKER | EACH | 462 |
| | | | |
| 00078 | CRUSHED AGGREGATE SIZE NO 2 | TON | 1,397 |
| | | | |
| 02603 | FABRIC-GEOTEXTILE CLASS 2 | SQYD | 18 |
| | | | |
| 01005 | PERFORATED PIPE EDGE DRAIN-4 IN | LF | 18,000 |
| 01010 | NON-PERFORATED PIPE-4 IN | LF | 780 |
| 01015 | INSPECT & CERTIFY EDGE DRAIN SYSTEM | LS | 1 |
| 01020 | PERF PIPE HEADWALL TY 1-4 IN | EACH | 9 |
| 01024 | PERF PIPE HEADWALL TY 2-4 IN | EACH | 9 |
| 01028 | PERF PIPE HEADWALL TY 3-4 IN | EACH | 9 |
| 01740 | CORED HOLE DRAINAGE BOX CON-4 IN | EACH | 9 |
| 20758ED | | EACH | 1 |
| | | | |
| 24781EC | INTELLIGENT COMPACTION FOR ASPHALT | TON | 15,706 |
| 24891EC | PAVE MOUNT INFRARED TEMP EQUIPMENT | SQFT | 1,032,777 |

4 INCLUDES 1,343 TONS FOR SHOULDER EROSION REPAIR, 13 TONS CLEAN SINKHOLE, 5 TONS SLOPE REPAIR AT BR. SLOPE WALL, 36 TONS PERF. PIPE HEADWALLS.

⁽⁵⁾ INCLUDES 15 SY FOR CLEAN SINKHOLE AND 3 SY SLOPE REPAIR AT BRIDGE SLOPE WALL.

⁽⁶⁾ ESTIMATE TO REPLACE 25% OF EXISTING EDGE DRAIN SYSTEM.

NHTF 602 i (032)

WK9001

GRAYSON COUNTY

ITEM NO. 4-20000, PAVEMENT REHABILITIATION MILEPOINT 107.781 E.B. & 107.750 W.B. TO 111.250 GENERAL SUMMARY

| | GENERAL SUMMARY | | |
|-----------|-------------------------------------|----------|---------|
| EM NUMBER | ITEM | UNIT | QUANTII |
| 02726 | STAKING | LS | 1 |
| 24986EC | HMA ELECTRONIC DELIVERY MGMT SYSTEM | LS | 1 |
| 02469 | CLEAN SINKHOLE | EACH | 1 |
| 02568 | MOBILIZATION | LS | 1 |
| 02569 | DEMOBILIZATION | LS | 1 |
| | | | |
| 10020NS | FUEL ADJUSTMENT | DOLL | 25,853 |
| 10030NS | ASPHALT ADJUSTMENT | DOLL | 64,935 |
| | | | |
| | | | |
| | | | |
| | | | |
| | | | |
| | | | |
| | | | |
| | | | |
| | | | |
| | | | |
| | | | |
| | | | |
| | | | |
| | | | |
| | | <u> </u> | |
| | | | |
| | | | |
| | | | |
| | | | |
| | | | |

WK9001

GRAYSON COUNTY

ITEM NO. 4-20000, PAVEMENT REHABILITIATION MILEPOINT 107.781 E.B. & 107.750 W.B. TO 111.250 PAVING SUMMARY

| PAVING AREAS | | PAVING AREAS | | | | | | |
|--------------------------------------|---------|---------------------------------|-------|--|--|--|--|--|
| ITEM | TOTAL | ITEM | TOTAL | | | | | |
| MAINLINE AND INSIDE SHOULDERS | | SHOULDERS | | | | | | |
| 1.5" ASPH PAVE MILLING AND TEXTURING | 114,753 | ASPHALT SEAL AGGREGATE | 8,214 | | | | | |
| 1.5" CL3 ASPH SURF 0.38A PG76-22 | 114,753 | ASPHALT SEAL COAT | 8,214 | | | | | |
| | | DGA WEDGE X-SLOPE REVISION (CY) | 1,665 | | | | | |
| | | | | | | | | |
| OUTSIDE SHOULDERS | | | | | | | | |
| 1.5" ASPH PAVE MILLING AND TEXTURING | 40,986 | | | | | | | |
| 1.5" CL2 ASPH SURF 0.38D PG64-22 | 40,986 | | | | | | | |
| BRIDGE CLEARANCE PROFILE ADJUSTMENT | | | | | | | | |
| 0" TO 4" ASPH PAVE MILLING AND TEXT | 2,133 | | | | | | | |
| 4" ASPH PAVE MILLING AND TEXTURING | 800 | | | | | | | |
| | | | | | | | | |
| | | | | | | | | |
| | | | | | | | | |
| | | | | | | | | |

PAVING SUMMARY

| ITEM NUMBER | ITEM | UNIT | QUANTITY | | | | | | | | |
|-------------|--|--------|----------|--|--|--|--|--|--|--|--|
| 00001 | DGA BASE ① |) TON | 4,270 | | | | | | | | |
| 00100 | ASPHALT SEAL AGGREGATE 2 |) TON | 165 | | | | | | | | |
| 00103 | ASPHALT SEAL COAT |) TON | 20 | | | | | | | | |
| 00301 | CL2 ASPH SURF 0.38D PG64-22 | TON | 3,382 | | | | | | | | |
| 00336 | CL3 ASPH SURF 0.38A PG76-22 | TON | 9,468 | | | | | | | | |
| 24970EC | ASPHALT MATERIAL FOR TACK NON-TRACKING 4 |) TON | 63 | | | | | | | | |
| 02676 | MOBILIZATION FOR MILL & TEXT | LS | 1 | | | | | | | | |
| 02677 | ASPHALT PAVE MILLING & TEXTURING | TON | 13,260 | | | | | | | | |
| 20071EC | JOINT ADHESIVE | LF | 73,920 | | | | | | | | |
| 00216 | CL3 ASPH BASE 1.00D PG76-22 |) TON | 903 | | | | | | | | |
| 00194 | LEVELING & WEDGING PG76-22 6 |) TON | 2,856 | | | | | | | | |
| 20509ED | BLOW UP/RELIEF JOINT 7 |) SQYD | 3,195 | | | | | | | | |
| | | | | | | | | | | | |
| | | | | | | | | | | | |
| | | | | | | | | | | | |

- (1) INCLUDES 354 TONS FOR SHOULDER DROPOFFS, 304
 TONS CARRIED OVER FROM SHOULDER EROSION REPAIR
 DETAIL, AND 166 TONS FOR MP 110.9 SHOULDER GRADING.
- ② BASED ON COVERAGE OF APPROX. 50% OF SHOULDERS. BASED ON 2 APPLICATIONS OF 20LBS/SY.
- (3) BASED ON COVERAGE OF APPROX. 50% OF SHOULDERS. BASED ON 2 APPLICATIONS OF 2.4 LBS/SY.
- 4 BASED ON APPLICATION RATE OF 0.7 LBS/SY
- (5) INCLUDES 903 TONS BASE FOR P. PIPE TRENCH CAP.
- 6 FOR CROSS SLOPE CORRECTION, SEE DETAIL SHEETS.
- 7 CARRIED OVER FROM RELIEF JOINT DETAIL

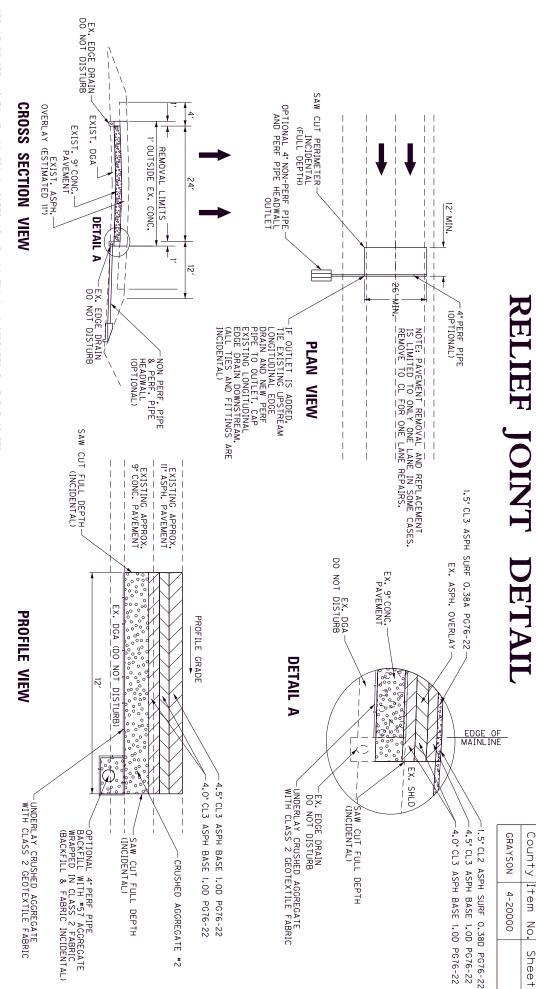
NOTE: ALL QUANTITIES CARRIED OVER TO GENERAL SUMMARY.

| 110 | 021 (0 | 52) | | | | | | | | | | | | | | | | | | | | | | Pa |
|-------|--------|-----------------------|-------------------------------|-------------------------------------|-------------------------|---|-----------|------|--------------------------------|--------------------------------|--------------------------------|--------------------------------|--|---------------------------------|---|---|-------------------------------------|--|--|--|---|---|---|---------------|
| | | | | 0 | | DESCRIPTION | | | W.B. INSIDE (X SLOPE REVISION) | PROFILE CORRECTION (BR. CLEAR.)SHOULDER ACCESS | W.B. OUTSIDE SHLD REPAIR ACCESS | | | FROM SHOULDER EROSION REPAIR DETAIL | | | | | | | |
| | | | N O | .25(| | | | | | | | | | | | | | | | | | | | |
| | | | IIATI |) 111 | | | | | | | | | | | | | | | | | | | + | |
| 1 | | | BILIT | .B. T(| | | | | - | | | | | | 1 | + | | | | | + | - | + | |
| | | > | ₹EH∀ | 0 W | ARY | | | | | | | | | | | - | | | | | - | | 1 | |
| | 1 | LNO | INT | 7.75 | Σ | | | | | | | | | | | | | | | | | | | |
| | WK9001 | OS Z | /EME | & 10 | IL SU | | | | | | | | | | | | | | | | | | | |
| of | M | GRAYSON COUNTY | 000, PAVEMENT REHABILITIATION | .781 E.B. & 107.750 W.B. TO 111.250 | UARDRAIL SUMMARY | | | | | | | | | | | | | | | | | | 1 | |
| 1 | | GR | -20000 | .07.781 | GUAF | GUARDRAIL END AS 39YT TN3MTA3AT | 02369 | EACH | 1 | - | 1 | 1 | | | | | | | | | | | | 4 |
| Sheet | | | 0.4 | INT 1 | | GUARDRAIL END £ 39YT TNEMTA3RT | 02367 | EACH | 1 | - | 1 | 1 | 1 | 1 | | | | | | | | | | 9 |
| | | | ITEM NO. 4-20 | MILEPOINT 107 | | DELINEATOR FOR GUARITE MONO DIRECTIONAL WHITE | 01982 | EACH | | 10 | 21 | 8 | 2 | 2 | | | | | | | | | 1 | 46 |
| | | | | 2 | | KEMOVE GUARDRAIL | 02381 | F | 475 | 550 | 1062.5 | 437.5 | 262.5 | 112.5 | | | 2850 | | | | | | | 5750 |
| | | | | | | G/R STEEL W BEAM-S FACE (7 FT POST) | 21802EN | H. | 425 | 200 | 1012.5 | 387.5 | 212.5 | 62.5 | | | 2850 | | | | | | | 5450 |
| | | | | | | TO MILEPOST ** | | | 108.146 | 108 337 | 108.834 | 108.957 | 109.281 | 110.902 | | | | | | | | | | |
| | | | | | | FROM MILEPOST ** | ITEM CODE | | 108.058 | 108 228 | 108.635 | 108.876 | 109.232 | 110.881 | | | | | | | | | | PROJECT TOTAL |
| | | | | | | POINT NUMBERS * | TI. | | | | | | | | | | | | | | | | | PRO |

GRAYSON COUNTY NHPP 0<u>021 (052)</u> Contract ID: 201301 Page 37 of 141

Sheet 1 of 1

| | | | | | REMARKS | | | W.B. OUTSIDE | W.B. OUTSIDE, 30" S&F TOP GRATE | W.B. OUTSIDE, 36" S&F ALL GRATES | F B OLITSIDE | E.B. OUTSIDE | E.B. INSIDE | BIFUR. MED. | E.B. OUTSIDE | E.B. OUTSIDE | E.B. OUTSIDE | E.B. OUTSIDE | W.B. INSIDE | W.B. OUTSIDE | W.B. INSIDE | W.B. OUTSIDE | W.B. OUTSIDE | | | | | | | |
|--------|-----------------------|---------------------------------|---------------------------------------|--------------|---------------------------------|-----------|------|--------------|---------------------------------|----------------------------------|--------------|--------------|-------------|-------------|--------------|--------------|--------------|--------------|-------------|--------------|-------------|--------------|--------------|--|------------------------|---|---|---------------|----------|---------------|
| | | | | | | | | | | | - | | | | | | | | | | | | | | | | 1 | \downarrow | - | |
| | | Z | .250 | | | | | | | | - | | | | | | | | | | | | | | | | 4 | + | | <u> </u> |
| | | IATIC | 111 | | | | | | | | - | | | | | | | | | | | | | | \dashv | - | + | + | 1 | H |
| | | BILIT | 3. TO | | | | | | | | | | | | | | | | | | | | | | | | + | $\frac{1}{1}$ | | + |
| | > | 20000, PAVEMENT REHABILITIATION | 07.781 E.B. & 107.750 W.B. TO 111.250 | | | | | - | | | | | | | | | | | | | | | | | \dashv | | + | + | <u> </u> | <u> </u> |
| _ | GRAYSON COUNTY | NTR | 7.75 | ARY | | | | | | | | | | | | | | | | | | | | | | | + | + | 1 | <u> </u> |
| WK9001 | 0 2 | /EME | & 10 | PIPE SUMMARY | | | | - | | | | | | | | | | | | | | | | | | | † | | | + |
| Š | VYSO | , PAV | E.B. | PE SI | | | | | | | l | | | | | | | | | | | | | | | | 1 | | | |
| | GR/ | 000 | .781 | 집 | | | | | | | | | | | | | | | | | | | | | | | | | | |
| | | 4-20 | | | PVC FOLD AND FORM PIPE | 1 24863EC | LF | 171 | | | | | | | | | | | | | | | | | Ц | | 1 | 1 | | 171 |
| | | ITEM NO. 4- | MILEPOINT 1 | | REPLACE GRATE | 22660EN | ΠB | | 215 | 1218 | | | | | | | | | | | | | | | Ц | | | 1 | | 1433 |
| | | TEM | ILEP | | REMOVE HEADWALL | 02625 | EACH | 1 | | | | | | | | | | | | | | | | | | | | _ | | 1 |
| | | _ | Σ | | CHANNEL LINING CLASS III | 02484 | TON | | | | 30 | 54 | 162 | | | | 53 | | 314 | | | , | 243 | | Ц | | | | | 2614 |
| | | | | | REMOVE PAVED DITCH | 02165 | SQYD | | | | 30 | 66 | | 267.33 | | 203.11 | | | 313.89 | 430.78 | 32.22 | 430.78 | 242.56 | | Ш | | | | | 1959.7 |
| | | | | | KEMONE PIPE | 01310 | LF | 24 | | | | | | | | | | | | | | | | | | | | | | 24 |
| | | | | | PIPE CULVERT HEADWALL- 24 IN | 01208 | EACH | 1 | | | | | | | | | | | | | | | | | $\lfloor \overline{1}$ | | | | | 1 |
| | | | | | CULVERT PIPE-24 IN | 00464 | LF | 24 | | | | | | | | | | | | | | | | | | | | | | 24 |
| | | | | | STATION | ITEM CODE | UNIT | 108.076 | 109.569 | 109.754 | 108 07 | 108.07 | 108.11 | 108.72 | 109.17 | 109.93 | 109.56 | 109.79 | 108.26 | 108.31 | 108.64 | 109.94 | 110.56 | | | | | | | PROJECT TOTAL |



CONSTRUCT RELIEF JOINTS AT LOCATIONS LISTED OR AT LOCATIONS AS DIRECTED BY THE ENGINEER.

RELIEF JOINTS ARE GENERALLY INTENDED TO COINCIDE WITH AN EXISTING REFLECTIVE CRACK AND/OR PAVEMENT JOINT BLOWUP FAILURE. LOCATIONS CHOSEN WERE INTENDED TO PROVIDE RELIEF AT INTERVALS OF 500' TO 2500', PRIMARILY WITH SPACINGS LESS THAN 2000'. THE ENGINEER RESERVES THE RIGHT TO ADJUST LOCATIONS OF RELIEF JOINTS AS FIELD CONDITIONS WARRANT. ATTENTION: MILEPOINTS LISTED WERE DERIVED FROM AN ESTABLISHED CENTERLINE AND DO NOT MATCH THE LOCATION OF THE EXISTING REFERENCE MARKERS (MILE POST SIGNS).

SAW CUT, FULL DEPTH, TO THE BOTTOM OF EXISTING CONCRETE ELEVATION THE PERIMETER OF THE PROPOSED RELIEF JOINT. SAW CUT WILL BE CONSIDERED INCIDENTAL TO "BLOW UP/RELIEF JOINT". REMOVE EXISTING PAVEMENT TO THE TOP OF DGA LAYER EXERCISING CAUTION TO NOT DAMAGE SURROUNDING PAVEMENT. IF DGA IS DISTURBED IN THE REMOVAL PROCESS, RESHAPE AND COMPACT PRIOR TO CRUSHED STONE PLACEMENT. PLACE ASPHALT BASE IN LAYERS AT THE PRESCRIBED COMPACTED DEPTHS, AND IN ACCORDANCE WITH THE SPECIFICATIONS.

CONSTRUCT RELIEF JOINTS 12' MIN. IN LENGTH LONGITUDINALLY ALONG MAINLINE CENTERLINE AND EXTENDING APPROXIMATELY I' WIDER THAN THE EXISTING UNDERLYING CONCRETE PAVEMENT WIDTH.

THE CONTRACT UNIT PRICE FOR "BLOW UP/RELIEF JOINT WILL INCLUDE AND BE CONSIDERED FULL COMPENSATION FOR ALL ITEMS OF WORK REQUIRED TO SAW CUT EXISTING PAVEMENT, REMOVE EXISTING PAVEMENT, PREPARE STONE BASE, CRUSHED AGGREGATE *2 BACKFILL, ASPHALT MATERIAL FOR TACK BETWEEN LAYERS, PLACEMENT OF AND COMPACTION OF ASPHALT BASE, AND ANY OTHER ITEM REQUIRED TO COMPLETE THE RELIEF JOINT.

DO NOT BEGIN MILL AND INLAY OF FINAL SURFACING UNTIL TRAFFIC HAS BEEN ALLOWED TO RUN ON THE RELIEF JOINT ASPHALT BASE FOR A MINIMUM OF 14 DAYS.

GRAYSON COUNTY SEXERCISE CAUTION TO NOT DAMAGE THE EXISTING EDGE DRAIN SYSTEM. COMPLETE RELIEF JOINTS PRIOR TO INSPECTION AND REPAIRS TO THE EDGE DRAIN SYSTEM.

OF THE ENGINEER DETERMINES CONDITIONS WARRANT, A 4 INCH NON-PERFORATED PIPE OUTLET MAY BE ADDED AND A 4 INCH NON-PERFORATED PIPE HEADWALL

ADDED AT THE LOW POINT IN THE RELIEF JOINT EXCAVATION. IF AN OUTLET IS ADDED, GRADE STONE AND OUTLET PIPE TO DRAIN AT 4% CRADE (3% MINIMUM).

OWILL BE MADE AT THE CONTRACT UNIT PRICE.

EREFILL TRENCHES TO THE EXISTING SURFACE LEVEL. THE TOP 1/2 WILL BE CONSIDERED SACRIFICIAL, TO BE MILLED AND REPLACED WITH THE FINAL SURFACING.

> RELIEF TNIOL DETAIL

INSIDE **EASTBOUND** × × × × × × × × × × × LANE LOCATIONS OUTSIDE SHEET TOTAL × LANE WESTBOUND INSIDE ×× × × × × ×× × × × × × × × × × LANE OUTSIDE × × × × × × × × × × × × × LANE BEGIN MP 110.258 110.104 109.282 110.537 110.446 110.343 110.180 110.047 109.954 109.934 109.760 109.689 109.687 109.536 109.439 109.375 109.358 109.263 109.197 109.121 109.044 108.968 108.884 108.881 108.666 108.430 108.107 107.901 107.812 110.446 110.333 108.020 107.796 110.237 109.509 109.072 108.658 108.505 108.285 108,269 END MP 110.448 110.264 110.239 110.182 110.109 109.691 109.284 110.574 110.347 110.335 109.956 109.936 109.763 109.689 109.449 109.377 109.360 109.265 109.199 109.095 108.970 108.886 108.884 108.669 108,508 108.432 108.287 108.271 107.903 110.477 110.052 109.538 109.511 109,123 108.109 107.814 107.798 108.660 108.022 110.523 109.074 LENGTH 12 12 12 20 12 165 12 200 12 30 12 25 25 12 14 12 12 12 55 12 12 12 12 12 12 12 12 12 12 12 12 12 12 WIDTH 13 13 26 26 26 26 26 26 26 13 26 26 26 26 26 26 26 26 26 26 26 26 26 BLOW UP / RELIEF JOINT BID ITEM 20509ED 18 239 35 389 **2495** 159 35 35 35 41 8 8 8 8 8 8 8 38 33 33 33 58 35 87 35 33 2 3 35 2 2 2 2 2 2 2 8 88 8 35 **BIFURCATED, STAGGERED REPAIR BIFURCATED, STAGGERED REPAIR OUTSIDE LANE ONLY** BIFURCATED STAGGERED STAGGERED REMARKS

> GRAYSON 4-20000

County

I+em

No.

Sheet

NOTE: BIFURCATED STATIONING REFERENCE IS OFFSET SLIGHTLY BETWEEN E.B. & W.B. ACTUAL PATCH LOCATIONS TO BE FIELD IDENTIFIED BY THE ENGINEER. GRAYSON COUNTY NHPP 0021 (052) Contract ID: 201301 Page 40 of 141

GRAYSON

4-20000

County Item No.

Shee+

INSIDE EASTBOUND WESTBOUND × LANE LOCATIONS PROJECT TOTAL OUTSIDE × × × × LANE INSIDE × ×× × LANE OUTSIDE × LANE 110.956 111.147 111.173 110.655 110.636 BEGIN MP END MP 110.775 110.947 110.769 110.628 111.149 111.178 110.777 110.960 110.657 110.638 110.959 110.773 110.657 LENGTH 150 12 12 12 12 12 12 12 12 12 25 25 WIDTH 13 13 26 26 26 26 26 26 26 26 BLOW UP / RELIEF JOINT BID ITEM 20509ED 3195 217 18 35 35 64 35 188 35 35 35 37 37 STAGGERED STAGGERED REMARKS

QUANTITIES CARRIED OVER TO THE PAVING SUMMARY

WK 9001 Relief joint detail

LONGITUDINAL EDGE

SPECIAL NOTE FOR PAVEMENT SUBSURFACE DRAINAGE OUTLET

A QUANTITY OF CRUSHED AGGREGATE SIZE NO. 2 AS DEFINED IN THE CURRENT "KENTUCKY STANDARD SPECIFICATIONS FOR ROAD AND BRIDGE CONSTRUCTION" SHALL BE USED AT ALL PERFORATED PIPE HEADWALL OUTLETS AS ILLUSTRATED IN THE DETAIL AT RIGHT. CRUSHED AGGREGATE SIZE NO. 2 SHALL BE PLACED A MINIMUM DEPTH OF 4 INCHES AS DETAILED BELOW.

DGA IS EXPOSED. OTHER MATERIALS REMOVED DURING PLACEMENT OF THE CRUSHED AGGREGATE SIZE NO. 2 SHALL BE WASTED AS DIRECTED BY THE ENGINEER. NO DENSE GRADED AGGREGATE (DGA) REMOVED DURING PLACEMENT OF THE CRUSHED AGGREGATE SIZE NO. 2 SHALL BE USED TO DRESS THE EXISTING SHOULDERS WHERE DIRECT PAYMENT WILL BE ALLOWED FOR DISPOSAL OF WASTED MATERIAL.

EROSION CONTROL AT PAVEMENT EDGE DRAIN OUTLETS. PLACE CRUSHED AGGREGATE SIZE NO. 2 FOR CONTROL OF VEGETATION AND/OR COMPENSATION FOR ALL MATERIALS, LABOR, AND OTHER INCIDENTALS NECESSARY TO THE CONTRACT UNIT PRICE FOR "CRUSHED AGGREGATE SIZE NO. 2" SHALL BE FULL

PIPE HEADWALL OUTLET. ESTIMATE ONE TON OF CRUSHED AGGREGATE SIZE NO. 2 FOR EACH PERFORATED SEE CURRENT STANDARD DRAWING RDP-010 FOR DIMENSIONS AND OTHER DETAILS

COUNTY OF GRAYSON 4-20000 ITEM NO. SHEET NO.

TO DETERMINE THE CONDITION OF THE EXISTING SYSTEM. THE CONTRACTOR WILL CONSULT WITH THE ENGINEER AN INITIAL CAMERA INSPECTION OF THE EXISTING LONGITUDINAL EDGE DRAIN SYSTEM WILL BE PERFORMED

≘

AFTER THE INITIAL INSPECTION TO DETERMINE THE EXTENT OF LOCATIONS THAT REQUIRE REPLACEMENT. A SECOND INSPECTION WILL BE REQUIRED AT THE LOCATION OF THE REPAIRS ONLY TO CERTIFY THE REPAIR WORK. THE ITEM REQUIRED AFTER COMPLETION OF THE REPAIRS. INSPECT AND CERTIFY EDGE DRAIN SYSTYEM WILL INCLUDE BOTH THE INITIAL INSPECTION AND THE RE-INSPECTION.

WHERE DAMAGED, OBSTRUCTED, OR DEEMED NON-FUNCTIONAL BY THE INITIAL CAMERA INSPECTION AND NEW EDGE DRAINS CONSTRUCTED. REMOVAL AND DISPOSAL OF THE EXISTING UNDERDRAIN SYSTEM SHALL BE EXISTING LONGITUDINAL EDGE DRAINS ALONG THE EDGE OF EXISTING PAVEMENT SHALL BE REMOVED REPLACEMENT (SEE DETAIL). INCINDENTAL TO THE OTHER ITEMS OF WORK. ASPHALT QUANTITIES HAVE BEEN ADDED FOR THE CAP

ALL LONGITUDINAL PIPE DRAINAGE SYSTEMS FOR THE PAVEMENT SHALL BE OUTLETTED TO A HEADWALL OR MEDIAN BOX INLET. OUTLETS SHALL BE IN FILL SECTION WHENEVER POSSIBLE. OUTLET SPACING FOR THE 4" EXISTING HEADWALLS WILL BE CONSIDERED INCIDENTAL TO OTHER ITEMS OF WORK. PIPE ON THE OUTSIDE EDGE OF EXIST. PVMT. SHALL NOT EXCEED 500 FEET EXCEPT GRADES 1% OR LESS, LOCATIONS WHERE POSSIBLE. REUSE EXISTING PERFORATED PIPE HEADWALLS WHERE POSSIBLE. TYING TO THEN THE SPACING SHALL NOT EXCEED 250 FEET. ALL SAGS SHALL HAVE AN OUTLET. USE EXISTING OUTFALL

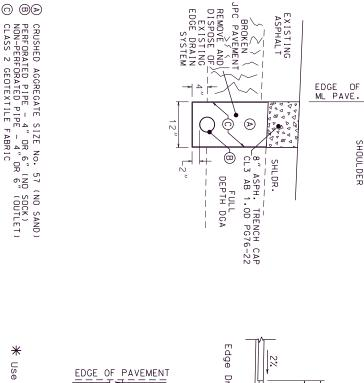
2 FABRIC GEOTEXTILE CLASS 2 AND CRUSHED AGGREGATE SIZE NO. 57 ARE INCIDENTAL TO PERFORATED PIPE-4. REMOVAL OF EXISTING EDGE DRAIN ON THE INSIDE AND OUTSIDE SHOULDER SHALL BE INCLUDED IN THE UNIT PRICE BID FOR NEW PERFORATED PIPE. WASTE THE EXISTING UNDERDRAIN PIPE. EXISTING PERFORATED PIPE HEADWALLS NOT BEING USED SHALL BECOME THE PROPERTY OF THE CONTRACTOR.

LOCATIONS:

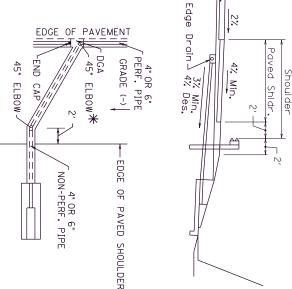
TO BE DETERMINED.

OUTSIDE

ESTABLISHED TO BE USED AT THE ENGINEERS DISCRETION TO REUSE EXISTING HEADWALLS AND CORRECT ELEVATIONS. OF THESE ITEMS WILL BE BASED ON THE ACTUAL QUANTITIES PLACED. PERFORTED PIPES UNDER EXISTING MEDIAN BARRIER WILL NOT BE TESTED FOR REPAIRS. A QUANTITY OF REMOVE AND RESET PERF PIPE HEADWALL HAS BEEN CONTINGENCY QUANTITIES HAVE BEEN ESTABLISHED AND ARE SHOWN ON THE GENERAL SUMMARY BASED ON AN ESTIMATION THAT APPROXIMATELY 25% OF THE EXISTING SYSTEM WILL REQUIRE REPLACEMENT. FINAL PAYMENT

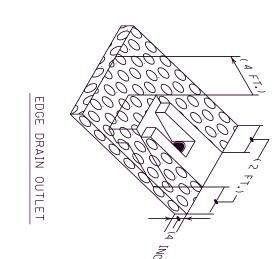


BROKEN





(OUTSIDE SHOULDER DEPICTED)



EDGE DRAIN DETAIL WK-9001 PROPOSED

NOT TO SCALE

GRAYSON COUNTY

NHPP 0021 (052)

@D

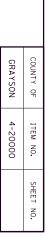
0

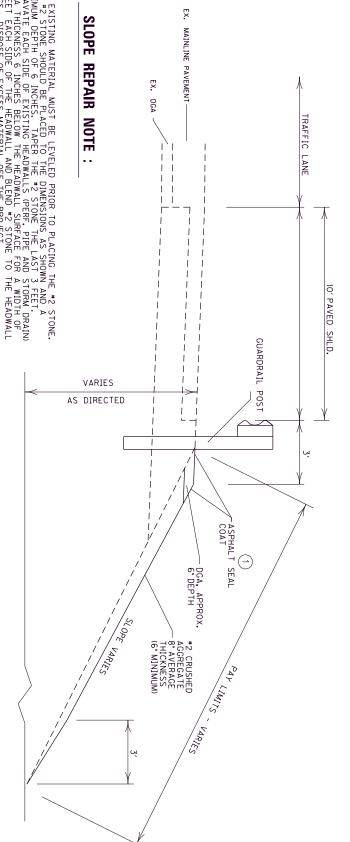
NOTE: MODIFY LOCATION AS NEEDED

TO MATCH EXIST. LOC.

TRENCH DETAILS

SHOULDER EROSION REPAIR DETAIL





THE EXISTING MATERIAL MUST BE LEVELED PRIOR TO PLACING THE *2 STONE. THE *2 STONE SHOULD BE PLACED TO THE DIMENSIONS AS SHOWN AND A MINIMUM DEPTH OF 6 NICHES. TAPER THE *2 STONE THE LAST 3 FEET. EXCAVATE EACH SIDE OF EXISTING HEADWALLS (PERF. PIPE AND STORM DRAIN) TO A THICKNESS 6 INCHES BELOW THE HEADWALL SUPFACE FOR A WIDTH OF 5 FEET EACH SIDE OF THE HEADWALL ADD BLEND *2 STONE TO THE HEADWALL WINGS. DISPOSE OF EXCESS MATERIAL OFF THE PROJECT.

THE BID ITEM "CRUSHED AGGREGATE SIZE NO 2" INCLUDES ALL LABOR AND EQUIPMENT NECESSARY TO GRADE THE EXISTING SLOPE AND CAP THE SLOPE WITH A MINIMUM OF 6 INCHES OF "2 STONE."

EXTEND THE REPAIRS ONLY THROUGH THE WASH AREA. AREAS WITH ESTABLISHED VEGETATION. DO NOT DISTURB

REMOVE GUARDRAIL WHERE NECESSARY TO PERFORM SHOULDER REPAIRS. PIN ENDS DOWN TO ELIMINATE EXPOSURE TO BLUNT ENDS AND PLACE TRAFFIC DRUMS ON SHOULDER AT 20'SPACING UNTIL GUARDRAIL IS RE-ESTABLISHED, OUANITITIES HAVE BEEN ESTABLISHED FOR PAYMENT OF GUARDRAIL REMOVAL AND INSTALLATION OF NEW RAIL FOR AREAS NOT RECEIVING NEW GUARDRAIL DUE TO DAMAGE.

LOCATIONS:

| TOTAL: 2,789 1,343 3 | SHLD | 110.557 110.667 580' 279 | SHLD 108.745 108.769 130' 63 | SHLD 108.596 108.699 541' 260 | SHLD 108.066 108.142 402' 193 | SHLD 110.705 110.710 | SHLD 109,748 109,788 209' 101 | SHLD 109.139 109.192 | BECIN MY END MY LENGTH CHUSHED AGG. L |
|----------------------|---------|--------------------------|------------------------------|-------------------------------|-------------------------------|----------------------|-------------------------------|----------------------|---------------------------------------|
| | 299 | | 63 | 260 | | 15 | | 133 | AGG. |
| 304 2,850 | 67 625' | 63 587. | 14 137. | 59 550' | 44 412. | 4 37.5 | 23 212. | 30 287.5 | DGA GUARDRA. |

THE ENGINEER MAY INCLUDE ADDITIONAL LOCATIONS AND ADDITIONAL OUANTITY HAS BEEN INCLUDED IN THE GENERAL SUMMARY.

BD

ITEM

| 0001 | 2351 | 2381 | 0078 |
|----------|-------------------------------|------------------|-------------------------|
| DGA BASE | GUARDRAIL STEEL W BEAM-S FACE | REMOVE GUARDRAIL | CRUSHED AGGREGATE NO. 2 |
| 304 | 2,850 | 2,850 | 1,343 |

LE TONS SNOT

ASPHALT SEAL COAT QUANTITIES ESTABLISHED IN THE PAVING SUMMARY

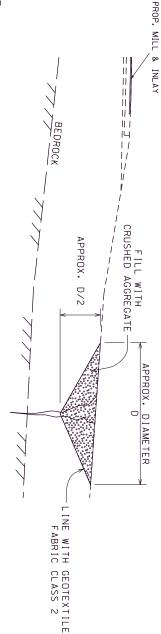
- \in ASPHALT SEAL REQUIRED FROM OUTSIDE EDGE OF PAVED SHOULDER TO A POINT 2 FOOT DOWN THE DITCH OR FILL SLOPE OR BOTTOM OF DGA TWO APPLICATIONS OF THE FOLLOWING : ASPHALT SEAL AGGREGATE ASPHALT SEAL COAT..... 2.4 lbs. / S.Y. 20 lbs. / S.Y. DGA LAYER.
- * (CARRIED ON GENERAL SUMMARY) (CARRIED ON GUARDRAIL SUMMARY) (CARRIED ON PAVING SUMMARY) NOT

WEST KENTUCKY PARKWAY WK 9001

TO SCALE SLOPE REPAIR DETAIL

SINKHOLE DETAIL WK 9001 GRAYSON COUNTY

COUNTY OF ITEM NO. SHEET NO. GRAYSON 4-20000



SINKHOLE NOTE :

CLEAN SINKHOLES

DEEMED NECESSARY BY THE ENGINEER. THE ENGINEER WILL DETERMINE IN THE FIELD WHICH SINKHOLES WILL BE TREATED AND WHICH SINKHOLES TO NOT DISTURB. SINKHOLES HAVE BEEN ENCOUNTERED AND IDENTIFIED ON THE RIGHT OF WAY WITHIN THE PROJECT LIMITS. PAY ITEMS HAVE BEEN CREATED TO ADDRESS SINKHOLES WHERE

OVERBURDEN TO INSTALL A PLUG OF GRANULAR MATERIAL TO ELIMINATE OR REDUCE THE POSSIBILITY OF DEVELOPMENT OF A LARGE OPEN HOLE. THE INTENT OF TREATMENT IS NOT TO PLUG THE SINKHOLE OR RESTRICT ITS ABILITY TO ACCEPT SURFACE WATER, BUT IS TO CLEAN DEBRIS FROM THE INLET, REMOVE ENOUGH

BASED ON ACTUAL FIELD CONDITIONS. SUGGESTED LOCATIONS OF SINKHOLES TO BE TREATED ARE LISTED. SUGGESTED DIAMETERS OF EXCAVATION AND REFILL ARE LISTED. THE ENGINEER WILL ASSESS THE NEED FOR TREATMENT AND MAY MODIFY, DELETE OR ADD TREATMENT AT ANY LOCATION WITHIN THE PROJECT LIMITS OR MAY MODIFY THE AMOUNT OF EXCAVATION AND BACKFILL REQUIRED

CLEAN SINKHOLE EXCAVATE SOIL, ROCK, VEGETATION OR OTHER DEBRIS FROM THE INLET IN A CONICAL SHAPE AS DETAILED TO THE APPROXIMATE DIAMETER AND DEPTHS DETAILED OR AS DIRECTED BY THE ENGINEER. PAYMENT FOR CLEAN SINKHOLE WILL INCLUDE ALL EXCAVATION OF SOIL, ROCK OR DEBRIS AND DISPOSAL OFF THE PROJECT LIMITS.

GEOTEXTILE FABRIC PLACE GEOTEXTILE FABRIC AT THE INTERFACE OF THE EXCAVATED SURFACE AND THE GRANULAR BACKFILL.

CRUSHED AGGREGATE #2 BACKFILL THE SINKHOLE EXCAVATION AREA WITH #2 CRUSHED AGGREGATE LEVEL WITH SURROUNDING GROUND ELEVATION

COMPLETE THE SINKHOLE CLEANING OPERATION. PAYMENT FOR THE ITEMS "CLEAN SINKHOLE", "GEOTEXTILE FABRIC CLASS 2", AND "CRUSHED AGGRECATE SIZE NO. 2" WILL BE FULL COMPENSATION FOR ALL WORK REQUIRED TO CLEAN SINKHOLES AND CAP WITH NO. 2 STONE. NO DIRECT PAYMENT WILL BE MADE FOR CLEARING AND GRUBBING, DISPOSAL OF WASTE OR ANY OTHER ITEMS OF WORK REQUIRED TO

| 108.72 (MED.) | MILE POST |
|---------------|---------------------|
| .) E.B. | DIRECTION |
| 12 | APPROX. DIA. |
| - | CLEAN SINKHOLE |
| 13 | AGGREGATE (TONS) |
| 15 | FABRIC (SY) |

GRAYSON COUNTY

NHPP 0021 (052)

| ARR IF | 1 EA. | CLEAN SINKHOLE | 1 |
|---------------------------------|---------|----------------|------------|
| AND ARRIED ON GENERAL SLIMMARY) | 13 TONS | CRUSHED AGG. | QUANTITIES |
| MMARY) | 15 SY | GEOT. FABRIC | |

NOT TO SCALE

GRAYSON COUNTY Contract ID: 201301 NHPP 0021 (052)

NHPP 0021 (052)

REGRAT PRII

PAYMENT

BE Page 44 of **1**41 PLACE 1'2" OVERLAY USING MIXES DEPICTED ON THE TYPICAL SECTIONS. TARGET REDUCTION IN PROFILE ELEVATION IS 4" ACROSS THE ENTIRE BACKBONE OF THE TEMPLATE. APPLY DGA WEDGE AS NECESSARY AND PLACE ASPHALI SEAL COAT PRIOR TO REINSTALLATION OF THE GUARRRAZIL. TIE GUARDBALL TO EXISTING BRIDGE PIER CONNECTORS. REGRADE DITCH BETWEEN SHOULDER AND MEDIAN PIER OR CRASH CUSHION AS NECESSARY. DO NOT DISTURB CRASH CUSHION OR NOTES: REMOVE GUARDRAIL AS NECESSARY TO PROVIDE ACCESS TO THE STONE PORTION OF SHOULDER. MILL TYPICAL $1^{1}2^{\prime\prime}$ DEPTH TAPERING TO TOTAL $5^{1}2^{\prime\prime}$ AS DETAILED ON MAINLINE. SHOULDERS. AND STONE PORTION OF THE SHOULDER EXTENDING TO "DAYLIGHT OUT". AT THE CONTRACT UNIT BID PRICE FOR THE ITEMS OF ADJUSTMENT WILL BE CONSIDERED FULL COMPENSATION CONSIDERED FOR PAYMENT FOR THIS WORK OTHER THAN CL3 EXIST. KY 1214 (GRAYSON SPRING RD.) OVER WESTERN KENTUCKY PARKWAY EXISTING CONCRETE EXISTING ASPHALT MILLING DEPTH 11/2" EXISTING VERTICAL CLEARANCE DETAII 200' KY 1214 (GRAYSON SPRINGS RD.) OVERPASS M.P. 109.294 (ROUTE LOG) MP. 109.228 (PROJECT REFERENCE) (WESTBOUND PROFILE ADJUSTMENT REQUIRED) 15.73 il 17.02 1":50' VERTICAL Ш

WESTBOUND

W.B. MP *109.228

EASTBOUND

W.B. MP *109.242

TAPER

MILL DOWN 51/2" FROM SURFACE APPROX. 150'

200′

1":50' VERTICAL

TAPER

PROJECT M.P. REFERENCE

51/2

0VER W.B.

MILLING DEPTH

MILLING DEPTH

MILLING DEPTH 11/2"

1.5" MILL AND INLAY CL3 ASPH SURF 0.38A PG76-22

16' MIN. X. 15.73

EXISTING ASPHALT

1.5" CL3 ASPH SURF 0.38A PG76-22

EXISTING CONCRETE

 $\| \|$

 Π_{\parallel}

Шį

Шį

 $\| \| \|$

 $\| \, \| \, \|$

 $\| \|$ $\| \|$ # $\langle \neg$

 $\langle \neg$

 \Rightarrow

 \Rightarrow

16.93

16.85

17.06

18.21

GRAYSON

4-20000 Mali Š.

SHEET NO.

WORK REQUIRED TO COMPLETE THIS FOR THIS WORK. NO ADDITIONAL ITEMS THE ITEMS INCLUDED IN THE ORIGINAL BID.

BERM.

WK 9001 VERTICAL CLEARANCE

NOT NOT 0 T

SCALE

Contract ID: 201301 Page 45 of **1**41 EXIST. KY 88 (PEONIA RD.) OVER WESTERN KENTUCKY PARKWAY EXISTING VERTICAL CLEARANCE DETAIL

KY 88 (PEONIA RD.) OVERPASS
M.P. 110.887 19.10 18.54 **WESTBOUND** $\langle \neg$ 18.22 $\langle \neg$ 17.91 16.83 **EASTBOUND** \Rightarrow 16.97 \Rightarrow 17.09 17.32 GRAYSON 4-20000 ITEM NO.

SHEET NO.

GRAYSON COUNTY

NH**PP** 0021 (052)

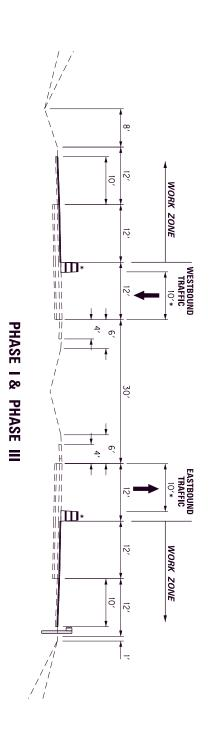
*NO ACTION NEEDED

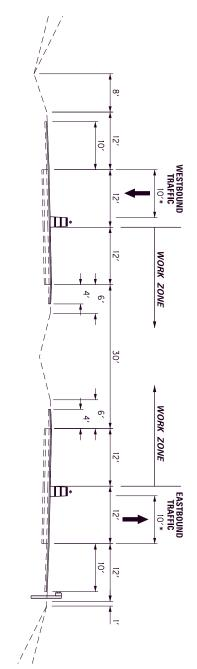
WK 9001 VERTICAL CLEARANCE

NOT TO SCALE

MAINTENANCE OF TRAFFIC WK 9001 MP 107.75 TO MP 111.250

GRAYSON County Item No. 4-20000 Shee+





PHASE II & PHASE IV

REDUCE LANE WIDTH TO 10' ONLY WHEN WORK IS IN PROGRESS.
 MOVE DRUMS INTO CLOSED LANE TO RESTORE 12' LANE WIDTHS WHEN WORK IS NOT IN PROGRESS.

COMMON MEDIAN SECTION DEPICTED. USE SAME PHASING AND SCHEME FOR BIFURCATED SECTION.

NOTE:

NOT TO SCALE WK 9001 MAINTENANCE OF TRAFFIC

GRAYSON COUNTY NHPP 0021 (052) LEGENU

CONSTRUCTED IN PREVIOUS PHASE

MILL AND INLAY

GRAYSON COUNTY NHPP 0021 (052)

TRAFFIC CONTROL PLAN
GRAYSON COUNTY
WK 9001
NHPP 0021 (052)
FD52 043 9001 107-112
Item No. 4-20000

THIS PROJECT IS A FULLY CONTROLLED ACCESS HIGHWAY

TRAFFIC CONTROL GENERAL

Except as provided herein, "Maintain and Control Traffic" shall be in accordance with the 2019 Standard Specifications and the Standard Drawings, current editions. Except for the roadway and traffic control bid items listed, all items of work necessary to maintain and control traffic will be paid at the lump sum bid price to "Maintain and Control Traffic". All lane closures used on the Project will be in compliance with the appropriate Standard Drawings. Do NOT use cones for lane closures or shoulder closures.

Contrary to Section 106.01, traffic control devices used on this project may be new, or used in like new condition at the beginning of the work and maintained in like new condition until completion of the work. Traffic control devices will conform to current MUTCD.

Reduce the speed limit in work areas to 55 miles per hour (35 miles per hour for ramps if applicable) and establish double fines for work zone speeding violations. The extent of these areas within the project limits will be restricted to the proximity of actual work areas as determined by the Engineer. Notify the Engineer a minimum of 12 hours prior to using the double fine signs. At the beginning of the work zone, the "WARNING FINE DOUBLED IN WORK ZONE" signs will be dual mounted. At the end of the work zone, the "END DOUBLE FINE" signs will be dual mounted as well. Remove or cover the signs or turn off flashers when the highway work zone does not have workers present for more than a two-hour period of time. Payment for the signs will be at the unit bid price for Temporary Signs. Any relocation or covering of the signs or operation of flashers will be incidental to "Maintain and Control Traffic", lump sum.

Night work will be allowed on this project. Obtain approval from the Engineer for the method of lighting prior to its use.

PROJECT PHASING & CONSTRUCTION PROCEDURES

No lane closures will be allowed on the project during the following days unless otherwise approved by the Engineer:

Fall/Winter Period Work Order Date – April 1st, 2021 Memorial Day Weekend May 29th – May 31st, 2021 Independence Day July 4th, 2021

RELIEF JOINT/PAVEMENT REPAIR LOCATIONS

Approximate relief joint/pavement repair locations are listed elsewhere in the proposal. The Engineer will determine the exact location at the time of construction. Once removal of pavement at a particular repair location has begun, the contractor shall work continuously to complete the work required to bring the pavement back to within 4 inches of adjacent surface grade. Type III Barricades shall be placed immediately in front of pavement removal areas.

The contractor must notify the Engineer at least seven (7) days prior to the beginning of each construction phase in either direction.

SHOULDER PREPARATION AND RESTORATION

It is not anticipated or intended that shoulders will be used for temporary roadways for maintenance of traffic, however, wide loads may need to use the shoulders and traffic may tend to shy away from work in the adjacent lane and onto the shoulders. Shoulder conditions should be monitored and repairs made as necessary if damage develops.

The clear lane width will be 12 feet, (10' when work is in progress); however, make provisions for the passage of wide loads up to 16'. Use a lane closure all times when work is performed in the lane or adjacent shoulder. Shoulders used as temporary roadways will be inspected by the Engineer and if deemed necessary by the Engineer, repaired with asphalt mixture for leveling & wedging as directed prior to opening to traffic. Perform any maintenance of the shoulder as deemed necessary by the Engineer in order to maintain traffic. Remove failed materials and perform additional patching as directed by the Engineer prior to using the shoulder as a travel lane. Patch and remove any foreign debris on the shoulders as directed by the Engineer. No additional measurement or payment will be made for maintenance or repairs to shoulders used for temporary travel lanes and will be considered incidental to "Maintain and Control Traffic".

Project Phasing:

PHASE I

In this phase, close the outside lanes and complete Relief Joint/Pavement Repairs, Shoulder Slope Modifications, Perforated Pipe Inspection and Repairs, and Pipe Extensions and/or Headwall Installations located in or adjacent the mainline outside lanes. Complete Erosion Remedial Measures, Paved Ditch Removal, Guardrail Repairs and all other items of work, located in or adjacent the mainline outside lanes, required prior to placement of the final surfacing.

Remove lane closures and restore traffic to two lanes on the mainline for any period of time more than 3 days that no work will be performed requiring a lane closure.

PHASE II

In this phase, close the inside lanes and complete Relief Joint/Pavement Repairs, Shoulder Slope Modifications, Perforated Pipe Inspection and Repairs located in or adjacent the mainline inside lanes. Complete Erosion Remedial Measures, Paved Ditch Removal, Guardrail Repairs and all other items of work, located in or adjacent the mainline inside lanes, required prior to placement of the final surfacing.

Remove lane closures and restore traffic to two lanes on the mainline for any period of time more than 3 days that no work will be performed requiring a lane closure.

PHASE III

Shift traffic to the inside lanes, closing the outside mainline lanes to traffic.

Perform the 1.5 inch milling and place the 1.5 inch inlay on the outside lanes and outside shoulder eastbound.

Perform 1.5 inch milling on the outside lane and outside shoulder westbound. Using slope control equipment on the paver or other approved methods, place leveling and wedging in the proposed cross slope correction area to modify cross slope transitions and modify cross slopes as shown on the plan sheets. Continually monitor resulting cross slopes and make adjustments to ensure the desired cross slope is achieved in the final course of leveling. Use an approved asphalt base course for all leveling and wedging anticipated to be over 2 inches in thickness. Use the existing outside edge of mainline pavement (white line), unless profile corrections are necessary, to control the profile of the roadway. Place a wedge of leveling and wedging from 0" thickness near the existing white line to a varying thickness necessary to result in the desired revised cross slope.

Place final surfacing course on the entire outside lane and outside shoulder westbound.

Place DGA shoulder wedge where necessary to eliminate shoulder edge drop-offs and place asphalt seal coat in areas designated by the engineer.

Maintain 12' lane widths at all times except in local areas where the milling and paving operations are active. Maintain 10' lane widths for short durations in the vicinity of the paving operations and restore 12' lanes as soon as practical after milling and/or paving operations are complete in a local area.

PHASE IV

Shift traffic to the outside lanes, closing the inside mainline lanes to traffic.

Perform the 1.5 inch milling and place the 1.5 inch inlay on the inside lanes and inside shoulder eastbound.

Remove existing guardrail in the proposed cross slope correction area, inside shoulder.

Perform 1.5 inch milling on the inside lane and inside shoulder westbound. Using slope control equipment on the paver or other approved methods, place leveling and wedging in the proposed cross slope correction area to modify cross slope transitions and modify cross slopes as shown on the plan sheets. Continually monitor resulting cross slopes and make adjustments to ensure the desired cross slope is achieved in the final course of leveling. Use an approved asphalt base course for all leveling and wedging anticipated to be over 2 inches in thickness. Place a wedge of leveling and wedging, matching the profile elevation of the previously placed leveling and wedging for the outside lanes, to a varying thickness necessary to result in the desired revised cross slope.

Place final surfacing course on the entire inside lane and inside shoulder westbound.

Place DGA shoulder wedge where necessary to eliminate shoulder edge drop-offs and place asphalt seal coat in areas designated by the engineer.

Place new guardrail to replace guardrail removed for shoulder access in the cross slope correction area.

Maintain 12' lane widths at all times except in local areas where the milling and paving operations are active. Maintain 10' lane widths for short durations in the vicinity of the paving operations and restore 12' lanes as soon as practical after milling and/or paving operations are complete in a local area.

PHASE V

Using alternating lane closures complete any remaining work including installation of final pavement markings, inlaid pavement markers, flexible delineators, shoulder rumble strips and final cleanup, etc.

NOTE on Relief Joints/Pavement Repair: Once the pavement in these areas has been removed, the contractor must work continuously until the pavement has been replaced to within 4 inches of the existing adjacent lane. The Engineer may restrict the number of locations being repaired at the same time. Traffic will be required to run on Relief Joint repairs for a minimum of 14 days prior to placement of the final surfacing.

NOTE – WIDE LOADS: Make provisions for wide loads up to 16 feet wide to pass when necessary.

LANE CLOSURES

Contrary to Section 112.04.17, Lane closures, whether long term or short term, will not be measured for payment and will be incidental to the bid item "Maintain and Control Traffic". Lane closures must be installed on both inside lanes while work is being performed in the common median.

Remove lane closures and restore traffic to two lanes on the mainline for any period of time more than 3 days that no work will be performed requiring a lane closure.

SIGNS

Additional traffic control signs in addition to normal lane closure signing detailed on the Standard Drawings may be required by the Engineer. Additional signs needed for lane closures may include, but are not limited to, dual mounted LEFT/RIGHT LANE CLOSED 1 MILE, LEFT/RIGHT LANE CLOSED 2 MILE, LEFT/RIGHT LANE CLOSED 3 MILE, SLOWED/STOPPED TRAFFIC AHEAD, KEEP LEFT/RIGHT. Signage for reduced speed limits and double fine work zones will be furnished, relocated, and maintained by the Contractor.

Contrary to section 112, individual signs will be measured only once for payment, regardless of how many times they are set, reset, removed and relocated during the duration of the project. Replacements for damaged signs or signs directed to be replaced by the Engineer due to poor legibility or reflectivity will not be measured for payment.

A quantity of signs has been included for "Roadwork Ahead" signs on entrance ramps, extra double fine signs, keep left/keep right and speed limit signs between interchanges. These are to be paid for only once regardless of how many times they are moved or relocated.

FLASHING ARROWS

Flashing arrows will be paid for once, regardless of how many times they are moved or relocated. The Department **WILL NOT** take possession of the flashing arrows upon completion of the work.

PORTABLE CHANGEABLE MESSAGE SIGNS

Provide portable changeable message signs (PCMS) in advance of and within the project at locations to be determined by the Engineer. If work is in progress concurrently in both directions, or if more than one lane closure is in place in the same direction of travel, provide additional PCMS. Place PCMS one mile in advance of the anticipated queue at each lane closure. As the actual queue lengthens and/or shortens relocate or provide additional PCMS so that traffic has warning of slowed or stopped traffic at least one mile but not more than two miles before reaching the end of the actual queue. The locations designated may vary as the work progresses. The messages required to be provided will be designated by the Engineer. The PCMS will be in operation at all times. In the event of damage or mechanical/electrical failure, the contractor will repair or replace the PCMS immediately. PCMS will be paid for once, no matter how many times they are moved or relocated. The Department WILL NOT take possession of the signs upon completion of the work.

TYPE III BARRICADES

Contrary to the Specifications, no direct measurement or payment will be made for "Barricade-Type III" and will be considered incidental to the item "Maintain and Control Traffic".

PAVEMENT MARKINGS

Remove or cover the lenses of pavement markers that do not conform to the traffic control scheme in use, or as directed by the Engineer. Replace or uncover lenses before a closed lane is reopened to traffic. No direct payment will be made for removing or covering and uncovering the lenses, but will be incidental to "Maintain and Control Traffic," lump sum.

Place temporary and permanent striping in accordance with Section 112 and Section 714, except that:

- 1. Temporary striping will be 6" in width.
- 2. Edge lines will be required for temporary striping during the lane closures.
- 3. Existing, temporary, or permanent striping will be in place before a lane is opened to traffic

Should the Contractor change the existing striping pattern, the Contractor is to restripe the roadway back to its original configuration at his own expense if no work is anticipated for a period of time (i.e. Winter shutdown).

PAVEMENT EDGE DROP-OFFS

Pavement edge drop-offs will be protected by a lane or shoulder closure. Lane closures will be protected with plastic drums, vertical panels, or barricades as shown on the Standard Drawings.

Pavement edges that traffic is not expected to cross, except accidentally, shall be treated as follows:

Less than 2" – Protect with a lane closure.

2" to 4" – Protect with a lane closure. Place plastic drums, vertical panels, or barricades every 50 feet. Cones may not be used in place of plastic drums, panels, and barricades at any time. Construct a wedge with compacted cuttings from milling, trenching, or asphalt mixtures with a 3:1 or flatter slope, when work is not active in the drop-off area. Place Type III Barricades at the beginning of the lane closures, and place additional Type III Barricades spaced at 2,500 feet during the time the lane closure is in place.

Greater than 4" – Pavement Repair areas – In areas where pavement is to be removed, work should proceed continuously so that traffic is exposed to a drop-off for the minimum amount of time necessary to bring the pavement back up to existing grade or within 4 inches of existing grade. Barrel spacing should be 20 feet and appropriate lighting should be utilized to illuminate the area during nighttime operations.

TRAFFIC COORDINATOR

Designate an employee to be traffic coordinator. The designated Traffic Coordinator must meet the requirements of section 112.03.12 of the Standard Specifications. The Traffic Coordinator will inspect the project maintenance of traffic once every two hours during the Contractor's operations and at any time a lane closure is in place. The Traffic Coordinator will report all incidents throughout the work zone to the Engineer on the project. The Contractor will furnish the name and telephone number where the Traffic Coordinator can be contacted at all times.

During any period when a lane closure is in place, the Traffic Coordinator will arrange for personnel to be present on the project at all times to inspect the traffic control, maintain the signing and devices, and relocate portable changeable message boards as queue lengths change. The personnel will have access on the project to a radio or telephone to be used in case of emergencies or accidents.

COORDINATION OF WORK

The Contractor is advised that other projects may be in progress within or in the near vicinity of this project. The traffic control of those projects may affect this project and the traffic control of this project may affect those projects. The Contractor will coordinate the work on this project with the work of the other contractors. In case of conflict, the Engineer will determine the relative priority to give to work phasing on the various projects.

CONTRACTOR'S AND CONTRACTOR'S EMPLOYEES' VEHICLES

Do not use or allow employees to use median crossovers at any time except when inside lanes are closed for construction. In all other phases of construction, change vehicular direction of travel only at interchanges.

WIDE LOADS

Wide load detours will not be established on this project. Provide for passage of wide loads up to 16 feet. Wide loads may use a portion of the shoulder to allow for passage. Temporarily shift traffic drums to allow for passage of wide loads when necessary.

WK 9001 Grayson County NHPP 0021 (052) FD52 043 9001 107-112 Item No. 4-20000

MP 107.781 E.B. & MP 107.750 W.B. TO MP 111.250 E.B. & W.B.

THIS PROJECT IS A FULLY CONTROLLED ACCESS HIGHWAY

I. DESCRIPTION

Perform all work in accordance with the Department's 2019 Standard Specifications, Supplemental Specifications, Applicable Special Provisions, and Applicable Standard and Sepia Drawings, except as hereafter specified. Article references are to the Standard Specifications. Furnish all materials, labor, equipment, and incidentals for the following work:

(1) Maintain and Control Traffic; (2) Drainage structure work; (3) Relief Joint Repairs (4) Guardrail Repairs (5) Edge Drain Repairs (6) Cross Slope Correction (7) Asphalt Pavement and Milling and Texturing; (8) Pavement markers and markings; (9) Erosion Repairs and Grading Slopes and (10) Bridge Clearance Revision (11) All other work specified as part of this contract.

II. MATERIALS

Except as specified in these notes or on the drawings, all materials will be according to the Standard Specifications and applicable Special Provisions and Special Notes. The Department will sample and test all materials according to Department's Sampling Manual and the Contractor will have the materials available for sampling a sufficient time in advance of the use of the materials to allow for the necessary time for testing, unless otherwise specified in these notes.

- A. **Maintain and Control Traffic.** See Traffic Control Plan.
- B. **Pavement Markings -6 inch.** Use extruded Thermoplastic Pavement Markings for permanent striping.
- C. Channel Lining Class II & III. Channel lining will be limestone and is to be placed at pipe outlets, ditch repair and eroded locations as directed by the Engineer.

- D. **Asphalt Material for Tack Non-Tracking.** See "Special Note for Non Tracking Tack Coat".
- E. **Clean Sinkhole.** Furnish Crushed Aggregate #2 and Geotextile Fabric Class 2 for restoration of sinkhole openings subsequent to cleaning.
- F. Joint Adhesive. See "Special Note for Longitudinal Pavement Joint Adhesive"
- G. **HMA Electronic Delivery Management System.** See "Special Note for HMA Electronic Delivery Management System".
- H. **PVC Fold and Form Pipe Liner-Size.** See "Special Note for PVC Fold-and-Form Pipe Liner and "Special Note for Pipe Liner Acceptance Testing".

III. CONSTRUCTION METHODS

- A. **Maintain and Control Traffic.** See Traffic Control Plan. Use waterblasting methods only for striping removal when necessary in lieu of abrasive or other methods.
- B. **Site Preparation.** Be responsible for all site preparation. Do not disturb existing signs. This item will include, but is not limited to, incidental excavation and backfilling; removal of all obstructions or any other items; disposal of materials; sweeping and removal of debris; shoulder preparation and restoration, temporary and permanent erosion and pollution control; and all incidentals. Site preparation will be only as approved or directed by the Engineer.
- C. **Disposal of Waste.** Dispose of all cuttings, debris, and other waste off the right-of-way at approved sites obtained by the Contractor. The contractor will be responsible for obtaining any necessary permits for this work. Temporary openings in the right of way fence for direct access to waste sites off the right of way or for access to other public roads will not be allowed. No separate payment will be made for obtaining the necessary permits, but will be incidental to the other items of the work. Disposal of existing cuttings and brush shall adhere to Section 202 of the current Standard Specifications.
- D. **Final Dressing, Clean Up, and Seeding and Protection.** After all work is completed, completely remove all debris from the job site. Perform Class A Final Dressing on all disturbed areas. Sow disturbed earthen areas with Seed Mixture No. I and use erosion control blanket in lieu of "Seeding and Protection" in all seeding applications. Install erosion control blanket in all ditching areas not receiving aggregate channel lining.

- E. **Guardrail.** Remove guardrail where necessary to perform erosion repairs, cross slope revision, or other activities necessary requiring removal of guardrail for access. Replace guardrail as soon as practical at the conclusion of the work requiring the removal of the guardrail.
- F. **Pavement Striping and Inlaid Pavement Markers.** Permanent striping will be in accordance with Section 112 for temporary striping, and Section 714 for Thermoplastic Markings, except that:
 - (1). Striping will be 6" in width.
 - (2). Permanent striping or temporary striping will be in place before a lane is opened to traffic.
 - (3). Pavement Markers shall be installed per Standard Drawings TPM-105-02 (Arrangement C).
- G. **On-Site Inspection.** In accordance with section 102.06, each Contractor submitting a bid for this work will make a thorough inspection of the site prior to submitting a bid and will thoroughly familiarize himself with existing conditions so that the work can be expeditiously performed after a contract is awarded. Submission of a bid will be considered evidence of this inspection having been made. Any claims resulting from site conditions will not be honored by the Department.
- H. Caution: Information shown on the drawings and in this proposal and the types and quantities of work listed are not to be taken as an accurate or complete evaluation of the material and conditions to be encountered during construction. The bidder must draw his own conclusions as to the conditions encountered. The Department does not give any guarantee as to the accuracy of the data and no claim will be considered for additional compensation if the conditions encountered are not in accordance with the information above.
- I. **Utility Clearance.** It is not anticipated that utility facilities will need to be relocated and/or adjusted; however, in the event that it is discovered that the work does require that utilities be relocated and/or adjusted, the utility companies will work concurrently with the Contractor while relocating their facilities.
- J. Joint Adhesive. See "Special Note for Longitudinal Pavement Joint Adhesive".
- K. **Crushed Aggregate No.** 2. Crushed Aggregate No. 2 will be used to refill sinkholes after cleaning, for slope protection at shoulder erosion repair areas, and for border areas of perforated pipe headwalls.

- L. **Remove Paved Ditch.** As individually approved by the engineer, paved ditches that are required to be removed due to failure or damage, may be broken into fragments no greater than 1 foot diameter and reshaped and allowed to remain in place. The ditches must be regraded, filling any voids, and the broken concrete used in the same manner as channel lining. The broken concrete will be supplemented by a 1 2 feet thick application of Channel Lining Class III as directed by the engineer.
- M. Clean Sinkhole. Remove brush, debris, garbage and soil to the approximate limits of the detail for Clean Sinkhole or as modified or directed by the engineer. Line the excavated slopes with Geotextile Fabric Class 2 and backfill with Crushed Aggregate No. 2. Some sinkholes were identified on right of way with a suggested cone of excavation limits. The engineer reserves the right to increase or decrease the amount of excavation required for each sinkhole treated and reserves the right to add additional locations for treatment or eliminate treatment of areas listed.

Dispose of any trash or other required materials at a public landfill.

- N. **Relief Joint.** See Relief Joint Detail. It is intended that the relief joint crushed stone backfill empty into the existing edge drain system. If the engineer determines that conditions warrant, a 4 inch non-perforated pipe outlet may be added and 4 inch perforated pipe headwall added at the low point in the relief joint excavation.
- O. **HMA Electronic Delivery Management System.** See "Special Note for HMA Electronic Delivery Management System".
- P. **PVC Fold and Form Pipe Liner-Size.** See "Special Note for PVC Fold-and-Form Pipe Liner and "Special Note for Pipe Liner Acceptance Testing".

IV. METHOD OF MEASUREMENT

- A. **Maintain and Control Traffic.** See Traffic Control Plan. Only the bid items listed will be measured for payment. No measurement or payment for striping removal or removal or covering of existing pavement marker lenses will be made and will be considered incidental to "Maintain and Control Traffic". Maintenance and repairs of damages to shoulders used as temporary travel lanes caused by the application of traffic, will be considered incidental to "Maintain and Control Traffic" with no separate measurement or payment.
- B. **Site Preparation.** Other than the bid items listed, site preparation will not be measured for payment, but will be incidental to the other items of work.

- C. Erosion Control. Erosion control items will be measured and paid in accordance with the Standard Specifications for Road and Bridge Construction. No direct measurement for seeding in locations that erosion control blanket is used will be made as the seeding is incidental to the erosion control blanket in accordance with the specifications.
- D. **Relief Joint.** See Relief Joint Detail. Relief Joints will be measured by the square yard of pavement removed and replaced as specified in the Relief Joint Detail. Locations and quantities will be determined in the field by the engineer. Quantities for this item may be increased, reduced or eliminated at the discretion of the engineer.

If the engineer directs the addition of a drainage outlet, measurement of the linear feet of perforated and non-perforated pipe installed and measurement of the perforated pipe headwall installed will be made. All other items of work required for installation of the relief joint repairs and pipe outlets will be considered incidental to the item "Relief Joint".

- E. **Remove Existing Paved Ditch.** Removal of paved ditches will be measured by the square yard and will include the measured quantity that are broken, reshaped, supplemented by channel lining and allowed to remain on the project as approved by the engineer
- F. Joint Adhesive. See "Special Note for Longitudinal Pavement Joint Adhesive".
- G. **Pavement Markers Removal.** No direct payment will be made for the removal of the existing pavement markers prior to the milling operation and shall be considered incidental to milling and texturing.
- H. Clean Sinkhole. The bid item "Clean Sinkhole" will be considered full compensation for accessing the site and preparing the site for excavation and disposal of debris. Measurement of each individual site treated per each will be made. Geotextile fabric and Crushed Aggregate #2 used for backfill will be measured and paid in accordance with the specifications. Excavation limits required will be determined in the field by the engineer as work progresses. Excavation and disposal of soil, boulders, or debris will be considered incidental to the Crushed Aggregate #2 backfill. No adjustment in unit price for "Clean Sinkhole" will be considered for alteration in excavation limits as directed by the engineer.
- I. **HMA Electronic Delivery Management System.** See "Special Note for HMA Electronic Delivery Management System".
- J. **PVC Fold and Form Pipe Liner-Size.** See "Special Note for PVC Fold-and-Form Pipe Liner and "Special Note for Pipe Liner Acceptance Testing".

V. BASIS OF PAYMENT

No direct payment will be made other than for the bid items listed. All other items required to complete the construction will be incidental to the bid items listed. Existing signs damaged by the Contractor will be replaced by the Contractor at his expense. Payment will be made in accordance with the KYTC Standard Specifications, current edition with supplemental specifications and current Standard Drawings unless otherwise specified herein.

- A. **Maintain and Control Traffic.** See Traffic Control Plan.
- B. **Site Preparation.** Other than the bid items listed, no direct payment will be allowed for site preparation, but will be incidental to the other items of work.
- C. **Pavement Marker Removal.** No direct payment will be made for the removal of the existing pavement markers prior to the milling operation and shall be considered incidental to milling and texturing.
- D. **Temporary Striping.** In accordance with Section 714.04.01, the Department will **NOT** measure temporary paint used for interim markings for Thermoplastic Paint applications.
- E. **Lane Closures.** Contrary to Section 112, lane closures will not be measured for payment but will be incidental to the bid item "Maintain and Control Traffic". Arrow boards, portable message boards, and signs shall be paid for one time regardless of how many times they are moved.
- F. **Barricade Type III** Contrary to the specifications, no direct measurement or payment will be made for Barricade Type III.
- G. **Ditching and Shouldering.** In accordance with Section 209 of the Standard Specifications, the bid item "Ditching and shouldering" includes ditching on both sides of the roadway and the median for the entire length of the project. Cleaning of all drainage structures, including perforated pipe headwalls and pipe structures 36 inches in diameter or less is also included in this bid item. In addition to Section 209.04.06 shouldering shall include all materials required to complete the shoulder repairs as shown in the shoulder repair detail except the bid items listed for payment on the shoulder repair detail. Approximate locations for this repair is shown on the shoulder repair detail.
- H. **Remove Existing Paved Ditch.** The removal of the existing paved ditch shall be paid for as "square yards" and shall include the breaking and reshaping of the existing concrete in preparation for installation of the Class III Channel Lining.
- I. **Milling and Texturing.** Milling and texturing will be paid for per section 408.05 of the 2019 Standard Specifications. No direct payment will be made for disposal of millings. Additional thickness of milling is required for

overhead bridge clearance, see Existing Vertical Clearance Detail. Payment per measured ton of "Asphalt Pave Milling and Texturing" will be considered full compensation for any work required to measure, control, and carry out the additional depth of milling required to modify the vertical clearance in accordance with the detail.

- J. Waterblasting Striping Removal. Waterblasting Striping Removal will be required for all striping removal applications and will be considered incidental to "Maintain and Control Traffic".
- K. Joint Adhesive. See "Special Note for Longitudinal Pavement Joint Adhesive"
- L. **Asphalt Material for Tack Non-Tracking.** See Special Note for Non Tracking Tack Coat.
- M. Crushed Aggregate Size No 2. No direct measurement or payment will be made for Crushed Aggregate Size No. 2 used in "Relief Joint" construction. All other applications of Crushed Aggregate Size No. 2 will be measured and paid in accordance with the Standard Specifications.
- N. **Fabric-Geotextile Class 2.** No direct measurement or payment will be made for Fabric-Geotextile Class 2 used in "Relief Joint" construction or used in conjunction with the placement of channel lining in channel lined ditches. All other applications of Fabric-Geotextile Class 2 will be measured and paid in accordance with the Standard Specifications.
- O. **Relief Joint.** See Relief Joint Detail. Relief Joints will be measured by the square yard of pavement removed and replaced as specified in the Relief Joint Detail.

If the engineer directs the addition of a drainage outlet, payment at the contract unit price of the linear feet of perforated and non-perforated pipe installed and payment at the contract unit price for the perforated pipe headwall installed will be made. All other items of work required for installation of the relief joint repairs and pipe outlets will be considered incidental to the item "Relief Joint".

- P. **HMA Electronic Delivery Management System.** See "Special Note for HMA Electronic Delivery Management System".
- Q. **PVC Fold and Form Pipe Liner-Size.** See "Special Note for PVC Fold-and-Form Pipe Liner and "Special Note for Pipe Liner Acceptance Testing".
- R. **Inspect and Certify Edge Drain System.** One payment for "Inspect and Certify Edge Drain System" will include both the initial camera inspection of the entire existing system which is required to identify damaged and nonfunctional areas in the existing system requiring replacement, and also includes the second inspection required for certification of the newly installed replacement areas.

WK 9001 Grayson County NHPP 0021 (052) FD52 043 9001 107-112 Item No. 4-20000

MP 107.781 E.B. & MP 107.750 W.B. TO MP 111.250 E.B. & W.B.

This project is intended to provide a thin mill and inlay to provide a new mainline riding surface through the length of the project. Mainline pavement will be milled and inlaid and will include mill and inlay of the entire width of both shoulders.

- The dimensions shown on the typical section for pavement and shoulder widths and thickness are nominal or typical dimensions. The actual dimensions to be constructed may be varied to fit existing conditions as directed or approved by the Engineer. It is not intended that existing pavement or shoulders be widened unless otherwise specified in the Proposal.
- 2. The contractor is to be advised of the locations of overhead utility wires on the project. The following locations are approximate:

Mile 109.065 Mile 109.192 Mile 110.732

Mile 110.856

Mile 111.248

CAUTION: Other overhead utility locations may exist. These and all other utilities should be avoided on this project. If any utility is impacted, it will be the contractor's responsibility to contact the affected utility and cover any costs associated with the impact.

- The contractor is advised that the planned locations of work established by milepoints are referenced from the Kentucky Transportation Cabinet's Official Route Log. The existing reference markers may not correspond to the established work locations.
- 4. Quantities of guardrail removal and installation of new guardrail have been established for areas requiring removal for access for shoulder erosion repair work, cross slope repair, etc. The contractor will place traffic drums on 20' spacing in the areas and pin down exposed blunt ends until such time that guardrail is reestablished. Either a lane closure or shoulder closure shall be in place at any time that a section of guardrail is not in place.
- 5. The Contractor shall deliver existing salvaged guardrail system materials to the Central Sign Shop and Recycle center at 1224 Wilkinson Blvd in Frankfort, KY. Contact Section Supervisor at (502) 564-8187 to schedule the delivery of material. Deliver the material between the hours of 8:00AM and 3:30PM, Monday through Friday. There is a Guardrail Delivery Verification Sheet which must be completed

- and signed by the Contractor, Engineer and a representative of the Central Sign Shop and Recycle Center. A copy of this sheet is included elsewhere in the proposal.
- 6. Flexible Delineators shall meet the requirements of Section 830 and 838 of the Standard Specifications, and be placed in accordance with Section 3D of the M.U.T.C.D., current edition and current Standard Drawing.
- 7. This project requires the use of a Material Transfer Vehicle. In accordance with Section A of 403.03.05.
- 8. The speed limit on the project will be reduced to 55 mph while lane closures are in place. Any time work is suspended the speed limit will revert back to 70 mph. Also, double fine signs are set up in the project to be installed while workers are present in the work zone.
- 9. Areas throughout the project have slopes that are eroding significantly. These areas shall be repaired in accordance with the "Slope Repair Detail" as shown elsewhere in the proposal. The repair locations listed may be lengthened, shortened, or eliminated by the Engineer. Locations and quantities for this item of work is shown on the "Slope Repair Detail".
- 10. The existing paved median U-turns within the project limits will be resurfaced.
- 11. The contractor will be allowed to access median U-turns and cross the median provided proper lane closures of the inside lanes are utilized at the entry and exit locations at the contractor's expense. Use only short duration lane closures and remove lane closures when median U-turn access is not needed.
- 12. Quantities of Channel Lining Class III have been included to be used in eroded areas around pipe inlet/outlets or in ditches to be repaired as directed and/or approved by the Engineer. The actual limits of the channel lining will be as directed and/or approved by the Engineer. Geotextile Fabric Class 2, as outlined in Section 214 of the Standard Specifications, will not be measured for payment and will be considered incidental to channel lining.
- 13. The contractor is to take care not to damage any existing roadway signs. Any roadway signs that are damaged during construction are to be replaced at the contractor's expense in accordance with section 105.08 of the standard specifications.
- 14. The cleaning of existing pipe culvert inlets and outlets 36 inches or less in diameter are incidental to the bid item for "Ditching and Shouldering" in accordance with Section 209 of the 2019 Edition of the Standard Specifications for Road and Bridge Construction. This includes the cleaning of existing perforated pipe headwalls. Cleaning of all drainage structures and perforated pipe headwalls will be required

- whether or not they are identified on the plan sheets. Locations of existing drainage structures and perforated pipe headwalls are for informational purposes only and are not to be considered to consist of all possible structures.
- 15. Areas established as relief joint locations will be repaired as directed by the Engineer. After the contractor has closed the roadway the Engineer will mark the areas to be repaired. The engineer reserves the right to increase, decrease, or eliminate this item of work based on the field conditions encountered.
- 16. Any excavation, embankment and backfill for the culvert pipe installation is incidental to the respective bid item.
- 17. A quantity of remove pipe has been estimated for removal and replacement of small drainage structures. Remove only the amount needed for the repair. Replace pipe with the same materials as the existing pipe to be connected. Use metal bands for corrugated metal pipe tie-ins and remove concrete pipe to the nearest bell or spigot and bell up the new section if possible. If pipe cannot be connected by belling or by pipe bands, the contractor may seal the connection area and place a concrete collar with a minimum 12 inch thickness in any direction at his own expense. Verify size, length and type of pipe prior to ordering precast small drainage structures and replacement pipe.
- 18. Quantities of Asphalt Seal Coat and Seal Aggregate, and DGA base have been established to wedge and eliminate greater than 1 inch drop offs. Due to the inconsistent nature of the slopes outside the paved shoulder, and due to the existence of existing guardrail, application of asphalt seal coat will not be practical in all locations. The intent is to provide a DGA wedge to eliminate dropoff situations and to re-establish the typical stone shoulder width where needed and where practical to do so.
- 19. The right of way on this project may contain sinkholes that accept drainage on the project. The ability of these sinkholes to accept surface water is vital to maintaining drainage on the project. Proposed treatment of these sinkholes is not intended to plug or eliminate the sinkhole's ability to accept surface water but is merely to clean soil and debris from the inlet to expose voids and cavities and to backfill and replace with an open graded stone capable of allowing surface water to pass through an into the sinkhole. See detail sheets for proposed quantities, locations and limits of treatment. Actual limits of excavation and backfill and identification of sinkholes to be treated will be determined by the engineer as field conditions warrant.

- 20. Coordinate activities of any adjacent contracts with this contract. The engineer will decide the relative priority concerning phasing and maintenance of traffic when conflicts arise with projects in close proximity with this project.
- 21. There are quantities of perforated pipe headwalls, perforated and non-perforated pipe, remove and reset perforated pipe headwalls, and #2 crushed aggregate established to remove and replace some of the existing edge drain system. The bid item "Remove and Reset Perforated Pipe Headwalls" will be full compensation to remove the existing headwall, cleaning the headwall of debris, install a new rodent screen, and reinstall the headwall at a 4% slope to insure positive outflow. The existing pipe and headwalls to be removed and replaced instead of removed and reset shall become the property of the contractor and be disposed off the project. Outlet pipes and headwalls are to be located where existing perforated pipe headwalls occur in the field if practical. Some headwalls were not discovered during the initial survey. The contractor shall space outfall pipes and headwalls per notes on the edge drain detail. Removal and disposal of existing perforated pipe outlets is incidental to other items of work. There are quantities of Crushed Aggregate Size No. 2 to be utilized in accordance with standard drawing RDP-010-08 around the headwall for both new headwalls and re-installed headwalls.
- 22. The existing edge drain system is to be preserved except in areas designated or during the inspection determined to be removed and replaced. Any part of the edge drain system damaged during other construction activities will be replaced at the contractor's expense. The Contractor will clean existing perforated pipe headwalls and replace rodent screens as part of the bid items "Ditching and Shouldering".
- 23. Perforated pipe headwall types are to be field verified prior to ordering. Class 3 Asphalt Base 1.0D PG76-22 shall be used in the trench cap to bring the top of trench elevation back to the original grade prior to milling and resurfacing (See Typical Section). Quantities for the asphalt cap have been included in the summaries.

REFERENCES

- 1. Kentucky Transportation Cabinet, Department of Highways, Standard Specifications for Road and Bridge Construction, Edition of 2019.
- 2. FHWA Manual on Uniform Traffic Control Devices 2009 Edition.
- 3. Kentucky Department of Highways Standard Drawings, Current Edition, as applicable:

| RBI-001-12 | |
|-------------|---|
| RBI-002-07 | TYPICAL GUARDRAIL INSTALLATIONS |
| RBI-003-09 | TYPICAL INSTALLATION FOR GUARDRAIL END TREATMENT TYPE |
| | 2A |
| RBI-004-06 | INSTALLATION OF GUARDRAIL END TREATMENT TYPE 1 |
| RBI-005-08 | GUARDRAIL INSTALLATION AT BRIDGE COLUMNS |
| RBR-001-13 | STEEL BEAM GUARDRAIL ("W" BEAM) |
| RBR-005-11 | GUARDRAIL COMPONENTS |
| RBR-010-06 | GUARDRAIL TERMINAL SECTIONS |
| RBR-015-06 | STEEL GUARDRAIL POSTS |
| RBR-018 | GUARDRAIL SYSTEM TRANSITION |
| RBR-020-07 | GUARDRAIL END TREATMENT TYPE 1 |
| RBR-025-06 | GUARDRAIL END TREATMENT TYPE 2A |
| RBR-055-01 | DELINEATORS FOR GUARDRAIL |
| RDB-106-05 | GRATES FOR SLOPED AND FLARED BOX |
| | INLET-OUTLET |
| RDD-040-05 | CHANNEL LINING CLASS II AND III |
| RDH-020-03 | PIPE CULVERT HEADWALLS |
| RDI-001-010 | CULVERT, ENTRANCE AND STORM SEWER PIPE TYPES AND |
| | COVER HEIGHTS |
| RDI-020-10 | PIPE BEDDING FOR CULVERTS ENTRANCE AND STORM SEWER PIPE |
| RDI-021-01 | PIPE BEDDING FOR CULVERTS, ENTRANCE, AND STORM SEWER |
| | REINFORCED CONCRETE PIPE |
| RDI-025-06 | PIPE BEDDING TRENCH CONDITION |
| RDI-026-01 | PIPE BEDDING TRENCH CONDITION REINFORCED CONC. PIPE |
| RDI-035-02 | COATING, LININGS AND PAVINGS FOR NON-STRUCTURAL PLATE |
| | PIPE |
| RDI-040-01 | EROSION CONTROL BLANKET SLOPE INSTALLATION |
| RDI-041-01 | EROSION CONTROL BLANKET CHANNEL INSTALLATION |
| RDP-001-06 | PERFORATED PIPE TYPES AND COVER HEIGHTS |
| RDP-010-09 | PERFORATED PIPE HEADWALLS |
| RDX-160-06 | SECURITY DEVICES FOR FRAMES, GRATES AND LIDS |
| RDX-210-03 | TEMPORARY SILT FENCE |
| RDX-220-05 | SILT TRAP - TYPE A |
| RDX-225-01 | SILT TRAP - TYPE B |
| RDX-230-01 | SILT TRAP - TYPE C |
| RPM-001-04 | PERMANENT U-TURN MEDIAN OPENING |
| RGS-002-06 | SUPERELEVATION FOR MULTI-LANE PAVEMENT |
| RGX-001-06 | MISCELLANEOUS STANDARDS |
| TPM-105-03 | PAVEMENT MARKER ARRANGEMENTS MULTI-LANE ROADWAYS |
| TPM-170-01 | FLEXIBLE DELINEATOR POST ARRANGEMENTS FOR HORIZONTAL |
| | CURVES |
| | |

| TPR-130 | RUMBLE STRIP DETAILS MULTI-LANE ROADWAYS |
|------------|--|
| TTC-115-04 | LANE CLOSURE MULTI-LANE HIGHWAY CASE I |
| TTC-135-03 | SHOULDER CLOSURE |
| TTD-120-03 | WORK ZONE SPEED LIMIT AND DOUBLE FINE SIGNS |
| TTD-125-03 | PAVEMENT CONDITION WARNING SIGNS |
| TTD-130 | SPEED ZONE SIGNING FOR WORK ZONES |
| TTS-110-02 | MOBILE OPERATION FOR PAINT STRIPING CASE III |
| TTS-115-02 | MOBILE OPERATION FOR PAINT STRIPING CASE IV |
| TTS-120-02 | MOBILE OPERATION FOR DURABLE STRIPING CASE 1 |
| | |

Kentucky Transportation Cabinet, Department of Highways, Standard Specifications for Road and Bridge Construction, Edition of 2019, Including - Supplemental Specifications, as applicable: 4.

| Special Note | Typical Section Dimensions attached |
|--------------|--|
| Special Note | Portable Changeable Message Signs attached |
| Special Note | Before You Dig attached |
| Special Note | Fixed Completion Date and Liquidated Damages attached |
| General Note | Asphalt Pavement Ride Quality (Cat A) attached |
| General Note | Compaction of Asphalt Mixtures (Option A) attached |
| Special Note | Asphalt Milling and Texturing attached |
| Special Note | Special Note for Significant Project attached |
| Special Note | Special Note for Intelligent Compaction of Asphalt Mixtures attached |
| Special Note | Special Note for Paver Mounted Temperature Profiles attached |
| Special Note | Guardrail Delivery Verification Sheet attached |
| Special Note | Special Note for Longitudinal Pavement Joint Adhesive attached |
| Special Note | Special Note for Non-Tracking Tack Coat attached |
| Special Note | Special Note for HMA Electronic Delivery Management System |
| | (HMA e-Ticketing) attached |
| Special Note | Special Note for Experimental KYCT and Hamburg Testing attached |
| Special Note | Special Note for Pipe Liner Acceptance Testing attached |
| Special Note | Special Note for PVC Fold-and-Form Pipe Liner attached |

SPECIAL NOTE FOR TYPICAL SECTION DIMENSIONS WK 9001 GRAYSON COUNTY ITEM NO. 4-20000

The dimensions shown on the typical sections for pavement and shoulder widths are nominal or typical dimensions. The actual dimensions to be constructed may be varied to fit existing conditions as directed or approved by the Engineer. It is not intended that existing pavement or shoulders be widened or narrowed **EXCEPT** where specified elsewhere in the Proposal.

SPECIAL NOTE FOR BEFORE YOU DIG

WK 9001 GRAYSON COUNTY ITEM NO. 4-20000

Call 1-800-752-6007 toll free a minimum of two and no more than ten business days prior to excavation for information on the location of existing under-ground utilities which subscribe to the before-u-dig (BUD) service. Coordinate excavation with all utility owners, including those who do not subscribe to BUD.

Special Note for Fixed Completion Date and

Liquidated Damages

WK 9001 GRAYSON COUNTY ITEM NO. 4-20000

Liquidated Damages in the amount specified in the Standard Specifications, per calendar day, will be assessed for each day work remains incomplete beyond the Specified Project Completion Date. This project has a Fixed Project Completion Date of July 1, 2021.

Additionally, no work may be performed on the project prior to April 1, 2021.

All penalties or Liquidated Damages will be assessed cumulatively and charged concurrently when applicable.

Also contrary to Section 108, liquidated damages will be charged during the months of December through March.

SPECIAL NOTE FOR ASPHALT MILLING AND TEXTURING WK 9001 GRAYSON COUNTY ITEM NO. 4-20000

Do not allow public traffic to drive on the milled surface.

The Contractor will take possession and dispose of the millings at a location off the right of way.

Removal of the existing pavement markers prior to the milling operation is considered incidental to the bid item "Asphalt Pavement Milling and Texturing".

SPECIAL NOTE FOR NON-TRACKING TACK COAT

- 1. DESCRIPTION AND USEAGE. This specification covers the requirements and practices for applying a non-tracking tack asphalt coating. Place this material on the existing pavement course, prior to placement of a new asphalt pavement layer. Use when expedited paving is necessary or when asphalt tracking would negatively impact the surrounding area. This material is not suitable for other uses. Ensure material can "break" within 15 minutes under conditions listed in 3.2.
- 2. MATERIALS, EQUIPMENT, AND PERSONNEL.
 - 2.1 Non-Tracking Tack. Provide material conforming to Subsection 2.1.1.
 - 2.1.1 Provide a tack conforming to the following material requirements:

| Property | Specification | Test Procedure |
|---|---------------|----------------|
| Viscosity, SFS, 77 ° F | 20 – 100 | AASHTO T 72 |
| Sieve, % | 0.3 max. | AASHTO T 59 |
| Asphalt Residue ¹ , % | 50 min. | AASHTO T 59 |
| Oil Distillate, % | 1.0 max. | AASHTO T 59 |
| Residue Penetration, 77 ° F | 20 max. | AASHTO T 49 |
| Original Dynamic Shear (G*/sin δ), 82 ° C | 1.0 min. | AASHTO T 315 |
| Softening Point, ° F | 149 min. | AASHTO T 53 |
| Solubility, % | 97.5 min. | AASHTO T 44 |

¹ Bring sample to 212 °F over a 10-15 minute period. Maintain 212 °F for 15-20 minutes or until 30-40 mL of water has distilled. Continue distillation as specified in T59.

- 2.2. Equipment. Provide a distributor truck capable of heating, circulating, and spraying the tack between 170 °F and 180 °F. Do not exceed 180 °F. Circulate the material while heating. Provide the correct nozzles that is recommend by the producer to ensure proper coverage of tack is obtained. Ensure the bar can be raised to between 14" and 18" from the roadway.
- 2.3. Personnel. Ensure the tack supplier has provided training to the contractor on the installation procedures for this product. Make a technical representative from the supplier available at the request of the Engineer.

3. CONSTRUCTION.

- 3.1 Surface Preparation. Prior to the application of the non-tracking tack, ensure the pavement surface is thoroughly dry and free from dust or any other debris that would inhibit adhesion. Clean the surface by scraping, sweeping, and the use of compressed air. Ensure this preparation process occurs shortly before application to prevent the return of debris pavement. If rain is expected within one hour after application, do not apply material. Apply material only when the surface is dry, and no precipitation is expected.
- 3.2 Non-tracking Tack Application. Ensure the roadway temperature is a minimum of 40 °F and rising during the application of the tack. This material is not suitable for use in colder temperatures. Prior to applying the tack, demonstrate competence in applying the tack according to this note to the satisfaction of the Engineer. Heat the tack in the distributor to between 170 180 °F. After initial heating to between 170 180 °F, the material may be sprayed between 165 °F and 180 °F. Do not apply outside this temperature range. Apply material at a minimum rate of 0.70 pounds (0.08 gallons) per square yard. Ensure full coverage of the material on the pavement surface. Full coverage of this material is critical. If full coverage is not achieved, material application rate may be increased to ensure full coverage. Do not heat material more than twice in one day.
- 3.3 Non-tracking Tack Certification. Furnish the tacks certification to the Engineer stating the material conforms to all requirements herein prior to use.
- 3.4 Sampling and Testing. The Department will require a sample of non-tracking tack be taken from the distributor at a rate of one sample per 15,000 tons of mix. Take two 1 gallon samples of the heated material and forward the sample to the Division of Materials for testing within 7 days. Ensure the product temperature is between 170 and 180 °F at the time of sampling.
- 4. MEASUREMENT. The Department will measure the quantity of non-tracking tack in tons. The Department will not measure for payment any extra materials, labor, methods, equipment, or construction techniques used to satisfy the requirements of this note. The Department will not measure for payment any trial applications of non-tracking tack, the cleaning of the pavement surface, or furnishing and placing the adhesive. The Department will consider all such items incidental to the non-tracking tack.
- 5. PAYMENT. The Department will pay for the non-tracking tack at the Contract unit bid price and apply an adjustment for each manufacturer's lot of material based on the degree of compliance as defined in the following schedule. When a sample fails on two or more tests, the Department may add the deductions, but the total deduction will not exceed 100 percent.

| Non-Tracking Tack Price Adjustment Schedule | | | | | | | |
|---|---------------|----------|-------------|-------------|-------------|--------|--|
| Test | Specification | 100% Pay | 90% Pay | 80% Pay | 50% Pay | 0% Pay | |
| Viscosity, SFS, 77 ° F | 20 – 100 | 19 - 102 | 17 - 18 | 15 - 16 | 14 | ≤13 | |
| | | | 103 - 105 | 106 - 107 | 108 - 109 | ≥ 110 | |
| Sieve, % | 0.30 max. | ≤ 0.40 | 0.41 - 0.50 | 0.51 - 0.60 | 0.61 - 0.70 | ≥ 0.71 | |
| Asphalt Residue, % | 50 min. | ≥49.0 | 48.5 – 48.9 | 48.0 – 48.4 | 47.5-47.9 | ≤ 47.4 | |
| Oil Distillate, % | 1.0 max. | ≤1.0 | 1.1-1.5 | 1.6 - 1.7 | 1.8-1.9 | >2.0 | |
| Residue Penetration, 77 ° F | 20 max. | ≤ 21 | 22 - 23 | 24 - 25 | 26 - 27 | ≥ 28 | |
| Original Dynamic Shear (G*/sin δ), 82 ° C | 1.0 min. | ≥0.95 | 0.92 - 0.94 | 0.90 - 0.91 | 0.85 - 0.89 | ≤ 0.84 | |
| Softening Point, ° F | 149 min. | ≥145 | 142 - 144 | 140 - 141 | 138 - 139 | ≤ 137 | |
| Solubility, % | 97.5 min. | ≥ 97.0 | 96.8 – 96.9 | 96.6 – 96.7 | 96.4 – 96.5 | ≤ 96.3 | |

CodePay ItemPay Unit24970ECAsphalt Material for Tack Non-TrackingTon

January 28, 2020

SPECIAL NOTE FOR HMA ELECTRONIC DELIVERY MANAGEMENT SYSTEM (HMA e-Ticketing)

This Special Note will apply when indicated on the plans or in the proposal. Section references herein are to the Department's Standard Specifications for Road and Bridge Construction current edition.

1.0 DESCRIPTION. Incorporate a GPS Fleet Management System for all HMA delivered to the project in order to monitor, track, and report loads of HMA during the construction processes from the point of measurement and loading to the point of incorporation to the project.

2.0 MATERIALS AND EQUIPMENT. Submit to the Engineer for approval, no fewer than 30 days prior to HMA placement activities, a GPS fleet management system supplier that can provide a qualified representative for on-site technical assistance during the initial setup, pre-construction verifications, and data management and processing as needed during the Project to maintain equipment.

Provide operator settings, user manuals, training videos, and required viewing/export software for review. Provide equipment that will meet the following:

- 1. A wireless fleet management or GPS device that is capable of tracking all delivery trucks (both company-owned and third-party) must be installed on all trucks and equipment (dump trucks, belly dumps, side-load dumps, transfer vehicles, pavers, or any other trucks/vehicles) used to transfer and incorporate HMA into the project. KYTC personnel shall have the ability to access Real Time monitoring through the use of a mobile device such as an iPad, smartphone, etc.
- 2. The fleet management system shall be fully integrated with the Contractor's Load Read-Out scale system at the HMA plant site.
- 3. The fleet management system shall have the ability to measure and track vehicles and their contents (weights and material types) continuously from the plant site to the project site. The system shall have internal battery backup capabilities due to loss of power, and have the ability to store data if GPS connectivity is lost and transmit that same data when unit re-establishes connectivity. To be considered continuous, no two data points shall be more than 60 seconds apart unless the vehicle is stopped. Duration of stop time for any reason shall be recorded.

3.0 CONSTRUCTION. Provide the Engineer with the manufacturer's specifications and all required documentation for data access at the pre-construction conference.

A. Construction Requirements

- 1. Install and operate equipment in accordance with the manufacturer's specifications.
- 2. Verify the GPS is working within the requirements of this Special Note.

B. Data Deliverables

Provide to the Engineer a means in which to gather report summaries by way of iOS apps, web pages, or any other method at the disposal of the Engineer. The Engineer may request data at any time during paving operations.

GRAYSON COUNTY NHPP 0021 (052)

1. Real-time Continuous Data Items

Provide the Engineer access to a GIS map-based data viewer which displays the following information in real-time with a web-based system compatible with iOS and Windows environments.

- Each Truck
 - UniqueTruck ID
 - Truck status
 - Time At Source
 - Time At Destination
 - Time At Paver
 - Time At Scale
 - Time to and from plant/job
 - Time Stopped with Engine Running
 - Time of last transmission
 - Location (Latitude and Longitude in decimal degrees to nearest 0.0000001) every 60 seconds
 - Description of Material being transported (i.e. asphalt base, asphalt surface)
 - Mix Design Number
 - Net Weight of material being transported to the nearest 0.01 ton
 - Running Daily Total of Net Weight of material being transported to nearest 0.01 ton.
 - Project Number
- Scale Location
- Project Location
- Point of Delivery (i.e. paver)

2. Daily Summary

The following summary information shall be provided to the Engineer electronically within 4 hours of beginning operations on the next working day

- o For each Material
 - List of Individual Loads
 - Contractor Name
 - Project Number
 - Unique Truck ID
 - Net Weight For Payment (nearest 0.01 tons)
 - Date
 - Mix Temperature at Time of Loading, Fahrenheit (to be key entered by plant)
 - Time Loaded
 - Time Unloaded
 - Delivery Location (Latitude/Longitude in decimal degrees to nearest 0.0000001)
- For each Bid Item
 - Total Quantity for Payment (nearest 0.01 tons)

4.0 MEASUREMENT. The Department will measure the HMA electronic delivery management system as a lump sum item.

5.0 PAYMENT. The Department will make payment for the completed and accepted quantities under the following:

- 1. Payment is full compensation for all work associated with providing all required equipment, training, and documentation.
- 2. Delays due to GPS satellite reception of signals or equipment breakdowns will not be considered justification for contract modifications or contract extensions.
- 3. Payment will be full compensation for costs related to providing the GPS system, including all equipped pavers and transfer vehicles, integration with plant load-out systems, and any software required for the construction and reporting process. All quality control procedures including the GPS systems representative's technical support and on-site training shall be included in the Contract lump sum price.

| Code | Pay Item | Pay Unit |
|---------|---|----------|
| 24986EC | HMA ELECTRONIC DELIVERY MANAGEMENT SYSTEM | LS |

SPECIAL NOTE FOR EXPERIMENTAL KYCT AND HAMBURG TESTING

1.0 General

1.1 Description. The KYCT (Kentucky Method for Cracking Test) and the Hamburg test results will help determine if the mixture is susceptible to cracking and rutting. During the experimental phase, data will be gathered and analyzed by the Department to determine the durability of the bituminous mixes. Additionally, the data will help the Department to create future performance based specifications which will include the KYCT and Hamburg test methods.

2.0 Equipment

- **2.1 KYCT Testing Equipment.** The Department will require a Marshall Test Press with digital recordation capabilities. Other CT testing equipment may be used for testing with prior approval by the Department.
- **2.2 Water Baths.** One or more water baths will be required that can maintain a temperature of 77° +/- 1.8° F with a digital thermometer showing the water bath temperature. Also, one water bath shall have the ability to suspend gyratory specimen fully submerged in water in accordance with AASHTO T-166, current edition.
- **2.3 Hamburg Wheel Track Testing.** The department encourages the use of the PTI APA/Hamburg Jr. test equipment to perform the loaded wheel testing. The Department will allow different equipment for the Hamburg testing, but the testing device must be approved by the Department prior to testing.
- **2.4 Gyratory Molds.** Gyratory molds will be required to assist in the production of gyratory specimens in accordance with AASHTO T-312, current edition.
- **2.5 Ovens.** Adequate (minimum of two ovens) will be required to accommodate the additional molds and asphalt mixture necessary to perform the acceptance testing as outlined in Section 402 of the Kentucky Standard Specifications for Road and Bridge Construction, current edition.
- **2.6 Department Equipment.** The Department will provide gyratory molds, PINE 850 Test Press with digital recordation, and CT testing equipment to assist during this experimental phase so data can be gathered. Hamburg test specimens will be submitted to the Division of Materials for testing on the PTI APA/Hamburg Jr if the asphalt contractor or district materials office does not have an approved Hamburg testing device.

3.0 Testing Requirements

- **3.1 Acceptance Testing.** Perform all acceptance testing and aggregate gradation as according with Section 402 and Section 403 of the Kentucky Standard Specifications for Road and Bridge Construction, current edition.
- **3.2 KYCT Testing.** Perform crack resistance analysis (KYCT) in accordance with the current Kentucky Method for KYCT Index Testing during the mix design phase and during the plant production of all surface mixtures. For mix design approvals, submit KYCT results on the Department MixPack. For Class 4 mixtures, submit ingredient materials to the Division of Materials for informational verification.

- **3.2.1 KYCT Frequency.** Obtain an adequate sample of hot mix asphalt to insure the acceptance testing, gradation, and KYCT gyratory samples can be fabricated and is representative of the bituminous mixture. Acceptance specimens shall be fabricated first, then immediately after, fabricate the KYCT samples with the gyratory compactor in accordance with Section 2.4 of this Special Note. Analysis of the KYCT specimens and gradation will be required one per sublot produced from the same asphalt material and at the same time as the acceptance specimen is sampled and tested.
- **3.2.2 Number of Specimens and Conditioning.** Fabricate specimens in accordance with the Kentucky Method for KYCT Index Testing. Contrary to the method, fabricate a minimum of 3 and up to 6 test specimens. The specimens shall be compacted at the temperature in accordance to KM 64-411. KYCT mix design specimens shall be short-term conditioned for four hours at compaction temperature in accordance to KM 64-411. Contrary to the Kentucky Method, plant produced bituminous material shall be short-term conditioned immediately after sampling for two hours at compaction temperature in accordance to KM 64-411. Additionally, fabricated specimens shall be allowed to cool in air (fan is permissible) for 30 minutes +/- 5 minutes and conditioned in a 77 °F water bath for 30 minutes +/- 5 minutes. To insure confidence and reliability of the test results provided by KYCT testing and Hamburg testing, reheating of the asphalt mixture is prohibited.
- **3.2.3 Record Times.** For each sublot, record the time required between drying aggregates in the plant to KYCT specimen fabrication. The production time may vary due to the time that the bituminous material is held in the silo. Record the preconditioning time when the time exceeds the one hour specimen cool down time as required in accordance to The Kentucky Method for KYCT Index Testing. The preconditioning time may exceed an hour if the technician is unable to complete the test on the same day or within the specified times as outlined in The Kentucky Method for KYCT Index Testing. The production time and the preconditioning time shall be recorded on the AMAW.
- **3.2.4 File Name.** As according to section 7.12 of The Kentucky Method for KYCT Index Testing, save the filename with the following format; "CID_Approved Mix Number_Lot Number_Sublot Number_Date"
- **3.3 Hamburg Testing.** Perform the rut resistance analysis (Hamburg) in accordance to AASTHO T-324, not to exceed 20,000 passes for all bituminous mixtures during the mix design phase and production. For mix design approvals, submit Hamburg results on the Department MixPack. For Class 4 mixtures, submit ingredient materials to the Division of Materials for informational verification.
- **3.3.1 Hamburg Testing Frequency.** Perform testing and analysis per lot of material. The plant produced bituminous material sampled for the Hamburg test does not have to be obtained at the same time as the acceptance and KYCT sample. If the Hamburg test sample is not obtained at the same time as the KYCT sample, determine the Maximum Specific Gravity of the KYCT sample in accordance with AASHTO T-209 coinciding with the Hamburg specimens.
- **3.3.2 Record Times.** Record the production time as according to section 3.2.3 in this special note. Also record the time that the specimens were fabricated and the time the Hamburg testing was started. All times shall be recorded on the AMAW.

3.3.3 File Name. Save the Excel spreadsheet with the following file name; "Hamburg_CID_Approved Mix Number_Lot Number_Sublot Number_Date" and upload the file into the AMAW.

4.0 Data

Submit the AMAW and all test data that was obtained for acceptance, gradation, KYCT, and Hamburg testing within five working days once all testing has been completed for a lot to Central Materials Lab and the District Materials Engineer. Also, any data and or comments that the asphalt contractor or district personnel deem informational during this experimental phase, shall also be submitted to the Central Materials Lab and the District Materials Engineer. Any questions or comments regarding any item in this Special Note can be directed to the Central Office, Division of Materials, Asphalt Branch.

5.0 KYCT Video Demonstration

https://www.youtube.com/watch?v=84j0bM45-hg&feature=youtu.be

6.0 Payment

Any additional labor and testing equipment that is required to fabricate and test the KYCT and Hamburg specimens shall be considered to be incidental to the asphalt surface line item. The Department will perform the testing for the KYCT and Hamburg specimens if a producer does not possess the proper equipment.

June 3, 2019

SPECIAL NOTE FOR PIPE LINER ACCEPTANCE TESTING

PART 1 -- GENERAL

1.01 SCOPE OF WORK

- A. Furnish all necessary labor, materials, equipment, services and incidentals required to visually inspect by means of closed-circuit television (CCTV) designated pipe sections including, but not limited to, recording and playback equipment, materials and supplies.
- B. The inspection shall be performed on one section (i.e. curb box inlet to curb box inlet) at a time. The section being inspected shall be suitably isolated from the remainder of the system.
- C. Video recordings shall be made of the television inspections and copies of both the recordings and printed inspection logs shall be supplied to the Engineer.
- D. Contractor may have to perform point repairs, remove obstructions or remove protruding service connections to complete pre-rehabilitation TV inspection.

PART 2 -- PRODUCTS

2.01 EQUIPMENT

A. The television camera used for inspection shall be one specifically designed and constructed for such inspection. Lighting for the camera shall be suitable to allow a clear picture for the entire periphery of the pipe. The camera shall be operative in 100 percent humidity conditions. The camera, television monitor and other components of the video system shall be capable of producing a minimum 500-line resolution color video picture. Picture quality and definition shall be to the satisfaction of the Engineer and if unsatisfactory, inspection shall be performed again with the appropriate changes made as designated by the Engineer at no additional cost to the Engineer. The television inspection equipment shall have an accurate footage counter that shall display on the monitor, the exact distance of the camera from the centerline of the starting manhole.

PART 3 -- EXECUTION

3.01 PROCEDURE

- A. The camera shall be moved through the pipe in either direction at a uniform rate, stopping when necessary to ensure proper documentation of the pipe's condition but in no case will the television camera be pulled at a speed greater than 30 fpm. Manual winches, power winches, TV cable and powered rewinds or other devices that do not obstruct the camera view or interfere with proper documentation of the pipe conditions shall be used to move the camera through the line. If, during the inspection operation, the television camera will not pass through the entire section, the equipment shall be removed and repositioned in a manner so that the inspection can be performed from the opposite opening. All set-up costs for the inspection shall be included in the unit prices bid. If the camera fails to pass through the entire section, the Contractor shall perform point repairs as required or approved by the Engineer. Point repairs will be paid as each at the bid price for "PIPE REPAIR". The Contractor shall re-clean or further remove blockage after the point repairs at no additional cost to the Engineer.
- B. Whenever non-remote powered and controlled winches are used to pull the television camera

Page **1** of **3** Jun 1, 2017

through the line, telephones, radios, or other suitable means of communication shall be set up between the two openings of the line being inspected to ensure that good communications exist between members of the crew.

The camera height shall be adjusted such that the camera lens is always centered in the pipe being televised. Flow shall be controlled such that depth of flow shall not exceed 20% of pipe's diameter.

Lighting system shall be adequate for quality pictures.

3.02 RECORDING OF FIELD OBSERVATIONS

A. Television Inspection logs

Printed location records shall be kept which shall clearly show the location. In addition, other data of significance including joints, unusual conditions, roots, collapsed sections, or presence of scale and corrosion that the camera failed to pass through and reasons for the failure and other discernible features shall be recorded and annotated using the PACP system and a copy of such records shall be supplied to the Engineer.

B. Digital Recordings

- 1. The purpose of digital recording shall be to supply a visual and audio record of areas of interests of the pipe segments that may be replayed by the Engineer. Digital recording playback shall be at the same speed that it was recorded and shall be made in color. The Contractor shall be required to have all digital media and necessary playback equipment readily accessible for review by the Engineer during the project.
- The Contractor shall perform CCTV inspection of each newly installed or rehabilitated pipe segment after testing and before re-introducing any flow into the pipe. Each test shall be witnessed by the Engineer.
- 3. The Contractor shall record each CCTV inspection on a DVD and submit such recordings to the Engineer as a prerequisite for Partial Utilization/Substantial Completion.
- 4. CCTV inspections shall be performed by a PACP certified and trained person.
- 5. Inspections shall include narration that notes the location and type of defects, if any.
- 6. At the completion of the project, the Contractor shall furnish all of the original digital recordings to the Engineer. Each disc shall be labeled as to its contents. Labels shall include the disc number, date televised, sewer segment reach designation, street location, and structure numbers on the disc. The Contractor shall keep a copy of the discs for 30 days after the final payment for the project, at which time the discs may be erased at the Contractor's option.

PART 4 - PAYMENT

Payment for both the video inspection prior to and after the Pipe Liners have been installed will be made as one lump sum payment as PIPE LINER ACCEPTANCE TESTING. Payment for PIPE LINER ACCEPTANCE TESTING will be considered full compensation for all work, equipment, and incidentals necessary to perform the video inspection in accordance with this note.

Page **2** of **3** Jun 1, 2017

Payment for pipe point repairs will be made as each at the bid price for PIPE REPAIR. Payment for PIPE REPAIR will be considered full compensation for all work, equipment, and incidentals necessary to make point repairs as required and approved by the Engineer.

Page **3** of **3** Jun 1, 2017

SPECIAL NOTE FOR PVC FOLD-AND-FORM PIPE LINER

I. GENERAL

A. SUMMARY

- 1. Section Includes: Definition of the approved methods and materials to rehabilitate gravity pipelines by the insertion of a continuously extruded, folded, PVC Fold-and-Form Pipe Liner into a conduit (host pipe), and the "blow-molding" (thermoforming) of the pipe liner to conform to the shape of the existing pipe. The pipe liner shall:
 - a) Extend continuously from one access point to the next access point with no joints.
 - b) Provide a tightly conforming fit against the inner wall of the host pipe.
 - c) Definitions:
 - (1) PVC Fold-and-Form Pipe Liner: A continuously extruded (joint-less), polyvinyl chloride (PVC) Pipe Liner that is shaped into a reduced form to facilitate insertion into existing pipelines or conduits. The Pipe Liner shall return to its extruded, round memory upon application of heat and pressure and form tightly against the host pipe by "blow molding" (thermoforming) techniques.
 - (2) Host Pipe: An existing gravity pipeline or conduit to be internally rehabilitated by installation of the PVC Fold-and-Form Pipe Liner.

B. REFERENCES

- 1. Codes and standards referred to in this Special Note are:
 - a) ASTM D 256: Standard Test Methods for Determining the Pendulum Impact Resistance of Notched Specimens of Plastics.
 - b) ASTM D 638: Standard Test Method for Tensile Properties of Plastics
 - c) ASTM D 790: Standard Test Method for Flexural Properties of Unreinforced and Reinforced Plastics
 - d) ASTM D 1784: Standard Specification for Rigid Polyvinyl Chloride (PVC) Compounds and Chlorinated Polyvinyl Chloride (CPVC) Compounds
 - e) ASTM D 2122: Standard Test Method for Determining Dimensions of Thermoplastic Pipe and Fittings
 - f) ASTM D 2152: Standard Test Method for Extrusion Quality using Acetone Immersion
 - g) ASTM D 2444: Standard Test Method for Impact Strength
 - h) ASTM F 1057: Standard Test Method for Extrusion Quality using Heat Reversion
 - i) ASTM F 1504: Standard Specification for Folded/Formed Poly (Vinyl Chloride) Pipe for Existing Sewer and Conduit rehabilitation

C. PIPE DESIGN AND DIMENSION

1. Submittals: The Contractor shall furnish engineering data covering materials and installation procedures.

- 2. Unless otherwise specified, the Contractor shall determine the minimum and maximum length of liner to effectively span the distance from the inlet to the outlet of the respective pipelines.
- 3. The pipe liner shall have a nominal outside diameter and minimum wall thickness based upon project parameters and the condition of the host pipe.

D. SAFETY

- 1. The CONTRACTOR shall conform to all safety requirements of pertinent regulatory agencies, and shall secure the site for the working conditions in compliance with the same. The CONTRACTOR shall erect signs and devices as are necessary for the safety of the work site.
- 2. The CONTRACTOR shall also provide all of the WORK in accordance with applicable OSHA standards. Emphasis shall be placed upon the requirements for entering confined spaces and working with steam.

II. PRODUCTS

A. MATERIAL SPECIFICATIONS:

1. The PVC Fold-and-Form Pipe Liner will be manufactured from virgin PVC Fold-and-Form Pipe Liner compound, containing no fillers, and meet or exceed the following minimum physical properties:

a) COMBUSTIBILITY: Self-Extinguishing

b) FLEXURAL MODULUS: ASTM D 790 280,000 PSI @73F c) FLEXURAL STRENGTH: ASTM D 790 5,000 PSI @73F

d) IZOD IMPACT: ASTM D 256 1.5 FT-LB/IN

- e) CHEMICAL RESISTANCE: suitable under general sanitary sewer conditions
- 2. CHARACTERISTICS: The PVC Fold-and-Form Pipe Liner shall be designed to meet the following installation performance requirements:
 - a) The Pipe Liner shall be capable of expanding a full pipe size larger than the nominal diameter (ex: 8" to 10") without splitting, or rupturing with the understanding that the pipe liner dimension ratio will increase when so expanded.
 - b) After being expanded by "blow-molding", the installed Pipe Liner will match the configuration of the host pipe.
 - c) The Pipe Liner shall be capable of negotiating pipe line bends in the host pipe without splitting, rupturing, or wrinkling of the pipe liner material.
 - d) The pipe liner shall be dimensionally stable after cool-down.
 - e) Processing of the pipe liner shall cause no degradation of the pipe liner physical properties.
- 3. MARKINGS: The pipe liner shall be marked at maximum five (5) foot intervals indicating ASTM D 1784 cell classification, manufacturer, and size (diameter and SDR). Each production lot will be uniquely coded.

4. DIMENSIONS:

- a) The Pipe Liner outside diameter will be manufactured substantially smaller than the inside diameter of the host pipe. The pipe liner shall be manufactured with sufficient excess wall thickness to allow the pipe liner to meet or exceed the DR requirements after being expanded by "blow-molding" within the host pipe.
- b) Unless otherwise specified, the Standard Dimension Ration (SDR) of 4" to 15" diameter Pipe Liner will be SDR 35. 18" to 36" Pipe Liner will be specified by wall thickness. The Pipe Liner will be continuously extruded (no joints) at the factory to the minimum length required to effectively span the distance between access points, in accordance with actual distances which shall be field verified by the Contractor prior to manufacturing.
- B. MATERIAL TESTING: Each production lot of Pipe Liner will be inspected and tested at the time of manufacture for defects is accordance with ASTM D 2444, and ASTM D 2152. All pipe liners shall conform to the specified dimensions. Material design properties shall be confirmed in accordance with ASTM D 790.

III. EXECUTION

A. HOST PIPE PREPARATION

- 1. The existing pipeline shall be cleaned of any obstructions and televised using CCTV immediately prior to installation of the pipe liner. The host pipe condition shall be acceptable to the ENGINEER as appropriate for lining prior to the insertion of the pipe Liner.
- 2. Prior to beginning the insertion of the pipe liner, the CONTRACTOR shall confirm that the host pipe is adequately cleaned.

B. INSTALLATION PROCEDURES:

1. The pipe liner manufacturer's installation instructions and procedures shall be followed during installation.

2. Point Repairs

a) Point repairs and obstruction removals shall be completed, as necessary, in order to enable lining.

3. Liner Insertion

- a) The entrance to the host pipe shall be covered so as to provide a smooth surface to prevent damage to the Pipe Liner.
- b) The Pipe Liner shall be positioned to enable it to naturally curve into the access point and the host pipe.
- c) The insertion end of the Pipe Liner shall be sealed to inhibit fluids and solids form entering the lumen of the Pipe Liner.
- d) Insert the Pipe Liner into the entry access point. Slowly feed the Pipe Liner from the supply reel, while simultaneously pulling the Pipe Liner at the exit access point, to minimize tension on the Pipe Liner. Maintain two-way communication between personnel at entry and exit access points to coordinate the rate of Pipe Liner supply and pulling operations.
- e) Use a power winch and a steel cable connected to the pulling head as recommended by the manufacturer to advance the Pipe Liner.

- 4. Pipe Liner Processing and "Blow-Molding":
 - a) Process and "blow-mold" the PVC Fold and-Form Pipe Liner in accordance with the manufacturer's instructions for heating and expanding the Pipe Liner. Upon completion of processing and "blow-molding", the Pipe Liner shall fit tightly against the inside wall of the host pipe and be locked into the joints of the host pipe, if possible.
 - b) Temperature and pressure gauges shall be used at the insertion and termination access points to monitor internal conditions during Pipe Liner processing and "blow-molding".
 - c) Introduce pressurized steam to heat and relax the Pipe Liner in strict accordance with the recommendations of the Pipe Liner manufacturer.
 - d) Continue the application of steam while introducing compressed air to increase internal pressure on the Pipe Liner as recommended by the manufacturer. DO NOT ALLOW PRESSURE TO EXCEED 12 PSI, AS DAMAGE MAY OCCUR TO HOST PIPE.
 - e) Discontinue the use of steam while continuing the use of compressed air to maintain the internal pressure. Allow the Pipe Liner to cool below 100 F before releasing pressure.
- 5. Liner Termination:
 - a) During the pulling in place and "blow-molding" process, the PVC liner shall form a bell shape at each end effectively locking the liner in place.

IV. PAYMENT

- A. Payment for PVC Fold and Form Pipe Liners will be made per linear foot as
 - 1. PVC FOLD AND FORM PIPE LINER 12 IN ITEM 24860EC
 - 2. PVC FOLD AND FORM PIPE LINER 15 IN ITEM 24861EC
 - 3. PVC FOLD AND FORM PIPE LINER 18 IN ITEM 24862EC
 - 4. PVC FOLD AND FORM PIPE LINER 24 IN ITEM 24863EC
 - 5. PVC FOLD AND FORM PIPE LINER 30 IN ITEM 24864EC
 - 6. PVC FOLD AND FORM PIPE LINER 36 IN ITEM 24865EC
- B. Payment will be considered full compensation for all work, equipment, and incidentals necessary to install the pipe liners in accordance with this note.

SPECIAL NOTE FOR INTELLIGENT COMPACTION OF ASPHALT MIXTURES

This Special Note will apply when indicated on the plans or in the proposal. Section references herein are to the Department's Standard Specifications for Road and Bridge Construction current edition.

- **1.0 DESCRIPTION.** Provide and use Intelligent Compaction (IC) Rollers for compaction of all asphalt mixtures.
- **2.0 MATERIALS AND EQUIPMENT.** In addition to the equipment specified in Subsection 403.02, a minimum of one (1) IC roller is to be used on the project at all times, two (2) IC rollers will be required when the paving train consists of three (3) or more rollers. The Contractor is to only use the IC roller(s) for compaction as the breakdown and/or intermediate roller(s). All IC rollers will meet the following minimum characteristics:
 - 1. Are self propelled double-drum vibratory rollers equipped with accelerometers mounted in or about the drum to measure the interactions between the rollers and compacted materials in order to evaluate the applied compactive effort. The IC rollers must have the approval of the Engineer prior to use. Examples of rollers equipped with IC technology can be found at www.IntelligentCompaction.com.
 - 2. Are equipped with non-contact temperature sensors for measuring pavement surface temperatures.
 - 3. The output from the roller is designated as the IC-MV which represents the stiffness of the materials based on the vibration of the roller drums and the resulting response from the underlying materials.
 - 4. Are equipped with integrated on-board documentation systems that are capable of displaying real-time color-coded maps of IC measurement values including the stiffness response values, location of the roller, number of roller passes, machine settings, together with the material temperature, speed and the frequency and amplitude of roller drums. Ensure the display unit is capable of transferring the data by means of a cloud based system.
 - 5. Are equipped with a mounted Global Positioning System GPS radio and receiver either a Real Time Kinematic (RTK-GPS) or Global Navigational Satellite System (GNSS) units that monitor the location and track the number of passes of the rollers. Accuracy of the positioning system is to be a minimum of 12 inches. Data is to be transferred to the Cabinet via a cloud based system within 30 minutes of collection.
- **3.0 WORK PLAN.** Submit to the Engineer an IC Work Plan at the Preconstruction Conference and at least 2 weeks prior to beginning construction. Describe in the work plan the following:
 - 1. Compaction equipment to be used including:
 - Vendor(s)
 - Roller model(s),
 - Roller dimensions and weights,
 - Description of IC measurement system,
 - GPS capabilities,
 - Documentation system,
 - Temperature measurement system, and
 - Software
 - 2. Roller data collection methods including sampling rates and intervals and data file types.
 - 3. Transfer of data to the Engineer including method, timing, and personnel responsible. At the preconstruction meeting, provide the Cabinet with rights to allow for web access to the data file location. Access to the data is not to be hindered in any way. The Contractor will provide the Cabinet with any vendor specific software, user id, passwords, etc. needed to access the data through this service, cost of this access is incidental to the thermal profile bid item. The Cabinet is to have access to all data as it is being collected. If a third party is used for collecting and distributing the data the Cabinet is to have the same access rights and time as the Contractor.
 - 4. Training plan and schedule for roller operators, project foreman, project surveyors, and Cabinet personnel; including both classroom and field training. Training should be conducted at least 1 week before beginning IC construction. The training is to be performed by a qualified representative(s) from the IC Roller manufacture(s) to be used on the project. This training shall include how to access and use the data from the cloud data source.
- **4.0 CONSTRUCTION.** Do not begin work until the Engineer has approved the IC submittals and the IC equipment.

Follow requirements established in Section 400 for production and placement, materials, equipment, acceptance plans and adjustments except as noted or modified in this Specification. Provide the Engineer at least one day's notice prior to beginning construction or prior to resuming production if operations have been temporarily suspended. Ensure paving equipment complies with all requirements specified in Section 400. The IC roller temperatures will be evaluated by the Department with the data from a Paver Mounted Infrared Temperature Gauge.

A. Pre-Construction Test Section(s) Requirements.

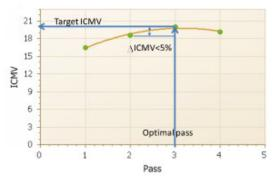
Three to five days prior to the start of production, ensure the proper setup of the GPS, IC roller(s) and the rover(s) by conducting joint GPS correlation and verification testing between the Contractor, GPS representative and IC roller manufacturer using the same datum.

- 1. Ensure GPS correlation and verification testing includes the following minimum processes:
 - a. Establish the GPS system to be used either one with a base station or one with mobile receivers only. Ensure all components in the system are set to the correct coordinate system; then,
 - b. Verify that the roller and rover are working properly and that there is a connection with the base station; then.
 - c. Record the coordinates of the two edges where the front drum of the roller is in contact with the ground from the on-board, color-coded display; then,
 - d. Mark the locations of the roller drum edges and move the roller, and place the mobile receiver at each mark and record the readings; then,
- 2. Compare coordinates between the roller and rover receivers. If the coordinates are within 12.0 in. of each other, the comparison is acceptable. If the coordinates are not within 12.0 in., diagnose and perform necessary corrections and repeat the above steps until verification is acceptable.
- 3. Do not begin work until acceptable GPS correlation and verification has been obtained.
- 4. The Contractor and the Department should conduct random GPS verification testing during production to ensure data locations are accurate. The recommended rate is once per day with a requirement of at least once per week.
- 5. All acceptance testing shall be as outlined in Standard Specifications section 400.

B. Construction Test Section(s) Requirements.

Construct test section(s) at location(s) agreed on by the Contractor and the Engineer within the project limits. The test section is required to determine a compaction curve of the asphalt mixtures in relationship to number of roller passes and to the stiffness of mixture while meeting the Department in-place compaction requirements. All rollers and the respective number of passes for each is to be determined via control strip each time a material change, equipment change or when the Engineer deems necessary.

Conduct test section(s) on every lift and every asphalt mixture. Ensure test section quantities of 500 to 1,000 tons of mainline mixtures. Operate IC rollers in the low to medium amplitude range and at the same settings (speed, frequency) throughout the section while minimizing overlapping of the roller, the settings are to be used throughout the project with no changes. After each roller pass, the qualified technician from the contractor observed by the Department will use a nondestructive nuclear gauge that has been calibrated to the mixture to estimate the density of the asphalt at 10 locations uniformly spaced throughout the test section within the width of a single roller pass. The density readings and the number of roller passes needed to achieve the specified compaction will be recorded. The estimated target density will be the peak of the average of the nondestructive readings within the desired compaction temperature range for the mixture. The IC roller data in conjunction with the Veda software will create an IC compaction curve for the mixture. The target IC-MV is the point when the increase in the IC-MV of the material between passes is less than 5 percent on the compaction curve. The IC compaction curve is defined as the relationship between the IC-MV and the roller passes. A compaction curve example is as follows:



Subsequent to the determination of the target IC-MV, compact an adjoining > 250 < 500 tons section using same roller settings and the number of estimated roller passes and allow the Department to verify the compaction with the same calibrated nondestructive nuclear gauge following the final roller pass. The Department will obtain cores at 10 locations (No cores for calibration are to be taken in the surface layer, use non-destructive density results only!!) uniformly spaced throughout the test section within the width of the single roller. Obtain GPS measurement of the core locations with a GPS rover. Use the Veda software to perform least square linear regression between the core data and IC-MV in order to correlate the production IC-MV values to the Department specified in-place air voids. A sample linear regression curve example is as follows.



C. Construction Requirements.

Use the IC roller on all lifts and types of asphalt within the limits of the project.

Ensure the optimal number of roller passes determined from the test sections has been applied to a minimum coverage of 80% of the individual IC Construction area. Ensure a minimum of 75% of the individual IC Construction area meets the target IC-MV values determined from the test sections.

Do not continue paving operations if IC Construction areas not meeting the IC criteria are produced until they have been investigated by the Department. Obtain the Engineer's approval to resume paving operations. Non-IC rollers are allowed to be used as the third roller on the project; one of the breakdown or the finish rollers is to be equipped with IC technology.

IC Construction areas are defined as subsections of the project being worked continuously by the Contractor. The magnitude of the IC Construction areas may vary with production but must be at least 750 tons per mixture for evaluation. Partial IC Construction areas of < 750 tons will be included in the previous area evaluation. IC Construction areas may extend over multiple days depending on the operations.

The IC Construction Operations Criteria does not affect the Department's acceptance processes for the materials or construction operations

5.0 MEASUREMENT. The Department will measure the total tons of asphalt mixtures compacted using the IC roller(s). Compaction is to be performed by a minimum of one (1) IC roller for a two (2) roller operation and a minimum of two (2) IC rollers when three (3) or more rollers are used for compaction. Material compacted by rollers not equipped with properly functioning IC equipment will not be accepted for payment of the bid item asphalt mixtures IC rolled. Use of

non-IC rollers can be accepted on small areas due to equipment malfunctions at the written approval of the Engineer. Paving operations should be suspended for equipment malfunctions that will extend over three days of operation.

Data is to be transferred to the cabinet in usable form no later than 30 minutes after collection. Data is to be transferred via a cloud based system.

6.0 PAYMENT. The Department will make payment for the completed and accepted quantities under the following:

- 1. Payment is full compensation for all work associated with providing IC equipped rollers, laptop computer, transmission of electronic data files, two copies of IC roller manufacturer software, and training.
- 2. Delays due to GPS satellite reception of signals to operate the IC equipment or IC roller breakdowns will not be considered justification for contract modifications or contract extensions.
- 3. Delays in data transfer will result in a reduction payment. Delays over 1 hour after collection are 75% pay, over 90 minutes are 50% pay, over 2 hours are 25% pay.

| <u>Code</u> | Pay Item | Pay Unit |
|-------------|------------------------------------|----------|
| 24781EC | Intelligent Compaction for Asphalt | Ton |

March 14, 2019

SPECIAL NOTE FOR PAVER MOUNTED TEMPERATURE PROFILES

This Special Note will apply when indicated on the plans or in the proposal. Section references herein are to the Department's Standard Specifications for Road and Bridge Construction current edition.

- **1.0 DESCRIPTION.** Provide a paver mounted infrared temperature equipment to continually monitor the temperature of the asphalt mat immediately behind all paver(s) during the placement operations for all mainline pavements (including ramps for Interstates and Parkways) within the project limits. Provide thermal profiles that include material temperature and measurement locations.
- **2.0 MATERIALS AND EQUIPMENT.** In addition to the equipment specified in Subsection 403.02 Utilize a thermal equipment supplier that can provide a qualified representative for on-site technical assistance during the initial setup, pre-construction verification, and data management and processing as needed during the Project to maintain equipment within specifications and requirements.

Provide operator settings, user manuals, required viewing/export software for analysis. Ensure the temperature equipment will meet the following:

- A. A device with one or more infrared sensors that is capable of measuring in at least 1 foot intervals across the paving width, with a minimum width of 12 feet, or extending to the recording limits of the equipment, whichever is greater. A **Maximum of two (2)** brackets are allowed in the influence area under the sensors. A temperature profile must be made on at least 1 foot intervals longitudinally down the road:
- B. Infrared sensor(s):
 - 1. Measuring from 32°F to 400°F with an accuracy of \pm 2.0% of the sensor reading.
- C. Ability to measure the following:
 - 1. The placement distance using a Global Positioning System (GPS) or a Distance Measuring Instrument (DMI) and a Global Positioning System (GPS).
 - 2. Stationing
- D. GPS: Accuracy \pm 4 feet in the X and Y Direction
- E. Latest version of software to collect, display, retain and analyze the mat temperature readings during placement. The software must have the ability to create and analyze:
 - 1. Full collected width of the thermal profiles,
 - 2. Paver speed and
 - 3. Paver stops and duration for the entire Project.
- F. Ability to export data automatically to a remote data server ("the cloud").

At the preconstruction meeting, provide the Cabinet with rights to allow for web access to the data file location. Access to the data is not to be hindered in any way. The Contractor will provide the Cabinet with any vendor specific software, user id, passwords, etc. needed to access the data through this service, cost of this access is incidental to the thermal profile bid item. The Cabinet is to have access to all data as it is being collected. If a third party is used for collecting and distributing the data the Cabinet is to have the same access rights and time as the Contractor.

This web-based software must also provide the Department with the ability to download the raw files and software and to convert them into the correct format.

- G. The thermal profile data files must provide the following data in a neat easy to read table format.
 - 1. Project information including Road Name and Number, PCN, Beginning and Ending MPs.
 - 2. IR Bar Manufacturer and Model number
 - 3. Number of Temperature Sensors (N)
 - 4. Spacing between sensors and height of sensors above the asphalt mat
 - 5. Total number of individual records taken each day (DATA BLOCK)
 - a. Date and Time reading taken
 - b. Latitude and Longitude
 - c. Distance paver has moved from last test location
 - d. Direction and speed of the paver
 - e. Surface temperature of each of the sensors

- **3.0 CONSTRUCTION.** Provide the Engineer with all required documentation at the pre-construction conference.
 - A. Install and operate equipment in accordance with the manufacturer's specifications.
 - B. Verify that the temperature sensors are within ± 2.0% using an independent temperature device on a material of known temperature. Collect and compare the GPS coordinates from the equipment with an independent measuring device.
 - 1. Ensure the independent survey grade GPS measurement device is calibrated to the correct coordinate system (using a control point), prior to using these coordinates to validate the equipment GPS.
 - 2. The comparison is considered acceptable if the coordinates are within 4 feet of each other in the X and Y direction.
 - C. Collect thermal profiles on all mainline pavements during the paving operation and transfer the data to the "cloud" network or if automatic data transmission is not available, transfer the data to the Engineer at the end of daily paving.
 - D. Contact the Department immediately when System Failure occurs. Daily Percent Coverage will be considered zero when the repairs are not completed within two (2) working days of System Failure. The start of this two (2) working day period begins the next working day after System Failure.
 - E. Evaluate thermal profile segments, every 150 feet, and summarize the segregation of temperature results. Results are to be labeled as Minimal 0°-25°F, Moderate 25.1°-50°F and Severe >50°. Severe readings over 3 consecutive segments or over 4 or more segments in a day warrant investigation on the cause of the differential temperature distribution.
- **4.0 MEASUREMENT.** The Department will measure the total area of the pavement lanes mapped by the infrared scanners. Full payment will be provided for all lanes with greater than 85% coverage. Partial payment will be made for all areas covered from 50% coverage to 85% coverage at the following rate Coverage area percentage X Total bid amount. And area with less than 50% coverage will not be measured for payment.
- **5.0 PAYMENT.** The Department will make payment for the completed and accepted quantities under the following:
 - 1. Payment is full compensation for all work associated with providing all required equipment, training, and documentation.
 - 2. Delays due to GPS satellite reception of signals or equipment breakdowns will not be considered justification for contract modifications or contract extensions.

CodePay ItemPay Unit24891ECPave Mount Infrared Temp EquipmentSquare Foot

March 14, 2019



KENTUCKY TRANSPORTATION CABINET Department of Highways DIVISION OF RIGHT OF WAY & UTILITIES

TC 62-226 Rev. 01/2016 Page 1 of 1

RIGHT OF WAY CERTIFICATION

| X Origina | | Re-Co | ertification | n | RIGHT OF WAY CERTIFICATION | | |
|--|--|----------|---------------|----------------------------|--|---------------------------|---|
| ITEN | N # | | TX X 3 | COUNTY | PROJE | CT # (STATE) | PROJECT # (FEDERAL) |
| 04-20000 | 000 Grayson FD | | | FD52 04 | 3 9001 107-112 | NHPP 0021 (052) | |
| PROJECT DESCRIPTION | | | | | | | |
| This will be an asphalt mill and fill project.From MP 107.75-111.25 | | | | | | | |
| X No Addi | X No Additional Right of Way Required | | | | | | |
| Construction w | Construction will be within the limits of the existing right of way. The right of way was acquired in accordance to FHWA regulations | | | | | | |
| under the Uniform Relocation Assistance and Real Property Acquisitions Policy Act of 1970, as amended. No additional right of way or | | | | | | | |
| relocation assis | relocation assistance were required for this project. | | | | | | |
| Conditio | n#1 (A | \dditio | nal Right (| of Way Required and | Cleared) | | |
| | - | | _ | ol of access rights wher | • • | • | |
| | | | | | | | may be some improvements |
| | | | | | | | physical possession and the |
| | | | | | | | paid or deposited with the |
| | | | | | · - | | ilable to displaced persons |
| Account to | | | | nce with the provisions | A STATE OF THE PARTY OF THE PAR | /A directive. | |
| | | | | of Way Required with | | | |
| | | | | | | | ne proper execution of the |
| | | | - | | • | - ' | has not been obtained, but |
| _ | | | | | | | physical possession and right |
| | | | | | · | • | court for most parcels. Just |
| | | | | be paid or deposited w | | D AWAKD OF CONSTRUCT | ion contract |
| | | | | of Way Required wit | | 1. | 1. 2011 |
| | | | | | • | - | rcels still have occupants. All |
| _ | | | - | nt housing made availa | | | * |
| | | | | | | _ | necessary right of way will not aid or deposited with the |
| | | | | | | | 35.309(c)(3) and 49 CFR |
| | | | | all acquisitions, relocati | · | | |
| | | | | rce account construction | | inco anter bio retting or | la prior to |
| Total Number of Pa | | | 0 | EXCEPTION (S) Parcel # | | ATED DATE OF POSSESSION | N WITH EXPLANATION |
| Number of Parcels | | | | | 4 | | |
| Signed Deed | | | 1 0 | | | | |
| Condemnation | | | 0 | | | | |
| Signed ROE | | | 0 | | | | S 1920 |
| Notes/ Commen | ts (Use A | dditiona | l Sheet if ne | ecessary) | | | |
| | | | | | | | |
| | | | | | | | |
| | | | | | | | |
| | | | | | | | |
| | LPA F | RW Pro | ject Mana | ger | | Right of Way Sup | ervisor |
| Printed Name | 2 12 | | | W-23 | Printed Name | Michael H.Pri | ce |
| Signature | | | | | Signature | 1.1.1 | 2020.02.19 14:18:39 |
| Date | | | | | Date | Michael Hr | -05'00' |
| | Rig | ht of W | ay Directo | or | , | FHWA | |
| Printed Name | | | | | Printed Name | | |
| Signature | | un ft | | 2020.02.19 13:47:24 | Signature | | |
| Date | | Jaco n. | | 06'00' | Date | | |

UTILITIES AND RAIL CERTIFICATION NOTE

GRAYSON COUNTY

NHPP 0021(052)

FD52 043 9001 107-112

WESTERN KENTUCKY PARKWAY (WK 9001)

ITEM #4-20000

GENERAL PROJECT NOTE ON UTILITY PROTECTION

Utility coordination efforts determined that no significant utility relocation work is required to complete the project. Any work pertaining to these utility facilities is defined in the bid package and is to be carried out as instructed by the Kentucky Transportation Cabinet. The contractor will be responsible for any coordination or adjustments that are discussed or quantified in the proposal.

NOTE: DO NOT DISTURB THE FOLLOWING UTILITIES LOCATED WITHIN THE PROJECT DISTURB LIMITS

There are overhead crossings near the following milepoints: 109.1, 109.2, 110.7, 110.8, 111.2, and 111.9.

The Contractor is fully responsible for protection of all utilities listed above

THE FOLLOWING COMPANIES ARE RELOCATING/ADJUSTING THEIR UTILITIES WITHIN THE PROJECT LIMITS AND WILL BE COMPLETE PRIOR TO CONSTRUCTION

N/A

THE FOLLOWING COMPANIES HAVE FACILITIES TO BE RELOCATED/ADJUSTED BY THE COMPANY OR THE COMPANY'S SUBCONTRACTOR AND IS TO BE COORDINATED WITH THE ROAD CONTRACT

N\A

THE FOLLOWING COMPANIES HAVE FACILITIES TO BE RELOCATED/ADJUSTED BY THE ROAD CONTRACTOR AS INCLUDED IN THIS CONTRACT

N/A

| THE FOLLOWING RAIL CO | OMPANIES HAVE FACILITIES IN CONJUNCTION | N WITH THIS PROJECT AS NOTED |
|-----------------------|---|------------------------------|
| ☑ No Rail Involved | ☐ Minimal Rail Involved (See Below) | ☐ Rail Involved (See Below) |

UTILITIES AND RAIL CERTIFICATION NOTE

GRAYSON COUNTY

NHPP 0021(052)

FD52 043 9001 107-112

WESTERN KENTUCKY PARKWAY (WK 9001)

ITEM #4-20000

UNDERGROUND FACILITY DAMAGE PROTECTION - BEFORE YOU DIG

The contractor shall make every effort to protect underground facilities from damage as prescribed in the Underground Facility Damage Protection Act of 1994, Kentucky Revised Statute KRS 367.4901 to 367.4917. It is the contractor's responsibility to determine and take steps necessary to be in compliance with federal and state damage prevention directives. The contractor is instructed to contact KY 811 for the location of existing underground utilities. Contact shall be made a minimum of two (2) and no more than ten (10) business days prior to excavation.

The contractor shall submit Excavation Locate Requests to the Kentucky Contact Center (KY 811) via web ticket entry. The submission of this request does not relieve the contractor from the responsibility of contacting non-member facility owners, whom are to be contacted through their individual Protection Notification Center. It may be necessary for the contractor to contact the County Court Clerk to determine what utility companies have facilities in the area. Non-compliance with these directives can result in the enforcement of penalties.

<u>SPECIAL CAUTION NOTE – PROTECTION OF UTILITIES</u>

The contractor will be responsible for contacting all utility facility owners on the subject project to coordinate his activities. The contractor will coordinate his activities to minimize and, where possible, avoid conflicts with utility facilities. Due to the nature of the work proposed, it is unlikely to conflict with the existing utilities beyond minor facility adjustments. Where conflicts with utility facilities are unavoidable, the contractor will coordinate any necessary relocation work with the facility owner and Resident Engineer. The Kentucky Transportation Cabinet maintains the right to remove or alter portions of this contract if a utility conflict occurs.

The utility facilities as noted in the previous section(s) have been determined using data garnered by varied means and with varying degrees of accuracy: from the facility owners, a result of S.U.E., field inspections, and/or reviews of record drawings. The facilities defined may not be inclusive of all utilities in the project scope and are not Level A quality, unless specified as such. It is the contractor's responsibility to verify all utilities and their respective locations before excavating.

Please Note: The information presented in this Utility Note is informational in nature and the information contained herein is not guaranteed.

UTILITIES AND RAIL CERTIFICATION NOTE

GRAYSON COUNTY
NHPP 0021(052)
FD52 043 9001 107-112
WESTERN KENTUCKY PARKWAY (WK 9001)
ITEM #4-20000

AREA UTILITIES CONTACT LIST

| Utility Company/Agency | Contact Name | Contact Information |
|---------------------------|------------------|---------------------|
| WINDSTREAM | STEVE JOHNSON | 859-357-6209 |
| GRAYSON CO WATER DISTRICT | KEVIN SHAW | 270-259-2917 |
| LEITCHFIELD UTILITIES | DWIGHT EMBRY | 270-259-1190 |
| WARREN RECC | TODD CASSIDY | 270-842-6541 |
| KENTUCKY UTILITIES | JOSH HAWKINS | 502-333-6654 |
| COMCAST | STEVE GADDIE | 270-401-1543 |
| CITY OF CLARKSON | BONNIE HENDERSON | 270-242-6997 |

GRAYSON COUNTY NHPP 0021 (052)

GUARDRAIL DELIVERY VERIFICATION SHEET

Contract ID: 201301 Page 97 of 141

| Contract Id: | | Contractor: | | | |
|---|-------------------------|-----------------------------|---|---|--|
| Section Engineer: | | _ District & County: _ | | | |
| DESCRIPTION | <u>UNIT</u> | QTY LEAVING PROJECT | QTY RECEIVED@BB YARD | | |
| GUARDRAIL (Includes End treatments & crash cushions) | LF | | | | |
| STEEL POSTS | EACH | | | | |
| STEEL BLOCKS | EACH | | | | |
| WOOD OFFSET BLOCKS | EACH | | | | |
| BACK UP PLATES | EACH | | | | |
| CRASH CUSHION | EACH | | | | |
| NUTS, BOLTS, WASHERS | BAG/BCKT | | | | |
| DAMAGED RAIL TO MAINT. FACILI | TY LF | | | | |
| DAMAGED POSTS TO MAINT. FACI | LITY EACH | | | | |
| | | | | | |
| * <u>Required Signatures before</u> | <u> Leaving Proje</u> | <u>ct Site</u> | | | |
| Printed Section Engineer's Ro | epresentative_ | | _ & Date | | |
| Signature Section Engineer's | Representativ | e | _& Date | | |
| Printed Contractor's Represe | entative | | _& Date | | |
| Signature Contractor's Repre | esentative | | _& Date | | |
| *Required Signatures after A | <u>Arrival at Baile</u> | y Bridge Yard (All material | on truck must be counted & the | | |
| quantity received column co | mpleted befor | <u>e signatures)</u> | | | |
| Printed Bailey Bridge Yard Re | epresentative_ | | & Date | | |
| Signature Bailey Bridge Yard | Representative | 2 | _& Date | | |
| Printed Contractor's Represe | entative | | _& Date | | |
| Signature Contractor's Repre | esentative | | _& Date | | |
| | ent will not be | made for guardrail removal | uantities shown in the Bailey Bridge until the guardrail verification sheets e Yard Representative. | S | |
| Completed Form Submitted to | Section Enginee | r Date: | Ву: | | |

PART II SPECIFICATIONS AND STANDARD DRAWINGS

SPECIFICATIONS REFERENCE

Any reference in the plans or proposal to previous editions of the *Standard Specifications* for Road and Bridge Construction and Standard Drawings are superseded by Standard Specifications for Road and Bridge Construction, Edition of 2019 and Standard Drawings, Edition of 2020.

SUPPLEMENTAL SPECIFICATIONS

The contractor shall use the Supplemental Specifications that are effective at the time of letting. The Supplemental Specifications can be found at the following link:

http://transportation.ky.gov/Construction/Pages/Kentucky-Standard-Specifications.aspx

1I

SPECIAL NOTE FOR PORTABLE CHANGEABLE MESSAGE SIGNS

This Special Note will apply when indicated on the plans or in the proposal.

1.0 DESCRIPTION. Furnish, install, operate, and maintain variable message signs at the locations shown on the plans or designated by the Engineer. Remove and retain possession of variable message signs when they are no longer needed on the project.

2.0 MATERIALS.

2.1 General. Use LED Variable Message Signs Class I, II, or III, as appropriate, from the Department's List of Approved Materials.

Unclassified signs may be submitted for approval by the Engineer. The Engineer may require a daytime and nighttime demonstration. The Engineer will make a final decision within 30 days after all required information is received.

2.2 Sign and Controls. All signs must:

- Provide 3-line messages with each line being 8 characters long and at least 18 inches tall. Each character comprises 35 pixels.
- Provide at least 40 preprogrammed messages available for use at any time.
 Provide for quick and easy change of the displayed message; editing of the message; and additions of new messages.
- 3) Provide a controller consisting of:
 - a) Keyboard or keypad.
 - b) Readout that mimics the actual sign display. (When LCD or LCD type readout is used, include backlighting and heating or otherwise arrange for viewing in cold temperatures.)
 - c) Non-volatile memory or suitable memory with battery backup for storing pre-programmed messages.
 - d) Logic circuitry to control the sequence of messages and flash rate.
- 4) Provide a serial interface that is capable of supporting complete remote control ability through land line and cellular telephone operation. Include communication software capable of immediately updating the message, providing complete sign status, and allowing message library queries and updates.
- 5) Allow a single person easily to raise the sign to a satisfactory height above the pavement during use, and lower the sign during travel.
- Be Highway Orange on all exterior surfaces of the trailer, supports, and controller cabinet.
- 7) Provide operation in ambient temperatures from -30 to + 120 degrees Fahrenheit during snow, rain and other inclement weather.
- 8) Provide the driver board as part of a module. All modules are interchangeable, and have plug and socket arrangements for disconnection and reconnection. Printed circuit boards associated with driver boards have a conformable coating to protect against moisture.
- Provide a sign case sealed against rain, snow, dust, insects, etc. The lens is UV stabilized clear plastic (polycarbonate, acrylic, or other approved material) angled to prevent glare.
- 10) Provide a flat black UV protected coating on the sign hardware, character PCB, and appropriate lens areas.
- 11) Provide a photocell control to provide automatic dimming.

1I

- 12) Allow an on-off flashing sequence at an adjustable rate.
- 13) Provide a sight to aim the message.
- 14) Provide a LED display color of approximately 590 nm amber.
- 15) Provide a controller that is password protected.
- 16) Provide a security device that prevents unauthorized individuals from accessing the controller.
- 17) Provide the following 3-line messages preprogrammed and available for use when the sign unit begins operation:

 $/KEEP/RIGHT/\Rightarrow\Rightarrow\Rightarrow/$ /MIN/SPEED/**MPH/ /ICY/BRIDGE/AHEAD/ /ONE /KEEP/LEFT/< LANE/BRIDGE/AHEAD/ /LOOSE/GRAVEL/AHEAD/ /ROUGH/ROAD/AHEAD/ /RD WORK/NEXT/**MILES/ /MERGING/TRAFFIC/AHEAD/ /TWO WAY/TRAFFIC/AHEAD/ /NEXT/***/MILES/ /PAINT/CREW/AHEAD/ /HEAVY/TRAFFIC/AHEAD/ /REDUCE/SPEED/**MPH/ /SPEED/LIMIT/**MPH/ /BRIDGE/WORK/***0 FT/ /BUMP/AHEAD/ /MAX/SPEED/**MPH/ /TWO/WAY/TRAFFIC/ /SURVEY/PARTY/AHEAD/

*Insert numerals as directed by the Engineer.

Add other messages during the project when required by the Engineer.

2.3 Power.

- Design solar panels to yield 10 percent or greater additional charge than sign consumption. Provide direct wiring for operation of the sign or arrow board from an external power source to provide energy backup for 21 days without sunlight and an on-board system charger with the ability to recharge completely discharged batteries in 24 hours.
- **3.0 CONSTRUCTION.** Furnish and operate the variable message signs as designated on the plans or by the Engineer. Ensure the bottom of the message panel is a minimum of 7 feet above the roadway in urban areas and 5 feet above in rural areas when operating. Use Class I, II, or III signs on roads with a speed limit less than 55 mph. Use Class I or II signs on roads with speed limits 55 mph or greater.

Maintain the sign in proper working order, including repair of any damage done by others, until completion of the project. When the sign becomes inoperative, immediately repair or replace the sign. Repetitive problems with the same unit will be cause for rejection and replacement.

Use only project related messages and messages directed by the Engineer, unnecessary messages lessen the impact of the sign. Ensure the message is displayed in either one or 2 phases with each phase having no more than 3 lines of text. When no message is needed, but it is necessary to know if the sign is operable, flash only a pixel.

When the sign is not needed, move it outside the clear zone or where the Engineer directs. Variable Message Signs are the property of the Contractor and shall be removed from the project when no longer needed. The Department will not assume ownership of these signs.

4.0 MEASUREMENT. The final quantity of Variable Message Sign will be

1I

the actual number of individual signs acceptably furnished and operated during the project. The Department will not measure signs replaced due to damage or rejection.

5.0 PAYMENT. The Department will pay for the Variable Message Signs at the unit price each. The Department will not pay for signs replaced due to damage or rejection. Payment is full compensation for furnishing all materials, labor, equipment, and service necessary to, operate, move, repair, and maintain or replace the variable message signs. The Department will make payment for the completed and accepted quantities under the following:

CodePay ItemPay Unit02671Portable Changeable Message SignEach

Effective June 15, 2012

SPECIAL NOTE FOR LONGITUDINAL PAVEMENT JOINT ADHESIVE

- 1. DESCRIPTION. This specification covers the requirements and practices for applying an asphalt adhesive material to the longitudinal joint of the surface course of an asphalt pavement. Apply the adhesive to the face of longitudinal joint between driving lanes for the first lane paved. Then, place and compact the adjacent lane against the treated face to produce a strong, durable, waterproof longitudinal joint.
- 2. MATERIALS, EQUIPMENT, AND PERSONNEL.
 - 2.1 Joint Adhesive. Provide material conforming to Subsection 2.1.1.
 - 2.1.1 Provide an adhesive conforming to the following requirements:

| Property | Specification | Test Procedure |
|------------------------------|---------------|----------------------|
| Viscosity, 400 ° F (Pa·s) | 4.0 - 10.0 | ASTM D 4402 |
| Cone Penetration, 77 ° F | 60 – 100 | ASTM D 5329 |
| Flow, 140 ° F (mm) | 5.0 max. | ASTM D 5329 |
| Resilience, 77 ° F (%) | 30 min. | ASTM D 5329 |
| Ductility, 77 ° F (cm) | 30.0 min. | ASTM D 113 |
| Ductility, 39 ° F (cm) | 30.0 min. | ASTM D 113 |
| Tensile Adhesion, 77 ° F (%) | 500 min. | ASTM D 5329, Type II |
| Softening Point, ° F | 171 min. | AASHTO T 53 |
| Asphalt Compatibility | Pass | ASTM D 5329 |

Ensure the temperature of the pavement joint adhesive is between 380 and 410 °F when the material is extruded in a 0.125-inch-thick band over the entire face of the longitudinal joint.

- 2.2. Equipment.
- 2.2.1 Melter Kettle. Provide an oil-jacketed, double-boiler, melter kettle equipped with any needed agitation and recirculating systems.
- 2.2.2 Applicator System. Provide a pressure-feed-wand applicator system with an applicator shoe attached.
- 2.3 Personnel. Ensure a technical representative from the manufacturer of the pavement joint adhesive is present during the initial construction activities and available upon the request of the Engineer.

3. CONSTRUCTION.

3.1 Surface Preparation. Prior to the application of the pavement joint adhesive, ensure the face of the longitudinal joint is thoroughly dry and free from dust or any other debris that would inhibit adhesion. Clean the joint face by the use of compressed air.

11N

Ensure this preparation process occurs shortly before application to prevent the return of debris on the joint face.

- 3.2 Pavement Joint Adhesive Application. Ensure the ambient temperature is a minimum of 40 °F during the application of the pavement joint adhesive. Prior to applying the adhesive, demonstrate competence in applying the adhesive according to this note to the satisfaction of the Engineer. Heat the adhesive in the melter kettle to the specified temperature range. Pump the adhesive from the melter kettle through the wand onto the vertical face of the cold joint. Apply the adhesive in a continuous band over the entire face of the longitudinal joint. Do not use excessive material in either thickness or location. Ensure the edge of the extruded adhesive material is flush with the surface of the pavement. Then, place and compact the adjacent lane against the joint face. Remove any excessive material extruded from the joint after compaction (a small line of material may remain).
- 3.3 Pavement Joint Adhesive Certification. Furnish the joint adhesive's certification to the Engineer stating the material conforms to all requirements herein prior to use.
- 3.4 Sampling and Testing. The Department will require a random sample of pavement joint adhesive from each manufacturer's lot of material. Extrude two 5 lb. samples of the heated material and forward the sample to the Division of Materials for testing. Reynolds oven bags, turkey size, placed inside small cardboard boxes or cement cylinder molds have been found suitable. Ensure the product temperature is 400°F or below at the time of sampling.
- 4. MEASUREMENT. The Department will measure the quantity of Pavement Joint Adhesive in linear feet. The Department will not measure for payment any extra materials, labor, methods, equipment, or construction techniques used to satisfy the requirements of this note. The Department will not measure for payment any trial applications of Pavement Joint Adhesive, the cleaning of the joint face, or furnishing and placing the adhesive. The Department will consider all such items incidental to the Pavement Joint Adhesive.
- 5. PAYMENT. The Department will pay for the Pavement Joint Adhesive at the Contract unit bid price and apply an adjustment for each manufacturer's lot of material based on the degree of compliance as defined in the following schedule. When a sample fails on two or more tests, the Department may add the deductions, but the total deduction will not exceed 100 percent.

11N

| Pavement Joint Adhesive Price Adjustment Schedule | | | | | | | |
|---|------------------|--------------|--------------|-----------|-----------|--------|--|
| Test | Specification | 100% Pay | 90% Pay | 80% Pay | 50% Pay | 0% Pay | |
| Joint A | Adhesive Referen | ced in Subse | ection 2.1.1 | | | | |
| Viscosity, 400 ° F (Pa•s) | | | 3.0-3.4 | 2.5-2.9 | 2.0-2.4 | ≤1.9 | |
| ASTM D 3236 | 4.0-10.0 | 3.5-10.5 | 10.6-11.0 | 11.1-11.5 | 11.6-12.0 | ≥ 12.1 | |
| Cone Penetration, 77 ° F | | | 54-56 | 51-53 | 48-50 | ≤ 47 | |
| ASTM D 5329 | 60-100 | 57-103 | 104-106 | 107-109 | 110-112 | ≥ 113 | |
| Flow, 140 ° F (mm) ASTM D 5329 | ≤ 5.0 | ≤ 5.5 | 5.6-6.0 | 6.1-6.5 | 6.6-7.0 | ≥ 7.1 | |
| Resilience, 77 ° F (%) ASTM D 5329 | ≥ 30 | ≥ 28 | 26-27 | 24-25 | 22-23 | ≤ 21 | |
| Tensile Adhesion, 77 ° F (%) ASTM D 5329 | ≥ 500 | ≥ 490 | 480-489 | 470-479 | 460-469 | ≤ 459 | |
| Softening Point, ° F AASHTO T 53 | ≥ 171 | ≥ 169 | 166-168 | 163-165 | 160-162 | ≤ 159 | |
| Ductility, 77 ° F (cm) ASTM D 113 | ≥ 30.0 | ≥ 29.0 | 28.0-28.9 | 27.0-27.9 | 26.0-26.9 | ≤ 25.9 | |
| Ductility, 39 ° F (cm) ASTM D 113 | ≥ 30.0 | ≥ 29.0 | 28.0-28.9 | 27.0-27.9 | 26.0-26.9 | ≤ 25.9 | |

CodePay ItemPay Unit20071ECJoint AdhesiveLinear Foot

May 7, 2014

PART III

EMPLOYMENT, WAGE AND RECORD REQUIREMENTS

FHWA-1273 -- Revised May 1, 2012

REQUIRED CONTRACT PROVISIONS FEDERAL-AID CONSTRUCTION CONTRACTS

- I. General
- II. Nondiscrimination
- III. Nonsegregated Facilities
- IV. Davis-Bacon and Related Act Provisions
- Contract Work Hours and Safety Standards Act Provisions
- VI. Subletting or Assigning the Contract
- VII. Safety: Accident Prevention
- VIII. False Statements Concerning Highway Projects
- IX. Implementation of Clean Air Act and Federal Water Pollution Control Act
- Compliance with Governmentwide Suspension and Debarment Requirements
- Certification Regarding Use of Contract Funds for Lobbying

ATTACHMENTS

A. Employment and Materials Preference for Appalachian Development Highway System or Appalachian Local Access Road Contracts (included in Appalachian contracts only)

I. GENERAL

1. Form FHWA-1273 must be physically incorporated in each construction contract funded under Title 23 (excluding emergency contracts solely intended for debris removal). The contractor (or subcontractor) must insert this form in each subcontract and further require its inclusion in all lower tier subcontracts (excluding purchase orders, rental agreements and other agreements for supplies or services).

The applicable requirements of Form FHWA-1273 are incorporated by reference for work done under any purchase order, rental agreement or agreement for other services. The prime contractor shall be responsible for compliance by any subcontractor, lower-tier subcontractor or service provider.

Form FHWA-1273 must be included in all Federal-aid designbuild contracts, in all subcontracts and in lower tier subcontracts (excluding subcontracts for design services, purchase orders, rental agreements and other agreements for supplies or services). The design-builder shall be responsible for compliance by any subcontractor, lower-tier subcontractor or service provider.

Contracting agencies may reference Form FHWA-1273 in bid proposal or request for proposal documents, however, the Form FHWA-1273 must be physically incorporated (not referenced) in all contracts, subcontracts and lower-tier subcontracts (excluding purchase orders, rental agreements and other agreements for supplies or services related to a construction contract).

2. Subject to the applicability criteria noted in the following sections, these contract provisions shall apply to all work performed on the contract by the contractor's own organization and with the assistance of workers under the contractor's immediate superintendence and to all work performed on the contract by piecework, station work, or by subcontract.

- 3. A breach of any of the stipulations contained in these Required Contract Provisions may be sufficient grounds for withholding of progress payments, withholding of final payment, termination of the contract, suspension / debarment or any other action determined to be appropriate by the contracting agency and FHWA.
- 4. Selection of Labor: During the performance of this contract, the contractor shall not use convict labor for any purpose within the limits of a construction project on a Federal-aid highway unless it is labor performed by convicts who are on parole, supervised release, or probation. The term Federal-aid highway does not include roadways functionally classified as local roads or rural minor collectors.

II. NONDISCRIMINATION

The provisions of this section related to 23 CFR Part 230 are applicable to all Federal-aid construction contracts and to all related construction subcontracts of \$10,000 or more. The provisions of 23 CFR Part 230 are not applicable to material supply, engineering, or architectural service contracts.

In addition, the contractor and all subcontractors must comply with the following policies: Executive Order 11246, 41 CFR 60, 29 CFR 1625-1627, Title 23 USC Section 140, the Rehabilitation Act of 1973, as amended (29 USC 794), Title VI of the Civil Rights Act of 1964, as amended, and related regulations including 49 CFR Parts 21, 26 and 27; and 23 CFR Parts 200, 230, and 633.

The contractor and all subcontractors must comply with: the requirements of the Equal Opportunity Clause in 41 CFR 60-1.4(b) and, for all construction contracts exceeding \$10,000, the Standard Federal Equal Employment Opportunity Construction Contract Specifications in 41 CFR 60-4.3.

Note: The U.S. Department of Labor has exclusive authority to determine compliance with Executive Order 11246 and the policies of the Secretary of Labor including 41 CFR 60, and 29 CFR 1625-1627. The contracting agency and the FHWA have the authority and the responsibility to ensure compliance with Title 23 USC Section 140, the Rehabilitation Act of 1973, as amended (29 USC 794), and Title VI of the Civil Rights Act of 1964, as amended, and related regulations including 49 CFR Parts 21, 26 and 27; and 23 CFR Parts 200, 230, and 633.

The following provision is adopted from 23 CFR 230, Appendix A, with appropriate revisions to conform to the U.S. Department of Labor (US DOL) and FHWA requirements.

1. Equal Employment Opportunity: Equal employment opportunity (EEO) requirements not to discriminate and to take affirmative action to assure equal opportunity as set forth under laws, executive orders, rules, regulations (28 CFR 35, 29 CFR 1630, 29 CFR 1625-1627, 41 CFR 60 and 49 CFR 27) and orders of the Secretary of Labor as modified by the provisions prescribed herein, and imposed pursuant to 23 U.S.C. 140 shall constitute the EEO and specific affirmative action standards for the contractor's project activities under

this contract. The provisions of the Americans with Disabilities Act of 1990 (42 U.S.C. 12101 et seq.) set forth under 28 CFR 35 and 29 CFR 1630 are incorporated by reference in this contract. In the execution of this contract, the contractor agrees to comply with the following minimum specific requirement activities of EEO:

- a. The contractor will work with the contracting agency and the Federal Government to ensure that it has made every good faith effort to provide equal opportunity with respect to all of its terms and conditions of employment and in their review of activities under the contract.
- b. The contractor will accept as its operating policy the following statement:

"It is the policy of this Company to assure that applicants are employed, and that employees are treated during employment, without regard to their race, religion, sex, color, national origin, age or disability. Such action shall include: employment, upgrading, demotion, or transfer; recruitment or recruitment advertising; layoff or termination; rates of pay or other forms of compensation; and selection for training, including apprenticeship, pre-apprenticeship, and/or on-the-job training."

- 2. **EEO Officer:** The contractor will designate and make known to the contracting officers an EEO Officer who will have the responsibility for and must be capable of effectively administering and promoting an active EEO program and who must be assigned adequate authority and responsibility to do so.
- 3. Dissemination of Policy: All members of the contractor's staff who are authorized to hire, supervise, promote, and discharge employees, or who recommend such action, or who are substantially involved in such action, will be made fully cognizant of, and will implement, the contractor's EEO policy and contractual responsibilities to provide EEO in each grade and classification of employment. To ensure that the above agreement will be met, the following actions will be taken as a minimum:
- a. Periodic meetings of supervisory and personnel office employees will be conducted before the start of work and then not less often than once every six months, at which time the contractor's EEO policy and its implementation will be reviewed and explained. The meetings will be conducted by the EEO Officer.
- b. All new supervisory or personnel office employees will be given a thorough indoctrination by the EEO Officer, covering all major aspects of the contractor's EEO obligations within thirty days following their reporting for duty with the contractor.
- c. All personnel who are engaged in direct recruitment for the project will be instructed by the EEO Officer in the contractor's procedures for locating and hiring minorities and women.
- d. Notices and posters setting forth the contractor's EEO policy will be placed in areas readily accessible to employees, applicants for employment and potential employees.
- e. The contractor's EEO policy and the procedures to implement such policy will be brought to the attention of employees by means of meetings, employee handbooks, or other appropriate means.

- **4. Recruitment:** When advertising for employees, the contractor will include in all advertisements for employees the notation: "An Equal Opportunity Employer." All such advertisements will be placed in publications having a large circulation among minorities and women in the area from which the project work force would normally be derived.
- a. The contractor will, unless precluded by a valid bargaining agreement, conduct systematic and direct recruitment through public and private employee referral sources likely to yield qualified minorities and women. To meet this requirement, the contractor will identify sources of potential minority group employees, and establish with such identified sources procedures whereby minority and women applicants may be referred to the contractor for employment consideration.
- b. In the event the contractor has a valid bargaining agreement providing for exclusive hiring hall referrals, the contractor is expected to observe the provisions of that agreement to the extent that the system meets the contractor's compliance with EEO contract provisions. Where implementation of such an agreement has the effect of discriminating against minorities or women, or obligates the contractor to do the same, such implementation violates Federal nondiscrimination provisions.
- c. The contractor will encourage its present employees to refer minorities and women as applicants for employment. Information and procedures with regard to referring such applicants will be discussed with employees.
- **5. Personnel Actions:** Wages, working conditions, and employee benefits shall be established and administered, and personnel actions of every type, including hiring, upgrading, promotion, transfer, demotion, layoff, and termination, shall be taken without regard to race, color, religion, sex, national origin, age or disability. The following procedures shall be followed:
- a. The contractor will conduct periodic inspections of project sites to insure that working conditions and employee facilities do not indicate discriminatory treatment of project site personnel.
- b. The contractor will periodically evaluate the spread of wages paid within each classification to determine any evidence of discriminatory wage practices.
- c. The contractor will periodically review selected personnel actions in depth to determine whether there is evidence of discrimination. Where evidence is found, the contractor will promptly take corrective action. If the review indicates that the discrimination may extend beyond the actions reviewed, such corrective action shall include all affected persons.
- d. The contractor will promptly investigate all complaints of alleged discrimination made to the contractor in connection with its obligations under this contract, will attempt to resolve such complaints, and will take appropriate corrective action within a reasonable time. If the investigation indicates that the discrimination may affect persons other than the complainant, such corrective action shall include such other persons. Upon completion of each investigation, the contractor will inform every complainant of all of their avenues of appeal.

6. Training and Promotion:

a. The contractor will assist in locating, qualifying, and increasing the skills of minorities and women who are

applicants for employment or current employees. Such efforts should be aimed at developing full journey level status employees in the type of trade or job classification involved.

- b. Consistent with the contractor's work force requirements and as permissible under Federal and State regulations, the contractor shall make full use of training programs, i.e., apprenticeship, and on-the-job training programs for the geographical area of contract performance. In the event a special provision for training is provided under this contract, this subparagraph will be superseded as indicated in the special provision. The contracting agency may reserve training positions for persons who receive welfare assistance in accordance with 23 U.S.C. 140(a).
- c. The contractor will advise employees and applicants for employment of available training programs and entrance requirements for each.
- d. The contractor will periodically review the training and promotion potential of employees who are minorities and women and will encourage eligible employees to apply for such training and promotion.
- 7. Unions: If the contractor relies in whole or in part upon unions as a source of employees, the contractor will use good faith efforts to obtain the cooperation of such unions to increase opportunities for minorities and women. Actions by the contractor, either directly or through a contractor's association acting as agent, will include the procedures set forth below:
- a. The contractor will use good faith efforts to develop, in cooperation with the unions, joint training programs aimed toward qualifying more minorities and women for membership in the unions and increasing the skills of minorities and women so that they may qualify for higher paying employment.
- b. The contractor will use good faith efforts to incorporate an EEO clause into each union agreement to the end that such union will be contractually bound to refer applicants without regard to their race, color, religion, sex, national origin, age or disability.
- c. The contractor is to obtain information as to the referral practices and policies of the labor union except that to the extent such information is within the exclusive possession of the labor union and such labor union refuses to furnish such information to the contractor, the contractor shall so certify to the contracting agency and shall set forth what efforts have been made to obtain such information.
- d. In the event the union is unable to provide the contractor with a reasonable flow of referrals within the time limit set forth in the collective bargaining agreement, the contractor will, through independent recruitment efforts, fill the employment vacancies without regard to race, color, religion, sex, national origin, age or disability; making full efforts to obtain qualified and/or qualifiable minorities and women. The failure of a union to provide sufficient referrals (even though it is obligated to provide exclusive referrals under the terms of a collective bargaining agreement) does not relieve the contractor from the requirements of this paragraph. In the event the union referral practice prevents the contractor from meeting the obligations pursuant to Executive Order 11246, as amended, and these special provisions, such contractor shall immediately notify the contracting agency.
- 8. Reasonable Accommodation for Applicants / Employees with Disabilities: The contractor must be familiar

with the requirements for and comply with the Americans with Disabilities Act and all rules and regulations established there under. Employers must provide reasonable accommodation in all employment activities unless to do so would cause an undue hardship.

- 9. Selection of Subcontractors, Procurement of Materials and Leasing of Equipment: The contractor shall not discriminate on the grounds of race, color, religion, sex, national origin, age or disability in the selection and retention of subcontractors, including procurement of materials and leases of equipment. The contractor shall take all necessary and reasonable steps to ensure nondiscrimination in the administration of this contract.
- The contractor shall notify all potential subcontractors and suppliers and lessors of their EEO obligations under this contract.
- b. The contractor will use good faith efforts to ensure subcontractor compliance with their EEO obligations.

10. Assurance Required by 49 CFR 26.13(b):

- a. The requirements of 49 CFR Part 26 and the State DOT's U.S. DOT-approved DBE program are incorporated by reference.
- b. The contractor or subcontractor shall not discriminate on the basis of race, color, national origin, or sex in the performance of this contract. The contractor shall carry out applicable requirements of 49 CFR Part 26 in the award and administration of DOT-assisted contracts. Failure by the contractor to carry out these requirements is a material breach of this contract, which may result in the termination of this contract or such other remedy as the contracting agency deems appropriate.
- 11. Records and Reports: The contractor shall keep such records as necessary to document compliance with the EEO requirements. Such records shall be retained for a period of three years following the date of the final payment to the contractor for all contract work and shall be available at reasonable times and places for inspection by authorized representatives of the contracting agency and the FHWA.
- a. The records kept by the contractor shall document the following:
- (1) The number and work hours of minority and nonminority group members and women employed in each work classification on the project;
 - (2) The progress and efforts being made in cooperation with unions, when applicable, to increase employment opportunities for minorities and women; and
 - (3) The progress and efforts being made in locating, hiring, training, qualifying, and upgrading minorities and women;
- b. The contractors and subcontractors will submit an annual report to the contracting agency each July for the duration of the project, indicating the number of minority, women, and non-minority group employees currently engaged in each work classification required by the contract work. This information is to be reported on Form FHWA-1391. The staffing data should represent the project work force on board in all or any part of the last payroll period preceding the end of July. If on-the-job training is being required by special provision, the contractor

will be required to collect and report training data. The employment data should reflect the work force on board during all or any part of the last payroll period preceding the end of July.

III. NONSEGREGATED FACILITIES

This provision is applicable to all Federal-aid construction contracts and to all related construction subcontracts of \$10,000 or more.

The contractor must ensure that facilities provided for employees are provided in such a manner that segregation on the basis of race, color, religion, sex, or national origin cannot result. The contractor may neither require such segregated use by written or oral policies nor tolerate such use by employee custom. The contractor's obligation extends further to ensure that its employees are not assigned to perform their services at any location, under the contractor's control, where the facilities are segregated. The term "facilities" includes waiting rooms, work areas, restaurants and other eating areas, time clocks, restrooms, washrooms, locker rooms, and other storage or dressing areas, parking lots, drinking fountains, recreation or entertainment areas, transportation, and housing provided for employees. The contractor shall provide separate or single-user restrooms and necessary dressing or sleeping areas to assure privacy between sexes.

IV. DAVIS-BACON AND RELATED ACT PROVISIONS

This section is applicable to all Federal-aid construction projects exceeding \$2,000 and to all related subcontracts and lower-tier subcontracts (regardless of subcontract size). The requirements apply to all projects located within the right-of-way of a roadway that is functionally classified as Federal-aid highway. This excludes roadways functionally classified as local roads or rural minor collectors, which are exempt. Contracting agencies may elect to apply these requirements to other projects.

The following provisions are from the U.S. Department of Labor regulations in 29 CFR 5.5 "Contract provisions and related matters" with minor revisions to conform to the FHWA-1273 format and FHWA program requirements.

1. Minimum wages

a. All laborers and mechanics employed or working upon the site of the work, will be paid unconditionally and not less often than once a week, and without subsequent deduction or rebate on any account (except such payroll deductions as are permitted by regulations issued by the Secretary of Labor under the Copeland Act (29 CFR part 3)), the full amount of wages and bona fide fringe benefits (or cash equivalents thereof) due at time of payment computed at rates not less than those contained in the wage determination of the Secretary of Labor which is attached hereto and made a part hereof, regardless of any contractual relationship which may be alleged to exist between the contractor and such laborers and mechanics.

Contributions made or costs reasonably anticipated for bona fide fringe benefits under section 1(b)(2) of the Davis-Bacon Act on behalf of laborers or mechanics are considered wages paid to such laborers or mechanics, subject to the provisions

of paragraph 1.d. of this section; also, regular contributions made or costs incurred for more than a weekly period (but not less often than quarterly) under plans, funds, or programs which cover the particular weekly period, are deemed to be constructively made or incurred during such weekly period. Such laborers and mechanics shall be paid the appropriate wage rate and fringe benefits on the wage determination for the classification of work actually performed, without regard to skill, except as provided in 29 CFR 5.5(a)(4). Laborers or mechanics performing work in more than one classification may be compensated at the rate specified for each classification for the time actually worked therein: Provided, That the employer's payroll records accurately set forth the time spent in each classification in which work is performed. The wage determination (including any additional classification and wage rates conformed under paragraph 1.b. of this section) and the Davis-Bacon poster (WH-1321) shall be posted at all times by the contractor and its subcontractors at the site of the work in a prominent and accessible place where it can be easily seen by the workers.

- b.(1) The contracting officer shall require that any class of laborers or mechanics, including helpers, which is not listed in the wage determination and which is to be employed under the contract shall be classified in conformance with the wage determination. The contracting officer shall approve an additional classification and wage rate and fringe benefits therefore only when the following criteria have been met:
 - (i) The work to be performed by the classification requested is not performed by a classification in the wage determination; and
 - (ii) The classification is utilized in the area by the construction industry; and
 - (iii) The proposed wage rate, including any bona fide fringe benefits, bears a reasonable relationship to the wage rates contained in the wage determination.
 - (2) If the contractor and the laborers and mechanics to be employed in the classification (if known), or their representatives, and the contracting officer agree on the classification and wage rate (including the amount designated for fringe benefits where appropriate), a report of the action taken shall be sent by the contracting officer to the Administrator of the Wage and Hour Division, Employment Standards Administration, U.S. Department of Labor, Washington, DC 20210. The Administrator, or an authorized representative, will approve, modify, or disapprove every additional classification action within 30 days of receipt and so advise the contracting officer or will notify the contracting officer within the 30-day period that additional time is necessary.
 - (3) In the event the contractor, the laborers or mechanics to be employed in the classification or their representatives, and the contracting officer do not agree on the proposed classification and wage rate (including the amount designated for fringe benefits, where appropriate), the contracting officer shall refer the questions, including the views of all interested parties and the recommendation of the contracting officer, to the Wage and Hour Administrator for determination. The Wage and Hour Administrator, or an authorized representative, will issue a determination within 30 days of receipt and so advise the contracting officer or

will notify the contracting officer within the 30-day period that additional time is necessary.

- (4) The wage rate (including fringe benefits where appropriate) determined pursuant to paragraphs 1.b.(2) or 1.b.(3) of this section, shall be paid to all workers performing work in the classification under this contract from the first day on which work is performed in the classification.
- c. Whenever the minimum wage rate prescribed in the contract for a class of laborers or mechanics includes a fringe benefit which is not expressed as an hourly rate, the contractor shall either pay the benefit as stated in the wage determination or shall pay another bona fide fringe benefit or an hourly cash equivalent thereof.
- d. If the contractor does not make payments to a trustee or other third person, the contractor may consider as part of the wages of any laborer or mechanic the amount of any costs reasonably anticipated in providing bona fide fringe benefits under a plan or program, Provided, That the Secretary of Labor has found, upon the written request of the contractor, that the applicable standards of the Davis-Bacon Act have been met. The Secretary of Labor may require the contractor to set aside in a separate account assets for the meeting of obligations under the plan or program.

2. Withholding

The contracting agency shall upon its own action or upon written request of an authorized representative of the Department of Labor, withhold or cause to be withheld from the contractor under this contract, or any other Federal contract with the same prime contractor, or any other federallyassisted contract subject to Davis-Bacon prevailing wage requirements, which is held by the same prime contractor, so much of the accrued payments or advances as may be considered necessary to pay laborers and mechanics, including apprentices, trainees, and helpers, employed by the contractor or any subcontractor the full amount of wages required by the contract. In the event of failure to pay any laborer or mechanic, including any apprentice, trainee, or helper, employed or working on the site of the work, all or part of the wages required by the contract, the contracting agency may, after written notice to the contractor, take such action as may be necessary to cause the suspension of any further payment, advance, or guarantee of funds until such violations have ceased.

3. Payrolls and basic records

a. Payrolls and basic records relating thereto shall be maintained by the contractor during the course of the work and preserved for a period of three years thereafter for all laborers and mechanics working at the site of the work. Such records shall contain the name, address, and social security number of each such worker, his or her correct classification, hourly rates of wages paid (including rates of contributions or costs anticipated for bona fide fringe benefits or cash equivalents thereof of the types described in section 1(b)(2)(B) of the Davis-Bacon Act), daily and weekly number of hours worked, deductions made and actual wages paid. Whenever the Secretary of Labor has found under 29 CFR 5.5(a)(1)(iv) that the wages of any laborer or mechanic include the amount of any costs reasonably anticipated in providing benefits under a plan or program described in section 1(b)(2)(B) of the Davis-

Bacon Act, the contractor shall maintain records which show that the commitment to provide such benefits is enforceable, that the plan or program is financially responsible, and that the plan or program has been communicated in writing to the laborers or mechanics affected, and records which show the costs anticipated or the actual cost incurred in providing such benefits. Contractors employing apprentices or trainees under approved programs shall maintain written evidence of the registration of apprenticeship programs and certification of trainee programs, the registration of the apprentices and trainees, and the ratios and wage rates prescribed in the applicable programs.

- b.(1) The contractor shall submit weekly for each week in which any contract work is performed a copy of all payrolls to the contracting agency. The payrolls submitted shall set out accurately and completely all of the information required to be maintained under 29 CFR 5.5(a)(3)(i), except that full social security numbers and home addresses shall not be included on weekly transmittals. Instead the payrolls shall only need to include an individually identifying number for each employee (e.g., the last four digits of the employee's social security number). The required weekly payroll information may be submitted in any form desired. Optional Form WH-347 is available for this purpose from the Wage and Hour Division Web site at http://www.dol.gov/esa/whd/forms/wh347instr.htm or its successor site. The prime contractor is responsible for the submission of copies of payrolls by all subcontractors. Contractors and subcontractors shall maintain the full social security number and current address of each covered worker, and shall provide them upon request to the contracting agency for transmission to the State DOT, the FHWA or the Wage and Hour Division of the Department of Labor for purposes of an investigation or audit of compliance with prevailing wage requirements. It is not a violation of this section for a prime contractor to require a subcontractor to provide addresses and social security numbers to the prime contractor for its own records, without weekly submission to the contracting agency...
- (2) Each payroll submitted shall be accompanied by a "Statement of Compliance," signed by the contractor or subcontractor or his or her agent who pays or supervises the payment of the persons employed under the contract and shall certify the following:
 - (i) That the payroll for the payroll period contains the information required to be provided under §5.5 (a)(3)(ii) of Regulations, 29 CFR part 5, the appropriate information is being maintained under §5.5 (a)(3)(i) of Regulations, 29 CFR part 5, and that such information is correct and complete;
 - (ii) That each laborer or mechanic (including each helper, apprentice, and trainee) employed on the contract during the payroll period has been paid the full weekly wages earned, without rebate, either directly or indirectly, and that no deductions have been made either directly or indirectly from the full wages earned, other than permissible deductions as set forth in Regulations, 29 CFR part 3;
 - (iii) That each laborer or mechanic has been paid not less than the applicable wage rates and fringe benefits or cash equivalents for the classification of work performed, as specified in the applicable wage determination incorporated into the contract.

- (3) The weekly submission of a properly executed certification set forth on the reverse side of Optional Form WH–347 shall satisfy the requirement for submission of the "Statement of Compliance" required by paragraph 3.b.(2) of this section.
- (4) The falsification of any of the above certifications may subject the contractor or subcontractor to civil or criminal prosecution under section 1001 of title 18 and section 231 of title 31 of the United States Code.
- c. The contractor or subcontractor shall make the records required under paragraph 3.a. of this section available for inspection, copying, or transcription by authorized representatives of the contracting agency, the State DOT, the FHWA, or the Department of Labor, and shall permit such representatives to interview employees during working hours on the job. If the contractor or subcontractor fails to submit the required records or to make them available, the FHWA may, after written notice to the contractor, the contracting agency or the State DOT, take such action as may be necessary to cause the suspension of any further payment, advance, or guarantee of funds. Furthermore, failure to submit the required records upon request or to make such records available may be grounds for debarment action pursuant to 29 CFR 5.12.

4. Apprentices and trainees

a. Apprentices (programs of the USDOL).

Apprentices will be permitted to work at less than the predetermined rate for the work they performed when they are employed pursuant to and individually registered in a bona fide apprenticeship program registered with the U.S. Department of Labor, Employment and Training Administration, Office of Apprenticeship Training, Employer and Labor Services, or with a State Apprenticeship Agency recognized by the Office, or if a person is employed in his or her first 90 days of probationary employment as an apprentice in such an apprenticeship program, who is not individually registered in the program, but who has been certified by the Office of Apprenticeship Training, Employer and Labor Services or a State Apprenticeship Agency (where appropriate) to be eligible for probationary employment as an apprentice.

The allowable ratio of apprentices to journeymen on the job site in any craft classification shall not be greater than the ratio permitted to the contractor as to the entire work force under the registered program. Any worker listed on a payroll at an apprentice wage rate, who is not registered or otherwise employed as stated above, shall be paid not less than the applicable wage rate on the wage determination for the classification of work actually performed. In addition, any apprentice performing work on the job site in excess of the ratio permitted under the registered program shall be paid not less than the applicable wage rate on the wage determination for the work actually performed. Where a contractor is performing construction on a project in a locality other than that in which its program is registered, the ratios and wage rates (expressed in percentages of the journeyman's hourly rate) specified in the contractor's or subcontractor's registered program shall be observed.

Every apprentice must be paid at not less than the rate specified in the registered program for the apprentice's level of progress, expressed as a percentage of the journeymen hourly rate specified in the applicable wage determination. Apprentices shall be paid fringe benefits in accordance with the provisions of the apprenticeship program. If the apprenticeship program does not specify fringe benefits, apprentices must be paid the full amount of fringe benefits listed on the wage determination for the applicable classification. If the Administrator determines that a different practice prevails for the applicable apprentice classification, fringes shall be paid in accordance with that determination.

In the event the Office of Apprenticeship Training, Employer and Labor Services, or a State Apprenticeship Agency recognized by the Office, withdraws approval of an apprenticeship program, the contractor will no longer be permitted to utilize apprentices at less than the applicable predetermined rate for the work performed until an acceptable program is approved.

b. Trainees (programs of the USDOL).

Except as provided in 29 CFR 5.16, trainees will not be permitted to work at less than the predetermined rate for the work performed unless they are employed pursuant to and individually registered in a program which has received prior approval, evidenced by formal certification by the U.S. Department of Labor, Employment and Training Administration.

The ratio of trainees to journeymen on the job site shall not be greater than permitted under the plan approved by the Employment and Training Administration.

Every trainee must be paid at not less than the rate specified in the approved program for the trainee's level of progress, expressed as a percentage of the journeyman hourly rate specified in the applicable wage determination. Trainees shall be paid fringe benefits in accordance with the provisions of the trainee program. If the trainee program does not mention fringe benefits, trainees shall be paid the full amount of fringe benefits listed on the wage determination unless the Administrator of the Wage and Hour Division determines that there is an apprenticeship program associated with the corresponding journeyman wage rate on the wage determination which provides for less than full fringe benefits for apprentices. Any employee listed on the payroll at a trainee rate who is not registered and participating in a training plan approved by the Employment and Training Administration shall be paid not less than the applicable wage rate on the wage determination for the classification of work actually performed. In addition, any trainee performing work on the job site in excess of the ratio permitted under the registered program shall be paid not less than the applicable wage rate on the wage determination for the work actually performed.

In the event the Employment and Training Administration withdraws approval of a training program, the contractor will no longer be permitted to utilize trainees at less than the applicable predetermined rate for the work performed until an acceptable program is approved.

c. Equal employment opportunity. The utilization of apprentices, trainees and journeymen under this part shall be in conformity with the equal employment opportunity requirements of Executive Order 11246, as amended, and 29 CFR part 30.

d. Apprentices and Trainees (programs of the U.S. DOT).

Apprentices and trainees working under apprenticeship and skill training programs which have been certified by the Secretary of Transportation as promoting EEO in connection with Federal-aid highway construction programs are not subject to the requirements of paragraph 4 of this Section IV. The straight time hourly wage rates for apprentices and trainees under such programs will be established by the particular programs. The ratio of apprentices and trainees to journeymen shall not be greater than permitted by the terms of the particular program.

- **5. Compliance with Copeland Act requirements.** The contractor shall comply with the requirements of 29 CFR part 3, which are incorporated by reference in this contract.
- **6. Subcontracts.** The contractor or subcontractor shall insert Form FHWA-1273 in any subcontracts and also require the subcontractors to include Form FHWA-1273 in any lower tier subcontracts. The prime contractor shall be responsible for the compliance by any subcontractor or lower tier subcontractor with all the contract clauses in 29 CFR 5.5.
- **7. Contract termination: debarment.** A breach of the contract clauses in 29 CFR 5.5 may be grounds for termination of the contract, and for debarment as a contractor and a subcontractor as provided in 29 CFR 5.12.
- 8. Compliance with Davis-Bacon and Related Act requirements. All rulings and interpretations of the Davis-Bacon and Related Acts contained in 29 CFR parts 1, 3, and 5 are herein incorporated by reference in this contract.
- 9. Disputes concerning labor standards. Disputes arising out of the labor standards provisions of this contract shall not be subject to the general disputes clause of this contract. Such disputes shall be resolved in accordance with the procedures of the Department of Labor set forth in 29 CFR parts 5, 6, and 7. Disputes within the meaning of this clause include disputes between the contractor (or any of its subcontractors) and the contracting agency, the U.S. Department of Labor, or the employees or their representatives.

10. Certification of eligibility.

- a. By entering into this contract, the contractor certifies that neither it (nor he or she) nor any person or firm who has an interest in the contractor's firm is a person or firm ineligible to be awarded Government contracts by virtue of section 3(a) of the Davis-Bacon Act or 29 CFR 5.12(a)(1).
- b. No part of this contract shall be subcontracted to any person or firm ineligible for award of a Government contract by virtue of section 3(a) of the Davis-Bacon Act or 29 CFR 5.12(a)(1).
- c. The penalty for making false statements is prescribed in the U.S. Criminal Code, 18 U.S.C. 1001.

V. CONTRACT WORK HOURS AND SAFETY STANDARDS ACT

The following clauses apply to any Federal-aid construction contract in an amount in excess of \$100,000 and subject to the overtime provisions of the Contract Work Hours and Safety Standards Act. These clauses shall be inserted in addition to the clauses required by 29 CFR 5.5(a) or 29 CFR 4.6. As used in this paragraph, the terms laborers and mechanics include watchmen and guards.

- 1. Overtime requirements. No contractor or subcontractor contracting for any part of the contract work which may require or involve the employment of laborers or mechanics shall require or permit any such laborer or mechanic in any workweek in which he or she is employed on such work to work in excess of forty hours in such workweek unless such laborer or mechanic receives compensation at a rate not less than one and one-half times the basic rate of pay for all hours worked in excess of forty hours in such workweek.
- 2. Violation; liability for unpaid wages; liquidated damages. In the event of any violation of the clause set forth in paragraph (1.) of this section, the contractor and any subcontractor responsible therefor shall be liable for the unpaid wages. In addition, such contractor and subcontractor shall be liable to the United States (in the case of work done under contract for the District of Columbia or a territory, to such District or to such territory), for liquidated damages. Such liquidated damages shall be computed with respect to each individual laborer or mechanic, including watchmen and guards, employed in violation of the clause set forth in paragraph (1.) of this section, in the sum of \$10 for each calendar day on which such individual was required or permitted to work in excess of the standard workweek of forty hours without payment of the overtime wages required by the clause set forth in paragraph (1.) of this section.
- 3. Withholding for unpaid wages and liquidated damages. The FHWA or the contacting agency shall upon its own action or upon written request of an authorized representative of the Department of Labor withhold or cause to be withheld, from any moneys payable on account of work performed by the contractor or subcontractor under any such contract or any other Federal contract with the same prime contractor, or any other federally-assisted contract subject to the Contract Work Hours and Safety Standards Act, which is held by the same prime contractor, such sums as may be determined to be necessary to satisfy any liabilities of such contractor or subcontractor for unpaid wages and liquidated damages as provided in the clause set forth in paragraph (2.) of this section.
- **4. Subcontracts.** The contractor or subcontractor shall insert in any subcontracts the clauses set forth in paragraph (1.) through (4.) of this section and also a clause requiring the subcontractors to include these clauses in any lower tier subcontracts. The prime contractor shall be responsible for compliance by any subcontractor or lower tier subcontractor with the clauses set forth in paragraphs (1.) through (4.) of this section.

VI. SUBLETTING OR ASSIGNING THE CONTRACT

This provision is applicable to all Federal-aid construction contracts on the National Highway System.

- 1. The contractor shall perform with its own organization contract work amounting to not less than 30 percent (or a greater percentage if specified elsewhere in the contract) of the total original contract price, excluding any specialty items designated by the contracting agency. Specialty items may be performed by subcontract and the amount of any such specialty items performed may be deducted from the total original contract price before computing the amount of work required to be performed by the contractor's own organization (23 CFR 635.116).
- a. The term "perform work with its own organization" refers to workers employed or leased by the prime contractor, and equipment owned or rented by the prime contractor, with or without operators. Such term does not include employees or equipment of a subcontractor or lower tier subcontractor, agents of the prime contractor, or any other assignees. The term may include payments for the costs of hiring leased employees from an employee leasing firm meeting all relevant Federal and State regulatory requirements. Leased employees may only be included in this term if the prime contractor meets all of the following conditions:
- the prime contractor maintains control over the supervision of the day-to-day activities of the leased employees;
- (2) the prime contractor remains responsible for the quality of the work of the leased employees;
- (3) the prime contractor retains all power to accept or exclude individual employees from work on the project; and
- (4) the prime contractor remains ultimately responsible for the payment of predetermined minimum wages, the submission of payrolls, statements of compliance and all other Federal regulatory requirements.
- b. "Specialty Items" shall be construed to be limited to work that requires highly specialized knowledge, abilities, or equipment not ordinarily available in the type of contracting organizations qualified and expected to bid or propose on the contract as a whole and in general are to be limited to minor components of the overall contract.
- 2. The contract amount upon which the requirements set forth in paragraph (1) of Section VI is computed includes the cost of material and manufactured products which are to be purchased or produced by the contractor under the contract provisions.
- 3. The contractor shall furnish (a) a competent superintendent or supervisor who is employed by the firm, has full authority to direct performance of the work in accordance with the contract requirements, and is in charge of all construction operations (regardless of who performs the work) and (b) such other of its own organizational resources (supervision, management, and engineering services) as the contracting officer determines is necessary to assure the performance of the contract.
- 4. No portion of the contract shall be sublet, assigned or otherwise disposed of except with the written consent of the contracting officer, or authorized representative, and such consent when given shall not be construed to relieve the contractor of any responsibility for the fulfillment of the contract. Written consent will be given only after the contracting agency has assured that each subcontract is

evidenced in writing and that it contains all pertinent provisions and requirements of the prime contract.

5. The 30% self-performance requirement of paragraph (1) is not applicable to design-build contracts; however, contracting agencies may establish their own self-performance requirements.

VII. SAFETY: ACCIDENT PREVENTION

- This provision is applicable to all Federal-aid construction contracts and to all related subcontracts.
- 1. In the performance of this contract the contractor shall comply with all applicable Federal, State, and local laws governing safety, health, and sanitation (23 CFR 635). The contractor shall provide all safeguards, safety devices and protective equipment and take any other needed actions as it determines, or as the contracting officer may determine, to be reasonably necessary to protect the life and health of employees on the job and the safety of the public and to protect property in connection with the performance of the work covered by the contract.
- 2. It is a condition of this contract, and shall be made a condition of each subcontract, which the contractor enters into pursuant to this contract, that the contractor and any subcontractor shall not permit any employee, in performance of the contract, to work in surroundings or under conditions which are unsanitary, hazardous or dangerous to his/her health or safety, as determined under construction safety and health standards (29 CFR 1926) promulgated by the Secretary of Labor, in accordance with Section 107 of the Contract Work Hours and Safety Standards Act (40 U.S.C. 3704).
- 3. Pursuant to 29 CFR 1926.3, it is a condition of this contract that the Secretary of Labor or authorized representative thereof, shall have right of entry to any site of contract performance to inspect or investigate the matter of compliance with the construction safety and health standards and to carry out the duties of the Secretary under Section 107 of the Contract Work Hours and Safety Standards Act (40 U.S.C.3704).

VIII. FALSE STATEMENTS CONCERNING HIGHWAY PROJECTS

T h i s p r o v i s i o n i s applicable to all Federal-aid construction contracts and to all related subcontracts.

In order to assure high quality and durable construction in conformity with approved plans and specifications and a high degree of reliability on statements and representations made by engineers, contractors, suppliers, and workers on Federal-aid highway projects, it is essential that all persons concerned with the project perform their functions as carefully, thoroughly, and honestly as possible. Willful falsification, distortion, or misrepresentation with respect to any facts related to the project is a violation of Federal law. To prevent any misunderstanding regarding the seriousness of these and similar acts, Form FHWA-1022 shall be posted on each Federal-aid highway project (23 CFR 635) in one or more places where it is readily available to all persons concerned with the project:

18 U.S.C. 1020 reads as follows:

"Whoever, being an officer, agent, or employee of the United States, or of any State or Territory, or whoever, whether a person, association, firm, or corporation, knowingly makes any false statement, false representation, or false report as to the character, quality, quantity, or cost of the material used or to be used, or the quantity or quality of the work performed or to be performed, or the cost thereof in connection with the submission of plans, maps, specifications, contracts, or costs of construction on any highway or related project submitted for approval to the Secretary of Transportation; or

Whoever knowingly makes any false statement, false representation, false report or false claim with respect to the character, quality, quantity, or cost of any work performed or to be performed, or materials furnished or to be furnished, in connection with the construction of any highway or related project approved by the Secretary of Transportation; or

Whoever knowingly makes any false statement or false representation as to material fact in any statement, certificate, or report submitted pursuant to provisions of the Federal-aid Roads Act approved July 1, 1916, (39 Stat. 355), as amended and supplemented;

Shall be fined under this title or imprisoned not more than 5 years or both."

IX. IMPLEMENTATION OF CLEAN AIR ACT AND FEDERAL WATER POLLUTION CONTROL ACT

This provision is applicable to all Federal-aid construction contracts and to all related subcontracts.

By submission of this bid/proposal or the execution of this contract, or subcontract, as appropriate, the bidder, proposer, Federal-aid construction contractor, or subcontractor, as appropriate, will be deemed to have stipulated as follows:

- 1. That any person who is or will be utilized in the performance of this contract is not prohibited from receiving an award due to a violation of Section 508 of the Clean Water Act or Section 306 of the Clean Air Act.
- 2. That the contractor agrees to include or cause to be included the requirements of paragraph (1) of this Section X in every subcontract, and further agrees to take such action as the contracting agency may direct as a means of enforcing such requirements.

X. CERTIFICATION REGARDING DEBARMENT, SUSPENSION, INELIGIBILITY AND VOLUNTARY EXCLUSION

This provision is applicable to all Federal-aid construction contracts, design-build contracts, subcontracts, lower-tier subcontracts, purchase orders, lease agreements, consultant contracts or any other covered transaction requiring FHWA approval or that is estimated to cost \$25,000 or more – as defined in 2 CFR Parts 180 and 1200.

1. Instructions for Certification - First Tier Participants:

- a. By signing and submitting this proposal, the prospective first tier participant is providing the certification set out below.
- b. The inability of a person to provide the certification set out below will not necessarily result in denial of participation in this

covered transaction. The prospective first tier participant shall submit an explanation of why it cannot provide the certification set out below. The certification or explanation will be considered in connection with the department or agency's determination whether to enter into this transaction. However, failure of the prospective first tier participant to furnish a certification or an explanation shall disqualify such a person from participation in this transaction.

- c. The certification in this clause is a material representation of fact upon which reliance was placed when the contracting agency determined to enter into this transaction. If it is later determined that the prospective participant knowingly rendered an erroneous certification, in addition to other remedies available to the Federal Government, the contracting agency may terminate this transaction for cause of default.
- d. The prospective first tier participant shall provide immediate written notice to the contracting agency to whom this proposal is submitted if any time the prospective first tier participant learns that its certification was erroneous when submitted or has become erroneous by reason of changed circumstances.
- e. The terms "covered transaction," "debarred,"
 "suspended," "ineligible," "participant," "person," "principal,"
 and "voluntarily excluded," as used in this clause, are defined
 in 2 CFR Parts 180 and 1200. "First Tier Covered
 Transactions" refers to any covered transaction between a
 grantee or subgrantee of Federal funds and a participant (such
 as the prime or general contract). "Lower Tier Covered
 Transactions" refers to any covered transaction under a First
 Tier Covered Transaction (such as subcontracts). "First Tier
 Participant" refers to the participant who has entered into a
 covered transaction with a grantee or subgrantee of Federal
 funds (such as the prime or general contractor). "Lower Tier
 Participant" refers any participant who has entered into a
 covered transaction with a First Tier Participant or other Lower
 Tier Participants (such as subcontractors and suppliers).
- f. The prospective first tier participant agrees by submitting this proposal that, should the proposed covered transaction be entered into, it shall not knowingly enter into any lower tier covered transaction with a person who is debarred, suspended, declared ineligible, or voluntarily excluded from participation in this covered transaction, unless authorized by the department or agency entering into this transaction.
- g. The prospective first tier participant further agrees by submitting this proposal that it will include the clause titled "Certification Regarding Debarment, Suspension, Ineligibility and Voluntary Exclusion-Lower Tier Covered Transactions," provided by the department or contracting agency, entering into this covered transaction, without modification, in all lower tier covered transactions and in all solicitations for lower tier covered transactions exceeding the \$25,000 threshold.
- h. A participant in a covered transaction may rely upon a certification of a prospective participant in a lower tier covered transaction that is not debarred, suspended, ineligible, or voluntarily excluded from the covered transaction, unless it knows that the certification is erroneous. A participant is responsible for ensuring that its principals are not suspended, debarred, or otherwise ineligible to participate in covered transactions. To verify the eligibility of its principals, as well as the eligibility of any lower tier prospective participants, each participant may, but is not required to, check the Excluded Parties List System website (https://www.epls.gov/), which is compiled by the General Services Administration.

- i. Nothing contained in the foregoing shall be construed to require the establishment of a system of records in order to render in good faith the certification required by this clause. The knowledge and information of the prospective participant is not required to exceed that which is normally possessed by a prudent person in the ordinary course of business dealings.
- j. Except for transactions authorized under paragraph (f) of these instructions, if a participant in a covered transaction knowingly enters into a lower tier covered transaction with a person who is suspended, debarred, ineligible, or voluntarily excluded from participation in this transaction, in addition to other remedies available to the Federal Government, the department or agency may terminate this transaction for cause or default.

* * * * *

2. Certification Regarding Debarment, Suspension, Ineligibility and Voluntary Exclusion – First Tier Participants:

- a. The prospective first tier participant certifies to the best of its knowledge and belief, that it and its principals:
- Are not presently debarred, suspended, proposed for debarment, declared ineligible, or voluntarily excluded from participating in covered transactions by any Federal department or agency;
- (2) Have not within a three-year period preceding this proposal been convicted of or had a civil judgment rendered against them for commission of fraud or a criminal offense in connection with obtaining, attempting to obtain, or performing a public (Federal, State or local) transaction or contract under a public transaction; violation of Federal or State antitrust statutes or commission of embezzlement, theft, forgery, bribery, falsification or destruction of records, making false statements, or receiving stolen property;
- (3) Are not presently indicted for or otherwise criminally or civilly charged by a governmental entity (Federal, State or local) with commission of any of the offenses enumerated in paragraph (a)(2) of this certification; and
- (4) Have not within a three-year period preceding this application/proposal had one or more public transactions (Federal, State or local) terminated for cause or default.
- b. Where the prospective participant is unable to certify to any of the statements in this certification, such prospective participant shall attach an explanation to this proposal.

2. Instructions for Certification - Lower Tier Participants:

(Applicable to all subcontracts, purchase orders and other lower tier transactions requiring prior FHWA approval or estimated to cost \$25,000 or more - 2 CFR Parts 180 and 1200)

- a. By signing and submitting this proposal, the prospective lower tier is providing the certification set out below.
- b. The certification in this clause is a material representation of fact upon which reliance was placed when this transaction was entered into. If it is later determined that the prospective lower tier participant knowingly rendered an erroneous certification, in addition to other remedies available to the Federal Government, the department, or agency with which

this transaction originated may pursue available remedies, including suspension and/or debarment.

- c. The prospective lower tier participant shall provide immediate written notice to the person to which this proposal is submitted if at any time the prospective lower tier participant learns that its certification was erroneous by reason of changed circumstances.
- d. The terms "covered transaction," "debarred,"
 "suspended," "ineligible," "participant," "person," "principal,"
 and "voluntarily excluded," as used in this clause, are defined
 in 2 CFR Parts 180 and 1200. You may contact the person to
 which this proposal is submitted for assistance in obtaining a
 copy of those regulations. "First Tier Covered Transactions"
 refers to any covered transaction between a grantee or
 subgrantee of Federal funds and a participant (such as the
 prime or general contract). "Lower Tier Covered Transactions"
 refers to any covered transaction under a First Tier Covered
 Transaction (such as subcontracts). "First Tier Participant"
 refers to the participant who has entered into a covered
 transaction with a grantee or subgrantee of Federal funds
 (such as the prime or general contractor). "Lower Tier
 Participant" refers any participant who has entered into a
 covered transaction with a First Tier Participant or other Lower
 Tier Participants (such as subcontractors and suppliers).
- e. The prospective lower tier participant agrees by submitting this proposal that, should the proposed covered transaction be entered into, it shall not knowingly enter into any lower tier covered transaction with a person who is debarred, suspended, declared ineligible, or voluntarily excluded from participation in this covered transaction, unless authorized by the department or agency with which this transaction originated.
- f. The prospective lower tier participant further agrees by submitting this proposal that it will include this clause titled "Certification Regarding Debarment, Suspension, Ineligibility and Voluntary Exclusion-Lower Tier Covered Transaction," without modification, in all lower tier covered transactions and in all solicitations for lower tier covered transactions exceeding the \$25,000 threshold.
- g. A participant in a covered transaction may rely upon a certification of a prospective participant in a lower tier covered transaction that is not debarred, suspended, ineligible, or voluntarily excluded from the covered transaction, unless it knows that the certification is erroneous. A participant is responsible for ensuring that its principals are not suspended, debarred, or otherwise ineligible to participate in covered transactions. To verify the eligibility of its principals, as well as the eligibility of any lower tier prospective participants, each participant may, but is not required to, check the Excluded Parties List System website (https://www.epls.gov/), which is compiled by the General Services Administration.
- h. Nothing contained in the foregoing shall be construed to require establishment of a system of records in order to render in good faith the certification required by this clause. The knowledge and information of participant is not required to exceed that which is normally possessed by a prudent person in the ordinary course of business dealings.
- i. Except for transactions authorized under paragraph e of these instructions, if a participant in a covered transaction knowingly enters into a lower tier covered transaction with a person who is suspended, debarred, ineligible, or voluntarily excluded from participation in this transaction, in addition to other remedies available to the Federal Government, the

department or agency with which this transaction originated may pursue available remedies, including suspension and/or debarment.

* * * * *

Certification Regarding Debarment, Suspension, Ineligibility and Voluntary Exclusion--Lower Tier Participants:

- 1. The prospective lower tier participant certifies, by submission of this proposal, that neither it nor its principals is presently debarred, suspended, proposed for debarment, declared ineligible, or voluntarily excluded from participating in covered transactions by any Federal department or agency.
- 2. Where the prospective lower tier participant is unable to certify to any of the statements in this certification, such prospective participant shall attach an explanation to this proposal.

* * * * *

XI. CERTIFICATION REGARDING USE OF CONTRACT FUNDS FOR LOBBYING

This provision is applicable to all Federal-aid construction contracts and to all related subcontracts which exceed \$100,000 (49 CFR 20).

- 1. The prospective participant certifies, by signing and submitting this bid or proposal, to the best of his or her knowledge and belief, that:
- a. No Federal appropriated funds have been paid or will be paid, by or on behalf of the undersigned, to any person for influencing or attempting to influence an officer or employee of any Federal agency, a Member of Congress, an officer or employee of Congress, or an employee of a Member of Congress in connection with the awarding of any Federal contract, the making of any Federal grant, the making of any Federal loan, the entering into of any cooperative agreement, and the extension, continuation, renewal, amendment, or modification of any Federal contract, grant, loan, or cooperative agreement.
- b. If any funds other than Federal appropriated funds have been paid or will be paid to any person for influencing or attempting to influence an officer or employee of any Federal agency, a Member of Congress, an officer or employee of Congress, or an employee of a Member of Congress in connection with this Federal contract, grant, loan, or cooperative agreement, the undersigned shall complete and submit Standard Form-LLL, "Disclosure Form to Report Lobbying," in accordance with its instructions.
- 2. This certification is a material representation of fact upon which reliance was placed when this transaction was made or entered into. Submission of this certification is a prerequisite for making or entering into this transaction imposed by 31 U.S.C. 1352. Any person who fails to file the required certification shall be subject to a civil penalty of not less than \$10,000 and not more than \$100,000 for each such failure.
- 3. The prospective participant also agrees by submitting its bid or proposal that the participant shall require that the language of this certification be included in all lower tier subcontracts, which exceed \$100,000 and that all such recipients shall certify and disclose accordingly.

ATTACHMENT A - EMPLOYMENT AND MATERIALS PREFERENCE FOR APPALACHIAN DEVELOPMENT HIGHWAY SYSTEM OR APPALACHIAN LOCAL ACCESS ROAD CONTRACTS

This provision is applicable to all Federal-aid projects funded under the Appalachian Regional Development Act of 1965.

- 1. During the performance of this contract, the contractor undertaking to do work which is, or reasonably may be, done as on-site work, shall give preference to qualified persons who regularly reside in the labor area as designated by the DOL wherein the contract work is situated, or the subregion, or the Appalachian counties of the State wherein the contract work is situated, except:
- a. To the extent that qualified persons regularly residing in the area are not available.
- b. For the reasonable needs of the contractor to employ supervisory or specially experienced personnel necessary to assure an efficient execution of the contract work.
- c. For the obligation of the contractor to offer employment to present or former employees as the result of a lawful collective bargaining contract, provided that the number of nonresident persons employed under this subparagraph (1c) shall not exceed 20 percent of the total number of employees employed by the contractor on the contract work, except as provided in subparagraph (4) below.
- 2. The contractor shall place a job order with the State Employment Service indicating (a) the classifications of the laborers, mechanics and other employees required to perform the contract work, (b) the number of employees required in each classification, (c) the date on which the participant estimates such employees will be required, and (d) any other pertinent information required by the State Employment Service to complete the job order form. The job order may be placed with the State Employment Service in writing or by telephone. If during the course of the contract work, the information submitted by the contractor in the original job order is substantially modified, the participant shall promptly notify the State Employment Service.
- 3. The contractor shall give full consideration to all qualified job applicants referred to him by the State Employment Service. The contractor is not required to grant employment to any job applicants who, in his opinion, are not qualified to perform the classification of work required.
- 4. If, within one week following the placing of a job order by the contractor with the State Employment Service, the State Employment Service is unable to refer any qualified job applicants to the contractor, or less than the number requested, the State Employment Service will forward a certificate to the contractor indicating the unavailability of applicants. Such certificate shall be made a part of the contractor's permanent project records. Upon receipt of this certificate, the contractor may employ persons who do not normally reside in the labor area to fill positions covered by the certificate, notwithstanding the provisions of subparagraph (1c) above.
- 5. The provisions of 23 CFR 633.207(e) allow the contracting agency to provide a contractual preference for the use of mineral resource materials native to the Appalachian region.

6. The contractor shall include the provisions of Sections 1 through 4 of this Attachment A in every subcontract for work which is, or reasonably may be, done as on-site work.

KENTUCKY TRANSPORTATION CABINET DEPARTMENT OF HIGHWAYS

EMPLOYMENT REQUIREMENTS RELATING TO NONDISCRIMINATION OF EMPLOYEES (APPLICABLE TO FEDERAL-AID SYSTEM CONTRACTS)

AN ACT OF THE KENTUCKY GENERAL ASSEMBLY TO PREVENT DISCRIMINATION IN EMPLOYMENT

KRS CHAPTER 344 EFFECTIVE JUNE 16, 1972

The contract on this project, in accordance with KRS Chapter 344, provides that during the performance of this contract, the contractor agrees as follows:

- 1. The contractor shall not fail or refuse to hire, or shall not discharge any individual, or otherwise discriminate against an individual with respect to his compensation, terms, conditions, or privileges of employment, because of such individual's race, color, religion, national origin, sex, disability or age (forty and above); or limit, segregate, or classify his employees in any way which would deprive or tend to deprive an individual of employment opportunities or otherwise adversely affect his status as an employee, because of such individual's race, color, religion, national origin, sex, disability or age forty (40) and over. The contractor agrees to post in conspicuous places, available to employees and applicants for employment, notices to be provided setting forth the provisions of this nondiscrimination clause.
- 2. The contractor shall not print or publish or cause to be printed or published a notice or advertisement relating to employment by such an employer or membership in or any classification or referral for employment by the employment agency, indicating any preference, limitation, specification, or discrimination, based on race, color, religion, national origin, sex, or age forty (40) and over, or because the person is a qualified individual with a disability, except that such a notice or advertisement may indicate a preference, limitation, or specification based on religion, national origin, sex, or age forty (40) and over, or because the person is a qualified individual with a disability, when religion, national origin, sex, or age forty (40) and over, or because the person is a qualified individual with a disability, is a bona fide occupational qualification for employment.
- 3. If the contractor is in control of apprenticeship or other training or retraining, including on-the-job training programs, he shall not discriminate against an individual because of his race, color, religion, national origin, sex, disability or age forty (40) and over, in admission to, or employment in any program established to provide apprenticeship or other training.

4. The contractor will send to each labor union or representative of workers with which he has a collective bargaining agreement or other contract or understanding, a notice to be provided advising the said labor union or workers' representative of the contractor's commitments under this section, and shall post copies of the notice in conspicuous places available to employees and applicants for employment. The contractor will take such action with respect to any subcontract or purchase order as the administrating agency may direct as a means of enforcing such provisions, including sanctions for non-compliance.

Revised: January 25, 2017

Standard Title VI/Non-Discrimination Assurances

During the performance of this contract, the contractor, for itself, its assignees, and successors in interest (hereinafter referred to as the "contractor") agrees as follows:

- Compliance with Regulations: The contractor (hereinafter includes consultants) will comply with the Acts
 and the Regulations relative to Non-discrimination in Federally-assisted programs of the U.S. Department of
 Transportation, Federal Highway Administration, as they may be amended from time to time, which are
 herein incorporated by reference and made a part of this contract.
- 2. Non-discrimination: The contractor, with regard to the work performed by it during the contract, will_not discriminate on the grounds of race, color, or national origin in the selection and retention of subcontractors, including procurements of materials and leases of equipment. The contractor will not participate directly or indirectly in the discrimination prohibited by the Acts and the Regulations, including employment practices when the contract covers any activity, project, or program set forth in Appendix B of 49 CFR Part 21.
- 3. Solicitations for Subcontracts, Including Procurements of Materials and Equipment: In all solicitations, either by competitive bidding, or negotiation made by the contractor for work to be performed under a subcontract, including procurements of materials, or leases of equipment, each potential subcontractor or supplier will be notified by the contractor of the contractor's obligations under this contract and the Acts and the Regulations relative to Non-discrimination on the grounds of race, color, or national origin.
- [4. Information and Reports: The contractor will_provide all information and reports required by the Acts, the Regulations, and directives issued pursuant thereto and will permit access to its books, records, accounts, other sources of information, and its facilities as may be determined by the Recipient or the Federal Highway Administration to be pertinent to ascertain compliance with such Acts, Regulations, and instructions. Where any information required of a contractor is in the exclusive possession of another who fails or refuses to furnish the information, the contractor will so certify to the Recipient or the Federal Highway Administration, as appropriate, and will set forth what efforts it has made to obtain the information.
- 5. Sanctions for Noncompliance: In the event of a contractor's noncompliance with the Non-discrimination provisions of this contract, the Recipient will impose such contract sanctions as it or the Federal Highway Administration may determine to be appropriate, including, but not limited to:
 - a. withholding payments to the contractor under the contract until the contractor complies; and/or
 - b. cancelling, terminating, or suspending a contract, in whole or in part.
- 6. Incorporation of Provisions: The contractor will include the provisions of paragraphs one through six in every subcontract, including procurements of materials and leases of equipment, unless exempt by the Acts, the Regulations and directives issued pursuant thereto. The contractor will take action with respect to any subcontract or procurement as the Recipient or the Federal Highway Administration may direct as a means of enforcing such provisions including sanctions for noncompliance. Provided, that if the contractor becomes involved in, or is threatened with litigation by a subcontractor, or supplier because of such direction, the contractor may request the Recipient to enter into any litigation to protect the interests of the Recipient. In addition, the contractor may request the United States to enter into the litigation to protect the interests of the United States.

Standard Title VI/Non-Discrimination Statutes and Authorities

During the performance of this contract, the contractor, for itself, its assignees, and successors in interest (hereinafter referred to as the "contractor") agrees to comply with the following non-discrimination statutes and authorities; including but not limited to:

- Title VI of the Civil Rights Act of 1964 (42 U.S.C. § 2000d et seq., 78 stat. 252), (prohibits discrimination on the basis of race, color, national origin); and 49 CFR Part 21;
- The Uniform Relocation Assistance and Real Property Acquisition Policies Act of 1970, (42 U.S.C. § 4601), (prohibits unfair treatment of persons displaced or whose property has been acquired because of Federal or Federal-aid programs and projects);
- Federal-Aid Highway Act of 1973, (23 U.S.C. § 324 et seq.), (prohibits discrimination on the basis of sex);
- Section 504 of the Rehabilitation Act of 1973, (29 U.S.C. § 794 et seq.), as amended, (prohibits discrimination on the basis of disability); and 49 CFR Part 27;
- The Age Discrimination Act of 1975, as amended, (42 U.S.C. § 6101 et seq.), (prohibits discrimination on the basis of age);
- Airport and Airway Improvement Act of 1982, (49 USC § 471, Section 47123), as amended, (prohibits discrimination based on race, creed, color, national origin, or sex);
- The Civil Rights Restoration Act of 1987, (PL 100-209), (Broadened the scope, coverage and applicability of Title VI of the Civil Rights Act of 1964, The Age Discrimination Act of 1975 and Section 504 of the Rehabilitation Act of 1973, by expanding the definition of the terms "programs or activities" to include all of the programs or activities of the Federal-aid recipients, sub-recipients and contractors, whether such programs or activities are Federally funded or not);
- Titles II and III of the Americans with Disabilities Act, which prohibit discrimination on the basis of disability in the operation of public entities, public and private transportation systems, places of public accommodation, and certain testing entities (42 U.S.C. §§ 12131 -- 12189) as implemented by Department of Transportation regulations at 49 C.F.R. parts 37 and 38;
- The Federal Aviation Administration's Non-discrimination statute (49 U.S.C. § 47123) (prohibits discrimination on the basis of race, color, national origin, and sex);
- Executive Order 12898, Federal Actions to Address Environmental Justice in Minority Populations and Low-Income Populations, which ensures non-discrimination against minority populations by discouraging programs, policies, and activities with disproportionately high and adverse human health or environmental effects on minority and low-income populations;
- Executive Order 13166, Improving Access to Services for Persons with Limited English Proficiency, and resulting agency guidance, national origin discrimination includes discrimination because of limited English proficiency (LEP). To ensure compliance with Title VI, you must take reasonable steps to ensure that LEP persons have meaningful access to your programs (70 Fed. Reg. at 74087 to 74100);
- Title IX of the Education Amendments of 1972, as amended, which prohibits you from discriminating because of sex in education programs or activities (20 U.S.C. 1681 et seq).

EXECUTIVE BRANCH CODE OF ETHICS

In the 1992 regular legislative session, the General Assembly passed and Governor Brereton Jones signed Senate Bill 63 (codified as KRS 11A), the Executive Branch Code of Ethics, which states, in part:

KRS 11A.040 (7) provides:

No present or former public servant shall, within six (6) months following termination of his office or employment, accept employment, compensation, or other economic benefit from any person or business that contracts or does business with, or is regulated by, the state in matters in which he was directly involved during the last thirty-six (36) months of his tenure. This provision shall not prohibit an individual from returning to the same business, firm, occupation, or profession in which he was involved prior to taking office or beginning his term of employment, or for which he received, prior to his state employment, a professional degree or license, provided that, for a period of six (6) months, he personally refrains from working on any matter in which he was directly involved during the last thirty-six (36) months of his tenure in state government. This subsection shall not prohibit the performance of ministerial functions, including but not limited to filing tax returns, filing applications for permits or licenses, or filing incorporation papers, nor shall it prohibit the former officer or public servant from receiving public funds disbursed through entitlement programs.

KRS 11A.040 (9) states:

A former public servant shall not represent a person or business before a state agency in a matter in which the former public servant was directly involved during the last thirty-six (36) months of his tenure, for a period of one (1) year after the latter of:

- a) The date of leaving office or termination of employment; or
- b) The date the term of office expires to which the public servant was elected.

This law is intended to promote public confidence in the integrity of state government and to declare as public policy the idea that state employees should view their work as a public trust and not as a way to obtain private benefits.

If you have worked for the executive branch of state government within the past six months, you may be subject to the law's prohibitions. The law's applicability may be different if you hold elected office or are contemplating representation of another before a state agency.

Also, if you are affiliated with a firm which does business with the state and which employs former state executive-branch employees, you should be aware that the law may apply to them.

In case of doubt, the law permits you to request an advisory opinion from the Executive Branch Ethics Commission, 3 Fountain Place, Frankfort, Kentucky 40601; telephone (502) 564-7954.

Revised: January 27, 2017

"General Decision Number: KY20200038 08/28/2020

Superseded General Decision Number: KY20190038

State: Kentucky

Construction Type: Highway

Counties: Anderson, Bath, Bourbon, Boyd, Boyle, Bracken, Breckinridge, Bullitt, Carroll, Carter, Clark, Elliott, Fayette, Fleming, Franklin, Gallatin, Grant, Grayson, Greenup, Hardin, Harrison, Henry, Jefferson, Jessamine, Larue, Lewis, Madison, Marion, Mason, Meade, Mercer, Montgomery, Nelson, Nicholas, Oldham, Owen, Robertson, Rowan, Scott, Shelby, Spencer, Trimble, Washington and Woodford Counties in Kentucky.

HIGHWAY CONSTRUCTION PROJECTS (excluding tunnels, building structures in rest area projects & railroad construction; bascule, suspension & spandrel arch bridges designed for commercial navigation, bridges involving marine construction; and other major bridges).

Note: Under Executive Order (EO) 13658, an hourly minimum wage of \$10.80 for calendar year 2020 applies to all contracts subject to the Davis-Bacon Act for which the contract is awarded (and any solicitation was issued) on or after January 1, 2015. If this contract is covered by the EO, the contractor must pay all workers in any classification listed on this wage determination at least \$10.80 per hour (or the applicable wage rate listed on this wage determination, if it is higher) for all hours spent performing on the contract in calendar year 2020. If this contract is covered by the EO and a classification considered necessary for performance of work on the contract does not appear on this wage determination, the contractor must pay workers in that classification at least the wage rate determined through the conformance process set forth in 29 CFR 5.5(a)(1)(ii) (or the EO minimum wage rate, if it is higher than the conformed wage rate). The EO minimum wage rate will be adjusted annually. Please note that this EO applies to the above-mentioned types of contracts entered into by the federal government that are subject to the Davis-Bacon Act itself, but it does not apply to contracts subject only to the Davis-Bacon Related Acts, including those set forth at 29 CFR 5.1(a)(2)-(60). Additional information on contractor requirements and worker protections under the EO is available at www.dol.gov/whd/govcontracts.

> 1 08/14/2020 2 08/28/2020

BRIN0004-003 06/01/2017

BRECKENRIDGE COUNTY

Rates Fringes

BRICKLAYER.....\$ 26.80 12.38

BRKY0001-005 06/01/2017

BULLITT, CARROLL, GRAYSON, HARDIN, HENRY, JEFFERSON, LARUE, MARION, MEADE, NELSON, OLDHAM, SHELBY, SPENCER, & TRIMBLE COUNTIES:

| | Rates | Fringes |
|---|----------------|----------------------|
| BRICKLAYER | \$ 26.80 | 12.38 |
| BRKY0002-006 06/01/2017 | | |
| BRACKEN, GALLATIN, GRANT, MASO | N & ROBERTSON | COUNTIES: |
| | Rates | Fringes |
| BRICKLAYER | \$ 27.81 | 13.01 |
| BRKY0007-004 06/01/2017 | | |
| BOYD, CARTER, ELLIOT, FLEMING, | GREENUP, LEW | IS & ROWAN COUNTIES: |
| | Rates | Fringes |
| BRICKLAYER | \$ 32.98 | 19.02 |
| BRKY0017-004 06/01/2017 | | |
| ANDERSON, BATH, BOURBON, BOYLE HARRISON, JESSAMINE, MADISON, OWEN, SCOTT, WASHINGTON & WOOD | MERCER, MONTGO | OMERY, NICHOLAS, |
| | Rates | Fringes |
| BRICKLAYER | \$ 26.47 | 12.76 |
| CARP0064-001 05/01/2015 | | |
| | Rates | Fringes |
| | | |

| es |
|----------------|
| .06 .06 |

ELEC0212-008 06/03/2019

BRACKEN, GALLATIN and GRANT COUNTIES

| | Rates | Fringes |
|-------------------------|-----------|---------|
| ELECTRICIAN | .\$ 30.18 | 18.89 |
| ELEC0212-014 11/26/2018 | | |

BRACKEN, GALLATIN & GRANT COUNTIES:

| | Rates | Fringes | |
|----------------------------------|----------|---------|---|
| Sound & Communication Technician | \$ 24.35 | 10.99 | |
| ELEC0317-012 06/01/2019 | | | - |

BOYD, CARTER, ELLIOT & ROWAN COUNTIES:

| | Rates | Fringes |
|-------------------------|----------|---------|
| ELECTRICIAN (Wiremen) | | |
| Electrician | \$ 34.35 | 25.70 |
| ELEC0369-007 05/28/2019 | | |

ANDERSON, BATH, BOURBON, BOYLE, BRECKINRIDGE, BULLITT, CARROLL, CLARK, FAYETTE, FRAONKLIN, GRAYSON, HARDIN, HARRISON, HENRY, JEFFERSON, JESSAMINE, LARUE, MADISON, MARION, MEADE, MERCER, MONTGOMERY, NELSON, NICHOLAS, OLDHAM, OWEN, ROBERTSON, SCOTT, SHELBY, SPENCER, TRIMBLE, WASHINGTON, & WOODFORD COUNTIES:

| | Rates | Fringes |
|-------------------------|----------|---------|
| ELECTRICIAN | \$ 32.44 | 17.22 |
| ELEC0575-002 05/27/2019 | | |

FLEMING, GREENUP, LEWIS & MASON COUNTIES:

| ELECTRICIAN | \$ 33.75 | 17.19 | |
|-------------|----------|---------|--|
| | Rates | Fringes | |

^{*} ENGI0181-018 07/01/2020

| F | Rates | Fringes |
|--------------------------|-------|---------|
| POWER EQUIPMENT OPERATOR | | |
| GROUP 1\$ | 33.95 | 17.25 |
| GROUP 2\$ | 31.09 | 17.25 |
| GROUP 3\$ | 31.54 | 17.25 |
| GROUP 4\$ | 30.77 | 17.25 |

OPERATING ENGINEER CLASSIFICATIONS

GROUP 1 - A-Frame Winch Truck; Auto Patrol; Backfiller; Batcher Plant; Bituminous Paver; Bituminous Transfer Machine; Boom Cat; Bulldozer; Mechanic; Cableway; Carry-All Scoop; Carry Deck Crane; Central Compressor Plant; Cherry Picker; Clamshell; Concrete Mixer (21 cu. ft. or Over); Concrete Paver; Truck-Mounted Concrete Pump; Core Drill; Crane; Crusher Plant; Derrick; Derrick Boat; Ditching & Trenching Machine; Dragline; Dredge Operator; Dredge Engineer; Elevating Grader & Loaders; Grade-All; Gurries; Heavy Equipment Robotics Operator/Mechanic; High Lift; Hoe-Type Machine; Hoist (Two or More Drums); Hoisting Engine (Two or More Drums); Horizontal Directional Drill Operator; Hydrocrane; Hyster; KeCal Loader; LeTourneau; Locomotive; Mechanic; Mechanically Operated Laser Screed; Mechanic Welder; Mucking Machine; Motor Scraper; Orangepeel Bucket; Overhead Crane; Piledriver; Power Blade; Pumpcrete; Push Dozer; Rock Spreader, attached to equipment; Rotary Drill; Roller (Bituminous); Rough Terrain Crane; Scarifier; Scoopmobile; Shovel; Side Boom; Subgrader; Tailboom; Telescoping Type Forklift; Tow or Push Boat; Tower Crane (French, German & other types); Tractor Shovel; Truck Crane; Tunnel Mining Machines, including Moles, Shields or similar types of Tunnel Mining Equipment

GROUP 2 - Air Compressor (Over 900 cu. ft. per min.);

Bituminous Mixer; Boom Type Tamping Machine; Bull Float; Concrete Mixer (Under 21 cu. ft.); Dredge Engineer; Electric Vibrator; Compactor/Self-Propelled Compactor; Elevator (One Drum or Buck Hoist); Elevator (When used to Hoist Building Material); Finish Machine; Firemen & Hoist (One Drum); Flexplane; Forklift (Regardless of Lift Height); Form Grader; Joint Sealing Machine; Outboard Motor Boat; Power Sweeper (Riding Type); Roller (Rock); Ross Carrier; Skid Mounted or Trailer Mounted Conrete Pump; Skid Steer Machine with all Attachments; Switchman or Brakeman; Throttle Valve Person; Tractair & Road Widening Trencher; Tractor (50 H.P. or Over); Truck Crane Oiler; Tugger; Welding Machine; Well Points; & Whirley Oiler

GROUP 3 - All Off Road Material Handling Equipment, including Articulating Dump Trucks; Greaser on Grease Facilities servicing Heavy Equipment

GROUP 4 - Bituminous Distributor; Burlap & Curing Machine; Cement Gun; Concrete Saw; Conveyor; Deckhand Oiler; Grout Pump; Hydraulic Post Driver; Hydro Seeder; Mud Jack; Oiler; Paving Joint Machine; Power Form Handling Equipment; Pump; Roller (Earth); Steerman; Tamping Machine; Tractor (Under 50 H.P.); & Vibrator

CRANES - with booms 150 ft. & Over (Including JIB), and where the length of the boom in combination with the length of the piling leads equals or exceeds 150 ft. - \$1.00 over Group 1 rate

EMPLOYEES ASSIGNED TO WORK BELOW GROUND LEVEL ARE TO BE PAID 10%

ABOVE BASIC WAGE RATE. THIS DOES NOT APPLY TO OPEN CUT WORK.

IRON0044-009 06/01/2020

BRACKEN, GALLATIN, GRANT, HARRISON, ROBERTSON, BOURBON (Northern third, including Townships of Jackson, Millersburg, Ruddel Mills & Shawhan); CARROLL (Eastern third, including the Township of Ghent); FLEMING (Western part, excluding Townships of Beechburg, Colfax, Elizaville, Flemingsburg, Flemingsburg Junction, Foxport, Grange City, Hillsboro, Hilltop, Mount Carmel, Muses Mills, Nepton, Pecksridge, Plummers Landing, Plummers Mill, Poplar Plains, Ringos Mills, Tilton & Wallingford); MASON (Western two-thirds, including Townships of Dover, Lewisburg, Mays Lick, Maysville, Minerva, Moranburg, Murphysville, Ripley, Sardis, Shannon, South Ripley & Washington); NICHOLAS (Townships of Barefoot, Barterville, Carlisle, Ellisville, Headquarters, Henryville, Morningglory, Myers & Oakland Mills); OWEN (Townships of Beechwood, Bromley, Fairbanks, Holbrook, Jonesville, Long Ridge, Lusby's Mill, New, New Columbus, New Liberty, Owenton, Poplar Grove, Rockdale, Sanders, Teresita & Wheatlev); SCOTT (Northern two-thirds, including Townships of Biddle, Davis, Delaplain, Elmville, Longlick, Muddy Ford, Oxford, Rogers Gap, Sadieville, Skinnersburg & Stonewall)

Rates Fringes

IRONWORKER

| Fence Erector\$ | 28.95 | 21.20 |
|-----------------|-------|-------|
| Structural\$ | 30.47 | 21.20 |

IRON0070-006 06/01/2020

ANDERSON, BOYLE, BRECKINRIDGE, BULLITT, FAYETTE, FRANKLIN, GRAYSON, HARDIN, HENRY, JEFFERSON, JESSAMINE, LARUE, MADISON, MARION, MEADE, MERCER, NELSON, OLDHAM, SHELBY, SPENCER, TRIMBLE, WASHINGTON & WOODFORD

BOURBON (Southern two-thirds, including Townships of Austerlity, Centerville, Clintonville, Elizabeth, Hutchison, Littlerock, North Middletown & Paris);

CARROLL (Western two-thirds, including Townships of Carrollton, Easterday, English, Locust, Louis, Prestonville & Worthville); CLARK (Western two-thirds, including Townships of Becknerville, Flanagan, Ford, Pine Grove, Winchester & Wyandotte); OWEN (Eastern eighth, including Townships of Glenmary, Gratz, Monterey, Perry Park & Tacketts Mill);

SCOTT (Southern third, including Townships of Georgetown, Great Crossing, Newtown, Stampling Ground & Woodlake);

| | Rates | Fringes |
|------------|-----------|---------|
| IRONWORKER | .\$ 30.42 | 23.15 |
| | | |

IRON0769-007 06/01/2020

BATH, BOYD, CARTER, ELLIOTT, GREENUP, LEWIS, MONTGOMERY & ROWAN CLARK (Eastern third, including townships of Bloomingdale, Hunt, Indian Fields, Kiddville, Loglick, Rightangele & Thomson); FLEMING (Townships of Beechburg, Colfax, Elizaville, Flemingsburg, Flemingsburg Junction, Foxport, Grange City, Hillsboro, Hilltop, Mount Carmel, Muses Mills, Nepton, Pecksridge, Plummers Landing, Plummers Mill, Poplar Plains, Ringos Mills, Tilton & Wallingford); MASON (Eastern third, including Townships of Helena, Marshall, Orangeburg, Plumville & Springdale); NICHOLAS (Eastern eighth, including the Township of Moorefield Sprout)

| F | Rates | Fringes |
|--------------------|-------|---------|
| IRONWORKER | 20 75 | 26.34 |
| ZONE 2\$ ZONE 2\$ | | 26.34 |
| ZONE 3\$ | 34.75 | 26.34 |

ZONE 1 - (no base rate increase) Up to 10 mile radius of Union Hall, 1643 Greenup Ave, Ashland, KY.

ZONE 2 - (add \$0.40 per hour to base rate) 10 to 50 mile radius of Union Hall, 1643 Greenup Ave, Ashland, KY.

ZONE 3 - (add \$2.00 per hour to base rate) 50 mile radius & over of Union Hall, 1643 Greenup Ave, Ashland, KY.

LABO0189-003 07/01/2018

BATH, BOURBON, BOYD, BOYLE, BRACKEN, CARTER, CLARK, ELLIOTT, FAYETTE, FLEMING, FRANKLIN, GALLATIN, GRANT, GREENUP, HARRISON,

JESSAMINE, LEWIS, MADISON, MASON, MERCER, MONTGOMERY, NICHOLAS, OWEN, ROBERTSON, ROWAN, SCOTT, & WOOLFORD COUNTIES

| | I | Rates | Fringes |
|-----------|-----|-------|---------|
| | | | _ |
| Laborers: | | | |
| GROUP | 1\$ | 23.07 | 14.21 |
| GROUP | 2\$ | 23.32 | 14.21 |
| GROUP | 3\$ | 23.37 | 14.21 |
| GROUP | 4\$ | 23.97 | 14.21 |

LABORERS CLASSIFICATIONS

GROUP 1 - Aging & Curing of Concrete; Asbestos Abatement Worker; Asphalt Plant; Asphalt; Batch Truck Dump; Carpenter Tender; Cement Mason Tender; Cleaning of Machines; Concrete; Demolition; Dredging; Environmental - Nuclear, Radiation, Toxic & Hazardous Waste - Level D; Flagperson; Grade Checker; Hand Digging & Hand Back Filling; Highway Marker Placer; Landscaping, Mesh Handler & Placer; Puddler; Railroad; Rip-rap & Grouter; Right-of-Way; Sign, Guard Rail & Fence Installer; Signal Person; Sound Barrier Installer; Storm & Sanitary Sewer; Swamper; Truck Spotter & Dumper; Wrecking of Concrete Forms; General Cleanup

GROUP 2 - Batter Board Man (Sanitary & Storm Sewer); Brickmason Tender; Mortar Mixer Operator; Scaffold Builder; Burner & Welder; Bushammer; Chain Saw Operator; Concrete Saw Operator; Deckhand Scow Man; Dry Cement Handler; Environmental - Nuclear, Radiation, Toxic & Hazardous Waste - Level C; Forklift Operator for Masonary; Form Setter; Green Concrete Cutting; Hand Operated Grouter & Grinder Machine Operator; Jackhammer; Pavement Breaker; Paving Joint Machine; Pipelayer; Plastic Pipe Fusion; Power Driven Georgia Buggy & Wheel Barrow; Power Post Hole Digger; Precast Manhole Setter; Walk-Behind Tamper; Walk-Behind Trencher; Sand Blaster; Concrete Chipper; Surface Grinder; Vibrator Operator; Wagon Driller

GROUP 3 - Asphalt Luteman & Raker; Gunnite Nozzleman; Gunnite Operator & Mixer; Grout Pump Operator; Side Rail Setter; Rail Paved Ditches; Screw Operator; Tunnel (Free Air); Water Blaster

GROUP 4 - Caisson Worker (Free Air); Cement Finisher; Environmental - Nuclear, Radiation, Toxic & Hazardous Waste - Levels A & B; Miner & Driller (Free Air); Tunnel Blaster; & Tunnel Mucker (Free Air); Directional & Horizontal Boring; Air Track Drillers (All Types); Powdermen & Blasters; Troxler & Concrete Tester if Laborer is Utilized

LABO0189-008 07/01/2018

ANDERSON, BULLITT, CARROLL, HARDIN, HENRY, JEFFERSON, LARUE, MARION, MEADE, NELSON, OLDHAM, SHELBY, SPENCER, TRIMBLE & WASHINGTON COUNTIES

| | Rates | Fringes |
|-----------|----------|---------|
| Laborers: | | |
| GROUP 1 | \$ 23.07 | 14.21 |

| GROUP | 2\$ | 23.32 | 14.21 |
|-------|-----|-------|-------|
| GROUP | 3\$ | 23.37 | 14.21 |
| GROUP | 4\$ | 23.97 | 14.21 |

LABORERS CLASSIFICATIONS

GROUP 1 - Aging & Curing of Concrete; Asbestos Abatement Worker; Asphalt Plant; Asphalt; Batch Truck Dump; Carpenter Tender; Cement Mason Tender; Cleaning of Machines; Concrete; Demolition; Dredging; Environmental - Nuclear, Radiation, Toxic & Hazardous Waste - Level D; Flagperson; Grade Checker; Hand Digging & Hand Back Filling; Highway Marker Placer; Landscaping, Mesh Handler & Placer; Puddler; Railroad; Rip-rap & Grouter; Right-of-Way; Sign, Guard Rail & Fence Installer; Signal Person; Sound Barrier Installer; Storm & Sanitary Sewer; Swamper; Truck Spotter & Dumper; Wrecking of Concrete Forms; General Cleanup

GROUP 2 - Batter Board Man (Sanitary & Storm Sewer);
Brickmason Tender; Mortar Mixer Operator; Scaffold Builder;
Burner & Welder; Bushammer; Chain Saw Operator; Concrete
Saw Operator; Deckhand Scow Man; Dry Cement Handler;
Environmental - Nuclear, Radiation, Toxic & Hazardous Waste
- Level C; Forklift Operator for Masonary; Form Setter;
Green Concrete Cutting; Hand Operated Grouter & Grinder
Machine Operator; Jackhammer; Pavement Breaker; Paving
Joint Machine; Pipelayer; Plastic Pipe Fusion; Power Driven
Georgia Buggy & Wheel Barrow; Power Post Hole Digger;
Precast Manhole Setter; Walk-Behind Tamper; Walk-Behind
Trencher; Sand Blaster; Concrete Chipper; Surface Grinder;
Vibrator Operator; Wagon Driller

GROUP 3 - Asphalt Luteman & Raker; Gunnite Nozzleman; Gunnite Operator & Mixer; Grout Pump Operator; Side Rail Setter; Rail Paved Ditches; Screw Operator; Tunnel (Free Air); Water Blaster

GROUP 4 - Caisson Worker (Free Air); Cement Finisher; Environmental - Nuclear, Radiation, Toxic & Hazardous Waste - Levels A & B; Miner & Driller (Free Air); Tunnel Blaster; & Tunnel Mucker (Free Air); Directional & Horizontal Boring; Air Track Drillers (All Types); Powdermen & Blasters; Troxler & Concrete Tester if Laborer is Utilized

LABO0189-009 07/01/2018

BRECKINRIDGE & GRAYSON COUNTIES

| | 1 | · | |
|-----------|-----|-------|-------|
| Laborers: | | | |
| GROUP | 1\$ | 23.07 | 14.21 |
| GROUP | 2\$ | 23.32 | 14.21 |
| GROUP | 3\$ | 23.37 | 14.21 |
| GROUP | 4\$ | 23.97 | 14.21 |

LABORERS CLASSIFICATIONS

GROUP 1 - Aging & Curing of Concrete; Asbestos Abatement Worker; Asphalt Plant; Asphalt; Batch Truck Dump; Carpenter Tender; Cement Mason Tender; Cleaning of Machines; Concrete; Demolition; Dredging; Environmental - Nuclear, Radiation, Toxic & Hazardous Waste - Level D; Flagperson; Grade Checker; Hand Digging & Hand Back Filling; Highway Marker Placer; Landscaping, Mesh Handler & Placer; Puddler; Railroad; Rip-rap & Grouter; Right-of-Way; Sign, Guard Rail & Fence Installer; Signal Person; Sound Barrier Installer; Storm & Sanitary Sewer; Swamper; Truck Spotter & Dumper; Wrecking of Concrete Forms; General Cleanup

GROUP 2 - Batter Board Man (Sanitary & Storm Sewer);
Brickmason Tender; Mortar Mixer Operator; Scaffold Builder;
Burner & Welder; Bushammer; Chain Saw Operator; Concrete
Saw Operator; Deckhand Scow Man; Dry Cement Handler;
Environmental - Nuclear, Radiation, Toxic & Hazardous Waste
- Level C; Forklift Operator for Masonary; Form Setter;
Green Concrete Cutting; Hand Operated Grouter & Grinder
Machine Operator; Jackhammer; Pavement Breaker; Paving
Joint Machine; Pipelayer; Plastic Pipe Fusion; Power Driven
Georgia Buggy & Wheel Barrow; Power Post Hole Digger;
Precast Manhole Setter; Walk-Behind Tamper; Walk-Behind
Trencher; Sand Blaster; Concrete Chipper; Surface Grinder;
Vibrator Operator; Wagon Driller

GROUP 3 - Asphalt Luteman & Raker; Gunnite Nozzleman; Gunnite Operator & Mixer; Grout Pump Operator; Side Rail Setter; Rail Paved Ditches; Screw Operator; Tunnel (Free Air); Water Blaster

GROUP 4 - Caisson Worker (Free Air); Cement Finisher; Environmental - Nuclear, Radiation, Toxic & Hazardous Waste - Levels A & B; Miner & Driller (Free Air); Tunnel Blaster; & Tunnel Mucker (Free Air); Directional & Horizontal Boring; Air Track Drillers (All Types); Powdermen & Blasters; Troxler & Concrete Tester if Laborer is Utilized

PAIN0012-005 06/11/2005

BATH, BOURBON, BOYLE, CLARK, FAYETTE, FLEMING, FRANKLIN, HARRISON, JESSAMINE, MADISON, MERCER, MONTGOMERY, NICHOLAS, ROBERTSON, SCOTT & WOODFORD COUNTIES:

| | Rates | Fringes |
|---|-----------|--------------|
| PAINTER Bridge/Equipment Tender | | |
| and/or Containment Builder. | .\$ 18.90 | 5.90 |
| Brush & Roller Elevated Tanks; Steeplejack Work; Bridge & | .\$ 21.30 | 5.90 |
| Lead Abatement | .\$ 22.30 | 5.90 |
| Waterblasting Spray | | 5.90 5.90 |

PAIN0012-017 05/01/2015

BRACKEN, GALLATIN, GRANT, MASON & OWEN COUNTIES:

Rates Fringes

PAINTER (Heavy & Highway Bridges - Guardrails -Lightpoles - Striping) Bridge Equipment Tender

| | and Containment Builder\$ | 20.73 | 9.06 |
|---|----------------------------|-------|------|
|] | Brush & Roller\$ | 23.39 | 9.06 |
|] | Elevated Tanks; | | |
| | Steeplejack Work; Bridge & | | |
| | Lead Abatement\$ | 24.39 | 9.06 |
| | Sandblasting & Water | | |
|] | Blasting\$ | 24.14 | 9.06 |
| | Spray\$ | 23.89 | 9.06 |
| | | | |

PAIN0118-004 06/01/2018

ANDERSON, BRECKINRIDGE, BULLITT, CARROLL, GRAYSON, HARDIN, HENRY, JEFFERSON, LARUE, MARION, MEADE, NELSON, OLDHAM, SHELBY, SPENCER, TRIMBLE & WASHINGTON COUNTIES:

| | Rates | Fringes |
|---|--|---------|
| PAINTER | A A A A A A A A A B A B A B B B B B B B B B B | 10.50 |
| Brush & Roller Spray, Sandblast, Power | \$ 22.00 | 12.52 |
| Tools, Waterblast & Steam | | |
| Cleaning | \$ 23.00 | 12.52 |
| | | |

PAIN1072-003 12/01/2018

BOYD, CARTER, ELLIOTT, GREENUP, LEWIS and ROWAN COUNTIES

| Rates | Fringes |
|-------|---------|
|-------|---------|

Painters:

Bridges; Locks; Dams;
Tension Towers & Energized

Substations.....\$ 33.33 18.50
Power Generating Facilities.\$ 30.09 18.50

PLUM0248-003 06/01/2018

BOYD, CARTER, ELLIOTT, GREENUP, LEWIS & ROWAN COUNTIES:

| | Rates | Fringes |
|-------------------------|-----------|---------|
| Plumber and Steamfitter | .\$ 36.00 | 20.23 |
| PLUM0392-007 06/01/2018 | | |

BRACKEN, CARROLL (Eastern Half), GALLATIN, GRANT, MASON, OWEN & ROBERTSON COUNTIES:

| | Rates | Fringes |
|---|-----------|---------|
| Plumbers and Pipefitters | .\$ 32.01 | 19.67 |
| DI IIMO E O 2 0 0 2 0 0 / 0 1 / 2 0 2 0 | | |

PLUM0502-003 08/01/2020

BRECKINRIDGE, BULLITT, CARROLL (Western Half), FRANKLIN (Western three-fourths), GRAYSON, HARDIN, HENRY, JEFFERSON, LARUE, MARION, MEADE, NELSON, OLDHAM, SHELBY, SPENCER, TRIMBLE & WASHINGTON COUNTIES

Rates Fringes

PLUMBER.....\$ 36.92 20.78

SUKY2010-160 10/08/2001

| | Rates | Fringes |
|----------------|----------|---------|
| Truck drivers: | | |
| GROUP 1 | \$ 16.57 | 7.34 |
| GROUP 2 | \$ 16.68 | 7.34 |
| GROUP 3 | \$ 16.86 | 7.34 |
| GROUP 4 | \$ 16.96 | 7.34 |

TRUCK DRIVER CLASSIFICATIONS

GROUP 1 - Mobile Batch Truck Tender

GROUP 2 - Greaser; Tire Changer; & Mechanic Tender

GROUP 3 - Single Axle Dump; Flatbed; Semi-trailer or Pole Trailer when used to pull building materials and equipment; Tandem Axle Dump; Distributor; Mixer; & Truck Mechanic

GROUP 4 - Euclid & Other Heavy Earthmoving Equipment & Lowboy; Articulator Cat; 5-Axle Vehicle; Winch & A-Frame when used in transporting materials; Ross Carrier; Forklift when used to transport building materials; & Pavement Breaker

WELDERS - Receive rate prescribed for craft performing operation to which welding is incidental.

Note: Executive Order (EO) 13706, Establishing Paid Sick Leave for Federal Contractors applies to all contracts subject to the Davis-Bacon Act for which the contract is awarded (and any solicitation was issued) on or after January 1, 2017. If this contract is covered by the EO, the contractor must provide employees with 1 hour of paid sick leave for every 30 hours they work, up to 56 hours of paid sick leave each year. Employees must be permitted to use paid sick leave for their own illness, injury or other health-related needs, including preventive care; to assist a family member (or person who is like family to the employee) who is ill, injured, or has other health-related needs, including preventive care; or for reasons resulting from, or to assist a family member (or person who is like family to the employee) who is a victim of, domestic violence, sexual assault, or stalking. Additional information on contractor requirements and worker protections under the EO is available at www.dol.gov/whd/govcontracts.

Unlisted classifications needed for work not included within the scope of the classifications listed may be added after award only as provided in the labor standards contract clauses (29CFR 5.5 (a) (1) (ii)).

The body of each wage determination lists the classification and wage rates that have been found to be prevailing for the

cited type(s) of construction in the area covered by the wage determination. The classifications are listed in alphabetical order of ""identifiers"" that indicate whether the particular rate is a union rate (current union negotiated rate for local), a survey rate (weighted average rate) or a union average rate (weighted union average rate).

Union Rate Identifiers

A four letter classification abbreviation identifier enclosed in dotted lines beginning with characters other than ""SU"" or ""UAVG"" denotes that the union classification and rate were prevailing for that classification in the survey. Example: PLUM0198-005 07/01/2014. PLUM is an abbreviation identifier of the union which prevailed in the survey for this classification, which in this example would be Plumbers. 0198 indicates the local union number or district council number where applicable, i.e., Plumbers Local 0198. The next number, 005 in the example, is an internal number used in processing the wage determination. 07/01/2014 is the effective date of the most current negotiated rate, which in this example is July 1, 2014.

Union prevailing wage rates are updated to reflect all rate changes in the collective bargaining agreement (CBA) governing this classification and rate.

Survey Rate Identifiers

Classifications listed under the ""SU"" identifier indicate that no one rate prevailed for this classification in the survey and the published rate is derived by computing a weighted average rate based on all the rates reported in the survey for that classification. As this weighted average rate includes all rates reported in the survey, it may include both union and non-union rates. Example: SULA2012-007 5/13/2014. SU indicates the rates are survey rates based on a weighted average calculation of rates and are not majority rates. LA indicates the State of Louisiana. 2012 is the year of survey on which these classifications and rates are based. The next number, 007 in the example, is an internal number used in producing the wage determination. 5/13/2014 indicates the survey completion date for the classifications and rates under that identifier.

Survey wage rates are not updated and remain in effect until a new survey is conducted.

Union Average Rate Identifiers

Classification(s) listed under the UAVG identifier indicate that no single majority rate prevailed for those classifications; however, 100% of the data reported for the classifications was union data. EXAMPLE: UAVG-OH-0010 08/29/2014. UAVG indicates that the rate is a weighted union average rate. OH indicates the state. The next number, 0010 in the example, is an internal number used in producing the wage determination. 08/29/2014 indicates the survey completion date for the classifications and rates under that identifier.

A UAVG rate will be updated once a year, usually in January of each year, to reflect a weighted average of the current negotiated/CBA rate of the union locals from which the rate is based.

WAGE DETERMINATION APPEALS PROCESS

- 1.) Has there been an initial decision in the matter? This can be:
- * an existing published wage determination
- * a survey underlying a wage determination
- * a Wage and Hour Division letter setting forth a position on a wage determination matter
- * a conformance (additional classification and rate) ruling

On survey related matters, initial contact, including requests for summaries of surveys, should be with the Wage and Hour Regional Office for the area in which the survey was conducted because those Regional Offices have responsibility for the Davis-Bacon survey program. If the response from this initial contact is not satisfactory, then the process described in 2.) and 3.) should be followed.

With regard to any other matter not yet ripe for the formal process described here, initial contact should be with the Branch of Construction Wage Determinations. Write to:

Branch of Construction Wage Determinations Wage and Hour Division U.S. Department of Labor 200 Constitution Avenue, N.W. Washington, DC 20210

2.) If the answer to the question in 1.) is yes, then an interested party (those affected by the action) can request review and reconsideration from the Wage and Hour Administrator (See 29 CFR Part 1.8 and 29 CFR Part 7). Write to:

Wage and Hour Administrator U.S. Department of Labor 200 Constitution Avenue, N.W. Washington, DC 20210

The request should be accompanied by a full statement of the interested party's position and by any information (wage payment data, project description, area practice material, etc.) that the requestor considers relevant to the issue.

3.) If the decision of the Administrator is not favorable, an interested party may appeal directly to the Administrative Review Board (formerly the Wage Appeals Board). Write to:

Administrative Review Board U.S. Department of Labor 200 Constitution Avenue, N.W. Washington, DC 20210

4.) All decisions by the Administrative Review Board are final.

END OF GENERAL DECISION"

Fringe benefit amounts are applicable for all hours worked except when otherwise noted.

No laborer, workman or mechanic shall be paid at a rate less than that of a Journeyman except those classified as bona fide apprentices.

Apprentices or trainees shall be permitted to work as such subject to Administrative Regulations adopted by the Commissioner of Workplace Standards. Copies of these regulations will be furnished upon request from any interested person.

Before using apprentices on the job the contractor shall present to the Contracting Officer written evidence of registration of such employees in a program of a State apprenticeship and training agency approved and recognized by the U. S. Bureau of Apprenticeship and Training. In the absence of such a State agency, the contractor shall submit evidence of approval and registration by the U. S. Bureau of Apprenticeship and Training.

The contractor shall submit to the Contracting Officer, written evidence of the established apprenticeship-journeyman ratios and wage rates in the project area, which will be the basis for establishing such ratios and rates for the project under the applicable contract provisions.

TO: EMPLOYERS/EMPLOYEES

PREVAILING WAGE SCHEDULE:

The wages indicated on this wage schedule are the least permitted to be paid for the occupations indicated. When an employee works in more than one classification, the employer must record the number of hours worked in each classification at the prescribed hourly base rate.

OVERTIME:

Overtime is to be paid to an employee at a rate not less than one and one-half times the basic rate of pay for all hours worked in excess of forty (40) hours in such workweek. Wage violations or questions should be directed to the designated Engineer or the undersigned.

Director Division of Construction Procurement Frankfort, Kentucky 40622 502-564-3500 GRAYSON COUNTY NHPP 0021 (052)

NOTICE OF REQUIREMENT FOR AFFIRMATIVE ACTION TO ENSURE EQUAL EMPLOYMENT OPPORTUNITY (Executive Order 11246)

- 1. The Offeror's or Bidder's attention is called to the "Equal Opportunity Clause" and the "Standard Federal Equal Employment Specifications" set forth herein.
- 2. The goals and timetables for minority and female participation, expressed in percentage terms for the Contractor's aggregate work force in each trade on all construction work in the covered area, are as follows:

| GOALS FOR MINORITY | GOALS FOR FEMALE |
|--------------------|------------------|
| PARTICIPATION | PARTICIPATION IN |
| IN EACH TRADE | EACH TRADE |
| | |
| 9.6% | 6.9% |

These goals are applicable to all the Contractor's construction work (whether or not it is Federal or federally-assisted) performed in the covered area. If the contractor performs construction work in a geographical area located outside of the covered area, it shall apply the goals established for such geographical area where the work is actually performed. With regard to this second area, the contractor also is subject to the goals for both its federally involved and non-federally involved construction.

The Contractor's compliance with the Executive Order and the regulations in CFR Part 60-4 shall be based on its implementation of the Equal Opportunity Clause, specific affirmative action obligations required by the specifications set forth in 41 CFR 60-4, 3(a), and its efforts to meet the goals. The hours of minority and female employment and training must be substantially uniform throughout the length of the contract, and in each trade, and the contractor shall make a good faith effort to employ minorities and women evenly on each of its projects. The transfer of minority or female employees or trainees from Contractor to Contractor or from project to project for the sole purpose of meeting the Contractor's goals shall be a violation of the contract, the Executive Order and the regulations in 41 CFR Part 60-4. Compliance with the goals will be measured against the total work hours performed.

3. The Contractor shall provide written notification to the Director of the Office of Federal Contract Compliance Programs within ten (10) working days of award of any construction subcontract in excess of \$10,000.00 at any tier for construction work under the contract resulting from this solicitation. The notification shall list the name, address and telephone number of the subcontractor; employer identification number of the subcontractor; estimated dollar amount of the subcontract; estimated starting and completion dates of the subcontract; and the geographical area in which the subcontract is to be performed. The notification shall be mailed to:

Evelyn Teague, Regional Director Office of Federal Contract Compliance Programs 61 Forsyth Street, SW, Suite 7B75 Atlanta, Georgia 30303-8609

4. As used in this Notice, and in the contract resulting from this solicitation, the "covered area" is Grayson County.

PART IV

INSURANCE

Refer to *Kentucky Standard Specifications for Road and Bridge Construction*,

current edition

PART V

BID ITEMS

Contract ID: 201301 Page 140 of 141

Page 1 of 2

201301

PROPOSAL BID ITEMS

Report Date 8/31/20

Section: 0001 - PAVING

| LINE | BID CODE | ALT DESCRIPTION | QUANTITY | UNIT | UNIT PRIC | FP | AMOUNT |
|------|-----------------|---|-----------|------|------------------|----|---------------|
| 0010 | 00001 | DGA BASE | 4,270.00 | TON | | \$ | |
| 0020 | 00100 | ASPHALT SEAL AGGREGATE | 165.00 | TON | | \$ | |
| 0030 | 00103 | ASPHALT SEAL COAT | 20.00 | TON | | \$ | |
| 0040 | 00194 | LEVELING & WEDGING PG76-22 | 2,856.00 | TON | | \$ | |
| 0050 | 00216 | CL3 ASPH BASE 1.00D PG76-22 | 903.00 | TON | | \$ | |
| 0060 | 00301 | CL2 ASPH SURF 0.38D PG64-22 | 3,382.00 | TON | | \$ | |
| 0070 | 00336 | CL3 ASPH SURF 0.38A PG76-22 | 9,468.00 | TON | | \$ | |
| 0800 | 02676 | MOBILIZATION FOR MILL & TEXT | 1.00 | LS | | \$ | |
| 0090 | 02677 | ASPHALT PAVE MILLING & TEXTURING | 13,260.00 | TON | | \$ | |
| 0100 | 20071EC | JOINT ADHESIVE | 73,920.00 | LF | | \$ | |
| 0110 | 20509ED | BLOW UP/RELIEF JOINT | 3,195.00 | SQYD | | \$ | |
| 0120 | 24970EC | ASPHALT MATERIAL FOR TACK NON- TRACKING | 63.00 | TON | | \$ | |

Section: 0002 - ROADWAY

| LINE | BID CODE | ALT DESCRIPTION | QUANTITY | UNIT | UNIT PRIC | FP | AMOUNT |
|------|----------|---|-----------|------|------------------|----|--------|
| 0130 | 00078 | CRUSHED AGGREGATE SIZE NO 2 | 1,397.00 | TON | | \$ | |
| 0140 | 01005 | PERFORATED PIPE EDGE DRAIN-4 IN | 18,000.00 | LF | | \$ | |
| 0150 | 01010 | NON-PERFORATED PIPE-4 IN | 780.00 | LF | | \$ | |
| 0160 | 01015 | INSPECT & CERTIFY EDGE DRAIN SYSTEM | 1.00 | LS | | \$ | |
| 0170 | 01020 | PERF PIPE HEADWALL TY 1-4 IN | 9.00 | EACH | | \$ | |
| 0180 | 01024 | PERF PIPE HEADWALL TY 2-4 IN | 9.00 | EACH | | \$ | |
| 0190 | 01028 | PERF PIPE HEADWALL TY 3-4 IN | 9.00 | EACH | | \$ | |
| 0200 | 01740 | CORED HOLE DRAINAGE BOX CON-4 IN | 9.00 | EACH | | \$ | |
| 0210 | 01982 | DELINEATOR FOR GUARDRAIL MONO DIRECTIONAL WHITE | 46.00 | EACH | | \$ | |
| 0220 | 02159 | TEMP DITCH | 9,240.00 | LF | | \$ | |
| 0230 | 02160 | CLEAN TEMP DITCH | 4,620.00 | LF | | \$ | |
| 0240 | 02367 | GUARDRAIL END TREATMENT TYPE 1 | 6.00 | EACH | | \$ | |
| 0250 | 02369 | GUARDRAIL END TREATMENT TYPE 2A | 4.00 | EACH | | \$ | |
| 0260 | 02381 | REMOVE GUARDRAIL | 5,750.00 | LF | | \$ | |
| 0270 | 02469 | CLEAN SINKHOLE | 1.00 | EACH | | \$ | |
| 0280 | 02562 | TEMPORARY SIGNS | 800.00 | SQFT | | \$ | |
| 0290 | 02575 | DITCHING AND SHOULDERING | 18,480.00 | LF | | \$ | |
| 0300 | 02603 | FABRIC-GEOTEXTILE CLASS 2 | 18.00 | SQYD | | \$ | |
| 0310 | 02650 | MAINTAIN & CONTROL TRAFFIC | 1.00 | LS | | \$ | |
| 0320 | 02671 | PORTABLE CHANGEABLE MESSAGE SIGN | 4.00 | EACH | | \$ | |
| 0330 | 02696 | SHOULDER RUMBLE STRIPS | 73,920.00 | LF | | \$ | |
| 0340 | 02703 | SILT TRAP TYPE A | 2.00 | EACH | | \$ | |
| 0350 | 02704 | SILT TRAP TYPE B | 2.00 | EACH | | \$ | |
| 0360 | 02705 | SILT TRAP TYPE C | 2.00 | EACH | | \$ | |
| 0370 | 02706 | CLEAN SILT TRAP TYPE A | 2.00 | EACH | | \$ | |
| 0380 | 02707 | CLEAN SILT TRAP TYPE B | 2.00 | EACH | | \$ | |
| 0390 | 02708 | CLEAN SILT TRAP TYPE C | 2.00 | EACH | | \$ | |
|)400 | 02726 | STAKING | 1.00 | LS | | \$ | |

Contract ID: 201301 Page 141 of 141

201301

PROPOSAL BID ITEMS

Report Date 8/31/20

Page 2 of 2

| LINE | BID CODE | ALT | DESCRIPTION | QUANTITY | UNIT | UNIT PRIC | FP | AMOUNT |
|------|----------|-----|--|--------------|------|------------------|----|-------------|
| 0410 | 02775 | | ARROW PANEL | 2.00 | EACH | | \$ | |
| 0420 | 05950 | | EROSION CONTROL BLANKET | 6,000.00 | SQYD | | \$ | |
| 0430 | 05952 | | TEMP MULCH | 6,453.00 | SQYD | | \$ | |
| 0440 | 05953 | | TEMP SEEDING AND PROTECTION | 4,840.00 | SQYD | | \$ | |
| 0450 | 05963 | | INITIAL FERTILIZER | .90 | TON | | \$ | |
| 0460 | 05964 | | MAINTENANCE FERTILIZER | .50 | TON | | \$ | |
| 0470 | 05985 | | SEEDING AND PROTECTION | 9,680.00 | SQYD | | \$ | |
| 0480 | 05992 | | AGRICULTURAL LIMESTONE | 6.00 | TON | | \$ | |
| 0490 | 06401 | | FLEXIBLE DELINEATOR POST-M/W | 242.00 | EACH | | \$ | |
| 0500 | 06511 | | PAVE STRIPING-TEMP PAINT-6 IN | 166,320.00 | LF | | \$ | |
| 0510 | 06542 | | PAVE STRIPING-THERMO-6 IN W | 46,200.00 | LF | | \$ | |
| 0520 | 06543 | | PAVE STRIPING-THERMO-6 IN Y | 36,960.00 | LF | | \$ | |
| 0530 | 06549 | | PAVE STRIPING-TEMP REM TAPE-B | 9,000.00 | LF | | \$ | |
| 0540 | 06550 | | PAVE STRIPING-TEMP REM TAPE-W | 3,600.00 | LF | | \$ | |
| 0550 | 06551 | | PAVE STRIPING-TEMP REM TAPE-Y | 3,600.00 | LF | | \$ | |
| 0560 | 10020NS | | FUEL ADJUSTMENT | 25,853.00 | DOLL | \$1.00 | \$ | \$25,853.00 |
| 0570 | 10030NS | | ASPHALT ADJUSTMENT | 64,935.00 | DOLL | \$1.00 | \$ | \$64,935.00 |
| 0580 | 20758ED | | REMOVE AND RESET PERF PIPE HEADWALL | 1.00 | EACH | | \$ | |
| 0590 | 21802EN | | G/R STEEL W BEAM-S FACE (7 FT POST) | 5,450.00 | LF | | \$ | |
| 0600 | 24489EC | | INLAID PAVEMENT MARKER | 462.00 | EACH | | \$ | |
| 0610 | 24781EC | | INTELLIGENT COMPACTION FOR ASPHALT | 15,706.00 | TON | | \$ | |
| 0620 | 24891EC | | PAVE MOUNT INFRARED TEMP EQUIPMENT | 1,032,777.00 | SF | | \$ | |
| 0630 | 24986EC | | HMA ELECTRONIC DELIVERY MGMT SYSTEM | 1.00 | LS | | \$ | |
| 0640 | 40030 | | TEMPORARY SILT FENCE | 9,240.00 | LF | | \$ | |

Section: 0003 - DRAINAGE

| LINE | BID CODE | ALT | DESCRIPTION | QUANTITY | UNIT | UNIT PRIC | FP | AMOUNT |
|------|----------|-----|------------------------------------|----------|------|------------------|----|--------|
| 0650 | 00464 | | CULVERT PIPE-24 IN | 24.00 | LF | | \$ | |
| 0660 | 01208 | | PIPE CULVERT HEADWALL-24 IN | 1.00 | EACH | | \$ | |
| 0670 | 01310 | | REMOVE PIPE | 24.00 | LF | | \$ | |
| 0680 | 02165 | | REMOVE PAVED DITCH | 1,960.00 | SQYD | | \$ | |
| 0690 | 02484 | | CHANNEL LINING CLASS III | 2,614.00 | TON | | \$ | |
| 0700 | 02625 | | REMOVE HEADWALL | 1.00 | EACH | | \$ | |
| 0710 | 22660EN | | REPLACE GRATE | 1,433.00 | LB | | \$ | |
| 0720 | 24863EC | | PVC FOLD AND FORM PIPE LINER-24 IN | 171.00 | LF | | \$ | |

Section: 0004 - DEMOBILIZATION &/OR MOBILIZATION

| LINE | BID CODE | ALT | DESCRIPTION | QUANTITY | UNIT | UNIT PRIC | FP | AMOUNT |
|------|----------|-----|----------------|----------|------|------------------|----|--------|
| 0730 | 02568 | | MOBILIZATION | 1.00 | LS | | \$ | |
| 0740 | 02569 | | DEMOBILIZATION | 1.00 | LS | | \$ | |