

# KYTC District 6 Pesticide Discharge Management Plan

2015

for KPDES Permit KYG99



Developed by:
Kentucky Transportation Cabinet,
Division of Maintenance
and the Division of
Environmental Analysis

## Pesticide Discharge Management Plan (PDMP)

#### For KPDES KYG99

**KYTC District 6** 

State Maintained Highways and Rights-of-Way in Boone, Bracken, Campbell, Carroll, Gallatin, Grant, Harrison, Kenton, Owen, Pendleton, and Robertson Counties

421 Buttermilk Pike

Ft. Mitchell, KY 41017

### Decision-maker(s):

KYTC District 6
Robert Hans, Chief District Engineer
421 Buttermilk Pike
Ft. Mitchell, KY 41017
859-341-2700

## PDMP Contact(s):

KYTC District 6
Richard Gater, Roadside Environment District Administrator
911 South Main Street
Williamstown, KY 41097
859-824-4581/859-445-9281

## **PDMP Preparation Date:**

**November 2015** 

#### **TABLE OF CONTENTS**

SECTION 1:	OPERATOR INFORMATION	. 3
SECTION 2:	PDMP TEAM	4
SECTION 3:	PROBLEM IDENTIFICATION  3.1 Pest Problem Description  3.2 Action Threshold(s)  3.3 General Location Map  3.4 Water Quality Standards	. 9 10
SECTION 4:	PEST MANAGEMENT OPTIONS EVALUATION	12
SECTION 5:	RESPONSE PROCEDURES 5.1 Spill Response Procedures	
SECTION 6:	DOCUMENTATION TO SUPPORT ELIGIBILITY CONSIDERATIONS UNDER OTHER FEDERAL LAWS	17
SECTION 7:	SIGNATURE REQUIREMENTS	18
SECTION 8:	PDMP PLAN MODIFICATIONS	19
SECTION 9:	PDMP AVAILABILITY	20
EXHIBITS		

**ATTACHMENTS** 

November 2015 Page 2 of 20

#### **SECTION 1: OPERATOR INFORMATION**

1.	Provid	Provide a brief description of the Pest Management Area(s).				
	The Pest Management Areas for District Eight are the state maintained highways and rights-of-way in Boone, Bracken, Campbell, Carroll, Gallatin, Grant, Harrison, Kenton, Owen, Pendleton, and Robertson counties. These are shown in <b>Exhibit 1</b> , <i>Map of Kentucky</i> and <b>Exhibit 2</b> , <i>District Map</i> .					
2.	Identify the Pesticide Use Patterns for this Pest Management Area that triggers the requirement to develop a Pesticide Discharge Management Plan. (Check all that apply).					
	<b>NOTE</b> : Decision-makers, that are a large entity, are required to develop a PDMP.					
		Mosquitoes and Other Flying Insect Pests Weeds and Algae		Animal Pests Forest Canopy Pests		
3.	Operator Type (check one):					
		Federal government State government Local government Mosquito control district (or similar) Irrigation control district (or similar) Weed control district (or similar) Other (provide brief description of type of Opera	ator):			

November 2015 Page 3 of 20

#### **SECTION 2: PDMP TEAM**

1. Decision-maker: Any entity with control over the decision to perform pesticide applications including the ability to modify those decisions.

Company or Organization Name: KYTC District 6
Name: Rob Hans

Address: 421 Buttermilk Pike
City, State, Zip Code: Ft. Mitchell, KY 41017

Telephone Number: 859-341-2700

Email Address: Robert.Hans@ky.gov

Fax Number: 859-341-3661 Area of Control (if more than one Operator at site):

2. PDMP Contact: Person(s) who should be contacted regarding PDMP questions.

Company or Organization Name: KYTC District 6
Name: Richard Gater

Address: 911 South Main Street
City, State, Zip Code: Williamstown, KY 41097

Telephone Number: 859-824-4581

Email Address: <u>Richard.Gater@ky.gov</u>

Fax Number: 859-824-6346 Area of Control (if more than one Operator at site):

See District PDMPs.

3. PDMP Preparer: Person(s) responsible for developing and revising the PDMP.

Company or Organization Name: KYTC Division of Maintenance and Division of

**Environmental Analysis** 

Name: Mike A. Smith, Roadside Environment State

Administrator

Address: 200 Mero Street
City, State, Zip Code: Frankfort, KY 40622
Telephone Number: 502-564-4556

Email Address: <u>MikeA.Smith@ky.gov</u>

Fax Number: 502-564-3532 Area of Control (if more than one Operator at site):

See District PDMPs.

November 2015 Page 4 of 20

#### **SECTION 2: PDMP TEAM**

#### 4. Please include any additional team members and their responsibilities.

Team Member Name(s) Individual Responsibilities

Richard Gater Roadside Management and Administration

Sharon Laylock Environmental Scientist II

Vacant Superintendent I

Matt Arlinghaus Engineering Support Branch Manager

Roadside Environmental District

Administrator (REDA) Assures compliance with permits is

maintained during all aspects of selection, storage, handling and application of

pesticides.

Central Office (CO) Division of

Environmental Analysis Produces the <u>KYTC Environmental Handbook for</u>

Maintenance of Highways and Transportation Facilities (Environmental Handbook) that contains basic information regarding pesticide storage and handling at facilities and guidance in the event of a spill and fact sheets for proper storing, handling, delivery and use of pesticides.

CO Division of Maintenance

Roadside Environment Branch Develops statewide roadside vegetation management programs, develops contracts for

pesticide materials and pesticide application services, develops specifications for pesticide application equipment, supervises the UK Vegetation Management Research Program, conducts pesticide test trials, and provides pesticide recommendations and other technical

expertise for the REDAs.

David Cornett Assistant Director of Maintenance and State

Roadside Manager; supervises District

Liaisons.

November 2015 Page 5 of 20

#### **SECTION 2: PDMP TEAM**

Roadside State Administrator Responsible for establishing guidelines and

procedures for storing, handling and using pesticides for Vegetation Management (See the Kentucky Transportation Cabinet (KYTC) Pesticide Manual and Maintenance

Manual).

Mike A. Smith Roadside Environment Branch District Liaison

for Districts 5, 6, 10 and 12.

John Mucci Roadside Environment Branch District Liaison

for Districts 3, 4, 7, and 9.

Steven Kempf Roadside Environment Branch District Liaison

for Districts 1, 2, 8, and 11.

**Exhibit 1** shows a <u>map of Kentucky</u> with the 12 district offices and their counties and depicts how the KYTC is organized geographically. **Exhibit 2** is a <u>map of the district</u> being addressed in this particular PDMP and more clearly shows the counties and the significant roadways.

November 2015 Page 6 of 20

#### 3.1 PEST PROBLEM DESCRIPTION

#### 1. Provide a brief summary of the pest problem in the table.

SUMMARY OF THE PEST PROBLEM						
TARGET PEST(S)		DATA SOURCE (e.g. Survey Conducted in 2010)				
Note: Use Common	SOURCE OF THE PEST PROBLEM					
Name						
Noxious Weeds	Statutory Requirement	Historical Pests				
Nuisance Weeds	Highway Safety	Integrated Roadside Vegetation				
Exotic Invasive Plants	Highway Construction and	Management Plans (IRVM)				
Trees and Brush	Maintenance	Pesticide Field Reports				
	Highway Beautification	Windshield Surveys				
		Citizen Complaints				
		Exotic Plant Invasions				
		Early Detection & Distribution				
		(EDD) Maps				

#### 2. Provide a brief description of the pest problem.

Noxious weeds, nuisance weeds, exotic invasive plants, and trees and brush are all pests targeted by the Kentucky Transportation Cabinet. The Noxious Weed Law <u>KRS 176.051</u> requires KYTC to control the following eleven designated weed species on highway rights-of-way:

- Nodding (Musk) Thistle
- Canada Thistle
- Johnson Grass
- Giant Foxtail
- Multi-Flora Rose
- Marestail
- Poison Hemlock
- Kudzu
- Japanese Knotweed
- Amur Honeysuckle
- Common Teasel

Nuisance weeds are defined as any plant species whose presence is incompatible with the right-of-way vegetation management zone where it is located. Since it is theoretically possible for any plant species to be considered a nuisance weed in a given setting, it would not be practical to list all nuisance weeds.

Exotic invasive plants are not native to Kentucky. They have been documented to reproduce and spread aggressively into both natural and disturbed areas including highway rights-of-way where they invade and displace desirable vegetation and whose presence is a threat to biological diversity and environmental quality. See **Exhibit 3**, the official **Kentucky Exotic Pest Plant List**.

November 2015 Page 7 of 20

#### 3.1 PEST PROBLEM DESCRIPTION

Trees and brush encroaching onto highway rights-of-way reduce motorist visibility, may become hazardous and fall into the roadway, damage bridges and embankments, limit the effectiveness of deicing chemicals, and are obstacles in roadway recovery zones.

Since there are hundreds of species of trees and brush that can encroach on highway rights-of-way, it is not practical to list the species.

Guidelines for weed & brush control are shown in **Exhibit 4**, **MAIN-703**, **Roadside Agronomy Program**.

November 2015 Page 8 of 20

#### 3.2 ACTION THRESHOLD(S)

1. Provide a brief summary of the action threshold(s) in the table.

SUMMARY OF ACTION THRESHOLD(S)							
TARGET PEST(S)	ACTION THRESHOLD(S)						
Noxious Weeds	These are based upon prior surveys and						
Nuisance Weeds	experience to properly maintain the KYTC						
Exotic Invasive Plants	maintained highways for safety, usability &						
Trees and Brush	aesthetics.						

- 2. Provide a brief description of the action threshold(s).
  - **Pest Management Objective**: Safety, highway usability and aesthetics.
  - **Target Pest**: See the list in **Section 3.1**.
  - Action Threshold: See statement in table above.
  - **Basis for the action threshold**: Line of sight is one basis for vegetation along roadside and rights-of-way.
  - **Method to determine when the action threshold has been met**: Test drive the road to confirm line of sight improvement and compliance.

November 2015 Page 9 of 20

#### **3.3 GENERAL LOCATION MAP**

A general location map for District Six is presented in **Exhibit 1**, *Map of Kentucky* and **Exhibit 2**, *District Map*.

November 2015 Page 10 of 20

#### **3.4 WATER QUALITY STANDARDS**

There are five Tier 3 Waters per our review of the Environmental Protection Agency (EPA) provided listing. Kentucky has Special Use Waters that must be protected from all pollution including pesticides. Both Tier 3 Waters and Special Use Waters of the Commonwealth are delineated in <u>401KAR 10:026</u> and 10:030.

There are no waters of the Commonwealth that are impaired for the pesticides used or their degradates.

The location of the waters of the Commonwealth, including wetlands that could reasonably be impacted by our application of pesticides as depicted in **Sections 3** and **4** are illustrated in **Exhibit 5**, **Kenton County Pesticide PDMP Waterways Map** and are stored electronically for each of the counties at the following KYTC location:

S:\Projects\Enviro\DEA\_Share\PesticidePermit\COUNTIES.

These Waters are also shown in Projectwise which may be accessed at:

ProjectwiseExplorer>KYTC-Main>Documents>CentralOffice>EnvironmentalAnalysis>KYDPES KYG99>CountyMaps>District 1-12.

Central office and district team members may request electronic access to the location maps through the <u>CO Division of Environmental Analysis</u>.

Location maps for Outstanding National Resource Waters, Outstanding State Resource Waters (OSRW) and other Special Use Waters may also be found on the Kentucky Division of Water website.

November 2015 Page 11 of 20

#### **SECTION 4: PEST MANAGEMENT OPTIONS EVALUATION**

- 1. Provide a brief description of the pest management options (include impact to water quality, impact to non-target organisms, feasibility, cost effectiveness and any relevant previous Pest Management Measures).
  - Target Pest: Noxious Weeds, Nuisance Weeds, Exotic Invasive Plants, Trees and Brush
  - No Action: Due to the statutory requirement, this is not an option regarding noxious weeds, but there are circumstances where no action is taken to control nuisance weeds, exotic invasive plants, and trees and brush. Factors which may influence this decision are availability of effective controls, funding, staffing, local acceptance of pesticide use, target species prioritization, traffic control requirements, and level of infestation. The impact to water quality and non-target organisms of taking no action is not necessarily nominal. Uncontrolled spread of noxious weeds, nuisance weeds, and exotic invasive plants may completely alter the ecosystem to the point where soil erosion may occur and critical habitat is lost. This option may be feasible in the short-term for these species, but much greater costs will be incurred in future years once infestations are established. There are examples of such experiences in the history of KYTC where a short-term pause in vegetation management had detrimental effects.

Policies governing the KYTC roadside vegetation maintenance program including the pesticide, mowing, tree and brush, and pesticide training programs and sprayer equipment operation are covered in MAIN-700.

KYTC Districts are required to submit an annual plan for maintenance of all vegetation. See <u>MAIN-702</u>, <u>Vegetation Management</u>: <u>Planning</u> (Exhibit 6) and <u>Sample Vegetation Management Plan</u> (Attachment A).

- Prevention: This is an important component of KYTC's integrated roadside vegetation management program which includes several measures to prevent the spread of noxious weeds, nuisance weeds, exotic invasive plants, trees and brush. Proper maintenance of a healthy roadside turf through the use of timely mowing, fertilization, seeding, and herbicide application is the best prevention for spread of noxious weeds, nuisance weeds, exotic invasive plants, trees and brush. Contract mowing sanitation requirements, use of cellulose fiber mulches instead of straw, use of pre-emergence herbicides, and use of high quality seed for vegetation establishment are all preventative controls used by the Department. Preventative measures can be very cost effective with little to no impact on water quality and non-target organisms and have historically been successful.
- Mechanical/Physical Methods: Right-of-way mowing is KYTC's primary mechanical method of weed control. Tillage and cultivation are used to a very limited extent, but only on wildflower establishment sites. Mechanical methods such as right-of-way mowing are the most expensive, may encourage soil erosion, disrupt both plant and animal non-target organisms and are the least sustainable of all control methods.

November 2015 Page 12 of 20

#### **SECTION 4: PEST MANAGEMENT OPTIONS EVALUATION**

- **Cultural Methods**: The use of KY 31 Tall Fescue, a vigorous and aggressive turfgrass species along with a good fertilization program is KYTC's primary cultural control method. Cultural methods have moderate impact on water quality, non-target species, are moderately expensive and have a long history of success.
- Biological Control Agents: KYTC has facilitated the release of insect biological agents for both nodding thistle and purple loosestrife. The effectiveness of these varies from location to location, but they have made a significant impact on reducing nodding thistle populations. These are very low cost methods that have a low impact on non-target species with no impact on water quality and a history of good success.
- **Pesticides**: Pesticides are a moderately expensive, cost-effective control method that when used properly have minimal impact on water quality and non-target species with a history of good success. Guidance on the administration, use, and application of pesticides and MSDS sheets for all pesticides KYTC utilizes in its vegetation management program may be found at on the CO Division of Maintenance Roadside Environment Branch website.
- 2. Provide a summary of Pest Management Measures that will be or are implemented to meet the technology-based effluent limitations.

**Target Pest:** Noxious Weeds

**Pest Management Measures**: The use of strategically-timed mechanical mowing, mowing equipment sanitation, use of weed-free seed in turfgrass establishment, insect biological control, mechanical ditch maintenance, and policies are all measures utilized by KYTC to minimize the need for herbicide applications.

Target Pest: Nuisance Weeds

**Pest Management Measures**: The use of strategically-timed mechanical mowing, mowing equipment sanitation, use of weed-free seed in turfgrass establishment, insect biological control, mechanical ditch maintenance, and policies are all measures utilized by KYTC to minimize the need for herbicide applications.

**Target Pest:** Exotic Invasive Plants

**Pest Management Measures**: The use of strategically-timed mechanical mowing, mowing equipment sanitation, use of weed-free seed in turfgrass establishment, insect biological control, mechanical ditch maintenance, and policies are all measures utilized by KYTC to minimize the need for herbicide applications.

November 2015 Page 13 of 20

#### **SECTION 4: PEST MANAGEMENT OPTIONS EVALUATION**

Target Pest: Trees and Brush

**Pest Management Measures**: The use of strategically-timed mechanical mowing, mechanical removal methods, mowing equipment sanitation, use of weed-free seed in turfgrass establishment, insect biological control, mechanical ditch maintenance, proper right-of-way tree species selection, and policies are all measures utilized by KYTC to minimize the need for herbicide applications.

November 2015 Page 14 of 20

#### **SECTION 5: RESPONSE PROCEDURES**

#### 5.1 SPILL RESPONSE PROCEDURES

#### **Spill Containment**

Spill containment shall follow the procedures as prescribed in the <a href="KYTC Environmental Handbook">KYTC Environmental Handbook</a>, <a href="MAIN-700">MAIN-700 of the Maintenance Guidance Manual</a> and Exhibit 7, Spill Response Plan includes parts (A), <a href="Pesticide Spill Emergency Contacts List">Pesticide Spill Emergency Contacts List</a>, (B) Spill Response Fact Sheets, and (C) Spill or Pollution <a href="Documentation and Reporting">Documentation and Reporting</a>.

KYTC applicators are properly trained and certified in compliance with the Federal Insecticide Fungicide, and Rodenticide Act (FIFRA). Pesticide manufacturer labels as well as the Material Safety Data Sheets (MSDS) are used to determine proper use of personal protective equipment (PPE) and apparel, how to properly apply the pesticide, how to detect a spill or Adverse Incident (AI), and how to apply the absorbent materials provided in our spill kits to mitigate any environmental damage due to a spill. Spill response and cleanup would be contracted out to qualified contractors if the Office of Safety and Health Administration (OSHA) trained HazMat responders are required to handle pesticides with hazardous "active ingredients" listed. In general, the following thresholds shall be used to determine when a HazMat spill cleanup contractor that meets all applicable regulatory requirements, including the OSHA 29CFR1910.120 training requirements, should be called in to cleanup a pesticide spill. These thresholds are: (1) All pesticide tank mix spills greater than 25 gallons, and (2) all pesticide concentrate spills greater than 5 gallons. As always, the information provided in the Label and MSDS for each pesticide should be followed prior to responding to a spill to prevent it's discharging into the Waters of the Commonwealth and prior to cleanup and remediation of the contaminated materials associated with the spill.

The Spill Response Team will consist of the applicator, County Superintendent I or II, REDA, Section Supervisor (or designee) and the Section Engineer. Each district has a Facility Maintenance Environmental Coordinator (FMEC) that may be appointed to this team. Each district Section Supervisor has three to four counties within their district. The Spill Response Plan for each district will incorporate the procedures set forth in the above referenced documents (Exhibit 7). The Applicators that apply various pesticides under the auspices of the Section Supervisor and the REDA are trained on how to and when not to respond when OSHA trained HazMat responders are required. Notification and containment procedures should be specific to how the pesticide operation in each county is organized and how this fits into the overall organization of the district and how the districts are organized in KYTC Department of Highways.

All of the critical elements for spill response procedures and a description of our pesticide spill kits are included in one of the KYTC training programs entitled *Pesticide Spill Response* (Exhibit 8).

#### **Spill Notification**

Districts should use the *Pesticide Spill Emergency Contacts List*, Exhibit 7 (A) to notify personnel of pesticide spills. Each district shall follow the guidelines shown in Exhibit 7 (B), *Spill Response Fact Sheets* (5.1, 2005 edition and 5.3, 2008 edition) of the <u>KYTC Environmental Handbook</u>.

November 2015 Page 15 of 20

#### **SECTION 5: RESPONSE PROCEDURES**

#### **5.1 SPILL RESPONSE PROCEDURES**

For pesticide spills exceeding reportable quantities (See <u>40 CFR 302</u> and the *Pesticides Reportable Quantities List*, Exhibit 9) or into or next to the Waters of the Commonwealth, the Applicator (or witness) will first attempt to prevent or minimize the spill's entrance to or impact on the waterway, if they can safely do so then immediately contact the Spill Response Team to provide the details of the spill as well as other information required by FIFRA.

November 2015 Page 16 of 20

#### **SECTION 5: RESPONSE PROCEDURES**

#### **5.2 ADVERSE INCIDENT RESPONSE PROCEDURES**

#### **Responding to an Adverse Incident**

An Adverse Incident (AI) is defined as a spill that includes toxic or adverse effects on non-target species due to improper application of a pesticide or an accidental incident.

An Al involving the toxic or adverse impact on the surface waters shall follow the same procedures as described in **Section 5.1**.

All Als shall be documented and reported in accordance with the <u>FIFRA</u>, <u>Section 6(a) (2)</u>, <u>Clean Water Act (CWA)</u>, and <u>40CFR part 159</u>. All Als shall be submitted to the appropriate <u>Kentucky Division of Water (KDOW)</u> Regional Office within thirty days of the incident.

#### **Notification of an Adverse Incident**

Notification of an Adverse Incident (AI) shall follow the procedure as described in **Section 5.1**. (**See Exhibit 7(A**), *Pesticide Spill Emergency Contacts List*).

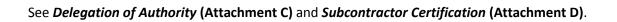
November 2015 Page 17 of 20

## SECTION 6: DOCUMENTATION TO SUPPORT ELIGIBILITY CONSIDERATIONS UNDER OTHER FEDERAL LAWS

This is <u>not required</u> by the Kentucky Division of Water (KDOW) Kentucky General Permit (KYG99). (**See Attachment B**, *KYG99 Pesticide KPDES Permit*)

November 2015 Page 18 of 20

### **SECTION 7: SIGNATURE REQUIREMENTS**



November 2015 Page 19 of 20

#### **SECTION 8: PDMP PLAN MODIFICATIONS**

Please see Exhibit 10, Annual Reports and Other Record Keeping, Exhibit 11, Corrective Action Log and Exhibit 12, PDMP Amendment Log.

November 2015 Page 20 of 20

#### **SECTION 9: PDMP AVAILABILITY**

The Pesticide Discharge Management Plan is available by contacting the Roadside Administrator and Environmental Coordinator in the District Office or the Division of Maintenance and the Department of Environmental Analysis in Central Office.

November 2015 Page 21 of 20

#### **TABLE OF EXHIBITS**

Exhibit Number	Exhibit Title	Plan Reference (pg. #)
Exhibit 1	Map of Kentucky (12 Districts)	3, 6, 10
Exhibit 2	District Map	3, 6, 10
Exhibit 3	KY Exotic Pest Plant List	7
Exhibit 4	MAIN-703, Vegetation Management: Roadside Agronomy Program	8
Exhibit 5	County Map	11
Exhibit 6	MAIN-702, Vegetation Management: Planning	12
Exhibit 7	Spill Response Plan (A) Pesticide Spill Emergency Contacts List	15
Exhibit 8	Pesticide Spill Response Training	15
Exhibit 9	Pesticides Reportable Quantities	19
Exhibit 10	Annual Reports and Other Record Keeping	19
Exhibit 11	Corrective Action Log	19
Evhihit 12	PDMP Amendment Log	10

#### **ATTACHMENTS**

Attachment A...... D-6 Vegetation Management Plan

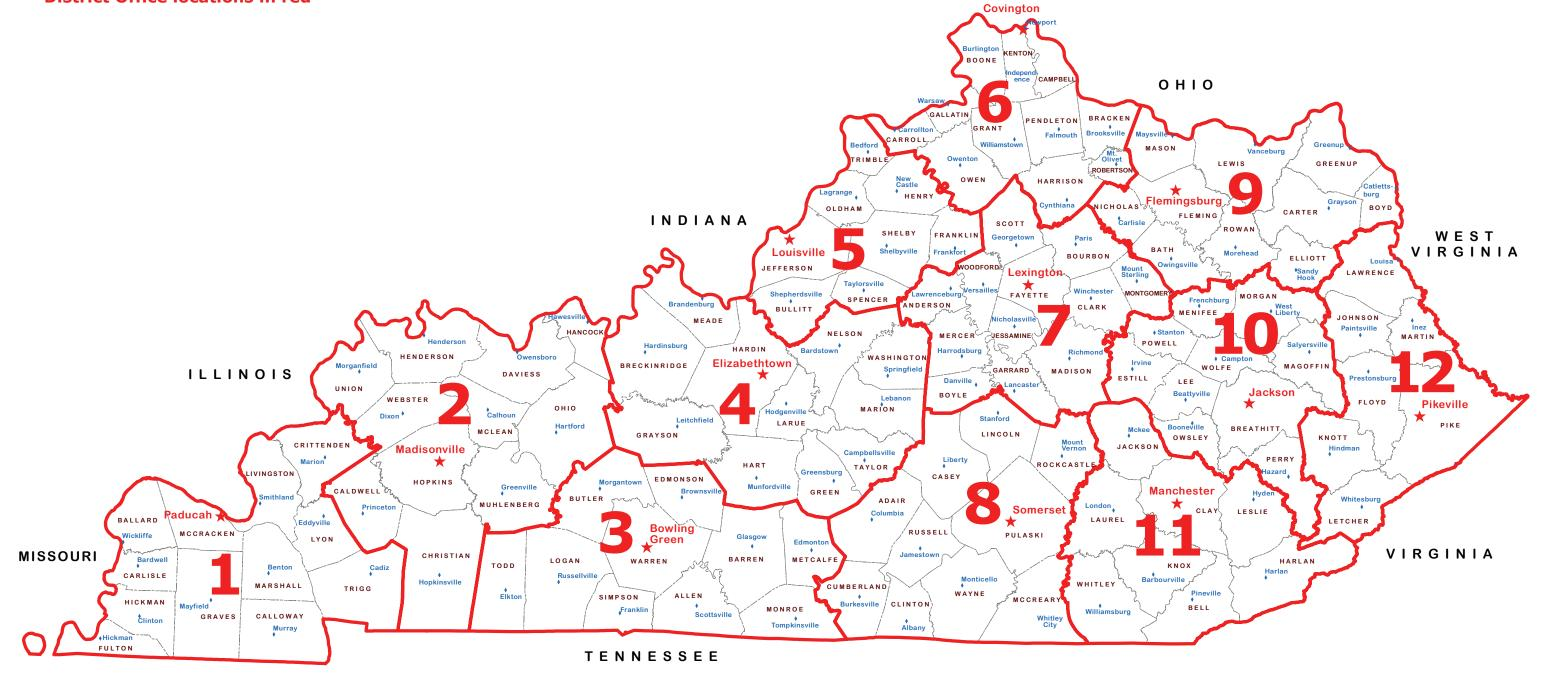
Attachment B..... KYG99 Pesticide KPDES Permit

Attachment C..... Delegation of Authority

# KENTUCKY TRANSPORTATION CABINET HIGHWAY DISTRICTS



**District Office locations in red** 







# KY-EPPC ON COLUMN St. 2000

#### **Exotic Invasive Plants of Kentucky**

2013 (Third Edition)

#### (New additions and changes are in bold)

#### 1. Severe Threat

Exotic plant species which possess characteristics of invasive species and spread easily into native plant communities and displace native vegetation; includes species which are or could become widespread in Kentucky.

#### Achyranthes japonica - Japanese chaff flower

Ailanthus altissima - tree-of-heaven

Alliaria petiolata - garlic mustard

Ampelopsis brevipedunculata - porcelain berry

Arthraxon hispidus - hairy jointgrass (moved from 2)

Carduus nutans - musk thistle

Celastrus orbiculatus - oriental bittersweet

Cirsium arvense - Canada thistle (moved from 2)

#### Clematis terniflora - leatherleaf clematis

Conium maculatum - poison hemlock

Coronilla varia (=Securigera varia) - crown vetch

Dioscorea polystachya - Chinese yam

Elaeagnus umbellata - autumn olive

Euonymus alatus - burning bush

Euonymus fortunei - wintercreeper

Festuca arundinacea (=Lolium arundinaceum) - Kentucky 31 fescue

#### Glechoma hederacea - ground ivy (moved from 2)

Lespedeza cuneata - sericea lespedeza

#### Lespedeza stipulacea (=Kummerowia) - Korean lespedeza (moved from 2)

Ligustrum sinense, L. vulgare - privet

Lonicera japonica - Japanese honeysuckle

Lonicera maackii, L. fragrantissima, L. standishii - bush honeysuckles

#### Lysimachia nummularia - moneywort

Lythrum salicaria - purple loosestrife

Melilotus alba - white sweet clover

Melilotus officinalis - yellow sweet clover

Microstegium vimineum - Japanese stiltgrass

Miscanthus sinensis - Chinese silver grass

Paulownia tomentosa - princess tree

Phragmites australis - common reed

Polygonum cuspidatum - Japanese knotweed

Pyrus calleryana - callery pear

Pueraria lobata - kudzu

Ranunculus ficaria - lesser celandine

Rhamnus cathartica - European buckthorn

Rosa multiflora - multiflora rose

Sorghum halepense - Johnson grass

Stellaria media - chickweed

#### 2. Significant Threat

Exotic plant species which possess some invasive characteristics, but have less impact on native plant communities; may have the capacity to invade natural communities along disturbance corridors, or to spread from stands in disturbed sites into undisturbed areas, but have fewer characteristics of invasive species than #1 rank.

#### Agrostis stolonifera - weeping love grass

Akebia quinata - akebia

Albizia julibrissin - mimosa

#### Alternanthera philoxeroides - alligatorweed

Berberis thunbergii - Japanese barberry

Bromus inermis - smooth brome

#### Bromus tectorum, B. japonicus - cheat grass

#### Cardiospermum halicacabum - balloon vine

Centaurea biebersteinii - spotted knapweed

Chrysanthemum leucanthemum - ox-eye daisy

#### Cirsium vulgare - bull thistle

Daucus carota - Queen Anne's lace

Dipsacus sylvestris, D. laciniata - common teasel, cutleaf teasel

Echinochloa crus-galli - barnyard grass (moved from 3)

Eleusine indica - goose grass

#### Galium pedemontanum - cleavers (moved from 3)

Hedera helix - English ivy

Hemerocallis fulva - day-lily (moved from 3)

Humulus japonicus - Japanese hops

Hydrilla verticillata - hydrilla

Lespedeza bicolor, Lespedeza thunbergii (moved from 3) - bicolor lespedeza and shrubby lespedeza

Lespedeza striata (= Kummerowia) - Kobe lespedeza

#### Medicago lupulina - black medic (moved from 3)

Mentha xpiperata - pepermint

Morus alba - white mulberry

Mosla dianthera - miniature beefsteak

#### Najas minor - water nymph

Ornithogalum umbellatum - star-of-Bethlehem

Pastinaca sativa - wild parsnip

Perilla frutescens - beefsteak

Poa compressa - Canada bluegrass (moved from 3)

Poa pratensis - Kentucky bluegrass

Polygonum cespitosum - bunchy knotweed

Polygonum persicaria - lady's thumb

Populus alba - white poplar

Potamogeton crispus - curlyleaf pondweed

Rhodotypos scandens - jetbead

Rorrippa nasturtium-aquaticum - water-cress

Rubus phoenicolasius - wineberry

Schedonorus pratensis - meadow fescue

Setaria faberi - giant foxtail

Setaria viridis - green foxtail

Spiraea japonica - Japanese spiraea

Thlaspi alliaceum - garlic peppergrass (moved from 3)

Tussilago farfara - coltsfoot

Typha xglacua - cattail

Ulmus pumila - Siberian elm

Verbascum thapsus - common mullein

Vinca minor - lesser periwinkle

#### 3. Moderate Threat

Exotic plant species which seem to principally spread and remain in disturbed corridors, not readily invading natural areas; also some agronomic weeds.

Agropyron repens - quack grass

Allium vineale - field garlic

Arctium minus - common burdock (moved from 2)

Arenaria serpyllifolia - thyme-leaf sandwort

Barbarea vulgaris - yellow rocket

Bromus arvensis, B. catharticus, B. hordeaceus, B. racemosus - field bromes

Buddleja davidii - orange-eye butterfly bush

Carduus acathoides - spiny plumeless thistle

Chenopodium album - lamb's quarters

Cichorium intybus - chicory

Commelina communis - dayflower

Convolvulus arvensis - field bindweed

Duchesnea indica - Indian strawberry

Duetzia scabra - fuzzy deutzia

Elaeagnus angustifolia, Russian olive

Eleusine indica - goose grass

Fatoua villosa - hairy crabweed

Hesperis matronalis - Dame's rocket

Holcus lanatus - velvet grass

Hypericum perforatum - common St. John's-wort

Ipomoea hederacea - ivy-leafed morning-glory (moved from 2)

Ipomoea purpurea - purple morning-glory (moved from 2)

Iris pseudoacorus - pale yellow iris

Lamium purpureum - purple deadnettle

Lamium amplexicaule - henbit

Lithospermum arvense - corn-gromwell

Lolium multiflorum - Italian rye

Lonicera xbella, L. morrowii, L. tartarica - bush honeysuckle (New- bella, moved from 1 - morrowii and tartarica)

Lotus corniculatus - birdsfoot trefoil

Mahonia bealei - leatherleaf mahonia

Mentha spicata - spearmint

Nepeta cataria - catnip

Oxalis stricta (= O. europea) - common yellow wood-sorrel

Paspalum dilatatum - dallisgrass

Phyllostachys aurea - golden bamboo

Poa annua - speargrass

Potentilla recta - sulphur five-fingers

Prunus mahalab - Mahalab cherry

Ranunculus bulbosus - bulbous buttercup

Rumex acetosella - sheep sorrel

Solanum dulcamara - bitter nightshade

Thlaspi perfoliatum - field cress

Torillis arvensis, T. japonica - hedge parsley

Wisteria sinensis, W. floribunda, W. xformosa - exotic wisterias

#### 4. Watch List

Exotic plant species that have either not been observed or well-documented in Kentucky, but have invaded native plant communities in neighboring states.

Acer platanoides - Norway maple

Allium sativum - garlic

Alnus glutinosa - European alder

Artemisia vulgaris - mugwort

Arundo donax - giant reed

Broussonetia papyrifera - paper mulberry

Didymosphenia geminata - rock snot

Egeria densa - Brasilian elodea

Eichhornia crassipes - water hyacinth

Eragrostis cilianensis - lovegrass (moved from 3)

Eragrostis curvula - weeping lovegrass

Euphorbia esula - leafy spurge

Hibiscus syriacus - rose of Sharon

Koelreuteria paniculata - golden raintree

Lactuca saligna - willowleaf lettuce (moved from 3)

Lamium maculata - spotted deadnettle

Nandina domestica - heavenly bamboo

Phellodendron amurense - Amur corktree

Polygonum perfoliatum - mile-a-minute vine

Polygonom sachalinense - giant knotweed

Quercus acutissima - sawtooth oak

Rhamnus frangula - alder buckthorn

Rubus bifrons - Himalayan berry

Setaria verticillata - bur-foxtail

Sonchus asper - spiny sowthistle

Sonchus oleraceous - annual sowthistle

Trifolium campestre, T. pratense, T. repens - clovers

Ulmus parvifolia - lacebark elm

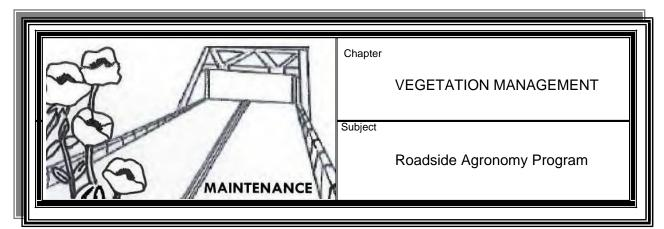
Viburnum opulus var. opulus - European highbush cranberry

Vicia cracca - bird vetch

Vicia sativa - common vetch

Vicia villosa subsp. Villosa (=V. dasycarpa) - winter vetch

Zelkova serrata - zelkova



## LANDSCAPE PLANT MAINTENANCE

The Department of Highways shall maintain landscape plantings on all roads that are the responsibility of the Department.

Any landscape plantings placed on the right of way through a permit shall be the responsibility of the permittee.

A landscape maintenance program shall include the following:

- Designation of areas where work will be performed and approximate time work will be done
- > Determination of type work to be performed
- > Selection of pesticides, if needed
- Determination of equipment needs and availability

Landscape plants shall be periodically fertilized. The Division of Maintenance may recommend the proper rates of fertilizer and approximate times of application.

All pesticides used by the Department shall be approved by the Division of Maintenance before use in the districts. The Division of Maintenance will provide the districts with proper recommendations on specific pesticides before actual application. The following pesticides may be used:

- ➤ Insecticides—In areas there insects are damaging plants, insecticides shall be applied for control.
- Fungicides—In areas where fungus diseases are damaging landscape plants, fungicides shall be applied for proper control.
- ➤ Herbicides—Where applicable, herbicides may be used around plants and in shrub beds to control weed growth. Personnel shall carefully observe proper chemical application rates so as to not injure landscape plants.

7/15 Page 1 / 10

## LANDSCAPE PLANT MAINTENANCE (CONT.)

Where practical, mulching material may be used around landscape plants, so as to retard weed growth and preserve soil moisture.

All tree stakes shall be removed during the second year of establishment. Dead plants on all projects accepted for maintenance should be removed as soon as possible.

Plants should be pruned, where needed, to ensure proper growth and development. Proper pruning techniques shall be applied as recommended by the Division of Maintenance.

#### SEEDING, PROTECTION, & FERTILIZATION

The Department shall perform proper seeding and protection techniques on roadside areas where grass or other vegetative ground cover is lacking and the potential for soil erosion is imminent. The Department may also perform proper maintenance practices to provide adequate fertility for established grass turf and other vegetative ground cover.

These seeding and protection techniques and the application of fertilizers to roadsides shall comply with the Kentucky Department of Highways' "Seeding and Protection and Fertilization Program Chart" (Exhibit MAIN 9033).

## WILDFLOWERS & NATIVE GRASSES

The Department may choose to seed wildflowers or native grasses at selected locations on highway roadsides to enhance the aesthetic value of the roadside landscape and promote habitat for pollinator species.

All wildflower and native grass species shall be approved by the Division of Maintenance before planting or seeding.

## WEED & BRUSH CONTROL

The Department shall use Integrated Roadside Vegetation Management (IRVM) to control weeds and brush on highway rights-of-way.

Once the target pest has been identified, all methods of control to include mechanical (mowing), cultural (seeding and fertilization), biological, and pesticides shall be considered. The use of pesticides shall comply with the Federal Insecticide, Fungicide, and Rodenticide Act (FIFRA); with the Kentucky Department of Agriculture Pesticide Use and Application Act (KRS 217B); with the Clean Water Act (CWA) and Endangered Species Act (ESA); and as dictated by the Kentucky Department of Highways' "Pesticide Program Chart".

Each division shall coordinate the application of pesticide products to highway roadsides with mowing operations scheduled to be performed on the same areas.

7/15 Page 2 / 10

When using pesticides to control roadside brush, maintenance personnel shall take care to allow for a minimum of discoloration. Excessive discoloration of brush should be avoided.

7/15 Page 3 / 10

## NOXIOUS WEED CONTROL

The Department shall perform proper techniques to control the following noxious weeds on all highway rights-of-way in accordance with KRS 176.051:

- Nodding (Musk) Thistle
- Canada Thistle
- Johnson Grass
- Giant Foxtail
- Multi-Flora Rose
- Japanese Knotweed
- Common Teasel
- Kudzu
- > Amur Honeysuckle
- Poison Hemlock
- Marestail

Upon written request from abutting property owners engaged in the eradication of these noxious weeds, the Department will cooperate with such abutting property owners by controlling such noxious weeds from abutting state rights-of-way.

Also, in accordance with KRS 176.051, the Department shall no later than the first week in March of each year advertise in each county, pursuant to the provisions of KRS Chapter 424, that the noxious weed control program is available. The Department shall stipulate in these advertisements the place and manner in which an interested property owner may make a written request for inclusion in the noxious weed control program.

Upon notice that a county fiscal court declares their specific county a thistle eradication area, the Department, in accordance with KRS 249.183, shall comply with the Department of Agriculture by eradicating the thistle from the highway rights-of-way in that county.

7/15 Page 4 / 10

## SELECTION OF PESTICIDES

The Division of Maintenance shall select and recommend approved pesticides for each type of application as noted in the Kentucky Department of Highways' "Pesticide Program Chart." The Division of Maintenance will provide the districts with an updated copy of the "Pesticide Program Chart" as needed.

The Division of Maintenance will prepare a Pesticide Manual available to all maintenance personnel trained in the use and handling of pesticides.

## SELECTION OF PESTICIDES (CONT.)

Maintenance employees involved in the storage, handling, use, and disposal of all pesticides and their containers shall retrieve the Label and Material Safety Data Sheet (MSDS) of each approved pesticide product from the Roadside Environment Branch website:

http://transportation.ky.gov/Maintenance/Pages/Pesticide-Labels.aspx

The storage, use, handling, and disposal of pesticides and their containers shall conform to the Federal Insecticide, Fungicide and Rodenticide Act (FIFRA) and to KRS 217B.

## RESTRICTIONS OF PESTICIDE USE

Maintenance personnel shall not apply pesticides (used for control of weeds and brush on roadsides) to the following:

- > Fence rows not on state right of way
- National forest areas, unless by permit from the National Forest Service
- Areas adjacent to susceptible crops
- Areas of standing or moving water

## APPLICATION OF PESTICIDES

Pesticide applications shall comply with federal label regulations and shall not be made until the personnel actually doing the spraying have been well informed as to the pesticide product, its mode of action, and the correct method of its application.

Before applying pesticides, the district shall adequately plan each application to assure effective control giving consideration to the stages of vegetative growth and types of vegetation present. The district shall use the "Pesticide Program Chart" to select pesticides to be used and to determine the method, rate, and timing of applications.

7/15 Page 5 / 10

Maintenance personnel shall not apply pesticides when wind velocity would move the product off target.

Each division shall coordinate spraying operations with mowing activities when both are to be performed on the same area during the year. Before undertaking mowing operations, maintenance personnel shall allow sufficient time following pesticide applications for the pesticide to be effective. If the proper amount of time cannot be allowed following an application, maintenance personnel shall mow the area first and apply the pesticide product to the vegetative regrowth when adequate growth is present.

## APPLICATION OF PESTICIDES (CONT.)

Bare ground product applications shall not deviate from the "Pesticide Program Chart" as to rates and application. Maintenance personnel shall keep the use of hand applicators to a minimum. When using hand applicators, maintenance personnel shall take care when applying to areas such as pavements, sealed shoulders, sealed traffic islands, and sign posts to prevent the product from moving off target through other applications.

Maintenance personnel shall apply pesticides for weed control as directed by the "Pesticide Program Chart". Pesticides can control woody vegetation that is 30 inches or less in height in accordance with procedures outlined in the "Pesticide Program Chart" under the Broadleaf Weed Control Section.

The control of brush with the application of selective pesticides shall be limited to those areas where brush encroachment on roadsides creates a safety sight distance problem or impedes roadside drainage. Maintenance personnel can make these applications between August 1 and the time of normal leaf drop in the fall.

Caution will be taken in the selection and application of pesticides for a minimum discoloration of brush. Excessive discoloration of brush shall be avoided.

In areas where brush is removed from roadsides by mechanical or hand cutting methods, maintenance personnel shall treat stumps with the pesticide product recommended by the "Pesticide Program Chart" to prevent resprouting.

7/15 Page 6 / 10

### GROWTH REGULATOR PESTICIDES

Maintenance personnel shall apply plant growth regulators:

- In selected areas for height control of grasses and to prevent the emergence of a seed head on those grasses
- ➤ In the spring when the grasses are in an active stage of growth prior to the time of seed head emergence
- > On well established grasses and not to newly seeded grass areas
- Only one time to any area during any one growing season

Areas to be considered when applying plant growth regulators are:

- Vegetative areas 10—15 feet behind guardrails where mowing is difficult or unsafe
- Vegetative shoulder areas between pavement and guardrails
- Narrow vegetated raised medians

## GROWTH REGULATOR PESTICIDES (CONT.)

- Slopes where grass height needs to be controlled and the areas are
- difficult or unsafe to mow
- Areas heavily landscaped where mowing is difficult
- Interchange ramps, islands, and other areas where mowing is difficult or unsafe and grass height must be controlled
- Under guardrails where the use of bare ground products is not available.

#### **PESTICIDE REPORTS** The crew superintendent shall:

- Complete daily a TC 71-108 form, Pesticide Field Report (Exhibit MAIN-9021)
- Sign and date the TC 71-108
- > Submit the TC 71-108 to the Division of Maintenance where it will be filed

The Operations Management System (OMS) maintains a monthly inventory of pesticide materials in stock.

7/15 Page 7 / 10

#### PESTICIDE LABEL

The pesticide label is the legal document dictated by federal and state laws and regulations that specifies the proper and correct method for storing, using, and disposing of a pesticide and its container.

Maintenance personnel shall adhere to label directions at all times. Maintenance personnel shall contact the National Pesticide Information Center (NPIC) if they cannot locate a label for a pesticide.

## STORAGE OF PESTICIDES

Maintenance personnel shall store pesticides:

➤ In an area separate from the office and from seed and fertilizer storage areas

Note: A sign shall be posted on the storage building stating "Pesticide Storage".

> In their original container as labeled

Note: If a pesticide product's packaging becomes deteriorated due to shipping damage or extended storage life, maintenance personnel shall contact the Division of Environmental Services in the Department of Agriculture.

## STORAGE OF PESTICIDES (CONT.)

Their instructions on repackaging the pesticide product and any necessary cleanup shall be followed explicitly.

## MIXING OF PESTICIDES

Maintenance personnel shall mix pesticides in accordance with label directions. The Kentucky Department of Highways' Pesticide Manual includes specific directions for mixing pesticides.

Maintenance personnel shall wear the following protective equipment when mixing a pesticide:

- Chemical resistant gloves
- Chemical resistant hat
- Goggles or face shield to protect the eyes
- Chemical resistant apron

7/15 Page 8 / 10

#### DISPOSAL OF PESTICIDE CONTAINERS

Maintenance personnel shall:

- Triple rinse empty pesticide containers with the rinse solution (rinsate) being poured into the spray tank
- Crush or puncture the containers
- Recycle the containers through the KDA Rinse & Return Program

#### **PESTICIDE SPILLS**

A pesticide spill is an accidental release of a pesticide product concentrate or tank mix outside of its intended container. Always follow the Pesticide Discharge Management Plan (PDMP).

- Minor Spill—Condition where 5 gallons or less of a pesticide concentrate or 25 gallons or less of a tank mix have been spilled. Non-Hazardous pesticides may be cleaned up by using spill kit absorbent materials, but Hazardous pesticides should be cleaned up by the designated spill response contractor.
- Major Spill—Condition where quantities of pesticide spilled exceed a minor spill. In the event of a spill of this type, onsite district personnel shall:
  - 1. Keep people away.
  - 2. If possible, take steps to safely stop or contain the spill.
  - 3. Call 911.
  - 4. Contact the Roadside Environment District Administrator.
  - 5. Contact the Division of Maintenance's Roadside Environmental Branch staff.
  - 6. Contact the designated spill response contractor.
  - 7. Report the spill to the Kentucky Division of Water.
  - 8. Monitor the site for adverse incidents.

7/15 Page 9 / 10

## INSECTICIDE APPLICATION

The Division of Maintenance shall preapprove all insecticides applied on highway rights-of-way including rest areas.

The method and rate of application of the insecticide shall conform to the pesticide label.

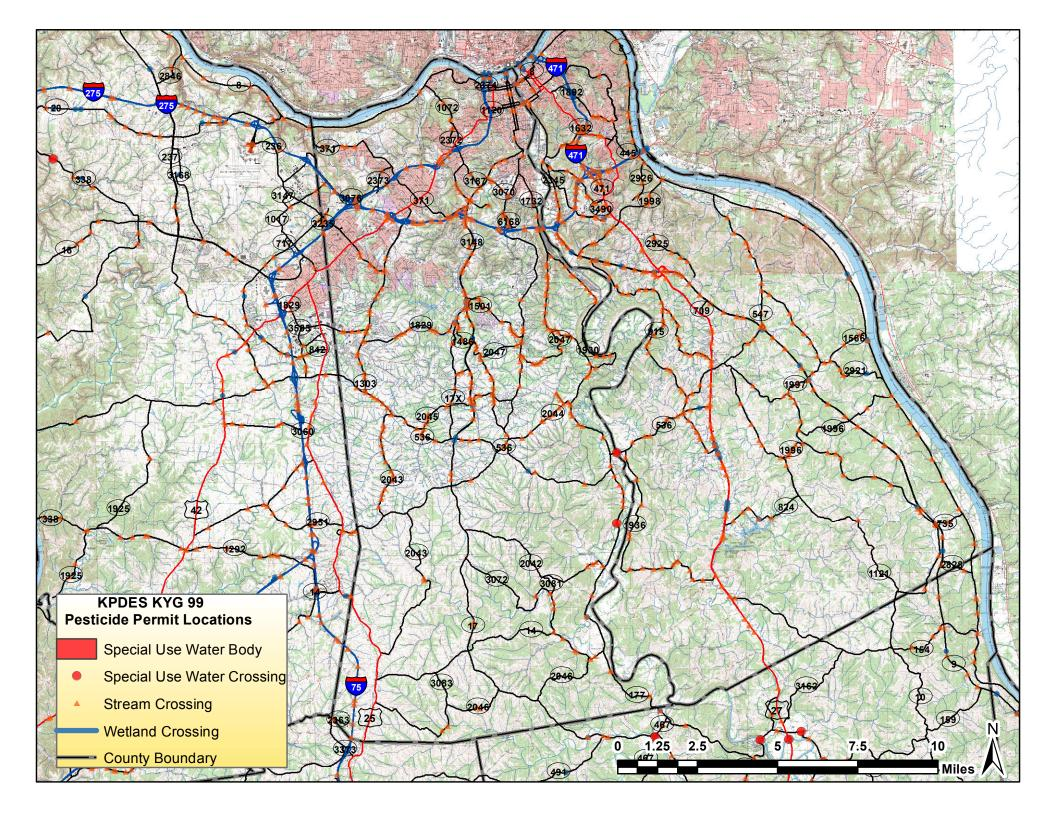
When applying an insecticide, the Materials Safety Data Sheet shall be available to and in the presence of the applicator.

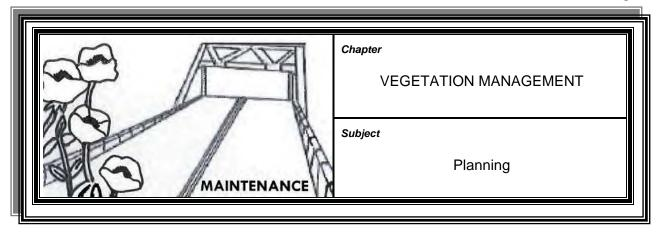
Also the applicator shall wear all personal protective equipment required by the Label.

Before applying an insecticide, the applicator shall refer to the Pesticide Manual concerning pesticide overexposure.



7/15 Page 10 /





#### **POLICY**

The roadside environment district administrator (REDA) for each district shall develop an annual planned program for the management of vegetation along the highway roadsides. This plan shall include, but not be limited to:

- Mowing
- > Landscape plant maintenance
- Seeding and protection
- Fertilization
- Weed and brush control
- Planting and maintaining wildflowers
- Hazardous tree removal

A copy of the plan shall be submitted to the Division of Maintenance for review.

In order to have an effective program, the REDA shall:

- Make a survey of the vegetation of all areas
- > Determine approximate time for work activities to be performed
- Determine the types and amounts of materials needed
- > Determine equipment needs
- Determine the type and number of personnel required



01/09 Page 1 of 1

# Exhibit 7 (A) Spill Response Plan: Pesticide Spill Emergency Contact List

### **KYTC District-6**

District Personnel			
District Engineer:	Office	859-341-2700	
Rob Hans	Cell	859-380-1156	
Transportation Engineering Branch manager	Office	859-341-2700	
Matt Arlinghaus	Cell	859-380-1157	
Roadside Environmental District Administrator:	Office	859-824-4581	
Richard Gater	Cell	859-445-9281	
Spill Response Personnel			
REDA/Agronomist:	Office	859-824-4581	
Richard Gater Agronomy Supervisor 1:	Cell	859-445-9281	
Tim King	Cell	859-743-1906	
Spill Response Contractors			
1. PECCO Inc.	Office	859-887-5508	
250 Etter Drive Nicholasville, KY 40356			
Menolasvine, KI 40550			
Operations Manager: William Grimes	Cell	859-621-4320	
Owner:	<b>C</b> C	000 011 1010	
Scottie Perdue	Cell	859-221-1758	
2. Mid-West Environmental Services 3118 Spring Grove Avenue	Office	513-681-9990	
Cincinnati, OH 45225	Emergency	877-999-7745	
<b>Local, State and National Response Personnel</b>			
Fire / Police	911		
KY Emergency Response Team	800-928-2380		
National Response Center	800-424-8802		

April 2015 Page 1of1

#### SPILL RESPONSE PLAN: SPILL RESPONSE FACT SHEETS

#### 5.1. KYTC SPILL RESPONSES

#### Do

- ✓ Treat spills of products or wastes that are flammable, toxic, reactive or corrosive as hazardous spills.
- ✓ Refer to the Material Safety Data Sheet (MSDS) for spill response procedures and personal protective equipment needs.
- ✓ Isolate the area.
- ✓ Safely *stop the release* if possible and protect streams, sewers and other waterways.
- ✓ Report all releases that are larger than a routine spill to DEA; call 911 or local emergency responders when warranted.
- ✓ If the spill exceeds reportable quantities on the "List of Lists" (40 CFR 302) or enters a Water of the Commonwealth, call the Environmental Response Team (800) 928-2380 or (502) 564-2380 and call the National Response Center.
- ✓ *Clean up* the spilled material.
- ✓ *KyTC personnel* Coordinate any cleanup involving removal of soil with DEA.
- ✓ **Local government** should use an environmental consultant to oversee clean up of spills involving removal of soil.
- ✓ Manage the waste- store absorbent in drums and conduct a waste determination if a hazardous spill is known or suspected.
- ✓ Use appropriate absorbent pads or socks for cleanup oil only for oil or universal for non-oil.
- Review emergency response actions after an incident to highlight appropriate responses and needed improvements.
- ✓ Fill out the spill form and make reports

#### Don't

- ➤ Don't risk injury to yourself or co-workers.
- ➤ Don't panic, respond calmly and quickly.
- ➤ Don't stop the release if it is hazardous to do so.

#### **Materials & Waste Management**

- ▲ Store contaminated materials so they do not further contaminate the environment.
- ▲ Dispose in accordance with the waste determination.

Relevant
<b>Environmental</b>
<b>Programs</b>

O Air Quality

GWPPO Pesticides

O 401/404/WQC ● KPDES

- SPCC
- O Facilities Pride
- Waste Mgt



The spill kit contains protective equipment and absorbent materials for emergency use. Locate spill kits near where materials are stored and used.

#### Factsheet Checklist

- ☐ Check product and waste storage areas for leaks, spills and housekeeping *WEEKLY*.
- ☐ Check hazardous waste storage areas for leaks, spills and housekeeping *WEEKLY*.
- ☐ Check spill kits *QUARTERLY* and promptly restock after use.
- ☐ Check spill response and cleanup procedures *ANNUALLY*.
- ☐ Check for the presence of copies of MSDS sheets for all products handled at the facility *ANNUALLY*.

#### Tips & Tricks

- 2 Reportable quantities are 25 gallons or more of a petroleum product within a 24-hour period and 75 gallons or more of diesel fuel in a 24-hour period or any amount that creates a visible sheen released to a stream or lake.
- **?** EPA's "List of Lists" document, which identifies reportable chemicals, can be downloaded from: http://yosemite.epa.gov/oswer/lol.nsf/homepage
- **!** Wring oil absorbent pads into a bucket to collect spilled material for reuse or disposal.

#### If...Then

➤ If the materials that are cleaned up can be reused, place them in a suitable container and label them.

**Training:** 1 per Year **Season:** Winter

Review All MSDS sheets as part of this training

**KYTC FOG Reference** M140

#### SPILL RESPONSE PLAN: SPILL RESPONSE FACT SHEETS

## 5.3. HAZARDOUS OR UNKNOWN WASTES OR SPILLS ON THE RIGHT-OF-WAY (ROW)



#### Do

- ✓ Immediately call 911 or local emergency response team if the waste is known or suspected to be hazardous, petroleum spill or any leaking materials due to an accident. (See Appendix 9).
- ✓ Then call the Environmental Response Team (800) 928-2380 or (502) 564-2380.
- ✓ Report any unknown wastes found in the right of way (ROW) to the Environmental Response Team.
- ✓ Request that the emergency responders move the materials from the driving lane and place it behind a guardrail or barrier for traffic safety.
- ✓ Only trained, directly authorized KyTC personnel may investigate and handle hazardous or unknown materials on the ROW.

#### Don't

➤ Don't approach or come into contact with hazardous or unknown materials on the ROW.

#### If...Then

- ➤ If necessary and directed by an emergency responder, the facility may provide:
  - A crew to provide traffic control until the area is safe.
  - Sand and/or equipment.
  - If the owner or responsible party is unknown or if immediate cleanup is needed, provide the name of person who discovered the waste, route number, mile point, type of container, markings or labels, contents and source of drum or spill to the Operations Engineer, District Environmental Coordinator, Central Office Division of Operations and Division of Environmental Analysis.
- ➤ The Environmental Coordinator will contact the Division of Waste Management's Superfund Branch to investigate the incident and arrange for cleanup.
- ➤ If the District Maintenance Engineer cannot be reached, the Superintendent may call the Environmental Response Team directly.

Relevant	O Air Quality O 401/404/WQC	O GWPP O Pesticides
<b>Environmental</b>	O KPDES	O SPCC
Programs	O Facilities Pride	<ul><li>Waste Mg</li></ul>



This spill requires immediate attention!

#### **Materials & Waste Management**

▲ If the material is confirmed non-hazardous, contact the Division of Environmental Analysis for disposal instructions.

#### **Factsheet Checklist**

☐ Ensure that staff are adequately trained regarding emergency procedures.

#### **Tips & Tricks**

- **?** After the emergency is over, the responsible party is required to obtain traffic encroachment permits to complete the cleanup and restoration.
- **?** As a last resort, the foreman may call a Waste removal company before approval has been given by the area engineer.
- If emergency response is required and the response unit exceeds the district's authorization level for expenditure, the Division of Purchases must be contacted as soon as possible for emergency guidance.

Training: 1 per Year Season: Winter

KYTC FOG Reference M140

#### Exhibit 7 (C)

#### SPILL RESPONSE PLAN: SPILL OR POLLUTION DOCUMENTATION & REPORTING

LOCATION	FACILITY NAME AND NUMBER or HIGHWAY ROUTE AND MP			DATE	TIME	AM PM	
	NEAREST CITY			COUNTY		, FIVI	
	DISTRICT			TELEPHONE NUM	BER AT FACILITY		
Fire was involved	DATE AND TME OF INCIDENT						
	TYPE OF MATERIAL DISCHARGED,IF A	PESTICIDE, LIST THE	TANK MIX				
	ESTIMATED QUANTITY OF DISCHARGE	ED MATERIAL					
	SOURCE OF DISCHARGE						
	EXTENT OF THE SPILL: CHECK ALL THAT APPLY  IT OCCURRED ONLY ON PAVEMENT OR CONCRETE (AN IMPERVEOUS SURFACE)  IT OCCURRED ON OR IMPACTED SOIL OR GRAVEL, IT IMPACTED A STREAM OR LAKE  IT DISCHARGED INTO A CITY SEWER IT IS BEYOND KYTC PROPERTY IT IMPACTED A STORM SEWER OR DRAINAGE  DITCH THERE WAS A FIRE AS PART OF THIS SPILL  Make a sketch of the site and approximate limits of the spill on the back of this form.						
	CAUSE OF THE DISCHARGE						
	ANY DAMAGE OR INJURY						
	ACTIONS USED TO STOP OR REMOVE	AND MITIGATE EFFE	CTS OF THE DISCHARGE				
	EVACUATION NECESSARY (EXPLAIN)						
	SUPERVISOR NOTIFIED	DATE TIME	DIST. BRANCH MGR NOTIFIED	DATE TIME	□CDE NOTIFIED	DATE TIME	
	☐ENVIRON. COORDINATOR NOTIFIED	DATE TIME	NAME OF INDIVIDUAL TA	KING REPORT		NTE ME	
Local Fire Dept. Notified	NAME OF FIRE DEPT.		NAME OF INDIVIDUAL TA	KING REPORT	Rept.#	Date	Time
GOVT. AGENCIES NOTIFIED (when applicable)	NATIONAL RESPONSE CENTER (1-800-424-8802)		NAME OF INDIVIDUAL TA	KING REPORT	Rept#	Date	Time
	STATE ERT (1-800-928-2380)		NAME OF INDIVIDUAL TA	KING REPORT	Rept #	Date	Time
	☐City ☐COUNTY ☐SEWER AUTHORITY		NAME OF INDIVIDUAL TA	KING REPORT	Rept #	Date	Time
					L		
Incident							
Description, Action Taken,							
General Comments							
			T				
Prepared by			TITLE	DATE	PHO	NE	

**Note:** Follow the guidance from the material(s) MSD Sheet for appropriate action, personal protection and handling of spill materials. Copy this report to: KYTC Division of Environmental Analysis.

Revised: 11/21/2008

November 2015 Page 1 of 1

# PESTICIDE SPILL RESPONSE TRAINING

# EDWARD MCCRACKEN KYTC DIV. ENVIRONMENTAL ANALYSIS

# PESTICIDE SPILLS

SMALL SPILLS

MEDIUM SPILLS

LARGE SPILLS

# **CONTINGENCY SPILL PLAN**

- PROBABLE SPILLS
- PRIORITIZED ACTIONS
- PREPARATION TO BE READY
  - SAFETY ISSUES
  - REGULATORY COMPLIANCE
    - COST EFFECTIVENESS

# PROBABLE SPILLS

- TRUCK ACCIDENTS
- POLY-TANK FAILURES
  - HUMAN ERRORS
    - OVER FILLING
- INTENTIONAL DUMPING

# PRIORITIZED ACTIONS

- DISCOVERY AND NOTIFICATION
- IMMEDIATE RESPONSE ACTIONS
- SECONDARY ACTIONS
- CLEANUP AND DECON ACTIONS
- CONTAINERS AND DISPOSAL
- DOCUMENTATION AND COSTS

## PREPARATIONS TO BE READY

- TRAINING FOR HANDLERS/DRIVERS
  - PERSONAL PROTECTIVE GEAR
  - KNOW YOUR PRODUCT: MSDS
    - WRITTEN ACTIONS PAGE
      - KNOW YOUR SPILL KIT
    - KNOW WHAT NOT TO DO
      - COMMUNICATION MEANS

# SAFETY ISSUES

- TRAINED RESPONDERS ONLY
- KNOW YOUR POTENTIAL HAZARDS
  - BE CALM AND BE SAFE
  - FIRST DON SAFETY APPAREL
  - ALWAYS USE BUDDY SYSTEM
  - ALWAYS APPROACH UP-WIND
  - DUFFING AND HYGIENE WINDUP

# REGULATORY COMPLIANCE

- FIFRA IS THE MAIN REGULATION
- OSHA 29CFR1910.120 MAY ENTER
- KY REGULATIONS MAY CONTROL
- EPA 40CFR260's FOR HW SPILLS
- PESTICIDE COMPONENTS ARE OILS
- OTHER LOCAL, STATE, FED. REGS.
- WILLFUL VIOLATIONS ARE SERIOUS

# COST EFFECTIVENESS

- IMPORTANT BUT NOT #1
- COST CONSIDERED AT ALL STEPS
  - PREPLANNING SAVES BIG BUCKS
    - CHOOSE EFFECTIVE SPILL KITS
    - SAFETY SAVES LIVES & MONEY
      - COMPLIANCE AVOIDS FINES

## **BASIC SPILL RESPONSE STEPS**

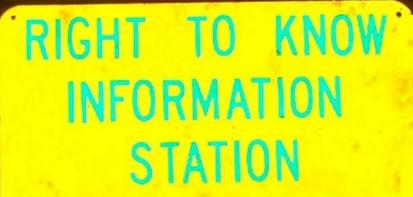
- PROPER SPILL NOTIFICATION
- CORDON SPILL: CONES & TAPE
- IF RESPONSE, DON PPE & SAFETY
- APPROACH UP-WIND: STOP LEAKS
- APPLY SPILL KIT ABSORBENTS
- USE SOILS TO HELP DAM SPILL
- CALL FOR BACKUP CLEANUP CO.

# MORE CLEANUP STEPS

- PROTECT RUNOFF RECEPTACLES
- SPENT SORBENTS IN DISP. BAGS
- MEDIUM/LARGE SPILL AMELIORATE
  - LEAVE SITE CLEAN & SAFE
- DOCUMENT THOROUGHLY: RECORD
  - MEDICALLY EXAMINE EXPOSURES







MATERIAL SAFETY
DATA SHEETS
FOR
HAZARDOUS MATERIALS





















#### Exhibit 9

## PESTICIDES REPORTABLE QUANTITIES

			REPORTABLE
COMMON NAME	ACTIVE INGREDIENT	REPORTBLE QUANTITY	PRODUCT AMOUNT
2, 4-D AMINE	DI-METHYLAMINE	100 POUNDS	26 GALLONS
2, 4-D IVM DRY	DI-METHYLAMINE SALT	100 POUNDS	103 POUNDS
POLARIS AC COMPLETE	IMAZAPYR	NONE	
	TRICLOPYR ESTER,		
BASIL OIL PREMIX	IMAZAPYR		CALL DEA
	2, 4-D ESTER; 2-4 DP ESTER;		
DORMANT STEM PREMIX	DICAMBA; T	100 POUNDS	163 GALLONS
ENDURANCE	PRODIAME	NONE	
ESCORT	METSULFURON	NONE	
FUSION	FLUAZIFOP & FENOXAPROP	100 POUNDS	1,300 POUNDS
GARLON 3A	TRICLOPYR (AMINE)	5,000 POUNDS	
GARLON 4 ULTRA	TRICLOPYR (ESTER)	NONE	
KRENITE S	FOSAMINE SALT	NONE	
MILESTONE	AMINOPYRALID	NONE	NONE
MSMA	METHANEARSONATE	1 POUND	4.5 POUNDS
OUTRIDER	SULFOSULFURON	NONE	
	SALTS OF DIFLUFENZOPYR &		
OVERDRIVE	DICAMBA	1,000 POUNDS	2,000 POUNDS
PAYLOAD	FLUMIOXAZIN	NONE	
PENDULUM (WDG)	PENDIMETHALIN	NONE	
PLATEAU	PYIDINECARBOXYLIC	NONE	
ROUNDUP PRO	GLYPHOSATE SALT	NONE	
SAHARA	IMAZAPYR & DIURON	100 POUNDS	161 POUNDS
	AMMONIUM SALT OF		
STRONGHOLD	IMAZETHAPYR, IMAZA	NONE	
TELAR DF	CHLORSULFURON	NONE	
TRANSLINE	CLOPYRALID	NONE	
	SULFOMETURON &		
OUST EXTRA	METSULFURON	NONE	
	AMNOCYCROPYRACHLOR &		
PERSPECTIVE	CHLORSULFURON	NONE	
	AMNOCYCROPYRACHLOR &		
STREAMLINE	METSULFORON	NONE	
	AMNOCYCROPYRACHLOR &		
	METSULFORON &		
VIEWPOINT	IMAZAPHYR	NONE	
	AMINOPYRAUD &		
OPENSIGHT	METSULFURON	NONE	

February 2013 Page 1 of 1

#### Exhibit 10

#### ANNUAL REPORTS AND OTHER RECORD KEEPING

#### **Visual Inspections**

When possible, visual inspections are routinely conducted as part of KYTC pesticide applications for both immediate and observable water quality related adverse incidents. Because most herbicides kill the target vegetation slowly over a period of days and weeks, there may be no immediate water quality effects short of an actual spill, and adverse incidents resulting from oxygen depletion caused by decaying vegetation may not be evident for the same lengthy period. Inspections may not always be possible due to extremely dense vegetative cover that obscures the treatment area. Post-application inspections are routinely conducted to determine effectiveness of pesticide applications and are more likely to detect water quality adverse incidents.

#### **Corrective Actions**

KYTC will take specific actions to correct the situation and to prevent reoccurrence if any of the following situations occur:

- 1. A pesticide application causes the water in question to not meet technology based effluent limitations.
- 2. A pesticide application causes the water in question to deviate from a narrative water quality standard.
- 3. A pesticide application causes a water quality related adverse incident.

KYTC will take corrective action before the next pesticide application or as soon as possible. The Department shall document any event and all pertinent information that triggers a corrective action within 30 days of the event and shall maintain a copy of the corrective actions at the district office.

#### **Record Keeping**

KYTC documents all pesticide applications on form TC 71-108 form, <u>Pesticide Field Report</u> and maintains these records for a period of three years at the district office in accordance with <u>KRS 217B.150</u>.

#### **Activity Summary**

The Department shall prepare an annual summary of pesticide application activity for each calendar year including the applicator's name, common name of the pesticide used, EPA registration number, application method and quantity applied. The summary shall also include a brief outline of any water quality related adverse incidents and corrective actions taken. These records shall also be maintained at the district office.

Master Code	District	Admin Unit	Material	Usage
M34001 (ounces)		D6 ROADSIDE	Escort (ounces)	-36.00
M34001 (ounces)		HARRISON	Escort (ounces)	-16.00
M34001 (ounces)	6		Escort (ounces)	-52.00
M34006 (gallons)	6	D6 ROADSIDE	Fusion (gallons)	-1560.00
M34012 (ounces)	6	D6 ROADSIDE	Oust (ounces)	-610.30
M34019 (gallons)	6	D6 ROADSIDE	Strong Hold (gallons)	-0.66
M34022 (ounces)	6	D6 ROADSIDE	Outrider (ounces)	-681.26
M34033 (ounces)	6	D6 ROADSIDE	Milestone (ounces)	-5590.66
M34042 (gallons)	6	D6 ROADSIDE	AC Complete Herbicide (gallons)	-8.34
M34046 (ounces)	6	D6 ROADSIDE	Esplanade (ounces)	-40.00
M34052 (ounces)	6	D6 ROADSIDE	Defoamer (ounces)	-151.64
M34053 (gallons)	6	D6 ROADSIDE	Drift Retardant (gallons)	-396.89
M34054 (gallons)	6	D6 ROADSIDE	Nu-Film IR (gallons)	-648.50
M34058 (ounces)	6	D6 ROADSIDE	Surfactant (ounces)	-2536.04
M35100 (gallons)	6	HARRISON	Basil Bark Stump Herbicide Treatment (gallons)	-1.00
M35104 (gallons)	6	D6 ROADSIDE	Glyphosate (gallons)	-20.92

### Exhibit 11

### **CORRECTIVE ACTION LOG**

Project Name: PDMP Contact:

Date	Description of Problem	Corrective Action Needed	Date Action Taken/
Date	Triggering the Corrective Action	(including planned date/responsible person)	Responsible person

### PDMP AMENDMENT LOG

Project Name: PDMP Contact:

Amendment No.	Description of the Amendment	Date of Amendment	Amendment Prepared by [Name(s) and Title]

November 2015 Page 1 of 1

## Broadleaf Noxious/Invasive Weed Spraying Operation

CHEMICAL	RATE (UNITS/ACRE)
Milestone VM (fl oz.)	7
Escort (oz)	0.5
Nonionic Surfactant (fl oz.)	2

Priorities determined by traffic, weed pressure, and right of way width.

	Priority A	Priority B	Priority C	
Total Miles	842.429	562.798	302.983	

Treatment timeframe is determined by seed germination and seed production periods.

Treatment Timeframe				
Beginning End				
April 1, 2015 June 15, 2015				

CDANIT	Priority		Priority		Priority	
GRANT	Α		В		С	
	Route	Length	Route	Length	Route	Length
	US 25	23.961	KY 330	10.588	KY 1132	6.067
	US 25X	2.239	KY 489	4.107	KY 2362	0.502
	KY 22	15.560	KY 491	8.349	KY 2363	1.040
	KY 22X	0.336	KY 1942	11.510	KY 2501	0.170
	KY 36	24.311	KY 2942	4.097	KY 2936	3.736
	KY 467	15.874	KY 1993	8.000	KY 2937	8.505
			KY 1994	3.394	KY 2940	0.359
			KY 1995	5.984	KY 2943	0.450
					KY 2944	0.889
					KY 2945	0.622
					KY 2946	0.523
					KY 2948	2.337
					KY 3025	1.757
					KY 3373	0.140
TOTALS		82.281		56.029		27.097

April 2015 Page 1of 19

Attachment A
2015 KYTC District 6 Vegetation Management Plan

	Priority		Priority		Priority	
HARRISON	Α ,		В		C	
	Route	Length	Route	Length	Route	Length
	US 27	19.416	KY 353	2.331	KY 1743	2.307
	US 62	22.248	KY 356	14.553	KY 1744	2.253
	KY 19	2.862	KY 392	11.337	KY 1771	1.208
	KY 32	14.581	KY 982	6.000	KY 1940	2.553
	KY 36	15.647	KY 1032	11.667	KY 2355	0.364
			KY 1053	0.233	KY 2357	0.430
			KY 1054	9.793	KY 2358	0.160
			KY 1284	6.365	KY 3003	3.601
			KY 1298	1.082	KY 3004	3.221
			KY 1842	10.993	KY 3016	0.772
					KY 3018	2.230
					KY 3044	2.847
TOTALS		74.754		74.354		21.946

	Priority		Priority		Priority	
KENTON	Α		В		С	
	Route	Length	Route	Length	Route	Length
	US 25	4.978	KY 177	19.329	KY 17X	2.524
	KY 8	4.228	KY 371	3.043	KY 1930	6.034
	KY 14	8.379	KY 536	10.474	KY 2042	5.551
	KY 16	16.643	KY 1303	2.032	KY 2043	9.437
	KY 17	10.228	KY 1486	4.443	KY 2044	2.497
			KY 1501	2.519	KY 2045	4.146
			KY 1829	4.387	KY 2046	8.392
					KY 2047	3.981
					KY 3035	2.720
					KY 3072	5.435
					KY 3081	0.768
					KY 3083	1.108
TOTALS		44.456		46.227		52.593

April 2015 Page 2of 19

Attachment A
2015 KYTC District 6 Vegetation Management Plan

	Priority		Priority		Priority	
BOONE	Α		В		C	
	Route	Length	Route	Length	Route	Length
	KY 0008	9.597	KY 1292	4.933	KY 1942	0.617
	KY 0014	8.830	KY 1925	7.488	KY 2847	0.726
	KY 0016	3.380	KY 2846	1.328	KY 2850	0.289
	KY 0018	16.632	KY 3168	3.376	KY 2852	2.337
	KY 0020	20.725			KY 2951	2.790
	US 0025	11.407			KY 3060	2.726
	US 0042	15.287			KY 3076	1.554
	KY 0212	1.131			KY 3157	1.520
	KY 0236	3.737			KY 3608	1.220
	KY 0237	14.781				
	KY 0338	32.228				
	KY 0491	2.638				
	KY 0536	14.746				
	KY 1017	3.704				
TOTALS		158.823		17.125		13.779

	Priority		Priority		Priority	
BRACKEN	Α		В		С	
	Route	Length	Route	Length	Route	Length
	KY 0008	18.997	KY 0165	3.456	KY 1011	5.331
	KY 0009	19.857	KY 0352	3.253	KY 1019	5.209
	KY 0010	20.670	KY 0435	6.688	KY 1109	5.840
	KY 0019	17.018	KY 0539	10.349	KY 1159	7.119
	KY 0022	4.387	KY 0616	1.522	KY 1289	1.263
			KY 0875	17.253	KY 1951	6.881
					KY 2228	0.284
					KY 2370	5.242
					KY 2897	1.750
					KY 2902	3.018
TOTALS		80.929		42.521		41.937

April 2015 Page 3of 19

Attachment A
2015 KYTC District 6 Vegetation Management Plan

	Priority		Priority		Priority	
CAMPBELL	Α		В		C	
	Route	Length	Route	Length	Route	Length
	KY 0008	25.810	KY 0709	0.476	KY 0445	1.430
	KY 0009	23.068	KY 0824	3.109	KY 0735	0.980
	KY 0010	14.208	KY 0915	9.227	KY 1566	1.809
	US 0027	21.400	KY 1121	10.078	KY 1632	1.660
	KY 0154	3.515	KY 3490	0.555	KY 1936	7.798
	KY 0536	3.445			KY 1996	4.711
	KY 0547	6.517			KY 1997	4.592
					KY 1998	3.939
					KY 2238	2.442
					KY 2345	3.316
					KY 2828	0.466
					KY 2921	2.223
					KY 2924	2.757
					KY 2925	2.083
					KY 2926	1.401
TOTALS		97.963		23.445		41.607

	Priority		Priority		Priority	
CARROLL	Α		В		С	
	Route	Length	Route	Length	Route	Length
	KY 0036	23.629	KY 0320	2.384	KY 1112	8.283
	US0042	16.500	KY 0389	7.239	KY 1204	4.830
	KY 0047	9.539	KY 0467	5.134	KY 1226	3.774
	KY 0055	8.262	KY 0549	4.715	KY 1465	3.420
	KY 0184	0.037			KY 1492	4.145
	KY 0227	6.816			KY 2350	1.687
					KY 2949	2.927
					KY 2984	3.510
					KY 2997	4.162
					KY 3242	0.219
TOTALS		64.783		19.472		36.957

April 2015 Page 4of 19

	Priority		Priority		Priority	
GALLATIN	Α		В		С	
	Route	Length	Route	Length	Route	Length
	KY 0016	10.859	KY 0184	6.216	KY 1942	0.190
	KY 0035	8.701	KY 0455	7.111	KY 1946	0.579
	US 0042	16.970	KY 0465	7.199	KY 1992	5.982
	KY 0047	0.312	KY 0467	9.994	KY 2850	4.441
	US 0127	6.037	KY 0562	3.044	KY 3002	2.215
	KY					
	1130S	0.318	KY 1130	5.955		
	1					
TOTALS		43.197		39.519		13.407

	Priority		Priority	
ROBERTSON	Α		В	
	Route	Length	Route	Length
	KY 165	16.378	KY 539	5.273
	US 62	15.427	KY 616	12.308
	US 68	1.357	KY 617	4.027
	XX 165	0.743	KY 875	3.079
			KY 1029	4.829
			KY 1476	3.605
			KY 1504	6.857
			KY 2505	1.089
			KY 2897	3.953
			KY 3198	2.286
TOTALS		33.905		47.306

	Priority		Priority		Priority	
PENDLETON	Α		В		С	
	Route	Length	Route	Length	Route	Length
	KY 08	4.280	KY 154	5.681	KY 1853	1.274
	KY 09	4.339	KY 159	12.947	KY 2362	0.900
	KY 10	11.144	KY 177	9.957	KY 2828	0.532
	KY 17	10.339	KY 330	13.226	KY 3149	1.251
	KY 22	19.245	KY 467	10.285	KY 3162	3.523
	US 27	19.340	KY 491	4.855	KY 3173	1.678
			KY 609	6.220	KY 3180	2.698
			KY 1053	9.586	KY 3184	4.275
			KY 1054	8.051	KY 3185	2.671
			KY 1657	6.379		
TOTALS		68.687		87.187		18.802

April 2015 Page 5of 19

Attachment A
2015 KYTC District 6 Vegetation Management Plan

	Priority		Priority		Priority	
OWEN	A		В		C	
	Route	Length	Route	Length	Route	Length
	KY 22	18.560	KY 325	14.222	KY 2018	1.862
	KY 35	4.132	KY 355	18.923	KY 2352	0.752
	KY 36	10.690	KY 368	6.567	KY 3095	0.892
	KY 227	30.781	KY 607	17.421	KY 3096	4.722
	US 127	28.488	KY 845	18.584	KY 3102	4.477
			KY 1287	4.140	KY 3103	4.888
			KY 1316	4.702	KY 3215	7.668
			KY 1669	2.532	KY 3523	1.000
			KY 1670	2.966	KY 3548	3.530
			KY 1761	4.526	KY 3549	5.067
			KY 1883	7.877		
			KY 1982	7.153		
TOTALS		92.651		109.613		34.858

April 2015 Page 6of 19

# Guardrail/Bareground Spraying Operation

This spraying operation will be conducted twice a year, once in the spring and once in the fall, if the need arises. If weed pressure remains low and we experience adequate control in the spring we will suspend the fall spraying operation.

Guardrail/Bareground (Spring Mix)

CHEMICAL	RATE (UNITS/ACRE)
Polaris AC Complete	32
Nu Film	4
Anti-Foamer	.1
Drift Control	2

Guardrail/Bareground (Fall Mix)

	RATE	
CHEMICAL	(UNITS/ACRE)	
Polaris AC Complete (fl oz.)		32
NuFilm (fl oz.)		4

Our intent is to treat all treatable guardrail and bareground areas in the district. This is our current measured totals of guardrail.

Guardrail	
District Total (ft)	602940.0

Guardrail and Bareground treatments are primarily a pre-emergent operation. Our treatments periods are prior to seed germination.

Timeframe	
Beginning	End
March 1, 2015	May 1, 2015
October 1, 2015	November 15, 2015

April 2015 Page 7of 19

		BAREGROUND
GRANT	Route	LENGTH
	US 25	22212.0
	US 25X	1302.0
	KY 22	3635.0
	KY 36	8205.0
	KY 330	7195.0
	KY 467	2582.0
	KY 489	60.0
	KY 491	156.0
	KY 1132	1481.0
	KY 1942	911.0
	KY 1994	651.0
	KY 1995	1757.0
	KY 2936	850.0
	KY 2937	1018.0
	KY 2942	1456.0
	KY 2948	4269.0
	KY 3025	5571.0
TOTAL		63311.0

	Priority	
HARRISON	Α	
		BAREGROUND
	Route	LENGTH
	US 27	36655.0
	US 62	29842.0
	KY 32	141.0
	KY 36	5479.0
	KY 353	563.0
	KY 356	2547.0
	KY 392	7098.0
	KY 982	888.0
	KY 1032	1805.0
	KY 1054	10918.0
	KY 1284	1020.0
	KY 3003	3392.0
	KY 3016	2691.0
	KY 3018	130.0
Total		103169.0

	Priority	
KENTON	Α	
		BAREGROUND
	Route	LENGTH
	US 25	
	KY 8	
	KY 14	
	KY 16	
	KY 17	
	KY 17X	
	KY 177	
	KY 371	
	KY 536	
	KY 1303	
	KY 1486	
	KY 1501	
	KY 1829	
	KY 1930	
	KY 2042	
	KY 2043	
	KY 2044	
	KY 2045	
	KY 2046	
	KY 2047	
	KY 3035	
	KY 3072	
	KY 3081	
	KY 3083	
TOTALS		

April 2015 Page 8of 19

	Priority	
BRACKEN	Α	
		BAREGROUND
	Route	LENGTH
	KY 0008	
	KY 0009	
	KY 0010	
	KY 0019	
	KY 0165	
	KY 0435	
	KY 0539	
	KY 0875	
	KY 1011	
	KY 1019	
	KY 1109	
	KY 1159	
	KY 1289	
	KY 1951	
	KY 2228	
	KY 2370	
	KY 2897	

	Priority		
BOONE	Α		
		BAREGROUND	
	Route	LENGTH	
	KY 0008	137	4.0
	KY 0014	824	3.0
	KY 0016	157	7.0
	KY 0018	1260	0.0
	KY 0020	1321	.8.0
	US 0042	476	51.0
	KY 0338	2514	3.0
	KY 0536	2109	4.0
	KY 1292	696	0.0
	KY 2846	112	4.0
	KY 2852	18	3.0
TOTALS		9627	7.0

CAMPBELL	Priority A	
	-	BAREGROUND
	Route	LENGTH
	KY 0008	
	KY 0009	
	KY 0010	
	US 0027	
	KY 0154	
	KY 0445	
	KY 0536	
	KY 0547	
	KY 0709	
	KY 0735	
	KY 0824	
	KY 0915	
	KY 1120	
	KY 1121	
	KY 1566	
	KY 1632	
	KY 1892	
	KY 1936	
	KY 1996	
	KY 1997	
	KY 2345	
	KY 2828	
	KY 2921	
	KY 2924	
	KY 2925	
	KY 2926	

April 2015 Page 9of 19

	Priority	
CARROLL	Α	
		BAREGROUND
	Route	LENGTH
	KY 0036	9884.0
	US 0042	14063.0
	KY 0047	4041.0
	KY 0055	9964.0
	KY 0227	18853.0
	KY 0389	4253.0
	KY 0467	746.0
	KY 1112	1972.0
	KY 1204	4646.0
	KY 1226	3800.0
	KY 1492	661.0
	KY 2350	3928.0
	KY 2949	1532.0
	KY 2997	10156.0
TOTAL		88499.0

GALLATIN	Priority A			
	BAREGROUND			
	Route	LENGTH		
	KY 0016	714.0		
	KY 0035	23942.0		
	US 0042	22226.0		
	US 0127	8708.0		
	KY 0184	683.0		
	KY 0455	1127.0		
	KY 0465	745.0		
	KY 0467	3354.0		
	KY 0562	743.0		
	KY 1039	7005.0		
	KY 1130	5408.0		
	KY 1130S	221.0		
	KY 1946	200.0		
	KY 1992	5059.0		
	KY 2850	1298.0		
	KY 3002	2592.0		
TOTAL		84025.0		

	Priority			
ROBERTSON	Α			
	BAREGROUND			
	Route	LENGTH		
	KY 165	12239.0		
	KY 539	3547.0		
	KY 616	5366.0		
	KY 617	3525.0		
	KY 875	284.0		
	KY 1029	1357.0		
	KY 1504	1022.0		
	US 62	3715.0		
TOTALS		31055.0		

	Priority	
PENDLETON	Α	
		BAREGROUND
	Route	LENGTH
	KY 8	3025.0
	KY 9	17960.0
	KY 17	4885.0
	KY 22	296.0
	KY 159	4031.0
	KY 177	1127.0
	KY 330	7054.0
	KY 467	3621.0
	KY 609	230.0
	KY 1054	176.0
	KY 2828	635.0
	KY 3149	96.0
	KY 3184	618.0
	US 27	19995.0
		63749.0

April 2015 Page 10of 19

Attachment A
2015 KYTC District 6 Vegetation Management Plan

	Priority	
OWEN	Α	
		BAREGROUND
	Route	LENGTH
	KY 22	8854.0
	KY 35	11204.0
	KY 36	1082.0
	KY 227	11046.0
	KY 325	1044.0
	KY 355	5191.0
	KY 368	347.0
	KY 607	1012.0
	KY 845	1084.0
	KY 1316	232.0
	KY 3523	262.0
	US 127	31497.0
Total		72855.0

April 2015 Page 11of 19

# Johnsongrass and Foxtail Spraying Operation

Johnson Grass/Foxtail		
	RATE	
CHEMICAL	(UNITS/ACRE)	
Milestone		6
Surfactant (fl oz.)		4

Priorities determined by traffic, weed pressure, and right of way width.

	Priority A	Priority B	Priority C	
Total Miles	842.429	562.798	302.983	

Spraying operation timeframe is determined by target weed species growth stage.

<u> </u>		
Treatment Timeframe		
Beginning End		
June 1, 2015	August 15, 2015	

	Priority		Priority		Priority	
GRANT	Α		В		С	
	Route	Length	Route	Length	Route	Length
	US 25	23.961	KY 330	10.588	KY 1132	6.067
	US 25X	2.239	KY 489	4.107	KY 2362	0.502
	KY 22	15.560	KY 491	8.349	KY 2363	1.040
	KY 22X	0.336	KY 1942	11.510	KY 2501	0.170
	KY 36	24.311	KY 2942	4.097	KY 2936	3.736
	KY 467	15.874	KY 1993	8.000	KY 2937	8.505
			KY 1994	3.394	KY 2940	0.359
			KY 1995	5.984	KY 2943	0.450
					KY 2944	0.889
					KY 2945	0.622
					KY 2946	0.523
					KY 2948	2.337
					KY 3025	1.757
					KY 3373	0.140
TOTALS		82.281		56.029		27.097

April 2015 Page 12of 19

Attachment A
2015 KYTC District 6 Vegetation Management Plan

	Priority		Priority		Priority	
HARRISON	Α ,		В		C	
	Route	Length	Route	Length	Route	Length
	US 27	19.416	KY 353	2.331	KY 1743	2.307
	US 62	22.248	KY 356	14.553	KY 1744	2.253
	KY 19	2.862	KY 392	11.337	KY 1771	1.208
	KY 32	14.581	KY 982	6.000	KY 1940	2.553
	KY 36	15.647	KY 1032	11.667	KY 2355	0.364
			KY 1053	0.233	KY 2357	0.430
			KY 1054	9.793	KY 2358	0.160
			KY 1284	6.365	KY 3003	3.601
			KY 1298	1.082	KY 3004	3.221
			KY 1842	10.993	KY 3016	0.772
					KY 3018	2.230
					KY 3044	2.847
TOTALS		74.754		74.354		21.946

	Priority		Priority		Priority	
KENTON	Α		В		С	
	Route	Length	Route	Length	Route	Length
	US 25	4.978	KY 177	19.329	KY 17X	2.524
	KY 8	4.228	KY 371	3.043	KY 1930	6.034
	KY 14	8.379	KY 536	10.474	KY 2042	5.551
	KY 16	16.643	KY 1303	2.032	KY 2043	9.437
	KY 17	10.228	KY 1486	4.443	KY 2044	2.497
			KY 1501	2.519	KY 2045	4.146
			KY 1829	4.387	KY 2046	8.392
					KY 2047	3.981
					KY 3035	2.720
					KY 3072	5.435
					KY 3081	0.768
					KY 3083	1.108
TOTALS		44.456		46.227		52.593

April 2015 Page 13of 19

Attachment A
2015 KYTC District 6 Vegetation Management Plan

	Priority		Priority		Priority	
BOONE	Α		В		C	
	Route	Length	Route	Length	Route	Length
	KY 0008	9.597	KY 1292	4.933	KY 1942	0.617
	KY 0014	8.830	KY 1925	7.488	KY 2847	0.726
	KY 0016	3.380	KY 2846	1.328	KY 2850	0.289
	KY 0018	16.632	KY 3168	3.376	KY 2852	2.337
	KY 0020	20.725			KY 2951	2.790
	US 0025	11.407			KY 3060	2.726
	US 0042	15.287			KY 3076	1.554
	KY 0212	1.131			KY 3157	1.520
	KY 0236	3.737			KY 3608	1.220
	KY 0237	14.781				
	KY 0338	32.228				
	KY 0491	2.638				
	KY 0536	14.746				
	KY 1017	3.704				
TOTALS		158.823		17.125		13.779

	Priority		Priority		Priority	
BRACKEN	Α		В		С	
	Route	Length	Route	Length	Route	Length
	KY 0008	18.997	KY 0165	3.456	KY 1011	5.331
	KY 0009	19.857	KY 0352	3.253	KY 1019	5.209
	KY 0010	20.670	KY 0435	6.688	KY 1109	5.840
	KY 0019	17.018	KY 0539	10.349	KY 1159	7.119
	KY 0022	4.387	KY 0616	1.522	KY 1289	1.263
			KY 0875	17.253	KY 1951	6.881
					KY 2228	0.284
					KY 2370	5.242
					KY 2897	1.750
					KY 2902	3.018
TOTALS		80.929		42.521		41.937

April 2015 Page 14of 19

Attachment A
2015 KYTC District 6 Vegetation Management Plan

	Priority		Priority		Priority	
CAMPBELL	Α		В		C	
	Route	Length	Route	Length	Route	Length
	KY 0008	25.810	KY 0709	0.476	KY 0445	1.430
	KY 0009	23.068	KY 0824	3.109	KY 0735	0.980
	KY 0010	14.208	KY 0915	9.227	KY 1566	1.809
	US 0027	21.400	KY 1121	10.078	KY 1632	1.660
	KY 0154	3.515	KY 3490	0.555	KY 1936	7.798
	KY 0536	3.445			KY 1996	4.711
	KY 0547	6.517			KY 1997	4.592
					KY 1998	3.939
					KY 2238	2.442
					KY 2345	3.316
					KY 2828	0.466
					KY 2921	2.223
					KY 2924	2.757
					KY 2925	2.083
					KY 2926	1.401
TOTALS		97.963		23.445		41.607

	Priority		Priority		Priority	
CARROLL	Α		В		С	
	Route	Length	Route	Length	Route	Length
	KY 0036	23.629	KY 0320	2.384	KY 1112	8.283
	US0042	16.500	KY 0389	7.239	KY 1204	4.830
	KY 0047	9.539	KY 0467	5.134	KY 1226	3.774
	KY 0055	8.262	KY 0549	4.715	KY 1465	3.420
	KY 0184	0.037			KY 1492	4.145
	KY 0227	6.816			KY 2350	1.687
					KY 2949	2.927
					KY 2984	3.510
					KY 2997	4.162
					KY 3242	0.219
TOTALS		64.783		19.472		36.957

April 2015 Page 15of 19

	Priority		Priority		Priority	
GALLATIN	Α		В		С	
	Route	Length	Route	Length	Route	Length
	KY 0016	10.859	KY 0184	6.216	KY 1942	0.190
	KY 0035	8.701	KY 0455	7.111	KY 1946	0.579
	US 0042	16.970	KY 0465	7.199	KY 1992	5.982
	KY 0047	0.312	KY 0467	9.994	KY 2850	4.441
	US 0127	6.037	KY 0562	3.044	KY 3002	2.215
	KY	0.040				
	1130S	0.318	KY 1130	5.955		
TOTALS		43.197		39.519		13.407
TOTALS	Priority	43.137	Priority	33.313		13.407
ROBERTSON	A		В			
	Route	Length	Route	Length		
	KY 165	16.378	KY 539	5.273		
	US 62	15.427	KY 616	12.308		
	US 68	1.357	KY 617	4.027		
	XX 165	0.743	KY 875	3.079		
			KY 1029	4.829		
			KY 1476	3.605		
			KY 1504	6.857		
			KY 2505	1.089		
			KY 2897	3.953		
			KY 3198	2.286		
TOTALS		33.905		47.306		

	Priority		Priority		Priority	
PENDLETON	Α		В		С	
	Route	Length	Route	Length	Route	Length
	KY 08	4.280	KY 154	5.681	KY 1853	1.274
	KY 09	4.339	KY 159	12.947	KY 2362	0.900
	KY 10	11.144	KY 177	9.957	KY 2828	0.532
	KY 17	10.339	KY 330	13.226	KY 3149	1.251
	KY 22	19.245	KY 467	10.285	KY 3162	3.523
	US 27	19.340	KY 491	4.855	KY 3173	1.678
			KY 609	6.220	KY 3180	2.698
			KY 1053	9.586	KY 3184	4.275
			KY 1054	8.051	KY 3185	2.671
			KY 1657	6.379		
TOTALS		68.687		87.187		18.802

April 2015 Page 16of 19

	Priority		Priority		Priority	
OWEN	Α		В		С	
	Route	Length	Route	Length	Route	Length
	KY 22	18.560	KY 325	14.222	KY 2018	1.862
	KY 35	4.132	KY 355	18.923	KY 2352	0.752
	KY 36	10.690	KY 368	6.567	KY 3095	0.892
	KY 227	30.781	KY 607	17.421	KY 3096	4.722
	US 127	28.488	KY 845	18.584	KY 3102	4.477
			KY 1287	4.140	KY 3103	4.888
			KY 1316	4.702	KY 3215	7.668
			KY 1669	2.532	KY 3523	1.000
			KY 1670	2.966	KY 3548	3.530
			KY 1761	4.526	KY 3549	5.067
			KY 1883	7.877		
			KY 1982	7.153		
TOTALS		92.651		109.613		34.858

# **Contracted Spraying**

Route	Length
I-75	48.538
I-71	38.916
I-275	24.345
I-471	5.016
KY 1039	6.673

Guardrail/Barrier Wall/Cable Barrier				
Chemical	Rate (units/acre)			
Perspective (oz)	8			
Esplanade 200SC (fl oz)	4			
Razor Pro	64			
Opensight	3			

Noxious Weed Broadleaf Spring Mix				
Chemical Rate				
Perspective		3.25oz		

Johnsongrass/Foxtail		
Chemical	Rate	
Fusilade II		8oz
Acclaim Extra		8oz
Garlon		3 Pints

April 2015 Page 17of 19

## Wildflower Plots

Location	Area (sq ft)	Variety
I-275 W	7,800	Sunflower
I-275 E	9,700	Sunflower
I-75/KY 18	12,300	Cosmos
I-75 Rest Area SB	10,500	FALLOW
I-75 Rest Area SB Pollinator	2,100	Butterfly Mix
I-75 Rest Area NB	9,500	FALLOW
I-75 Rest Area NB Pollinator	1,800	Butterfly Mix
I-75/I-71 NB	9,250	Sunflower
I-71/Race Track Sign	8,200	Phlox/Coreopsis
I-71 SB	4,750	Sunflower
I-75/KY 491 NB	3,800	Sunflower
I-75/KY 17 W (Kentucky Shape)	4,400	Cosmos
I-75/I-71 SB	4,600	Sunflower
I75/Corinth	8,200	Sunflower
Total	96,900	

	Rate
Cover Crop Spraying	(oz/acre)
Glyphosate	48

	Rate
Wildflower Plot Fertilizer	(lb/acre)
19-19-19	150

April 2015 Page 18of 19

## **Contract Mowing**

Location	Number of Cycles
I-75/I-71 Rural Interstate	3
I-275/I-471/I-75 Urban Interstate	4
Boone	3
Kenton	3
Campbell	3
Carroll	3
Gallatin	3
Owen	3
Grant	3
Pendleton	3
Harrison	3
Bracken	3
Roberston	3
Fine-Turf Urban Areas	16

## Rest Area Grounds Maintenance

Mowing	# of Cycles	
I-75 Northbound	25	
I-75 Southbound	25	
I-71 Rest Haven	22	
I-75 Rest Haven	22	

Turf-grass spraying	Acres
I-75 Northbound	25
I-75 Southbound	15
Total	40

Fertilizer (133 N/acre)	Acres
I-75 Northbound	25
I-75 Southbound	15
Total	40

Landscape Bed Spraying	SQ. FT.
I-75 Northbound	8690.1
I-75 Southbound	17112.2
Total	25802.3

Treatment Timeframe			
	Beginning	End	
	May 15, 2015		June 15, 2015

Treatment Timeframe			
	Beginning	End	
	April 1, 2015		April 15, 2015

Treatment Timeframe			
	Beginning	End	
	April 15, 2015		May 1, 2015

April 2015 Page 19of 19

### ATTACHMENT B - KYG99 PESTICIDE KPDES PERMIT



STEVEN L. BESHEAR
GOVERNOR

#### **ENERGY AND ENVIRONMENT CABINET**

DEPARTMENT FOR ENVIRONMENTAL PROTECTION
DIVISION OF WATER
200 FAIR OAKS LANE
FRANKFORT, KENTUCKY 40601
www.kentucky.gov

LEONARD K. PETERS
SECRETARY

### **FACT SHEET**

### General Permit for Pesticide Application

KPDES No.: KYG990000 AI No.: 35050 Permit Writer: Ronnie Thompson Date: March 30, 2012

### **Public Notice Information**

Public Notice Start Date: February 10, 2012

Comment Due Date: March 13, 2012

Information concerning the public notice process may be obtained on the Division of Water's Public Notice Webpage at

the following address:

http://dep.gateway.ky.gov/eSearch/Search Pending Approvals.aspx?Program=Wastewater&NumDaysDoc=30

Comments may be filed electronically at the following e-mail address: <u>DOWPublicNotice@ky.gov</u>

Or, by sending written comments to:

Division of Water Surface Water Permits Branch 200 Fair Oaks Lane Frankfort, Kentucky 40601



## **Table of Contents**

1.0	BACKGROUND	3
		_
1.1	Introduction	
1.2	SELECTED DEFINITIONS	
1.3 1.4	AREA OF COVERAGE  COVERED FACILITIES	
1.4	COVERED FACILITIES  ELIGIBLE DISCHARGES	
1.6	Excluded Discharges	
1.7	RECEIVING WATERS	
1.8	PERMITTING ACTION	
2.0	PROPOSED TECHNOLOGY BASED EFFLUENT LIMITATIONS	9
2.1	MINIMIZING PESTICIDE DISCHARGES	Q
2.1	WATER QUALITY RELATED ADVERSE INCIDENT REPORTING	
2.3	VISUAL INSPECTIONS	
2.4	Corrective Actions	
2.5	Recordkeeping	
2.6	ACTIVITY SUMMARY	11
3.0	PROPOSED WATER QUALITY BASED EFFLUENT LIMITATIONS	12
3.1	Applicable Water Quality Standards	12
3.2	Antidegradation	
<u>4.0</u>	PDMP REQUIREMENT FOR LARGE OPERATORS	14
<u>5.0</u>	NOI REQUIREMENTS	15
<u>6.0</u>	AUTHORIZATION TO DISCHARGE	15
7.0	SCHEDULE OF COMPLIANCE	15
8.0	OTHER INFORMATION	15
8.1	Permit Duration	15
8.2	PERMIT DURATION	
8.3	REFERENCES AND CITED DOCUMENTS	
8.4	CERTIFICATION AND LICENSE	

### **FACT SHEET**

### KENTUCKY POLLUTANT DISCHARGE ELIMINATION SYSTEM PERMIT TO DISCHARGE INTO WATERS OF THE COMMONWEALTH GENERAL PERMIT FOR PESTICIDE APPLICATION

#### 1.0 BACKGROUND

#### 1.1 Introduction

Pesticides were first regulated in the United States when Congress passed the Federal Insecticides Act in 1910. Because the sale of ineffective products was common at the time, the purpose was to try to protect farmers from fraudulent products and misleading claims. The law set manufacturing standards for insecticides and fungicides and provided for the seizure of adulterated substances. The number of agricultural pesticides grew, and in response to concern over their widespread use, Congress passed the Federal Insecticide, Fungicide, and Rodenticide Act (FIFRA) in 1947. The law required all pesticides to be properly registered through the United States Department of Agriculture (USDA) and established guidelines for product labeling. The focus of pesticide regulation began to shift from protecting consumers to protecting public health and the environment when the effects of indiscriminate pesticide use came into question. The responsibility for regulating pesticides was given to The Environmental Protection Agency (EPA) when it was created in 1970. FIFRA was re-written in 1972 and EPA now regulates the sale, distribution and use of pesticides through the current law. EPA uses product labeling to ensure that pesticides will not pose an unreasonable risk to human health or the environment when used in accordance with the instructions. It is illegal under federal law to use a registered pesticide in a manner inconsistent with its labeling.

Over the past ten years, several courts have addressed the question of whether or not a National Pollutant Discharge Elimination System (NPDES) permit is required by the Clean Water Act (CWA) to apply pesticides. The cases have had conflicting outcomes as to whether or not pesticides are considered pollutants and when a permit is actually required. On November 27, 2006, EPA issued a final rule clarifying that an NPDES permit is not required when pesticides are applied directly to or over water, providing that the application is consistent with FIFRA requirements. The rule became effective on January 6, 2007. However, environmental and industry interest groups quickly challenged the rule.On January 7, 2009, the U.S. Sixth Circuit Court of Appeals vacated the EPA rule in *National Cotton Council of America v. EPA*, stating it was not a reasonable interpretation of the CWA. The court held that biological pesticides and chemical pesticides that leave a residue fall within the CWA definition of "pollutant" and an NPDES permit is required for the discharge of either of these pollutants if discharged from a point source for which NPDES permits are required. However, the court did not define what constitutes a pesticide residual. EPA assumes that all chemical pesticides will in fact leave a residue once the product has performed its intended purpose and that any means of application constitutes a point source, such as the discharge from the nozzle of a spray system.

The court later issued a two-year stay until April 2011 at the request of EPA, after which NPDES permits will be required for discharges to waters of the United States of biological pesticides and chemical pesticides that leave a residue. On November 2, 2009, the U.S. Supreme Court was petitioned to review the Sixth Circuit Court decision. The Supreme Court denied the request to hear the case, which left the April 2011 date to require NPDES permits unchanged. On March 28, 2011, a motion filed by EPA to stay the mandate until October 31, 2011 was granted by the Sixth Circuit Court of Appeals. NPDES permits are required as of this new date for discharges related to pesticides.

States delegated by EPA to implement the provisions of the CWA must develop the appropriate permits that satisfy the regulatory requirements of the NPDES program and that adequately protect water quality. Therefore, the Kentucky DOW is issuing a Kentucky Pollutant Discharge Elimination System (KPDES) general permit that authorizes the discharge of pollutants occurring from applying liquid pesticides under circumstances that make contact with surface water either intentional or unavoidable. A general permit is being issued because it is appropriate when multiple operations within a specific industry perform similar activities that can be addressed by a single set of permit conditions.

This permit regulates discharges from using liquid pesticides in general terms. It does not include any requirements that apply to a specific pesticide, a particular pesticide product, or a certain pollutant. This permit does not address terrestrial pesticide applications made to control pests on agricultural crops. This permit does not address other terrestrial pesticide applications unless there is an unavoidable discharge to surface water due to proximity. Applications to grounds where no surface water exists, including applications to temporarily dry intermittent streams and ditches do not constitute a point source discharge. This permit does not address the issue of off target spray drift.

Granular, powdered or other dry pesticides are not considered liquid or waterborne industrial waste and are therefore not required to obtain a wastewater discharge permit under the KPDES program, unless mixed with water or some other liquid before application. This permit does not address pesticide applications made with foggers. Because cold and thermal foggers produce a suspended mist and not a measurable liquid flow, applications of this type do not constitute a point source discharge. Storm water runoff from agricultural land, silviculture activities, orchards, cultivated crops, pastures, rangelands, forestlands and irrigation return flows are also exempt from coverage, even if the discharge is known to contain pesticides. In 1987, Congress amended the CWA to exempt these types of discharges from NPDES permitting requirements.

Because the date after which discharges related to pesticides are legally required to be permitted has passed, coverage under this permit will be automatic. That means coverage is available without a permit application and approval process. As such, an operator is authorized to discharge under the terms and conditions of this permit without notifying the DOW or receiving correspondence from the DOW. Any pesticide user must comply with all applicable FIFRA requirements, regardless of coverage under this permit. This permit includes additional requirements that do not contradict FIFRA requirements.

#### 1.2 Selected Definitions

**Action Threshold** is the point at which pest control action must be taken because pest populations, or environmental conditions caused by pest populations, can no longer be tolerated. The action threshold can vary by pest, location, and season. Often, the action threshold is expressed as the number of pests per unit area. The action threshold can also represent a zero or near zero tolerance level.

**Active Ingredient** means the component of a pesticide meant to prevent, destroy, repel or mitigate a pest, or that functions as a plant regulator, desiccant or defoliant. The term generally refers to all but the inert portion of a pesticide.

**Agricultural Land** is distinctive land that is cultivated and specifically used for the production of crops or any other plant produced commodity.

**Antidegradation** is a policy developed and adopted as part of the state's water quality standards that ensures protection of existing water uses and maintains the existing level of water quality where that water quality exceeds levels necessary to protect both fish and wildlife propagation and recreation in and on the water.

**Application** or applying means the placing of a pesticide for effect, including mixing, loading and transport.

**Applicator** refers to a person, group or organization that applies pesticides and is not involved with any of the functions of an operator. Any given facility cannot have an applicator without also having an operator.

**Best Management Practices** means a schedule of activities, prohibitions of certain practices, maintenance procedures and other management practices designed to prevent or reduce surface water pollution. The term also includes treatment requirements, operating procedures, and practices that control plant site runoff, spills or leaks, sludge or waste disposal, or drainage from raw material storage.

**Biological Pesticides** include microbial pesticides, biochemical pesticides and plant-incorporated protectants (PIPs). Microbial pesticides are pesticides that include a microbial agent intended for preventing, destroying, repelling or mitigating any pest or that is used as a plant regulator, defoliant or desiccant. A microbial agent is a eukaryotic microorganism, a prokaryotic microorganism or a parasitically replicating microscopic element and may include protozoa, algae, fungi, Eubacteria, Archaebacteria and viruses. Biochemical pesticides are pesticides that are a naturally occurring substance, or structurally similar and functionally identical to a naturally occurring substance, that has a history of exposure to people and the environment, has demonstrated minimal toxicity, and has a non-toxic mode of action on target pests. PIPs are substances intended to be produced and used in a living plant or its produce and in the genetic material necessary to produce the substances. PIPs include any inert ingredients contained in the plant or its produce.

**Chemical Pesticides** are any pesticides not classified as biological pesticides. The definition includes phosphorus inactivation chemicals such as aluminum sulfate, if used as a pesticide or pesticide aid.

**Cold Water Aquatic Habitat** means surface water and associated substrate capable of supporting indigenous aquatic life or self-sustaining or reproducing trout populations on a year-round basis.

**Control Measures** include management practices, operating procedures, application techniques, storage methods, maintenance schedules or other steps taken to reduce or eliminate pesticide discharges.

**Declared Pest Emergency Situation** is an event defined by the public declaration of a pest emergency by a federal, state or local governmental agency. The public declaration of a pest emergency may be based upon significant risk to human health, substantial economic loss or the threat to an endangered species.

**Exceptional Water** is generally a unique water of the Commonwealth. The term may include waters that contain a fish community that is rated as "excellent" by the Index of Biotic Integrity; waters that contain a macro invertebrate community that is rated as "excellent" by the Macro invertebrate Bio-assessment Index; or waters that are in the Cabinet's reference reach network. The term automatically includes any water identified as Outstanding State Resource Water.

**Facility** means an area in which an activity takes place, in this case the application of liquid pesticide, with a point source discharge that is subject to regulation under the KPDES program. It is the area under control of the operator.

**Habitat** is the place where a pest is usually found. It is the natural environment of a particular species of plant, animal or other type of organism. A species' environment includes the water, land and air in which it lives or may be sustained.

**High Quality Water** means surface water not listed as Outstanding State Resource Water, Exceptional Water or as Impaired Water. This is therefore the default category for any surface water not assessed by the Cabinet.

**Impaired Water** means surface water that assessed by the Cabinet as not fully supporting one or more of its designated uses and has been listed in the latest approved Integrated Report to Congress.

**Inert Ingredient** is a substance or group of structurally similar substances, other than an active ingredient, that is intentionally included in a pesticide product. Inert ingredient also means any substance, such as a selectable marker, used to confirm or ensure the presence of the active ingredient, and includes the genetic material necessary for the production of the substance, if genetic material is intentionally introduced into a living plant in addition to the active ingredient.

**Large Operation** means any facility not meeting the qualifications of a small operation.

**Minimize** means to reduce and/or eliminate. As used in this permit, the term also means to maintain a minimum level without allowing an unnecessary increase.

**Operator** refers to a person, group or organization that provides financing for pesticide applications, that makes the decision to apply pesticides, that performs the activities that are necessary to ensure compliance with this permit or that has authority over those whom perform the activities that are necessary to ensure compliance with this permit. Any given facility must have an operator, but not necessarily an applicator, as an operator can also perform the function of an applicator.

Outstanding State Resource Water is generally a unique water of the Commonwealth. The term may include waters that are part of a relatively undisturbed watershed that can provide basic scientific data and possess outstanding water quality characteristics; waters that support a diverse or unique native aquatic flora or fauna; waters that provide exceptional aesthetic or ecological value; waters that are part of a unique geological or historical area; or waters that possess physical or chemical characteristics that provide an unusual aquatic habitat within a physiographic region. The term automatically includes waters identified under the Kentucky Wild Rivers Act, the Kentucky Nature Preserves Act, the Federal Wild and Scenic Rivers Act and waters that support endangered or threatened species.

**Permittee** is a term used to describe the permit holder. The term has the same meaning as "operator", except that an operator is only a permittee while having coverage under this permit. Requirements made of permittees by this permit do not necessarily have to be carried out by the operator, but it is the ultimate responsibility of the permittee to ensure compliance with the requirements of this permit.

**Pest** means any unwanted organism. The term may include rodents, insects, weeds, spiders, snails, moss, algae, mussels or fungus. The target pest is that particular pest for which a pesticide is intended to work.

**Pest Management Area** is the region, zone or locale for which pest management activities are being conducted, such as a city, a watershed, a wildlife refuge or a county. A pest management area may include one or possibly many treatment areas.

**Pesticide** includes any substance or mixture of substances intended for preventing, destroying, repelling, or mitigating any pest, and any substance or mixture of substances intended for use as a plant regulator, defoliant, or desiccant, or any nitrogen stabilizer.

The term does not include:

- any article that is a "new animal drug" within the meaning of Section 201 of the Federal Food, Drug and Cosmetic Act (FFDCA) that has been determined by the Secretary of Health and Human Services not to be a new animal drug by a regulation establishing conditions of use for the article, or that is an animal feed within the meaning of Section 201 of the Act bearing or containing a new animal drug.
- liquid chemical sterilant products (including any sterilant or subordinate disinfectant claims on those products) for use on a critical or semi-critical device, as defined in the FFDCA. For purposes of the preceding sentence, the term "critical device" includes any device that is introduced directly into the human body, either into or in contact with the bloodstream or normally sterile areas of the body and the term "semi-critical device" includes any device that contacts intact mucous membranes, but that does not ordinarily penetrate the blood barrier or otherwise enter normally sterile areas of the body.

The term applies to insecticides, herbicides, fungicides, rodenticides, and various other substances used to control pests. The definition encompasses all uses of pesticides authorized under FIFRA, including uses authorized under Section 3 (registration of pesticides), Section 5 (experimental use permits), Section 18 (emergency exemptions), Section 24(c) (special local needs), and Section 25(b) (exemption of pesticides from FIFRA).

Note: Drugs used to control diseases of humans or animals (such as livestock and pets) are not considered pesticides; those drugs are regulated by the Food and Drug Administration. Fertilizers, nutrients, and other substances used to promote plant survival and health are not considered plant growth regulators and thus, are not pesticides. Biological control agents, except for certain microorganisms, are exempted from regulation as pesticides under FIFRA. (Biological control agents include beneficial predators such as birds or ladybugs that eat insect pests, parasitic wasps, fish, etc).

This permit uses the term "pesticide" when referring to a substance as applied. When referring to the portion of a substance with pesticidal qualities, the permit uses the term "active ingredient."

**Pesticide Research and Development** refers to creative work undertaken on a systematic basis to gain new knowledge, and to use this new knowledge to develop new or improve products or procedures.

**Point Source** is any discernible, confined, and discrete conveyance, including but not limited to any pipe, ditch, channel, tunnel, conduit, well, discrete fissure, container, rolling stock, concentrated animal feeding operation, landfill leachate collection system, vessel, or other floating craft from which pollutants are or may be discharged. The term does not include return flows from irrigated agriculture or agricultural storm water runoff. As used in this permit, the term describes both stationary and mobile sources as "points."

**Pollutant** means dredged spoil, solid waste, incinerator residue, filter backwash, sewage, garbage, sewage sludge, munitions, chemical wastes, biological materials, heat, wrecked or discarded equipment, rock, sand, cellar dirt, and industrial, municipal, and agricultural waste discharged into water. In regards to pesticide use, a biological pesticide is considered a "biological material," and any pesticide residue resulting from use of a chemical pesticide is considered a "chemical waste."

**Sewage System** means individually or collectively those constructions or devices used for collecting, pumping, treating and disposing of liquid or waterborne sewage, industrial waste or other waste.

**Small Operation** refers to the activity of a private enterprise that does not exceed the Small Business Administration (SBA) size standards found in Title 13 of the Code of Federal Regulations (13 CFR), 13 CFR 121.201, or a local government that serves a population of 10,000 people or less. The DOW realizes that the SBA defines small as serving less than 50,000 persons, but has adopted EPA's lower threshold of 10,000 persons.

**Surface water** means waters having well-defined banks and beds, either constantly or intermittently flowing; lakes and impounded waters; marshes and wetlands; and any subterranean waters flowing in well-defined channels and having a demonstrable hydrologic connection with the surface. Lagoons used for waste treatment and effluent ditches that are situated on property owned, leased, or under valid easement by a permitted discharger are not considered surface waters of the Commonwealth. As used in this permit, the term describes only those features where water is present at the time of the activity.

**Toxicity** is the property of a pesticide, or some other substance, that causes any adverse physiological effects on a living organism. Pesticides with this property are considered to be toxic.

**Treatment Area** means the area where pesticides are actually applied and any extended area where applied pesticides are present and are intended to act. If pesticides are applied at a single location, such as through a drip line into a canal for example, the treatment area is the entire area intentionally affected by the pesticide. The treatment area is usually a portion of a larger pest management area.

Warm Water Aquatic Habitat means surface water and associated substrate capable of supporting indigenous warm water aquatic life.

Water Quality Related Adverse Incident is an event when a person, domesticated animal, plant or any other non-target organism suffers an unexpected toxic or adverse effect because of contact with surface water that has been affected by the use of pesticides. Toxic or adverse effects may include distressed, lethargic, floating or dead fish and wilted or discolored vegetation. An unexpected toxic or adverse effect from using a pesticide that is not due to contact with surface water is an "adverse incident", but is not related to water quality and is therefore not a water quality related incident.

Water's Edge is the land sloping toward and immediately bordering surface water. Land application of pesticides to this area may result in unavoidable pesticide contact with surface water. The term is used in this permit to describe an area where due to its shape a linear annual treatment area threshold expressed in miles is used instead of an annual treatment area threshold expressed in acres.

#### 1.3 Area of Coverage

This permit covers all facilities located wholly or in part within the Commonwealth of Kentucky.

#### 1.4 Covered Facilities

Any facility with an eligible discharge shall have automatic coverage under this permit. All eligible discharges are authorized upon the effective date of this permit. All facilities with an eligible discharge shall abide by the terms and conditions of this permit upon the effective date. Facilities with ineligible discharges shall have an individual KPDES permit.

### 1.5 Eligible Discharges

All discharges created by applying liquid pesticides directly to surface water and all non-agricultural land applications where pesticide contact with surface water is either intentional or unavoidable, except those excluded discharges.

Eligible discharges may include: applying pesticides directly to surface water to manage aquatic animals or submersed, emersed or floating vegetation in the water; or applying pesticides over surface water to manage flying insects that breed and live in or close to water; or applying pesticides to a utility right-of-way or a forest canopy to manage invasive vegetation where surface water exists within the right-of-way or below the canopy.

Only those initial discharges to surface water due to the use of pesticides are required to have coverage under this permit. For instance, using pesticides to clear unwanted vegetation in a catch basin does not require permit coverage, even though storm water runoff may cause the catch basin to discharge pesticides to surface water during a rainfall. The same holds true for hatchery ponds, which may be drained to surface water.

### 1.6 Excluded Discharges

Discharges created by applying pesticides to agricultural land are excluded from coverage under this permit. However, this permit makes no judgment as to whether a KPDES permit may actually be required by the CWA.

The following discharges are excluded from coverage under this permit and must be authorized by an individual permit:

- Designated as Cold Water Aquatic Habitat (CAH) or as Outstanding State Resource Water (OSRW) as listed in 401 KAR 10:026, Section 5.
- Categorized as Outstanding National Resource Water (ONRW) or as Exceptional Water (EW) as listed in 401 KAR 10:030, Section 1.
- Listed in the most recent Integrated Report to Congress on Water Quality in Kentucky (303(d) and 305(b) report) as impaired for the specific pesticide being used, or any of its constituents. For instance, applying the pesticide copper sulfate to surface water impaired for either copper or sulfate would not be eligible because copper sulfate can degrade into these two substances.

Surface water designations and categorizations are available at:

http://www.lrc.state.ky.us/kar/401/010/026.htm and http://www.lrc.state.ky.us/kar/401/010/030.htm

The 303(d) and the 305(b) Integrated Reports to Congress are available at:

http://water.ky.gov/waterquality/pages/integratedreports.aspx

The DOW may exclude any discharge from coverage under this general permit if it determines that an individual permit would better address the discharge.

#### 1.7 Receiving Waters

This permit authorizes discharges to surface water:

- Classified as Warmwater Aquatic Habitat (WAH), Primary/Secondary Contact Recreation (PCR/SCR) and Domestic Water Supply (DWS) as listed in 401 KAR 10:026, Section 5.
- Listed in the most recent Integrated Report to Congress on Water Quality in Kentucky (303(d) and 305(b) report) as impaired, if the impairment is not for the specific pesticide that is being used, or any of its constituents.
- •Categorized as High Quality as listed in 401 KAR 10:030, Section 1, provided the discharge complies with the additional controls as specified in this permit.

#### 1.8 Permitting Action

This is the first issuance of a KPDES general permit for discharges resulting from the use of pesticides.

### 2.0 PROPOSED TECHNOLOGY BASED EFFLUENT LIMITATIONS

Pursuant to Title 40 of the Code of Federal Regulation (40 CFR), 40 CFR 122.44(a)(1), as incorporated by 401 KAR 5:065, Section 2(4), each NPDES permit issued by a delegated state shall include conditions that meet technology based effluent limitations and standards. Those conditions shall be based on the effluent limitations and standards promulgated under Section 301 of the CWA, or on the new source performance standards promulgated under Section 306 of the CWA, or on effluent limitations determined on a case-by-case basis under Section 402(a)(1)(B) of the CWA, or on a combination of the three, in accordance with 40 CFR 125.3(c)(3).

40 CFR 125.3(a)(2), as incorporated by 401 KAR 5:080, Section 2, establishes the minimum level of control that must be imposed in permits issued under Section 402 of the CWA. Permits for discharges other than those from a Publicly Owned Treatment Works (POTW) shall contain the following technology based treatment requirements in accordance with the following statutory deadlines: the best practicable control technology currently available (BPT) for all pollutants by March 31, 1989; the best conventional pollutant control technology (BCT) for conventional pollutants by March 31, 1989 and the best available technology economically achievable (BAT) for toxic or non-conventional pollutants by March 31, 1989.

However, EPA has not promulgated an effluent limitation guideline (ELG) for discharges associated with the application of pesticides for any of these three treatment levels. When EPA-promulgated effluent limitations are inapplicable, permit limitations may be based on a case-by-case Best Professional Judgment (BPJ) interpretation in accordance with 40 CFR 125.3(c)(2). The permit writer shall consider the appropriate technology for the category or class of point sources of which the applicant is a member, based upon all available information and shall consider any unique factors relating to the applicant.

40 CFR 122.44(k)(2) allows for Best Management Practices (BMPs) to be used in lieu of numeric limitations when numeric limitations are infeasible. Biological pesticides use microbial agents, most commonly based on a strain of Bacillus thuringiensis. Biological materials of this nature do not contain conventional pollutants for which numeric limits could be established. In the case of discharges from chemical pesticides, the time at which a numeric effluent limitation would apply is not clear, since a residue only comes into existence at some point after the actual discharge. A sample of the pesticide mixture that was applied could not be measured against an effluent limitation, since the mixture would have been diluted to varying degrees by surface water before the limit would apply.

Therefore, only non-numeric effluent limitations will be used in this general permit in accordance with a BPJ evaluation of the eligible discharges listed in Section 1.4. In accordance with the CWA and 40 CFR 122.44(k), as incorporated by 401 KAR 5:065, Section 2(4), this general permit includes narrative conditions (BMP effluent limitations incorporated through certain control measures instead of numeric effluent limitations) to reduce both the quantity of pesticide discharges and the likelihood of unintentional pesticide discharges because numeric limitations are infeasible, and the practices are reasonably necessary to carry out the purposes and intent of the CWA.

#### 2.1 Minimizing Pesticide Discharges

The following control measures shall be used to minimize pesticide discharges:

- 1. The permittee shall use no more than the necessary amount of pesticide, no more frequently than necessary to control the target pest and shall apply the pesticide in suitable weather conditions, in accordance with the label.
- 2. The permittee shall keep application equipment in proper operating condition by calibrating, cleaning and performing maintenance on a regular basis and by making repairs when necessary.

Before making the first pesticide application covered by this permit and once per calendar year afterwards (before making the first pesticide application for that calendar year) the permittee shall:

- 1. Determine the basis of the pest problem, such as impeded land or water uses like fishing and recreation, increased health risks and the propagation of disease or utility interference.
- 2. Analyze surveillance data from the previous year to help identify the cause of the problem, to determine if the problem is reoccurring or if there are new sources that are contributing to the problem. If data from the previous year for the specific pest management area is not available, older data or data from a similar location may be used.
- 3. Establish pest size or population density to serve as an action threshold.
- 4. Identify the current pest distribution and estimate the distribution potential without the use of pesticides.

5. Identify specific pest species to target and develop species-specific management strategies based on species development and behavior.

- 6. If applicable, identify flying insect breeding sites so that larva control programs can be implemented.
- 7. If applicable, identify factors causing or contributing to weed or algae problems such as excessive nutrients.
- 8. If applicable, identify factors causing or contributing to aquatic animal problems such as accidental introduction of exotic species.

Before making every pesticide application covered by this permit, the permittee shall:

- 1. Conduct surveillance to determine if the action threshold has been met.
- 2. Determine if the current climate would be able to support populations beyond the threshold and evaluate the method and timing of applying pesticides to reduce any possible affects on the environment and on non-target organisms.
- 3. Evaluate using pesticides against the most susceptible stage of pest development.

Control measures are required only to the extent that they are applicable to the type of pesticide product being used and its intended function. For example, pesticides are sometimes used as a preventative measure. When pre-emergent herbicides are used in order to prevent seed germination, action thresholds or surveillance data may not be relevant. If the discharges covered by this permit are due to the application of a pesticide that is being used solely for the purpose of research and development, then control measures only have to be implemented to the extent that they do not compromise research results.

Coverage under this permit does not relieve the permittee from the requirement to follow FIFRA labeling. If it is determined that a pesticide has been applied at a higher rate than specified by the manufacturer's directions, either through error or poorly calibrated equipment, then the permittee is in violation of this permit because pesticide discharges are not being minimized. The requirement to minimize pesticide discharges does not suggest that the permittee must use less than the recommended application rates specified by the product label.

#### 2.2 Water Quality Related Adverse Incident Reporting

In order to provide an opportunity for the Cabinet to respond, if necessary, this permit contains a notification requirement when the permittee become aware that a water quality related adverse incident has occurred.

The permittee shall provide a written account of a water quality related adverse incident caused by a liquid pesticide discharge to the appropriate DOW Regional Office as listed in Attachment A within thirty days of the incident. This requirement is in addition to the reporting requirements of FIFRA, Section 6(a)(2) and 40 CFR Part 159.

The report must contain the following information:

- 1. The name of the surface water affected and any changes in appearance such as color, sheen or clarity.
- 2. The name of the affected species and an estimate of the amount and size of any dead or distressed organisms.
- 3. The size of the affected area, such as stream distance, lake area or terrestrial acreage.
- 4. The name of the pesticide, application rate, application method, active ingredient and EPA registration number.
- 5. A habitat description and the circumstances under which the incident occurred.
- 6. An identification of what actions will be taken to correct, remedy, cleanup or otherwise address the incident and prevent the incident from reoccurring.
- 7. How and when the incident was discovered.
- 8. If biological tests or water sampling were conducted, provide a summary of the test results within thirty days of the results becoming available.

Reporting a water quality related adverse incident occurring to non-target pests that are similar in kind to the target pest is not required. For example, if a different species of fly is affected by the application of a pesticide intended for black flies only, then a report is not required.

Water quality related adverse incidents do not include those occurring to terrestrial organisms, unless the incident was caused by contact with surface water affected by a pesticide. For instance, brown vegetation caused by foliage having a direct contact with a pesticide is not considered a water quality related adverse incident, and a report is not required.

If a federally listed threatened or endangered species or its federally designated critical habitat is adversely affected by the use of a pesticide, then the permittee must immediately notify the U.S. Fish and Wildlife Service (FWS).

Additional information on federally listed threatened or endangered species and federally designated critical habitat is available at: www.fws.gov

### 2.3 Visual Inspections

Although visual inspections may be subjective by nature, they can be used in a practical manner to determine compliance with this permit. Visual monitoring is required as a means of identifying instances of harmful impact to non-target organisms related to the use of pesticides in a given area.

#### The permittee shall:

- 1. Conduct visual inspections while applying pesticides for immediate and observable water quality related adverse incidents. This requirement only applies when visual inspections are possible. For instance, visual inspections may not be possible during nighttime applications or when the treatment area is inaccessible.
- 2. Conduct post–application visual inspections in and around the treatment area for observable water quality related adverse incidents. This requirement only applies if the operator performs surveillance or effectiveness checks as part of their normal pest management program.

#### 2.4 Corrective Actions

A corrective action requirement is included to help document and eliminate environmental problems associated with pesticide use and to promote compliance with permit requirements.

If any of the following situations occur, the permittee shall take specific actions to correct the situation and to prevent reoccurrence.

- 1. Failure to meet the technology based effluent limitations.
- 2. Pesticide applications are causing or contributing to an excursion of a narrative water quality standard.
- 3. Pesticide applications cause a water quality related adverse incident.

Corrective action shall be taken before the next pesticide application or otherwise as soon as possible. In addition, the process of considering and selecting discharge control measures must be evaluated for effectiveness. The permittee shall document any event that triggers a corrective action within thirty days of the event. The documentation must include a description of the event, the date the event took place, the date the permittee learned of the event and how the event was discovered. The permittee shall summarize any corrective actions taken, including date begun, date complete, or the anticipated completion date. The permittee shall document what measures are taken to prevent a reoccurrence of the event. The permittee shall maintain a copy of corrective actions at the operator's business address and shall make the records available upon request to Cabinet personnel.

#### 2.5 Recordkeeping

The permittee shall keep a record of those items identified in (a) though (j) of the recordkeeping requirements for agricultural pest control within the Kentucky Department of Agriculture administrative regulation, 302 KAR 27:020, Section 1(3). The permittee shall maintain a copy of records at the operator's business address and shall make the records available upon request to Cabinet personnel.

#### 2.6 Activity Summary

Permittees shall prepare a summary of activity for each calendar year. The summary shall contain the permittee name and the applicator name(s). The common name of any pesticide used during the year must be included, with the registration number(s), application method and quantity applied. The summary shall include a brief outline of any water quality related adverse incidents that occurred during the year and any corrective actions taken. The summary shall be completed by February 15 of each year. The permittee shall maintain a copy of the summary at the operator's business address and shall make the summary available upon request to Cabinet personnel.

#### 3.0 PROPOSED WATER QUALITY BASED EFFLUENT LIMITATIONS

#### 3.1 Applicable Water Quality Standards

Pursuant to 40 CFR 122.44(d)(1), as incorporated by 401 KAR 5:065, Section 2(4), each NPDES permit issued by a delegated state shall include conditions that meet water quality standards and state requirements. Those conditions shall be in addition to or more stringent than an ELG promulgated under Sections 301, 304, 306, 307, 318 or 405 of the CWA when necessary to achieve water quality standards established under Section 303 of the CWA, including state narrative criteria for water quality. 40 CFR 122.44(d)(1)(i) stipulates that limitations must control all pollutants or pollutant parameters (either conventional, nonconventional, or toxic) that the Director determines are or may be discharged at a level which will cause, have the reasonable potential to cause, or contribute to an excursion above any state water quality standard, including state narrative criteria for water quality.

The stated purpose of a pesticide is to control an unwanted organism. Biological pesticides have a non-toxic mode of action and by definition, discharges from their application will not have the reasonable potential to cause an excursion of a water quality standard. Chemical pesticides are toxic to the target species and it is possible that they contain substances that could degrade surface water. However, only after a chemical pesticide has completed its intended purpose is it considered a pollutant for which this KPDES permit is required. Therefore, it is not possible to determine if their application will have the reasonable potential to cause an excursion of a water quality standard since the actual residue typically cannot be measured. Attempting to establish a numeric water quality based effluent limitation for a particular pollutant based on some type of in-stream or surface water monitoring is difficult because the origin of elevated pollutant levels could not be traced back to the actual discharge. Therefore, only state narrative criteria for water quality apply to the discharges covered by this permit.

401 KAR 10:031, Section 2(1) establishes the minimum criteria that apply to all surface waters. This section states that surface waters shall not be aesthetically or otherwise degraded by substances that:

- Settle to form objectionable deposits
- Float as debris, scum, oil, or other matter to form a nuisance
- Produce objectionable color, odor, taste, or turbidity
- Injure, are chronically or acutely toxic to or produce adverse physiological or behavioral responses in humans, animals, fish, and other aquatic life
- Produce undesirable aquatic life or result in the dominance of nuisance species
- Cause fish flesh tainting

Any discharge that causes or contributes to an excursion of a narrative water quality standard is prohibited and is a violation of this permit.

#### 3.2 Antidegradation

The CWA requires each State to develop an antidegradation policy and associated implementation procedures for the protection and maintenance of a water body's existing water quality. Kentucky's antidegradation policy is found in 401 KAR 10:029, Section 1. The antidegradation policy implementation methodology is contained in 401 KAR 10:030.

The purpose of 401 KAR 10:026 through 10:031 is to safeguard the surface waters of the Commonwealth for their designated uses, to prevent the creation of new pollution of these waters, and to abate existing pollution. Where the quality of surface water exceeds that necessary to support propagation of fish, shellfish, wildlife and recreation in and on the water, that quality shall be maintained and protected unless the Cabinet finds, after full satisfaction of the intergovernmental coordination and public participation provisions of the Cabinet's continuing planning process, that allowing lower water quality is necessary to accommodate important economic or social development in the area in which the waters are located.

The procedure for implementing antidegradation requirements in general permits is found in 401 KAR 10:030, Section 1(3)(b)2. The Cabinet may introduce permit conditions to satisfy antidegradation requirements and must describe in the Fact Sheet how the general permit complies with antidegradation requirements.

Regarding antidegradation and lowering water quality, the application of pesticides does not necessarily have a negative affect, depending on the specific pesticide that is being used. In some cases, the use of a pesticide improves

water quality. If a pesticide prevents the growth of algae for instance, the dissolved oxygen level of surface water will not be depleted by subsequent algae decay.

It has already been determined that any pesticide registered for use under the FIFRA will not pose a risk to the environment if used in accordance with its labeling. This permit requires pesticides to be used in accordance with their label through technology based effluent limitations. In addition, the discharges covered by this permit are inherently different from typical wastewater discharges. Pesticides are deliberately purchased and used with a beneficial intention. Most other discharge permits are issued as a means to dispose of an unwanted wastewater.

However, in an effort to further protect high quality waters the DOW has decided to include within this permit additional requirements that provide alternatives to the use of pesticides. In some instances, the need to use pesticides can be reduced or virtually eliminated by using alternative strategies for pest control. Therefore, operators of permitted facilities with a direct discharge into surface water categorized as high quality water shall investigate the possibility of using the following methods of pest control instead of using pesticides:

#### Mechanical Removal Method

This option involves physically removing the pest from the area. Examples include pulling, mowing, cutting, burning and trapping. Appropriate best management practices have to be used to minimize any environmental disturbances caused by using this method.

#### Habitat Alteration Method

This procedure consists of increasing pest mortality by altering the pest habitat to make it less suitable to produce and sustain the pest species. Alterations may include eliminating standing water to control mosquito breeding grounds or using pond dyes to inhibit algae growth.

#### • Biological Control Method

This technique makes use of organisms such as herbivores, predators, parasites and pathogens to combat pests. The mosquito fish (Gambusia affinis) feeds on mosquito larvae and is an example of using biological control as an alternative to using pesticides.

The permittee shall evaluate these options prior to each pesticide application covered by this permit, considering their impact on water quality, impact to non-target organisms, effectiveness and feasibility verses those of applying a pesticide. If practical, one or more of these alternatives shall be used instead of applying pesticides that lead to a discharge to high quality water. If an alternative method is successful in eradicating a pest, the permittee shall consider taking steps to prevent the pest species from being reintroduced into the pest management area. The implementation of these requirements shall be documented by the permittee in the Pesticide Discharge Management Plan (PDMP) and are in addition to the standard PDMP requirements that apply. If the permittee is not required to develop a PDMP, then the implementation of any alternative methods of pest control shall be documented and kept on file with the other records as required by the recordkeeping section of this permit.

These requirements clarify the DOW's expectation of permittees to meet all applicable antidegradation requirements. The specific goal of these requirements is to prevent any lowering of water quality of those surface waters categorized as high quality. In addition to protecting high quality waters, this permit also protects impaired waters because coverage under this permit is not available for discharges to waters impaired for the specific pesticide being used, or any of its constituents.

Therefore, the conditions of 401 KAR 10:029, Section 1 and 401 KAR 10:030, Section 1 have been satisfied by this permit action. If DOW determines that additional controls or requirements beyond those contained in this permit are necessary to meet antidegradation requirements, then the operator shall be required to obtain an individual permit.

### 4.0 PDMP REQUIREMENT FOR LARGE OPERATORS

The DOW has adopted EPA's criteria for large and small designations to determine which permittees must develop a Pesticide Discharge Management Plan (PDMP). Therefore, the following requirements are applicable only to those facilities that meet the definition of a large operation.

The permittee shall develop and implement a PDMP for their facilities covered by this permit. The plan shall be complete at the time pesticide application commences. The permittee shall maintain a copy of the PDMP at the operator's business address and shall make the plan available upon request to Cabinet personnel. The plan may incorporate by reference any other documents that may also be used to comply with the requirements of this permit.

The plan shall include the following items:

#### 1. Pesticide Discharge Management Team

The plan shall list a qualified discharge management team, including each member's name, responsibility and contact information. The list must include the name of a person who performs each of these specific tasks: making pest management decisions, making pesticide applications, performing visual inspections, taking corrective actions, detecting or responding to a leak or spill and developing the PDMP. The team may include as many or as few members as necessary to fulfill the requirements of this permit.

If the pesticide applicator is unknown when the team is established, indicate when the applicator can be identified. Include any written agreements between the permittee and another operator or pesticide applicator that specify the separation of responsibilities regarding the requirements of this permit.

#### 2. Pest Management Area Description

The plan shall describe the management area in detail, including an explanation of the pest problem, an identification of the target pest, an explanation of the action thresholds and how they were determined, and the probable cause of the pest problem. If surveillance data from the previous year was not used to identify the cause of the pest problem, then include an explanation of how the cause was determined. If data from another location is used, as allowed by this permit, then explain how that data is relevant.

#### 3. Pest Management Area Map

The plan shall include a map (topographical, city, county or other appropriate map) of the management area and treatment area(s).

#### 4. Discharge Control Measures Description

The plan shall describe what control measures are being used to minimize pesticide discharges in accordance with permit requirements. The plan shall list the pesticide application frequency and rate and how they were determined. An evaluation of the affect the pesticide's active ingredients will have on the environment shall also be included. The plan must describe how weather data such as temperature, wind speed and rainfall is gathered, including an explanation of how that information is evaluated to determine if conditions are favorable for applying pesticides.

#### 5. Water Quality Related Adverse Incident Procedures

The plan shall contain procedures for identifying, documenting and responding to a water quality related adverse incident, including protocols for notifying the appropriate personnel, emergency response organizations and regulatory agencies.

#### 6. Visual Inspection Scheduling and Procedures

The plan shall include a schedule for when visual inspections will be conducted, including an explanation of the inspection procedures and protocols.

#### 7. Spill Response Procedures

The plan shall contain procedures for stopping, containing and cleaning up leaks or spills, including protocols for notifying the appropriate personnel, emergency response organizations and regulatory agencies. Individuals that may cause, detect or respond to a leak or spill must be trained in the correct spill response procedures and must have the necessary spill response equipment available to them.

#### 8. PDMP Modifications

The PDMP shall be modified when a change in the facility significantly alters the type, frequency or volume of pesticides discharged, or anytime the permittee takes corrective action. Modifications must be made within 90 days of the change or the corrective action.

Fact Sheet KPDES No.: KYG990000 AI No.: 35050

## 9. Implementation of Antidegradation Requirements

If alternative pest control methods are used because of the antidegradation requirements of this permit, then the plan shall contain a description of those methods.

Small operations and any facility making an application exclusively in response to a Declared Pest Emergency Situation are not required to develop a PDMP.

## 5.0 NOI REQUIREMENTS

Coverage under this permit is automatic. This initial issuance of KYG990000, DOW has elected not to require the submission of a Notice of Intent (NOI) during this initial issuance due to a number of administrative factors. The requirement to submit an NOI shall be addressed in the reissued KYG990000.

#### 6.0 AUTHORIZATION TO DISCHARGE

Facilities with eligible discharges are automatically covered under this permit. Operators are thereby authorized to discharge under the terms and conditions of this permit upon its effective date.

#### 7.0 SCHEDULE OF COMPLIANCE

The permittee shall attain compliance with all requirements of this permit on the effective date of this permit. The requirements of this permit are not tied to submission of an NOI, and therefore must be met from the time discharges begin.

### 8.0 OTHER INFORMATION

#### 8.1 Permit Duration

This permit has a five (5) year duration and will expire on the date indicated on the signature page. However, existing coverage under an expired general permit continues in effect in accordance with 40 CFR 122.6, as incorporated by 401 KAR 5:060, Section 2(4), until the DOW makes a determination on any proposal to reissue the permit.

## 8.2 Permit and Public Notice Information

The draft permit, fact sheet and public notice are available on the DOW Public Notice web page and the Department of Environmental Protection's Pending Approvals Search web page at:

http://water.ky.gov/Pages/PublicNotices.aspx:

http://dep.gateway.ky.gov/eSearch/Search Pending Approvals.aspx?Program=Wastewater&NumDaysDoc=30

Comments may be filed electronically at the following e-mail address: DOWPublicNotice@ky.gov

Or, by sending written comments to:

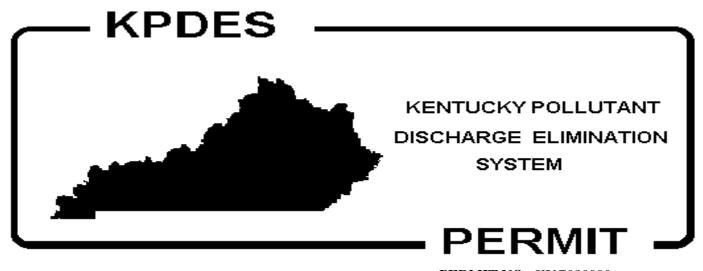
Division of Water Surface Water Permits Branch 200 Fair Oaks Lane Frankfort, Kentucky 40601

#### **8.3** References and Cited Documents

All material and documents referenced or cited in this fact sheet are parts of the permit information as described above and are readily available at the Division of Water Central Office. Information regarding these materials may be obtained from the Division of Water's Open Records Coordinator at (502) 564-3410 or by e-mail at <a href="mailto:dowopenrecords@ky.gov">dowopenrecords@ky.gov</a>.

#### 8.4 Certification and License

Pesticide applications must be made by individuals certified in a pesticide use category consistent with the type of application in accordance with Kentucky Department of Agriculture administrative regulation, 302 KAR 27:050. Individuals who sell, distribute or make recommendations for the use of certain pesticides must be licensed to do so in accordance with 302 KAR 27:030.



**PERMIT NO.:** KYG990000 **AI NO.:** 35050

# AUTHORIZATION TO DISCHARGE UNDER THE KENTUCKY POLLUTANT DISCHARGE ELIMINATION SYSTEM

#### Pursuant to Authority in KRS 224,

facilities that meet the eligibility requirements of this general permit

## are authorized to discharge from operations located

wholly or in part within the Commonwealth of Kentucky

#### to receiving waters identified as

any of the eligible surface waters of the Commonwealth that comprise the Mississippi and Ohio River basins and subbasins, within the political and geographical boundaries of Kentucky

#### in accordance with effluent limitations, monitoring requirements and other conditions set forth in this permit.

This permit shall become effective on April 1, 2012.

This permit and the authorization to discharge shall expire at midnight, March 31, 2017.

March 30, 2012

**Date Signed** 

Sandra L. Gruzesky, Director Division of Water

L. Dunge

#### 1.0 COVERAGE UNDER THIS PERMIT

#### 1.1 Covered Facilities

Any facility with an eligible discharge shall have automatic coverage under this permit. All eligible discharges are authorized upon the effective date of this permit. All facilities with an eligible discharge shall abide by the terms and conditions of this permit upon the effective date. Facilities with ineligible discharges shall have an individual KPDES permit.

## 1.2 Eligible Discharges

All discharges created by applying liquid pesticides directly to surface water and all non-agricultural land applications where pesticide contact with surface water is either intentional or unavoidable, except those excluded discharges.

## 1.3 Excluded Discharges

Discharges created by applying pesticides to agricultural land are excluded from coverage under this permit. However, this permit makes no judgment as to whether a KPDES permit may actually be required by the CWA.

The following discharges are excluded from coverage under this permit and must be authorized by an individual permit:

- Designated as Cold Water Aquatic Habitat (CAH) or as Outstanding State Resource Water (OSRW) as listed in 401 KAR 10:026, Section 5.
- Categorized as Outstanding National Resource Water (ONRW) or as Exceptional Water (EW) as listed in 401 KAR 10:030, Section 1.
- Listed in the most recent Integrated Report to Congress on Water Quality in Kentucky (303(d) and 305(b) report) as impaired for the specific pesticide being used, or any of its constituents. For instance, applying the pesticide copper sulfate to surface water impaired for either copper or sulfate would not be eligible because copper sulfate can degrade into these two substances.

## 1.4 Receiving Waters

This permit authorizes discharges to surface water:

- Classified as Warmwater Aquatic Habitat (WAH), Primary/Secondary Contact Recreation (PCR/SCR) and Domestic Water Supply (DWS) as listed in 401 KAR 10:026, Section 5.
- Listed in the most recent Integrated Report to Congress on Water Quality in Kentucky (303(d) and 305(b) report) as impaired, if the impairment is not for the specific pesticide that is being applied, or any of its constituents.
- Categorized as High Quality as listed in 401 KAR 10:030, Section 1, provided the discharge complies with the additional controls as specified in this permit.

#### 2.0 TECHNOLOGY BASED EFFLUENT LIMITATIONS

#### 2.1 Minimizing Pesticide Discharges

The following control measures shall be used to minimize pesticide discharges:

- The permittee shall use no more than the necessary amount of pesticide, no more frequently than necessary to control the target pest and shall apply the pesticide in suitable weather conditions, in accordance with the label.
- The permittee shall keep application equipment in proper operating condition by calibrating, cleaning and performing maintenance on a regular basis and by making repairs when necessary.

Before making the first pesticide application covered by this permit and once per calendar year afterwards (before making the first pesticide application for that calendar year) the permittee shall:

- Determine the basis of the pest problem, such as impeded land or water uses like fishing and recreation, increased health risks and the propagation of disease or utility interference.
- Analyze surveillance data from the previous year to help identify the cause of the problem, to determine if the problem is reoccurring or if there are new sources that are contributing to the problem. If data from the previous

year for the specific pest management area is not available, older data or data from a similar location may be used.

- Establish pest size or population density to serve as an action threshold.
- Identify the current pest distribution and estimate the distribution potential without the use of pesticides.
- Identify specific pest species to target and develop species-specific management strategies based on species development and behavior.
- If applicable, identify flying insect breeding sites so that larva control programs can be implemented.
- If applicable, identify factors causing or contributing to weed or algae problems such as excessive nutrients.
- If applicable, identify factors causing or contributing to aquatic animal problems such as accidental introduction of exotic species.

Before making every pesticide application covered by this permit, the permittee shall:

- Conduct surveillance to determine if the action threshold has been met.
- Determine if the current climate would be able to support populations beyond the threshold and evaluate the method and timing of applying pesticides to reduce any possible affects on the environment and on non-target organisms.
- Evaluate using pesticides against the most susceptible stage of pest development.

## 2.2 Water Quality Related Adverse Incident Reporting

The permittee shall provide a written account of a water quality related adverse incident caused by a liquid pesticide discharge to the appropriate DOW Regional Office as listed in Attachment A within thirty days of the incident. This requirement is in addition to the reporting requirements of FIFRA, Section 6(a)(2) and 40 CFR Part 159.

The report must contain the following information:

- The name of the surface water affected and any changes in appearance such as color, sheen or clarity.
- The name of the affected species and an estimate of the amount and size of any dead or distressed organisms.
- The size of the affected area, such as stream distance, lake area or terrestrial acreage.
- The name of the pesticide, application rate, application method, active ingredient and EPA registration number.
- A habitat description and the circumstances under which the incident occurred.
- An identification of what actions will be taken to correct, remedy, cleanup or otherwise address the incident and prevent the incident from reoccurring.
- How and when the incident was discovered.
- If biological tests or water sampling were conducted, provide a summary of the test results within thirty days of the results becoming available.

## 2.3 Visual Inspections

The permittee shall:

- Conduct visual inspections while applying pesticides for immediate and observable water quality related adverse incidents. This requirement only applies when visual inspections are possible. For instance, visual inspections may not be possible during nighttime applications or when the treatment area is inaccessible.
- Conduct post—application visual inspections in and around the treatment area for observable water quality related adverse incidents. This requirement only applies if the operator performs surveillance or effectiveness checks as part of their normal pest management program.

#### 2.4 Corrective Actions

If any of the following situations occur, the permittee shall take specific actions to correct the situation and to prevent reoccurrence.

- Failure to meet the technology based effluent limitations.
- Pesticide applications are causing or contributing to an excursion of a narrative water quality standard.
- Pesticide applications cause a water quality related adverse incident.

Corrective action shall be taken before the next pesticide application or otherwise as soon as possible. The permittee shall document any event that triggers a corrective action within five days of the event. The documentation must include a description of the event, the date the event took place, the date the permittee learned of the event and how the event was discovered. The permittee shall summarize any corrective actions taken, including date begun, date complete, or the anticipated completion date. The permittee shall document what measures are taken to prevent a reoccurrence of the event. The permittee shall maintain a copy of corrective actions at the operator's business address and shall make the records available upon request to Cabinet personnel.

## 2.5 Recordkeeping

The permittee shall keep a record of those items identified in (a) though (j) of the recordkeeping requirements for agricultural pest control within the Kentucky Department of Agriculture administrative regulation, 302 KAR 27:020, Section 1(3). The permittee shall maintain a copy of records at the operator's business address and shall make the records available upon request to Cabinet personnel.

#### 2.6 Activity Summary

Permittees shall prepare a summary of activity for each calendar year. The summary shall contain the permittee name and the applicator name(s). The common name of any pesticide used during the year must be included, with the registration number(s), application method and quantity applied. The summary shall include a brief outline of any water quality related adverse incidents that occurred during the year and any corrective actions taken. The summary shall be completed by February 15 of each year. The permittee shall maintain a copy of the summary at the operator's business address and shall make the summary available upon request to Cabinet personnel.

## 3.0 WATER QUALITY BASED EFFLUENT LIMITATIONS

#### 3.1 Applicable Water Quality Standards

Surface waters shall not be aesthetically or otherwise degraded by substances that:

- Settle to form objectionable deposits
- Float as debris, scum, oil, or other matter to form a nuisance
- Produce objectionable color, odor, taste, or turbidity
- Injure, are chronically or acutely toxic to or produce adverse physiological or behavioral responses in humans, animals, fish, and other aquatic life
- Produce undesirable aquatic life or result in the dominance of nuisance species
- Cause fish flesh tainting

Any discharge that causes or contributes to an excursion of a narrative water quality standard is prohibited and is a violation of this permit.

#### 3.2 Antidegradation

Operators of permitted facilities with a direct discharge to surface water categorized as high quality water shall investigate the possibility of using the following alternative methods of pest control instead of using pesticides:

#### Mechanical Removal Method

This option involves physically removing the pest from the area. Examples include pulling, mowing, cutting, burning and trapping. Appropriate best management practices have to be used to minimize any environmental disturbances caused by using this method.

#### Habitat Alteration Method

This procedure consists of increasing pest mortality by altering the pest habitat to make it less suitable to produce and sustain the pest species. Alterations may include eliminating standing water to control mosquito breeding grounds or using pond dyes to inhibit algae growth.

## • Biological Control Method

This technique makes use of organisms such as herbivores, predators, parasites and pathogens to combat pests. The mosquito fish (Gambusia affinis) feeds on mosquito larvae and is an example of using biological control as an alternative to using pesticides.

The permittee shall evaluate these options prior to each pesticide application covered by this permit, considering their impact on water quality, impact to non-target organisms, effectiveness and feasibility verses those of applying a pesticide. If practical, one or more of these alternatives shall be used instead of applying pesticides that lead to a discharge to high quality water. If an alternative method is successful in eradicating a pest, the permittee shall consider taking steps to prevent the pest species from being reintroduced into the pest management area. The implementation of these requirements shall be documented by the permittee in the PDMP and are in addition to the standard PDMP requirements that apply. If the permittee is not required to develop a PDMP, then the implementation of any alternative methods of pest control shall be documented and kept on file with the other records as required by the recordkeeping section of this permit.

If DOW determines that additional controls or requirements beyond those contained in this permit are necessary to meet antidegradation requirements, then the operator shall be required to obtain an individual permit.

## 4.0 PDMP REQUIREMENT FOR LARGE OPERATORS

The permittee shall develop and implement a PDMP for their facilities covered by this permit. The plan shall be complete at the time pesticide application commences. The permittee shall maintain a copy of the PDMP at the operator's business address and shall make the plan available upon request to Cabinet personnel. The plan may incorporate by reference any other documents that may also be used to comply with the requirements of this permit.

The plan shall include the following items:

## Pesticide Discharge Management Team

The plan shall list a qualified discharge management team, including the member's name, responsibility and contact information. The list must include the name of a person who performs each of these specific tasks: making pest management decisions, making pesticide applications, performing visual inspections, taking corrective actions, detecting or responding to a leak or spill and developing the PDMP. The team may include as many or as few members as necessary to fulfill the requirements of this permit.

If the pesticide applicator is unknown when the team is established, indicate when the applicator can be identified. Any written agreements between the permittee and another operator or pesticide applicator that specify the separation of responsibilities regarding the provisions of this permit must be included.

#### • Pest Management Area Description

The plan shall describe the management area in detail, including an explanation of the pest problem, an identification of the target pest, an explanation of the action thresholds and how they were determined and the probable cause of the pest problem. If surveillance data from the previous year was not used to identify the cause of the pest problem, then include an explanation of how the cause was determined. If data from another location is used, as allowed by this permit, then explain how that data is relevant.

## Pest Management Area Map

The plan shall include a map (topographical, city, county or other appropriate map) of the management area and treatment area(s).

## • Discharge Control Measures Description

The plan shall describe what control measures are being used to minimize pesticide discharges in accordance with permit requirements. The plan shall list the pesticide application frequency and rate and how they were determined. An evaluation of the affect the pesticide's active ingredients will have on the environment shall also be included. The plan must describe how weather data such as temperature, wind speed and rainfall is gathered, including an explanation of how that information is evaluated to determine if conditions are favorable for applying pesticides.

#### • Water Quality Related Adverse Incident Procedures

The plan shall contain procedures for identifying, documenting and responding to a water quality related adverse incident, including protocols for notifying the appropriate personnel, emergency response organizations and regulatory agencies.

## • Visual Inspection Scheduling and Procedures

The plan shall include a schedule for when visual inspections will be conducted, including an explanation of the inspection procedures and protocols.

## • Spill Response Procedures

The plan shall contain procedures for stopping, containing and cleaning up leaks or spills, including protocols for notifying the appropriate personnel, emergency response organizations and regulatory agencies. Individuals that may cause, detect or respond to a leak or spill must be trained in the correct spill response procedures and must have the necessary spill response equipment available to them.

## PDMP Modifications

The PDMP shall be modified when a change in the facility significantly alters the type, frequency or volume of pesticides discharged, or anytime the permittee takes corrective action. Modifications must be made within 90 days of the change or the corrective action.

#### • Implementation of Antidegradation Requirements

If alternative pest control methods are used because of the antidegradation requirements of this permit, then the plan shall contain a description of those methods.

Small facilities and any facility making an application exclusively in response to a Declared Pest Emergency Situation are not required to develop a PDMP.

#### 5.0 NOI REQUIREMENTS

Coverage under this permit is automatic. This initial issuance of KYG990000, DOW has elected not to require the submission of a Notice of Intent (NOI) during this initial issuance due to a number of administrative factors. The requirement to submit an NOI shall be addressed in the reissued KYG99000.

## 6.0 OTHER REQUIREMENTS

## 6.1 Reopener Clause

In accordance with 401 KAR 5:070, Section 6(1) [40 CFR 122.62(a)(7)], a permit may be reopened for modification or revoked and reissued when required by the reopener conditions of 401 KAR 5:065, Section 2(4) [40 CFR 122.44(b)]. A permit shall be modified, or alternatively revoked and reissued, to comply with any applicable effluent standard or limitation issued or approved in accordance with 401 KAR 5:050 through 5:080, if the effluent standard or limitation so issued or approved:

- Contains different conditions or is otherwise more stringent than any effluent limitation in the permit
- Controls any pollutant not limited in the permit

• This permit may be reopened to implement the findings of a reasonable potential analysis performed by the DOW.A permit shall be modified, or alternatively revoked and reissued, if the DOW determines surface waters are aesthetically or otherwise degraded by substances that:

- Settle to form objectionable deposits
- Float as debris, scum, oil, or other matter to form a nuisance
- Produce objectionable color, odor, taste, or turbidity
- Injure, are chronically or acutely toxic to or produce adverse physiological or behavioral responses in humans, animals, fish, and other aquatic life
- Produce undesirable aquatic life or result in the dominance of nuisance species
- Cause fish flesh tainting

#### **6.2** Standard Conditions

This permit has been issued under the provisions of KRS Chapter 224 and regulations promulgated pursuant thereto. Issuance of this permit does not relieve the permittee from the responsibility of obtaining any other permits or licenses required by this Cabinet and other state, federal, and local agencies.

All conditions of 40 CFR 122.41 (401 KAR 5:065, Section 2(1)) are hereby incorporated by reference as conditions of this permit. For existing manufacturing, commercial, mining and silvicultural discharges the conditions of 40 CFR 122.42 (a) (401 KAR 5:065, Section (2)) are hereby incorporated as conditions of this permit.

## **6.3** Schedule of Compliance

The permittee shall attain compliance with all requirements of this permit on the effective date of this permit. The requirements of this permit are not tied to submission of an NOI, and therefore must be met from the time an eligible operator begins discharging.

## Attachment A

Bowling Green Regional Office 1508 Westen Avenue Bowling Green, Kentucky 42104 (270) 746-7475				London Regional Office 875 South Main Street London, Kentucky 40741 (606) 330-2080			
Allen Barren Butler	Edmonson Grayson Hart	Logan Ohio	Simpson Warren	Bell Clay Harlan	Jackson Knox Laurel	Leslie McCreary Owsley	Rockcastle Whitley
Columbia Regional Office 2751 Campbellsville Road Columbia, Kentucky 42728 (270) 384-4734				Louisville Regional Office 9116 Leesgate Road Louisville, Kentucky 40222-5084 (502) 429-7122			
Adair Boyle Casey Clinton Cumberland	Green Larue Lincoln Marion	Metcalfe Monroe Nelson Pulaski	Russell Taylor Washington Wayne	Breckinridge Bullitt	Hardin Jefferson	Meade Oldham	Shelby Spencer
Florence Regional Office 8020 Veterans Memorial Drive, Suite 110 Florence, Kentucky 41042 (859) 525-4923				Madisonville Regional Office Madisonville State Office Building 625 Hospital Drive Madisonville, Kentucky 42431-1683 (270) 824-7529			
Boone Bracken Campbell	Carroll Gallatin Grant	Henry Kenton Owen	Pendleton Trimble	Caldwell Christian Crittenden	Daviess Hancock Henderson	Hopkins McLean Muhlenberg	Todd Union Webster
Frankfort Regional Office 200 Fair Oaks Lane, 3 <sup>rd</sup> Floor Frankfort, Kentucky 40601 (502) 564-3358				Morehead Regional Office 525 Hecks Plaza Drive Morehead, Kentucky 40351 (606) 783-8655			
Anderson Bourbon Clark Estill	Fayette Franklin Garrard Harrison	Jessamine Madison Mercer Nicholas	Powell Scott Woodford	Bath Boyd Carter Elliott	Fleming Greenup Lawrence Lewis	Mason Menifee Montgomery	Morgan Robertson Rowan
Hazard Regional Office 233 Birch Street, Suite 1 Hazard, Kentucky 41701 (606) 435-6022				Paducah Regional Office 130 Eagle Nest Drive Paducah, Kentucky 42003 (270) 898-8468			
Breathitt Floyd Johnson	Knott Lee Letcher	Magoffin Martin Perry	Pike Wolfe	Ballard Calloway Carlisle	Fulton Graves Hickman	Livingston Lyon Marshall	McCracken Trigg



STEVEN L. BESHEAR
GOVERNOR

## **ENERGY AND ENVIRONMENT CABINET**

DEPARTMENT FOR ENVIRONMENTAL PROTECTION

Division of Water 200 Fair Oaks Lane Frankfort, Kentucky 40601 www.kentucky.gov

March 30, 2012

LEONARDK. PETERS SECRETARY

Re: Pesticides General Permit KPDES No.: KYG99000

AI No.: 35050

Pulaski County, Kentucky

#### Dear Commenter:

Your comments concerning the above-referenced draft permit have been reviewed and responses prepared in accordance with Kentucky Pollutant Discharge Elimination System (KPDES) regulation 401 KAR 5:075, Section 12. The comments have been briefly described below and our responses to the comments follow:

**COMMENT 1:** Because of legal responsibility issues with Clean Water Act compliance, several

comments pertain to the thresholds for which coverage under the general permit is not required. Smaller operations should have the protection of permit coverage to

avoid litigation.

**RESPONSE 1:** The draft permit has been revised to require coverage for all eligible facilities

regardless of size of the treatment area.

**COMMENT 2:** The phrase "near surface water" is unclear and cannot be quantified. Are terrestrial

treatments with a 50-foot setback from surface water exempt from coverage?

**RESPONSE 2:** The word "near" has been removed form the draft permit. Any terrestrial discharge

is exempt unless the treatment causes an unavoidable discharge to surface water. The distance necessary to avoid a discharge to a surface varies depending on the type of pesticide being used, the application method, weather conditions, terrain and

other factors.

**COMMENT 3:** How should large organizations divide themselves to create the correct number of

permittees?

**RESPONSE 3:** This issue is largely up to the organization in question. The DOW recommends

making no changes to the entity's pesticide decision-making structure.

**COMMENT 4:** The draft permit contains an overly broad requirement for the permittee to comply

with water quality standards. This deprives the permittee of the reasonable expectation that if they fully comply with the terms and conditions of the permit they will not be subject to enforcement action for an unintended and unknown

excursion of a water quality standard. The requirement should be deleted.



#### RESPONSE TO COMMENTS

KPDES No.: KYG990000

AI No.: 35050

Page 2

**RESPONSE 4:** 40 CFR 122.44(d)(1) as incorporated by 401 KAR 5:065, Section 2(4), requires every KPDES permit to include conditions to meet state water quality standards.

**COMMENT 5:** Are powdered herbicides that must be mixed with water before application covered under this permit?

**RESPONSE 5:** Yes. Additional clarification has been added to the draft permit concerning this issue.

**COMMENT 6:** Are artificially controlled water bodies, such as catch basins or hatchery ponds covered under this permit? Do discharges to ephemeral streams require a permit?

**RESPONSE 6:** In most cases, no. Additional clarification has been added to the draft permit concerning this issue.

COMMENT 7: Utility providers are concerned about the height of woody vegetation in the right-of-way. Any effort to estimate pest density would be an unnecessary expense. Please add utility right-of-way maintenance as an example in Section 1.4.

**RESPONSE 7:** Pesticide use on a utility right-of-way has been added as an example of a type of eligible discharge.

**COMMENT 8:** The direct/indirect discharge designations are unclear and unworkable. The definition of "Indirect Discharge" is not reasonable.

**RESPONSE 8:** This concept has been removed from the permit. Any discharge to a special use water, now requires an individual permit.

**COMMENT 9:** The draft permit should expressly exclude agricultural pesticide applications.

**RESPONSE 9:** The statement regarding eligible discharge types has been revised to indicate that terrestrial applications are more specifically "non-agricultural land applications".

**COMMENT 10:** There is a concern that the requirement to minimize pesticide discharges means reducing levels to below what is allowed by FIFRA.

**RESPONSE 10:** Additional clarification has been added to the draft permit concerning this issue.

Any person aggrieved by the issuance of a permit final decision may demand a hearing pursuant to KRS 224.10-420(2) within thirty (30) days from the date of the issuance of this letter. Any demand for a hearing on the permit shall be filed in accordance with the procedures specified in KRS 224.10-420, 224.10-440, 224.10-470, and the regulations promulgated thereto. The request for hearing should be submitted in writing to the Energy and Environment Cabinet, Office of Administrative Hearings, 35-36 Fountain Place, Frankfort, Kentucky 40601 and the Commonwealth of Kentucky, Energy and Environment Cabinet, Division of Water, 200 Fair Oaks Lane, Frankfort, Kentucky 40601. For your record keeping purposes, it is recommended that these requests be sent by certified mail. The written request must conform to the appropriate statutes referenced above.

## **RESPONSE TO COMMENTS**

KPDES No.: KYG990000

AI No.: 35050

Page 3

If you have any questions regarding this response, please contact Ronnie Thompson, Surface Water Permits Branch, at (502) 564-3410, extension 4925.

Further information on procedures and legal matters pertaining to the hearing request may be obtained by contacting the Office of Administrative Hearings at (502) 564-7312.

Sincerely.

Sandra L. Gruzesky, Director

Division of Water

SLG:JMB:rt

# **ATTACHMENT C**

## **DELEGATION OF AUTHORITY**

compliance with environment	(name), hereby designate the person or specifically be a duly authorized representative for the purpose of overseeing requirements, including the KPDES Pesticide General Permit, KYG99 for project. The designee is authorized to sign any by the permit.
	(name of person or position) (company) (address) (city, state, zip) (phone)
	confirm that I meet the requirements to make such a designation as set ditions and that the designee above meet the definition of a "duly
or supervision in accordance gathered and evaluated the inmanage the pest management the information submitted is, am aware that there are signiffine and imprisonment for known	at this document and all attachments were prepared under my direction with a system designed to assure that qualified personnel properly ormation submitted. Based on my inquiry of the person or persons who area, or those persons directly responsible for gathering the information, to the best of my knowledge and belief, true, accurate, and complete. I cant penalties for submitting false information, including the possibility of wing violations.
Name:	
Company:	
Title:	
Signature:	
Date:	

March 2013 Page 1 of 1

# **ATTACHMENT D**

SUBCONTRACTOR CERTIFICATION
Project Number:
Project Name:
Decision-maker(s):
As a subcontractor, you are required to comply with the KPDES Pesticide General Permit, KYG99, and the Pesticide Discharge Management Plan (PDMP) for any work that you perform for the above designated project. Any person or group who violates any condition of the PDMP may be subject to substantial penalties or loss of contract. You are encouraged to advise each of your employees working on this project of the requirements of the PDMP. A copy of the PDMP is available for your review.  Each subcontractor engaged in pesticide activities in the pest management area that could impact Waters of the United State must be identified and sign the following certification statement.
I certify under the penalty of law that I have read and understand the terms and conditions of the PDMP for the above designated project.
This certification is hereby signed in reference to the above named project.
Company:
Address:
Telephone Number:
Type of pesticide application service to be provided:
Signature:
Title:
Date:

March 2013 Page 1 of 1