

COMMONWEALTH OF KENTUCKY KENTUCKY STATE POLICE 919 Versailles Road Frankfort Ky. 40601

Ernie Fletcher Governor

MARK L. MILLER COMMISSIONER

Crime in Kentucky recipient:

Enclosed is your copy of *Crime in Kentucky* - 2001. This publication would not have been possible to produce without the continued cooperation of all Kentucky law enforcement agencies.

If you would like to receive a copy of the 2002 crime report, simply complete (in its entirety) and return the request form located in the back of the book. This will assure that your name is placed on our mailing list.

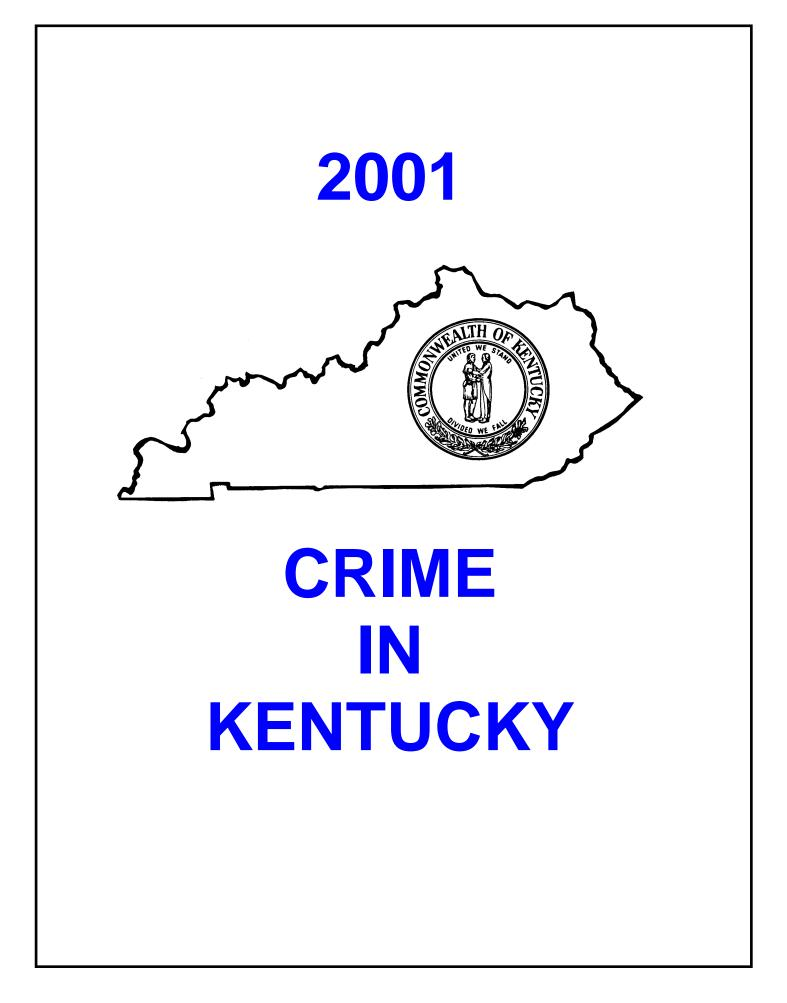
Questions concerning this annual Kentucky State Police publication should be directed to Ms. Melissa Pratt at (502) 226-2169. Questions concerning the statistics provided by your individual law enforcement agency should be directed to Ms. Dorothy Luckett, at (502) 227-8790. These statistics will also be available in the future on the Kentucky State Police website www.kentuckystatepolice.org.

Respectfully,

Captain Alecia Webb-Edgington Commander, Criminal Identification

Enclosure





CRIME IN KENTUCKY

COMMONWEALTH OF KENTUCKY 2001 CRIME REPORT

ERNIE FLETCHER GOVERNOR

MARK L. MILLER COMMISSIONER KENTUCKY STATE POLICE

Printed with State funds FY 2004 COMMONWEALTH OF KENTUCKY OFFICE OF THE GOVERNOR

> 700 CAPITOL AVENUE SUITE 100 FRANKFORT, KY. 40601 (502) 564-2611 FAX: (502) 564-2517

My Fellow Kentuckians:

Crime affects the lives of all Kentuckians. This 2001 Crime in Kentucky report presents a statewide overview of serious crimes that have occurred within our Commonwealth.

As concerned citizens, we strive to make our state a safer place in which to live. I am hopeful that the information contained in this report will aid in your awareness of the reality of crime and the necessity for developing effective strategies to combat criminal acts.

It is extremely important for all citizens of Kentucky to become actively involved in crime prevention. As your Governor, I urge you to continue to support our law enforcement officials in their daily fight against crime.

Sincerely,

Hetcher

Ernie Fletcher

ERNIE FLETCHER GOVERNOR



COMMONWEALTH OF KENTUCKY KENTUCKY STATE POLICE 919 Versailles Road Frankfort Ky. 40601

Ernie Fletcher Governor

MARK L. MILLEF COMMISSIONER

The Honorable Ernie Fletcher Governor of Kentucky The Capitol Frankfort, Kentucky 40601

Dear Governor Fletcher:

In accordance with Chapter 17 of the Kentucky Revised Statutes, I am pleased to submit to you and the citizens of Kentucky the 32nd annual **Crime in Kentucky** Report.

It must be noted that these crime statistics could not have been accurately compiled without the dedication and cooperation of all law enforcement agencies throughout the Commonwealth.



The Kentucky State Police pledges its continued support to improving the quality, accuracy and timeliness of Kentucky's Uniform Crime Reporting System.

Respectfully submitted,

Mark L. Miller Commissioner



DEDICATION

This 2001 Crime in Kentucky Report is dedicated to:

DEPUTY BILLY RAY WALLS, III


(Jessamine County Sheriff's Department)

and

CAPTAIN CHARLES "CHUCK" MORGAN

(Jessamine County Sheriff's Department)

WHO PAID THE SUPREME SACRIFICE OF THEIR LIVES ON BEHALF OF THE CITIZENS OF THE COMMONWEALTH OF KENTUCKY



On November 13, 2001, at approximately 09:05 a.m., in Jessamine County, Nicholasville, Kentucky, Captain Charles "Chuck" Morgan, Deputy Billy Ray Walls III, and Deputy Sammy Brown were involved in a shooting at 1165 River Road in Jessamine County. The officers were attempting to serve an arrest warrant on an individual at this location.

Two of the deputies died as a result of their wounds, and one Deputy Sammy Brown was critically wounded in the attack. Deputy Brown survived his injuries. He has returned to work and continues to recover. During the altercation, the offender, a convicted felon, was fatally wounded.

Deputy Billy Ray Walls III, died at the scene from injuries received as a result of the gunshot. He was a 7 year veteran in law enforcement, and is survived by his wife, and daughter.



On November 13, 2001, at approximately 09:05 a.m., in Jessamine County, Nicholasville, Kentucky, Captain Charles "Chuck" Morgan, Deputy Billy Ray Walls III, and Deputy Sammy Brown were involved in a shooting at 1165 River Road in Jessamine County. The officers were attempting to serve an arrest warrant on an individual at this location.

Two of the deputies died as a result of their wounds, and one Deputy Sammy Brown was critically wounded in the attack. Deputy Brown survived his injuries. He has returned to work and continues to recover. During the altercation, the offender, a convicted felon, was fatally wounded.

Captain Charles "Chuck" Morgan died as a result of his injuries 15 days after the altercation on November 28, 2001. He was a 12 year veteran of the Jessamine County Sheriff's Office. He is survived by a son, his father, and two brothers.


2001 KENTUCKY CRIME FACTS

- 119,865 serious crimes were committed in 2001.
- A serious crime was committed every 4 minutes, 23 seconds.
- Murder was committed every 46 hours, 36 minutes.
- Firearms were used in 69% of all murders.
- 74% of all murder victims were white; 71% were male.
- Rape was committed every 8 hours, 21 minutes.
- Robbery was committed every 2 hours, 37 minutes.
- 44.4% of violent crimes were solved.
- 1,021 police officers were assaulted.
- 17.2% of property crimes were solved.
- Property crimes outnumbered violent crimes by 10.8 to 1.
- 40,710 persons were arrested for DUI.
- 36,502 arrests were made for drug violations.
- A total of 288,370 arrests were made in 2001.

2001 TABLE OF CONTENTS

Message from the Governor	iii
Letter of Transmittal, Commissioner, Kentucky State Police	v
Dedication	vii
Kentucky Crime Facts	xiii
Table of Contents	xiv
KENTUCKY'S UNIFORM CRIME REPORTING	1
KENTUCKY UNIFORM CRIME REPORTING SYSTEM	3
STATE OFFENSE DATA	4
OFFENSE DATA	4
CLEARANCE RATES	6
MURDER	7
RAPE	9
ROBBERY	
AGGRAVATED ASSAULT	11
BURGLARY	12
LARCENY	
VALUE OF PROPERTY STOLEN/RECOVERED	14
AUTO THEFT	15
ARSON	16
KENTUCKY OFFENSES BY COUNTY AND AGENCY	17
PROGRAMS OF INTEREST	
DOMESTIC VIOLENCE	
HATE/BIAS CRIME	37
DRIVING UNDER THE INFLUENCE	
DUI CONVICTIONS BY COUNTY	41

STATE ARREST DATA	45
STATE ARREST DATA	49
2001 TOTAL ARRESTS BY AGE-JUVENILE	50
2001 TOTAL ARRESTS BY AGE-ADULT	51
2001 TOTAL ARRESTS BY SEX	53
2001 TOTAL ARRESTS BY RACE	
TOTAL ARRESTS BY COUNTY-ADULT AND JUVENILE	
2001 DRUG ARRESTS:	
BY AREA DEVELOPMENT DISTRICT AND DRUG TYPE	
BY COUNTY AND DRUG TYPE	
2001 DUI ARRESTS BY AGE, SEX, AND RACE	
LAW ENFORCEMENT EMPLOYEES:	
MUNICIPAL POLICE DEPARTMENTS	
SHERIFFS' DEPARTMENTS	107
COUNTY POLICE DEPARTMENTS	
DRUG TASK FORCES	
OTHER LAW ENFORCEMENT AGENCIES	
COLLEGES, SCHOOLS, AND UNIVERSITY DEPARTMENTS	
STATE AGENCIES	
LAW ENFORCEMENT OFFICERS ASSAULTED	



KENTUCKY'S UNIFORM CRIME REPORTING SYSTEM

KENTUCKY'S UNIFORM CRIME REPORTING SYSTEM

Prior to July 1, 1987, Kentucky's Uniform Crime Reporting System was based on monthly summary counts of criminal offenses and arrests. This data submitted by state and local law enforcement agencies was adequate for broad analysis of general crime trends; however, it did not provide necessary tools for detailed studies required to meet the needs of criminal justice professionals, the law enforcement community and Kentucky legislators. **After July 1, 1987**, law enforcement agencies were required to submit "Incident" information which differed from "Summary" in that it provided full detail crime specifics. This marked the beginning of Kentucky's Incident Based Reporting System, which required the submission of either the Uniform Offense Report (UOR1) or the uniform data elements as contained in the statewide database. The State has been certified for NIBRS reporting, which is already taking place in selected law enforcement agencies. As more agencies become technologically able to submit incident based information, our crime data will become more complete – thus greatly enhancing our query capabilities.

1998 through 2001

You should be aware that, in an effort to improve the quality of the Crime in Kentucky report, several adaptations were made in 1998 data reporting and have continued through 2001. These changes are in accordance with UCR guidelines, and will affect your ability to compare the numbers published in the 1998 through 2001 reports with previously published data. Definitions of Part I crimes are listed on each individual offense page; however, the following list is intended to help clarify the data classification process: 1) The offense of Murder does not contain suicides, negligent manslaughters, accidental deaths, assaults to murder, traffic fatalities and attempted murders. 2) Rape reflects the number of offenses for each female victim raped or upon whom an assault to rape or attempt to rape has been made. 3) Robbery is a crime committed in the presence of the victim who is directly confronted by the perpetrator and is threatened with force or put in fear that force will be used. 4) In the absence of force or threat of force (as in pocket-picking or purse-snatching), the offense is classified as larceny. 5) Aggravated Assaults include all assaults by one person upon another with the intent to kill, maim, or inflict severe bodily injury with the use of any dangerous weapon. If a dangerous weapon is used, it is not necessary that injury result from the assault. 6) The offense of Burglary includes all offenses known as burglary (any degree) plus attempts to commit burglary. 7) Motor Vehicle Theft also includes attempted theft of a motor vehicle. 8) The offense of Arson, in keeping with the passage of the Anti-Arson Act of 1982, includes only fires determined through investigation to have been willfully or maliciously set.

In a multiple-offense situation (committed by the same person or group of persons) the *Hierarchy Rule* is applied. This requires counting only the highest offense for statistical comparison purposes. This applies only to crime reporting and does not affect the number of charges for which the defendant may be prosecuted in the courts. An exception to the Hierarchy Rule is Arson, in which each offense (even in the case of multiple charges) is counted for statistical analysis.

STATE OFFENSE DATA

PART I CRIMES	OFFENSES REPORTED					
CLASSIFICATION	2001	2000	% CHANGE	% DIST.		
MURDER	188	183	+2.7%	0.1%		
RAPE	1,050	1,009	+4.1%	0.9%		
ROBBERY	3,340	3,245	+2.9%	2.8%		
AGGRAVATED ASSAULT	5,614	7,535	-25.5%	4.7%		
BURGLARY	26,015	25,757	+1.0%	21.7%		
LARCENY THEFT	73,075	71,426	+2.3%	61.0%		
AUTO THEFT	9,525	8,871	+7.3%	7.9%		
ARSON	1,058	1,139	-7.1%	.9%		
TOTAL	119,865	119,165	+.6%	100.0%		

The total number of Part I crimes reported by law enforcement agencies in Kentucky during 2000 and 2001 is shown in the chart above. It should be noted that these overall statistics reflect only offenses reported to or known by the police. **The total number of Part I crimes cannot be compared to years prior to 1998** due to the fact that Arson was not a category included in this chart of Part I offenses.

There were 700 more Part I offenses reported in 2001, a .6% increase from 2000. The categories that showed an increase were Murder, Rape, Robbery, Burglary, Larceny-Theft, and Auto Theft. The offenses of Aggravated Assault and Arson reflect decreases.

When making comparisons between years, the following should be taken into account: (1) Part I offenses are not inclusive of all offenses reported to the police; (2) Increases or decreases in the number of crimes reported can be attributed to a variety of factors, including methods of reporting and tabulating on the part of the law enforcement agencies; (3) Differing levels of citizens' awareness and their responsibility to report crime have a direct impact on the number of reports received by police.

The largest **percentage of decrease** was in the Aggravated Assault category, showing 1,921 fewer reported offenses (-25.5%). The offense of Murder showed an increase of 2.7 percent. In viewing and comparing this data, it should also be noted that these crime statistics are being reported by the number of victims rather than the number of offenses against the same victim. In keeping with Uniform Crime Reporting guidelines, the Hierarchy Rule is applied in multiple-offense situations. An exception to this rule is Arson, in which each offense (even in the case of multiple charges) is counted for statistical analysis.

							AUTO		
JURISDICTION	MURDER	RAPE	ROBBERY	ASSAULT	BURGLARY	LARCENY	THEFT	ARSON	TOTAL
EASTERN KY UNIV	0	1	0	2	5	90	1	1	100
JEFF COMM COLLEGE	0	0	0	0	0	0	0	0	0
KY STATE UNIV	0	0	0	0	20	46	3	0	69
MOREHEAD UNIV	0	0	1	0	14	67	0	0	82
MURRAY ST UNIV	0	1	1	1	8	96	4	1	112
NORTHERN KY UNIV	0	0	0	0	6	110	1	0	117
UNIV OF KENTUCKY	0	6	2	12	75	646	15	0	756
UNIV OF LOUISVILLE	0	0	2	0	13	265	12	0	292
WESTERN KY UNIV	0	2	0	2	28	267	1	9	309
TOTAL	0	10	6	17	169	1,587	37	11	1,837

OFFENSE DATA COLLEGES AND UNIVERSITIES

*The chart above shows Part I offenses which were reported by college and university campuses with security/police departments.

KENTUCKY "CRIME INDEX" = *2,965.7

The crime index, or rate, is used nationally and is derived from the following formula: Population divided by 100,000 = XNumber of offenses divided by X = crime index. Kentucky's crime index for 2001 is based on the current estimated population of 4.04 million.

A SERIOUS CRIME OCCURS IN KENTUCKY EVERY 4 MINUTES 23 SECONDS

Below, Part I offenses are shown for those jurisdictions over 10,000 in population.

	JURISDICTION OVER 10,000 POPULATION								
							AUTO		
JURISDICTION	MURDER	RAPE	ROBBERY	ASSAULT	BURGLARY	LARCENY	THEFT	ARSON	TOTAL
ASHLAND	2	5	9	41	185	892	38	4	1,176
BEREA	0	0	0	1	4	77	2	1	85
BOWLING GREEN	2	35	73	206	613	2,298	166	3	3,396
CAMPBELLSVILLE	0	10	6	30	123	422	21	0	612
COVINGTON	2	33	189	558	810	2,256	328	42	4,218
DANVILLE	1	3	17	13	95	450	19	5	603
ELIZABETHTOWN	0	8	29	22	151	691	40	9	950
ERLANGER	0	5	6	8	49	368	16	0	452
FLORENCE	0	12	43	56	188	1,342	91	3	1,735
FRANKFORT	1	10	36	49	338	1,041	76	9	1,560
FT THOMAS	0	2	8	2	39	142	9	1	203
GEORGETOWN	0	12	10	16	147	743	50	3	981
GLASGOW	0	0	3	5	85	125	14	1	233
HENDERSON	0	12	20	21	230	792	39	0	1,114
HOPKINSVILLE	5	10	41	30	378	1,537	86	17	2,104
INDEPENDENCE	0	2	3	8	72	220	25	3	333
JEFFERSON CO PD	15	37	271	381	2,333	7,347	883	19	11,286
JEFFERSONTOWN	0	7	21	14	78	519	47	0	686
LEXINGTON	25	120	721	718	2,516	8,155	778	58	13,091
LOUISVILLE	25	78	989	823	3,390	7,934	2,434	249	15,922
MADISONVILLE	0	5	10	45	163	634	35	1	893
MAYFIELD	2	6	12	23	97	152	23	2	317
MIDDLESBORO	2	4	4	13	56	507	24	0	610
MURRAY	0	4	3	9	106	318	30	5	475
NEWPORT	1	18	69	215	297	1,270	93	0	1,963
NICHOLASVILLE	0	4	13	31	212	804	56	10	1,130
OWENSBORO	1	26	50	55	563	1,924	92	13	2,724
PADUCAH	2	18	41	174	350	1,414	149	10	2,158
RADCLIFF	0	16	23	31	168	560	27	3	828
RICHMOND	0	19	36	170	256	1,177	94	5	1,757
SHIVELY	0	8	56	21	162	636	157	4	1,044
SOMERSET	0	7	22	20	136	544	31	3	763
ST MATTHEWS	0	4	16	20	79	291	51	1	462
WINCHESTER	0	0	11	29	148	804	34	6	1,032
TOTALS	86	540	2,861	3,858	14,617	48,386	6,058	490	76,896

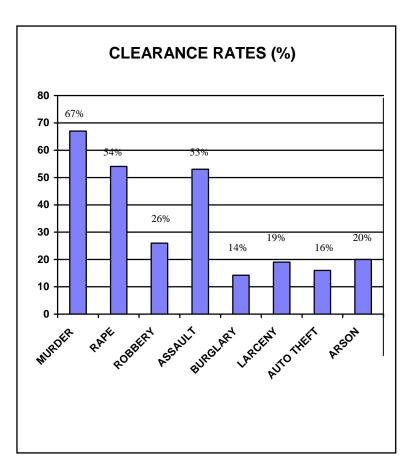
JURISDICTION OVER 10,000 POPULATION

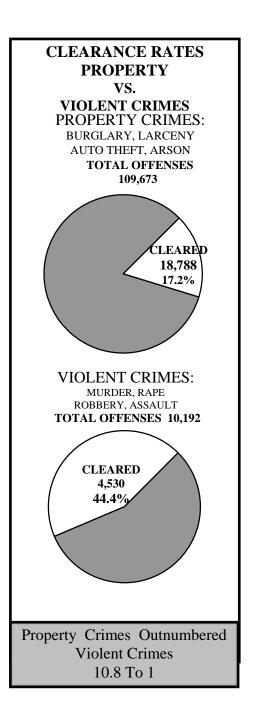
CLEARANCE RATES

Clearance rates are the percentages of cases cleared (through arrest or exceptional means) when compared with the total number of offenses reported to or known by the police. As shown in the chart, clearance rates for property crimes are traditionally low. With the exception of robbery, clearance rates for violent crimes are high. High clearance rates for murder, rape, and aggravated assault are attributable to the fact that the perpetrator is known, recognizable, or in some way usually associated with the victim. Low clearance rates for robbery as well as property crimes can be attributed to the difficulty of the victim identifying the perpetrator.

The right-hand chart depicts the relative clearance rates of property versus violent Part I crimes.

The chart below depicts relative clearance rates for each of the eight Part I crimes.





MURDER

DEFINITION

Murder is the unlawful killing of a human being with malice aforethought. Suicides, accidental deaths, negligent manslaughters, assaults to murder, traffic fatalities, and attempted murders are not included.

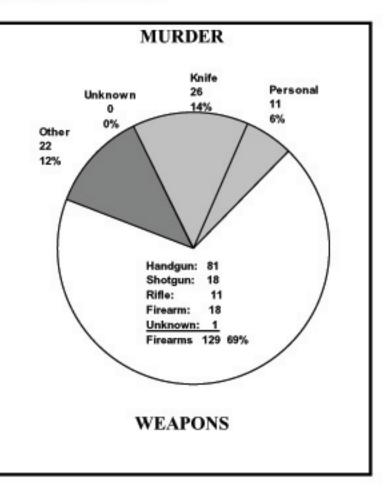
NUMBER REPORTED	CLEARANCES	RATE
188	124	66.0%

Murder is the most serious of all Part I crimes. The clearance rate is one of the highest of all Part I crimes, at 66.0%. Although some murders are difficult to solve, the intensity of police investigations, together with solvability factors, account for the high clearance rate for murder.

MURDER WAS COMMITTED EVERY 46 HOURS, 36 MINUTES

CIRCUMSTANCESARGUMENT49FELONY INVOLVED17LOVER'S QUARREL15GANGLAND0OTHER32UNKNOWN75TOTAL188

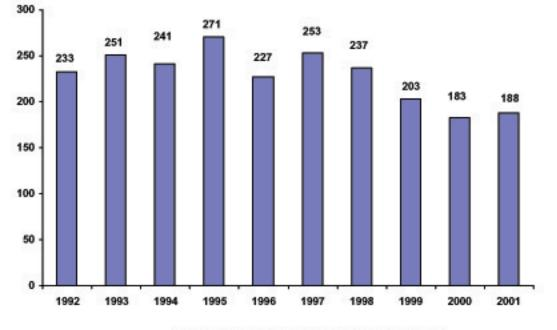
These charts depict murder weapons and circumstances as reported by police officers. The unknown category reflects instances where the weapons/circumstances were not known at the time the report was submitted, or were not specified on the report. Sixty-nine percent of the victims were killed with a firearm.



MURDER CIRCUMSTANCES/WEAPONS

			1	/ICTIN	1						OFI	ENDE	R		
	<u></u>	SEX				CE	- 7			SEX			RA	CE	
AGE	Μ	F	U	W	В	0	U	M		F	U	W	В	0	U
UNDER 1	2	2	0	3	1	0	0		0	0	0	0	0	0	0
1-4	3	0	0	2	1	0	0		0	0	0	0	0	0	0
5-9	0	0	0	0	0	0	0		0	0	0	0	0	0	0
10-14	2	0	0	1	1	0	0		0	0	0	0	0	0	0
15-19	7	4	0	8	3	0	0		14	3	0	13	4	0	0
20-24	21	4	0	16	9	0	0		33	1	0	22	12	0	0
25-29	20	8	0	18	10	0	0		27	1	0	21	7	0	0
30-34	14	9	0	16	7	0	0		12	1	0	11	2	0	0
35-39	13	8	0	16	5	0	0		17	3	0	16	4	0	0
40-44	9	4	0	13	0	0	0		9	1	0	8	2	0	0
45-49	12	6	0	15	3	0	0		15	2	0	15	2	0	0
50-54	12	4	0	13	3	0	0		5	2	0	6	1	0	0
55-59	6	0	0	3	3	0	0		6	0	0	5	1	0	0
60-64	4	0	0	4	0	0	0		2	0	0	1	1	0	0
65-69	2	2	0	3	1	0	0		0	0	0	0	0	0	0
70-74	2	0	0	1	1	0	0		0	0	0	0	0	0	0
75+	4	1	0	4	1	0	0		4	0	0	4	0	0	0
UNK	2	1	0	3	0	0	0		1	0	45	0	1	0	45
TOTAL	135	53	0	139	49	0	0		145	14	45	122	37	0	45
%	72%	28%	0%	74%	26%	0%	0%	- 7	71%	7%	22%	60%	18%	0%	22%

M-MALE, F-FEMALE, U-UNKNOWN, W-WHITE, B-BLACK, O-OTHER, U-UNKNOWN





RAPE

DEFINITION

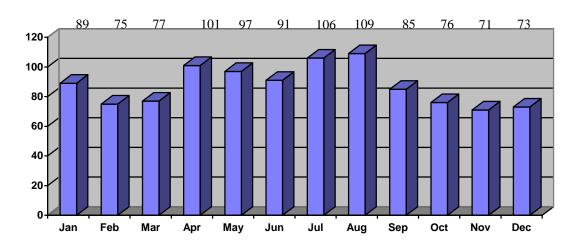
Rape is defined as the carnal knowledge of a person, forcibly or otherwise, against the person's will. Only forcible rapes are included, together with assaults for the purpose of rape and attempted forcible rapes. Excluded are rapes where the victim is under the age of consent and no force is used.

NUMBER REPORTED	CLEARANCES	RATE
1,050	566	53.9%

The **53.9%** clearance rate for rape is high when compared with property crimes. One explanation for the number of rapes cleared is the fact that the victim and the offender are frequently acquainted or even related.

RAPE	
WAS COMMITTED EVERY	
8 HOURS, 21 MINUTES	

NUMBER OF RAPES BY MONTH



ROBBERY

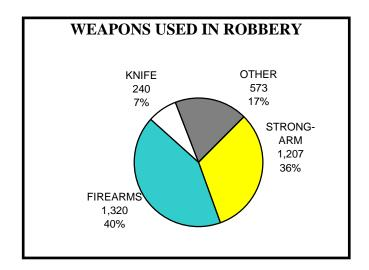
DEFINITION

Robbery is the felonious taking of the property of another by force, the threat of force, violence, and/or by putting the victim in fear. All attempted robberies are included. Robberies are reported in two general categories: armed (any weapon or threatening object is used) and strong-arm (to include muggings and similar offenses where no weapon is used but strong-arm tactics are employed).

NUMBER REPORTED	CLEARANCES	RATE
3,340	865	25.9%

Robbery is considered to be a serious crime because the element of fear and personal confrontation with a weapon or strong-arm tactic is always present. The **25.9%** clearance rate for robbery is slightly higher than for other crimes motivated by the theft of property, but low in comparison to murder, assault, and rape in which the element of personal confrontation is also present. This is attributable to the fact that the perpetrator usually conceals his personal identity from the victim.

Reported robberies increased by **2.9%** in Kentucky in 2001.



ROBBERY WAS COMMITTED EVERY 2 HOURS, 37 MINUTES

	KUDDENI - FLACE OF UCCURRENCE						
CLASSIFICATION	NUMBER OF OFFENSES	PERCENT OF DISTRIBUTION	TOTAL VALUE	AVERAGE VALUE			
Highway	1,018	30.5%	\$752,550.19	\$739.24			
Commercial House	496	14.8%	\$359,152.21	\$724.10			
Gas-Service Station	94	2.8%	\$25,339.68	\$269.57			
Chain Store	333	10.0%	\$102,042.34	\$306.43			
Residence	491	14.7%	\$714,477.50	\$1,455.15			
Bank	84	2.5%	\$355,471.59	\$4,231.80			
Miscellaneous	824	24.7%	\$304,207.02	\$369.18			
TOTAL	3,340	100.0%	\$2,613,240.53	\$782.41			

ROBBERY - PLACE OF OCCURRENCE

Robbery classifications denote the type of robbery reported. Highway robberies occur on any roadway, whether it be a highway, county road, or city street. Commercial house robberies are those perpetrated in hotels, motels, restaurants, and like businesses. Chain store robberies include convenience type stores, groceries, and like businesses. Residences include homes and apartments and other dwellings.

AGGRAVATED ASSAULT

DEFINITION

Assault is the unlawful attack by one person upon another for purpose of inflicting severe or aggravated bodily injury. It is not necessary that injury result from an aggravated assault when a gun, knife, or other weapon is used which could, and probably would, result in serious personal injury. Therefore, all assault attempts where serious injury would have been likely to occur are included. Excluded from the Part I crime of aggravated assault are all assaults which do not include the use of a dangerous weapon and in which there was no serious or aggravated injury (assault 4th). These simple assaults are counted as Part II crimes.

NUMBER REPORTED	CLEARANCES	RATE
5,614	2,975	53.0%

The **53.0%** clearance rate is high because the victim is frequently related to or acquainted with the assailant.

AGGRAVATED ASSAULT WAS COMMITTED EVERY 1 HOUR, 34 MINUTES

The category of aggravated assault includes the following offenses: attempts to murder, poisoning, assault with a dangerous or deadly weapon; maiming; assault with explosives; and all attempts to commit said offenses.

Weapons used in aggravated assault are shown in the chart below.

WEAPONS USED IN AGGRAVATED ASSAULT								
TYPE WEAPON	NUMBER	% OF TOTAL						
PERSONAL WEAPONS	1,714	30.5%						
OTHER WEAPONS	1,930	34.4%						
FIREARMS	991	17.7%						
KNIVES	979	17.4%						
TOTAL	5,614	100.0%						

BURGLARY

DEFINITION

Burglary is the unlawful entering or remaining in a building with the intent to commit a crime. This includes entries where force of any kind is used to gain entrance, entries where no force was used (an unlocked door or by concealment), and attempts to enter forcibly (even though entry was not actually gained).

NUMBER REPORTED	CLEARANCES	RATE
26,015	3,555	13.7%

Burglary increased **1.0%** from 25,757 in 2000, to 26,015 in 2001.

BURGLARY WAS COMMITTED EVERY 20 MINUTES, 12 SECONDS.

THE COST OF BURGLARY

Burglary is a crime of opportunity and is most likely to occur when a home or business is not occupied. The burglaries have been separated into residential and non-residential categories. The totals listed below include both day and night occurrences, and the value of property losses reported.

CLASSIFICATION	NUMBER OF OFFENSES	PERCENT OF DISTRIBUTION	TOTAL VALUE	AVERAGE VALUE
RESIDENTIAL	T			
NIGHT	5,972	23.0%	\$6,332,996.84	\$1,060.45
DAY	7,022	27.0%	\$8,787,990.88	\$1,251.49
UNKNOWN	4,028	15.5%	\$2,841,187.10	\$705.36
SUBTOTAL	17,022	65.5%	\$17,962,174.82	\$1,055.23
NON-RESIDENTIAL				
NIGHT	3,803	14.6%	\$5,578,151.99	\$1,466.78
DAY	1,956	7.5%	\$3,369,633.61	\$1,722.72
UNKNOWN	3,234	12.4%	\$1,728,132.53	\$534.36
SUBTOTAL	8,993	34.5%	\$10,675,918.13	\$1,187.14
TOTAL	26,015	100.0%	\$28,638,092.95	\$1,100.83

LARCENY

DEFINITION

Larceny, or larceny-theft, is the unlawful taking of property or articles of value without the use of force, violence, or fraudulent conversion. Included are such offenses as pocket picking, purse snatching (where little or no force is used), shoplifting, thefts from autos, thefts of auto parts and accessories, bicycle thefts, and thefts from buildings when the perpetrator entered legally. Con games, forgeries and bad checks, embezzlement, and obtaining money under false pretenses are not included under the category of larceny.

NUMBER REPORTED	CLEARANCES	RATE
73,075	13,596	18.6%

Larceny is the most frequently committed Part I crime. Other than the stolen property itself, there are normally few clues on which to base an investigation. Consequently, the clearance rate for larceny is low at **18.6%** in 2001.

LARCENY WAS COMMITTED EVERY 7 MINUTES, 11 SECONDS.

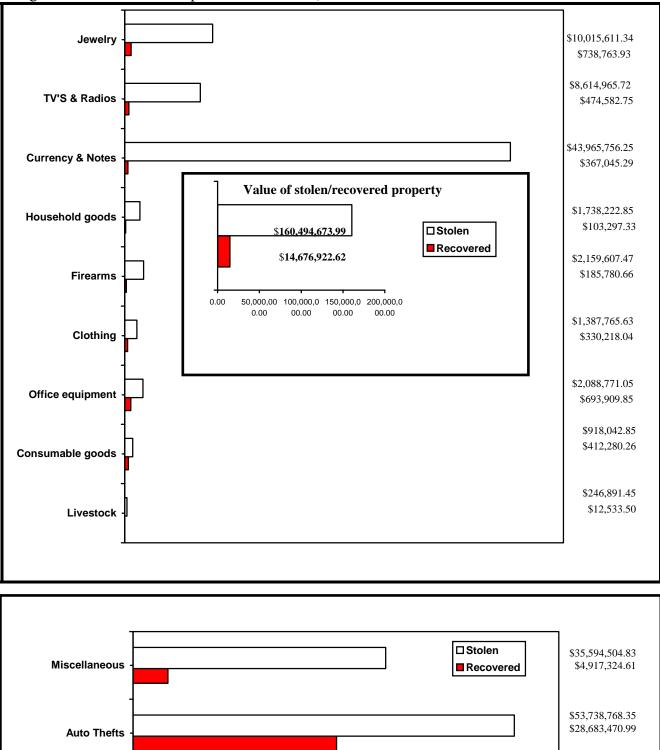
THE COST OF LARCENY

The table below shows the different types of larcenies reported in Kentucky during 2001 by classifications. The number of offenses in each classification as well as the value of the stolen property is shown below.

CLASSIFICATION	NUMBER OF OFFENSES	PERCENT OF DISTRIBUTION	TOTAL VALUE	AVERAGE VALUE
Pocket Picking	240	.3%	\$77,531.15	\$323.05
Purse Snatching	465	.6%	\$166,090.39	\$357.18
Shoplifting	9,469	13.0%	\$1,528,890.30	\$161.46
From Autos	15,870	21.7%	\$11,265,865.32	\$709.88
Auto Parts and Accessories	3,927	5.4%	\$2,097,655.77	\$534.16
Bicycles	1,730	2.4%	\$526,389.04	\$304.27
From Buildings	5,910	8.1%	\$4,936,977.47	\$835.36
From Coin Operated Machines	440	.6%	\$471,760.31	\$1,072.18
Livestock	84	.1%	\$246,891.45	\$2,939.18
Farm Equipment	244	.3%	\$267,390.87	\$1,095.86
All Other	34,696	47.5%	\$69,978,127.68	\$2,016.89
TOTAL	73,075	100.0%	\$91,563,569.75	\$1,253.01

VALUE OF PROPERTY STOLEN/RECOVERED

The estimated value of property reported stolen and recovered in Kentucky during 2001 is illustrated by the graph below. (Graph only shows stolen and recovered value ratios for each category. Categories should not be compared to each other.)



AUTO THEFT

DEFINITION

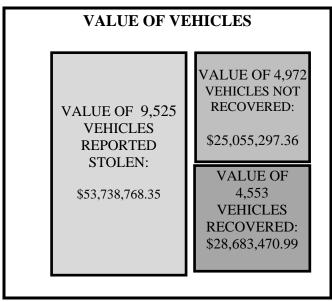
Auto Theft includes all thefts and attempted thefts of motor vehicles.

NUMBER REPORTED	CLEARANCES	RATE
9,525	1,552	16.3%

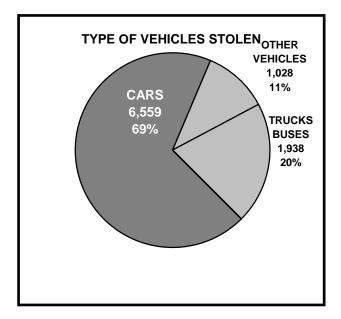
AUTO THEFT WAS COMMITTED EVERY 55 MINUTES, 11 SECONDS

The value of stolen vehicles as well as recovered and non-recovered vehicles is shown in the chart below.

Of the **9,525** vehicles stolen, **47.8%** were recovered. These figures do not include vehicles stolen out of state and recovered in Kentucky.



A breakdown, by type of vehicles stolen, is shown in the chart below. Cars include automobiles, taxi cabs, and other passenger vehicles. Other vehicles stolen include mopeds, motorcycles, motor scooters, trailbikes, etc.



ARSON

DEFINITION

Arson includes any willful or malicious burning or attempt to burn (with or without intent to defraud) a residence, public building, motor vehicle or aircraft, personal property of another, etc. Only fires determined to have been willfully or maliciously set are classified as arson.

NUMBER REPORTED	CLEARANCES	RATE
1,058	211	19.9%

The chart below shows the number of arsons by property classification, total arsons cleared, and the estimated value of property damage or destruction.

ARSON WAS COMMITTED EVERY 8 HOURS, 17 MINUTES

PROPERTY CLASSIFICATION	NUMBER OF OFFENSES	ESTIMATED VALUE OF PROPERTY DAMAGED
Single Occupancy Residential (Houses, Townhouses, Duplexes, etc.)	268	\$4,148,586.00
Other Residential (Apartments, Flats, Hotels, Motels, Dorms, etc.)	43	\$486,410.00
Storage (Barns, Garages, Warehouses, etc.)	48	\$1,105,150.00
Industrial/Manufacturing	17	\$150,265.00
Other Commercial (Stores, Restaurants, Offices, etc.)	44	\$304,146.00
Community/Public (Churches, Jails, Schools, Colleges, Hospitals, etc.)	95	\$225,303.00
All Other Structures (Outbuildings, Monuments, Buildings under Construction, etc.)	16	\$12,300.00
TOTAL STRUCTURE	531	\$6,432,160.00
Motor Vehicles (Autos, Trucks, Buses, Motorcycles, etc.)	76	\$822,849.00
Other Mobile Property (Trailers, Recreational Vehicles, Airplanes, Boats, etc.)	267	\$2,819,936.00
TOTAL MOBILE	343	\$3,642,785.00
TOTAL OTHER (fences, crops, timber, etc.)	184	\$38,106.00
GRAND TOTAL	1,058	\$10,113,051.00

COUNTY CONTRIBUTING AGENCY	MURDER	RAPE	ROBBERY	ASSAULT	BURGLARY	LARCENY	AUTO THEFT	ARSON	TOTAL
ADAIR	3	3	1	9	108	149	18	8	299
STATE POLICE	3	3	1	9	59	64	14	8	161
SHERIFF	0	0	0	0	20	46	3	0	69
COLUMBIA	0	0	0	0	29	39	1	0	69
ALL OTHER AGENCIES	0	0	0	0	0	0	0	0	0
ALLEN	0	2	0	6	25	43	10	1	87
STATE POLICE	0	1	0	2	2	2	1	0	8
SHERIFF	0	0	0	1	3	6	5	0	15
SCOTTSVILLE	0	1	0	3	20	35	4	1	64
ALL OTHER AGENCIES	0	0	0	0	0	0	0	0	0
ANDERSON	0	4	2	13	109	235	27	6	396
STATE POLICE	0	3	0	4	37	35	10	4	93
SHERIFF	0	1	0	0	19	33	10	4	58
LAWRENCEBURG	0	0	2	8	46	161	15	2	234
ANDERSON CO PATROL	0	0		<u> </u>	40		13	0	
ALL OTHER AGENCIES	0	0	0	0	0	2	0		11
BALLARD	*		0		*	•	-	0	0
STATE POLICE	0	0	2	5	22	46	9	1	85
~	0	0	1	5	4	0	1	0	11
SHERIFF	0	0	1	0	18	46	8	1	74
BARLOW	0	0	0	0	0	0	0	0	0
LACENTER	0	0	0	0	0	0	0	0	0
WICKLIFFE	0	0	0	0	0	0	0	0	0
ALL OTHER AGENCIES	0	0	0	0	0	0	0	0	0
BARREN	4	9	7	17	182	304	53	7	583
STATE POLICE	3	8	2	9	25	24	3	6	80
SHERIFF	1	0	1	0	58	107	21	0	188
GLASGOW	0	0	3	5	85	125	14	1	233
CAVE CITY	0	1	1	3	14	47	15	0	81
PARK CITY	0	0	0	0	0	1	0	0	1
ALL OTHER AGENCIES	0	0	0	0	0	0	0	0	0
BATH	0	4	3	10	86	119	14	5	241
STATE POLICE	0	4	1	5	54	32	10	4	110
SHERIFF	0	0	0	4	15	17	0	0	36
OWINGSVILLE	0	0	2	1	17	70	4	1	95
ALL OTHER AGENCIES	0	0	0	0	0	0	0	0	0
BELL	6	12	6	27	151	675	55	4	936
STATE POLICE	4	7	1	6	60	55	18	0	151
SHERIFF	0	1	0	6	26	33	11	1	78
MIDDLESBORO	2	4	4	13	56	507	24	0	610
PINEVILLE	0	0	1	2	9	80	2	3	97
ALL OTHER AGENCIES	0	0	0	0	0	0	0	0	0
BOONE	0	24	57	125	426	2,308	196	7	3,143
STATE POLICE	0	0	0	0	0	2	0	0	2
SHERIFF	0	10	8	42	178	626	60	4	928
BOONE CO PD	0	2	5	25	52	205	19	0	308
BURLINGTON	0	0	0	0	0	0	0	0	0
FLORENCE	0	12	43	56	188	1,342	91	3	1,735
WALTON	0	0		2	4	1,542	3	0	26
CIN - N KY AIRPORT	0	0	1	0	4	116	23	0	144
ALL OTHER AGENCIES	0		-						
ALL UTHER AUENCIES	0	0	0	0	0	0	0	0	0

COUNTY CONTRIBUTING AGENCY	MURDER	RAPE	ROBBERY	ASSAULT	BURGLARY	LARCENY	AUTO THEFT	ARSON	TOTAL
BOURBON	2	5	14	19	94	298	34	2	468
STATE POLICE	0	2	1	7	29	26	10	0	75
SHERIFF	0	0	0	0	0	0	0	0	0
PARIS	2	2	12	12	63	264	24	2	381
MILLERSBURG	0	1	1	0	2	8	0	0	12
NORTH MIDDLETOWN	0	0	0	0	0	0	0	0	0
ALL OTHER AGENCIES	0	0	0	0	0	0	- 0	0	0
BOYD	2	14	16	63	335	1,295	97	9	1,831
STATE POLICE	0	8	0	1	20	56	11	5	101
SHERIFF	0	1	5	16	100	194	30	0	346
ASHLAND	2	5	9	41	185	892	38	4	1,176
CATLETTSBURG	0	0	0	3	17	85	4	0	109
FIVCO DRUG TASK FORCE	0	0	0	0	0	2	0	0	2
BOYD CO PD	0	0	2	2	13	66	14	0	97
ALL OTHER AGENCIES	0	0	0	0	0	0	0	0	0
BOYLE	1	6	19	23	134	487	33	6	709
STATE POLICE	0	2	1	7	12	4	1	0	27
SHERIFF	0	1	1	1	21	26	11	0	61
DANVILLE	1	3	17	13	95	450	19	5	603
JUNCTION CITY	0	0	0	2	6	7	2	1	18
PERRYVILLE	0	0	0	0	0	0	0	0	0
ALL OTHER AGENCIES	0	0	0	0	0	0	0	0	0
BRACKEN	2	1	0	3	10	9	4	0	29
STATE POLICE	2	1	0	3	7	4	4	0	21
SHERIFF	0	0	0	0	, Û	1	0	0	1
AUGUSTA	0	0	0	0	3	4	0	0	7
BROOKSVILLE	0	0	0	0	0	0	0	0	0
ALL OTHER AGENCIES	0	0	0	0	0	0	0	0	0
BREATHITT	1	2	2	15	99	122	20	3	264
STATE POLICE	1	2	1	12	57	32	10	3	118
SHERIFF	0	0	0	0	14	26	6	0	46
JACKSON	0	0	1	3	28	64	4	0	100
ALL OTHER AGENCIES	0	0	0	0	0	0	0	0	0
BRECKINRIDGE	0		1	2	31	41	18	0	102
STATE POLICE	0		0	0	14	5	10	8	29
SHERIFF	0	0	0	0	7	28	10	0	45
HARDINSBURG	0	0	1	1	3	3	6	0	14
CLOVERPORT	0	0	0	0	0	0	0	0	14
IRVINGTON	0	0	0	1	7	5	1	0	14
ALL OTHER AGENCIES	0	0	0	0	0	0	0	0	0
BULLITT	0	2	13	26	138	511	62	10	762
STATE POLICE	0	1	13			10		4	26
SHERIFF	0	- 0	0	0	6	0	4	- 4	
BULLITT COUNTY P. D.	_								
SHEPHERDSVILLE	0	0	0	0	0	0	0	0	275
	0	1		9	74	261	24	5	375
LEBANON JUNCTION	0		0	0	3	5	1	0	9
MT WASHINGTON	0	0	1	5	19	83	14	1	123
HILLVIEW	0	0	. 9	. 11	34	141	19	0	214
PIONEER VILLAGE	0		1	1	2	9	0	0	
ALL OTHER AGENCIES	0	0	0	0	0	2	0	0	

COUNTY CONTRIBUTING AGENCY	MURDER	RAPE	ROBBERY	ASSAULT	BURGLARY	LARCENY	AUTO THEFT	ARSON	TOTAL
BUTLER	0	0	0	4	29	25	15	1	74
STATE POLICE	0	0	0	2	6	3	2	1	14
SHERIFF	0	0	0	2	14	13	7	0	36
MORGANTOWN	0	0	0	0	9	9	6	0	24
ALL OTHER AGENCIES	0	0	0	0	0	0	0	0	0
CALDWELL	0	0	2	14	68	158	14	4	260
STATE POLICE	0	0	0	0	4	7	1	3	15
SHERIFF	0	0	0	2	19	17	2	0	40
PRINCETON	0	0	2	12	45	134	11	1	205
ALL OTHER AGENCIES	0	0	0	0	0	0	0	0	0
CALLOWAY	1	7	5	24	299	578	58	9	981
STATE POLICE	1	0	0	2	13	4	1	2	23
SHERIFF	0	2	1	12	172	160	23	1	371
MURRAY	0	4	3	9	106	318	30	5	475
MURRAY STATE UNIV	0	1	1	1	8	96	4	1	112
ALL OTHER AGENCIES	0	0	0	0	0	0	0	0	0
CAMPBELL	3	32	100	287	522	2,303	195	8	3,450
STATE POLICE	0	0	0	0	0	1	0	0	1
SHERIFF	0	0	0	0	0	2	0	0	2
BELLEVUE	0	1	12	2	33	202	28	0	278
CAMPBELL CO PD	2	7	2	53	81	171	35	6	357
DAYTON	0	1	0	0	5	17	2	0	25
FT THOMAS	0	2	8	2	39	142	9	1	203
HIGHLAND HEIGHTS	0	0	3	8	15	97	5	1	129
NEWPORT	1	18	69	215	297	1,270	93	0	1,963
ALEXANDRIA	0	1	3	3	26	160	14	0	207
SOUTHGATE	0	0	0	0	0	0	0	0	0
COLD SPRINGS	0	0	3	2	7	90	2	0	104
SILVER GROVE	0	0	0	0	8	8	3	0	19
WILDER	0	2	0	2	5	33	3	0	45
NORTHERN KY UNIV	0	0	0	0	6	110	1	0	117
ALL OTHER AGENCIES	0	0	0	0	0	0	0	0	0
CARLISLE	0	0	0	0	10	2	2	0	14
STATE POLICE	0	0	0	0	6	0	0	0	6
SHERIFF	0	0	0	0	1	1	0	0	2
BARDWELL	0	0	0	0	3	1	2	0	6
ALL OTHER AGENCIES	0	0	0	0	0	0	0	0	0
CARROLL	0	4	7	11	57	142	22	3	246
STATE POLICE	0	2	5	2	15	17	8	1	50
SHERIFF	0	0	0	1	17	16	7	0	41
CARROLLTON	0	2	2	8	25	109	7	2	155
ALL OTHER AGENCIES	0	0	0	0	0	0	0	0	0
CARTER	2	8	4	36	126	159	68	15	418
STATE POLICE	2	6	0	10	64	42	36	14	174
SHERIFF	0	0	1	9	23	35	10	1	79
GRAYSON	0	2	1	13	37	77	20	0	150
OLIVE HILL	0	0	2	4	2	5	2	0	15
ALL OTHER AGENCIES	0	0	0	0	0	0	0	0	0

COUNTY CONTRIBUTING AGENCY	MURDER	RAPE	ROBBERY	ASSAULT	BURGLARY	LARCENY	AUTO THEFT	ARSON	TOTAL
CASEY	1	5	0	6	62	30	8	5	117
STATE POLICE	1	5	0	3	16	10	1	5	41
SHERIFF	0	0	0	0	20	13	3	0	36
LIBERTY	0	0	0	3	26	7	4	0	40
ALL OTHER AGENCIES	0	0	0	0	0	0	0	0	0
CHRISTIAN	7	16	59	62	571	1,858	120	31	2,724
STATE POLICE	2	10	2	8	35	37	6	7	98
SHERIFF	0	1	2	4	93	168	15	3	286
CHRISTIAN COUNTY P. D.	0	0	3	7	4	15	13	1	31
HOPKINSVILLE	5	10	41	30	378	1,537	86	17	2,104
CROFTON	0	2	0	0	1	1,037	1	0	14
PEMBROKE	0	0	0	0	0	0	0	0	0
PENNYRILE NARC TF	0	0	0	0	0	4	0	0	4
OAK GROVE	0	2	11	13	60	87	11	3	187
ALL OTHER AGENCIES	0	0	0	0	0	0	0	0	0
CLARK	1	2	13	37	217	960	44	6	1,280
STATE POLICE	0	1	0	2	7	14	2	0	26
SHERIFF	1	1	2	6	62	142	8	0	20
WINCHESTER	0	0	11	29	148	804	34	6	1,032
ALL OTHER AGENCIES	0	0	0	0	0	0	0	0	1,052
CLAY	4	6	8	35	139	232	66	15	505
STATE POLICE	3	6	6	19	69	84	22	10	219
SHERIFF	1	0	2	9	57	87	34	4	194
MANCHESTER	0	0	<u> </u>	9 7	13	61	10	4	92
ALL OTHER AGENCIES	0	0	0	0	0	0	0	0	92
CLINTON	0	2	0	9	28	23	1	0	63
STATE POLICE	0	2	0	4	18	12	0	0	36
SHERIFF	0	0	0	2	3	3	0	0	<u> </u>
ALBANY	0	0	0	3	7	8	1	0	8 19
ALL OTHER AGENCIES	0	0	0	0	0	0	0	0	0
CRITTENDEN	0	3	0	7	35	74	3	2	124
STATE POLICE	0	3	0	3	10	11	1		29
SHERIFF	0	0	0	0	10	20	1	0	38
MARION	0	-	0	-	8	43	1	1	57
ALL OTHER AGENCIES	0	0	0	4	0	43	0	0	0
CUMBERLAND	0	0	0	0	7	7	3	2	19
STATE POLICE	0	0	0	0	6	7	3	2	19
SHERIFF	0	0	0	0	0	0	0	0	18
BURKESVILLE	0	0	0	0	1	0	0	0	1
ALL OTHER AGENCIES	0	0	0	0	0	0	0	0	0
DAVIESS	2	33	53	100	767	2,302	125	17	3,399
STATE POLICE	1	<u> </u>	0	5	48	2,302	5	0	<u>3,399</u> 110
SHERIFF	0	3	3	40	156	331	28	4	
OWENSBORO	0	26	50		563	1,924	28 92	13	565 2,724
ALL OTHER AGENCIES	0	20	<u> </u>	0	<u> </u>	1,924	<u>92</u>	0	2,724
EDMONSON	0	3	0	5	54	30	11	1	104
STATE POLICE	0	3	0	3	12		11	1	26
SHERIFF	0	0	0	2	42	6 23	10	1	26 77
BROWNSVILLE			0	0	42			0	
ALL OTHER AGENCIES	0	0				1	0		1
ALL OTHER AGENCIES	0	0	0	0	0	0	0	0	0

COUNTY CONTRIBUTING AGENCY	MURDER	RAPE	ROBBERY	ASSAULT	BURGLARY	LARCENY	AUTO THEFT	ARSON	TOTAL
ELLIOTT	1	0	1	5	25	9	4	6	51
STATE POLICE	1	0	1	5	25	9	4	6	51
SHERIFF	0	0	0	0	0	0	0	0	0
ELLIOTT COUNTY P. D.	0	0	0	0	0	0	0	0	0
ALL OTHER AGENCIES	0	0	0	0	0	0	0	0	0
ESTILL	3	3	5	13	116	192	24	4	360
STATE POLICE	3	2	1	5	26	16	3	3	59
SHERIFF	0	0	1	0	65	89	10	1	166
IRVINE	0	1	3	8	25	85	10	0	132
RAVENNA	0	0	0	0	0	2	1	0	3
ALL OTHER AGENCIES	0	0	0	0	0	0	0	0	0
FAYETTE	25	132	725	734	2,648	9,484	795	62	14,605
STATE POLICE	0	5	0	1	2,010	5,101	0	0	11,003
SHERIFF	0	0	0	0	0	0	0	0	0
LEXINGTON	25	120	721	718	2,516	8,155	778	58	13,091
UK PD	0	6	2	12	75	646	15	0	756
FAYETTE CO SCHOOLS	0	1	2	3	55	647	0	4	730
BLUEGRASS AIRPORT	0	0	0	0	0	12	0	4	12
KY HORSE PARK	0	0	0	0	1	12	2	0	21
ALL OTHER AGENCIES	0	0	0	0	0	0	0	0	0
FLEMING	0	2	0	6	29	45	8	2	92
STATE POLICE			-	-		-	3		
SHERIFF	0	2	0	6	19	16		2	48
	0	0	0	0	4	8	4	0	16
FLEMINGSBURG ALL OTHER AGENCIES	0	0	0	0	6	21	1	0	28
	0	0	0	0	0	0	0	0	0
FLOYD	3	13	8	23	196	291	62	23	619
STATE POLICE	3	13	6	14	163	123	39	18	379
SHERIFF	0	0	1	4	15	37	12	0	69
ALLEN MARTIN	0	0	0	0	0	0	0	0	0
	0	0	0	0	0	0	0	0	0
PRESTONSBURG	0	0	1	5	17	131	11	5	170
WAYLAND	0	0	0	0	0	0	0	0	0
WHEELWRIGHT	0	0	0	0	1	0	0	0	1
ALL OTHER AGENCIES	0	0							
FRANKLIN	1	12	41	60	485	1,491	110	16	2,216
STATE POLICE	0	2	5	2	76	263	17	6	371
SHERIFF	0	0	0	2	47	82	12	1	144
ALCOHOL BEVERAGE	_		_	_		_	_	_	_
CONTROL	0	0	0	0	0	0	0	0	0
FISH & WILDLIFE	0	0	0	0	0	0	0	0	0
PARK SECURITY	0	0	0	0	4	52	2	0	58
FRANKFORT	1	10	36	49	338	1,041	76	9	1,560
KY STATE UNIVERSITY	0	0	0	0	20	46	3	0	69
MOTOR VEHICLE ENFC.	0	0	0	7	0	7	0	0	14
ALL OTHER AGENCIES	0	0	0	0	0	0	0	0	0
FULTON	2	7	5	6	84	201	27	4	336
STATE POLICE	0	1	1	0	1	1	1	2	7
SHERIFF	0	0	0	1	10	26	8	1	46
FULTON	2	6	4	1	46	140	11	0	210
HICKMAN	0	0	0	4	27	34	7	1	73
ALL OTHER AGENCIES	0	0	0	0	0	0	0	0	0

COUNTY CONTRIBUTING AGENCY	MURDER	RAPE	ROBBERY	ASSAULT	BURGLARY	LARCENY	AUTO THEFT	ARSON	TOTAL
GALLATIN	0	1	1	6	15	30	9	0	62
STATE POLICE	0	1	1	3	8	14	6	0	33
SHERIFF	0	0	0	0	0	0	0	0	0
GALLATIN COUNTY P. D.	0	0	0	0	0	0	0	0	0
GLENCOE	0	0	0	0	2	4	0	0	6
SPARTA	0	0	0	0	0	0	0	0	0
WARSAW	0	0	0	3	5	12	3	0	23
ALL OTHER AGENCIES	0	0	0	0	0	0	0	0	0
GARRARD	1	1	2	2	96	249	32	3	386
STATE POLICE	1	1	2	0	36	39	3	1	83
SHERIFF	0	0	0	0	26	91	15	1	133
LANCASTER	0	0	0	2	34	119	14	1	170
ALL OTHER AGENCIES	0	0	0	0	0	0	0	0	0
GRANT	2	4	2	13	130	222	35	0	408
STATE POLICE	2	3	2	8	64	78	20	0	177
SHERIFF	0	1	0	5	48	118	9	0	181
CRITTENDEN	0	0	0	0	0	0	0	0	0
DRY RIDGE	0	0	0	0	0	0	0	0	0
WILLIAMSTOWN	0	0	0	0	18	26	6	0	50
ALL OTHER AGENCIES	0	0	0	0	0	0	0	0	0
GRAVES	5	14	12	44	220	378	61	4	738
STATE POLICE	1	6	0	15	48	139	17	1	227
SHERIFF	2	2	0	6	75	87	21	1	194
MAYFIELD	2	6	12	23	97	152	23	2	317
WINGO	0	0	0	0	0	0	0	0	0
ALL OTHER AGENCIES	0	0	0	0	0	0	0	0	0
GRAYSON	0	4	3	7	99	202	32	1	348
STATE POLICE	0	2	2	1	10	3	1	0	19
SHERIFF	0	1	0	1	54	51	12	0	119
CANEYVILLE	0	0	0	0	1	5	0	0	6
CLARKSON	0	0	0	0	2	4	1	0	7
LEITCHFIELD	0	1	1	5	32	139	18	1	197
ALL OTHER AGENCIES	0	0	0	0	0	0	0	0	0
GREEN	0	2	2	2	16	9	6	4	41
STATE POLICE	0	2	1	2	14	7	4	4	34
SHERIFF	0	0	0	0	2	2	2	0	6
GREENSBURG	0	0	1	0	0	0	0	0	1
ALL OTHER AGENCIES	0	0	0	0	0	0	0	0	0
GREENUP	1	13	3	11	120	305	30	9	492
STATE POLICE	1	10	2	4	34	35	7	4	97
SHERIFF	0	1	1	1	47	74	13	1	138
BELLEFONTE	0	0	0	0	0	3	0	0	3
FLATWOODS	0	2	0	5	19	40	5	3	74
GREENUP	0	0	0	0	0	0	0	0	0
RACELAND	0	0	0	1	13	55	3	1	73
SOUTH SHORE	0	0	0	0	2	11	0	0	13
RUSSELL	0	0	0	0	4	85	1	0	90
WORTHINGTON	0	0	0	0	1	2	1	0	4
WURTLAND	0	0	0	0	0	0	0	0	0
ALL OTHER AGENCIES	0	0	0	0	0	0	0	0	0

COUNTY CONTRIBUTING AGENCY	MURDER	RAPE	ROBBERY	ASSAULT	BURGLARY	LARCENY	AUTO THEFT	ARSON	TOTAL
HANCOCK	0	0	0	2	8	27	8	1	46
STATE POLICE	0	0	0	1	2	3	0	1	7
SHERIFF	0	0	0	1	3	8	5	0	17
HAWESVILLE	0	0	0	0	0	0	0	0	0
LEWISPORT	0	0	0	0	3	16	3	0	22
ALL OTHER AGENCIES	0	0	0	0	0	0	0	0	0
HARDIN	4	36	57	100	491	1,504	94	14	2,300
STATE POLICE	4	9	3	36	109	149	19	0	329
SHERIFF	0	2	1	8	49	63	4	2	129
ELIZABETHTOWN	0	8	29	22	151	691	40	9	950
RADCLIFF	0	16	23	31	168	560	27	3	828
VINE GROVE	0	1	1	3	13	29	3	0	50
WEST POINT	0	0	0	0	1	9	1	0	11
ALL OTHER AGENCIES	0	0	0	0	0	3	0	0	3
HARLAN	3	7	9	48	217	406	42	3	735
STATE POLICE	3	7	5	29	173	219	25	3	464
SHERIFF	0	0	1	4	13	57	2	0	77
BENHAM	0	0	0	0	1	3	1	0	5
CUMBERLAND	0	0	0	12	15	35	6	0	68
EVARTS	0	0	0	1	4	12	2	0	19
HARLAN	0	0	3	2	9	79	5	0	98
LOYALL	0	0	0	0	1	0	0	0	1
LYNCH	0	0	0	0	1	1	1	0	3
WALLINS	0	0	0	0	0	0	0	0	0
ALL OTHER AGENCIES	0	0	0	0	0	0	0	0	0
HARRISON	0	5	0	9	106	230	33	1	384
STATE POLICE	0	2	0	5	20	6	4	1	38
SHERIFF	0	0	0	0	0	1	0	0	1
CYNTHIANA	0	3	0	4	86	223	29	0	345
ALL OTHER AGENCIES	0	0	0	0	0	0	0	0	0
HART	0	8	1	12	84	149	36	3	293
STATE POLICE	0	7	0	8	25	10	10	3	63
SHERIFF	0	0	1	1	37	82	16	0	137
HORSE CAVE	0		0	2	9	30	6	0	48
MUNFORDVILLE	0	0	0	1	13	27	4	0	45
ALL OTHER AGENCIES	0	0	0	0	0	0	0	0	
HENDERSON	0	15	20	27	355	939	60	1	1,417
STATE POLICE	0	13	0	27	23	37	2	1	66
SHERIFF	0	2	0	4	102	110	19	0	237
HENDERSON	0	12	20	21	230	792	39	0	1,114
ALL OTHER AGENCIES	0	0	0	0	0	0	0	0	0
HENRY	0	2	0	20	51	178	22	7	280
STATE POLICE	0	2	0	11	36	178	15	7	191
SHERIFF	0	0	0	0	30	7	13	0	191
CAMPBELLSBURG	0	0	0	0	0	0	0	0	10
EMINENCE		0			10	40			63
NEW CASTLE	0		0	9	10		4	0	
PLEASUREVILLE	0	0	0	0		4	0		5
ALL OTHER AGENCIES	0	0	0	0	3	7	1	0	11
ALL UTHER AGENCIES	0	0	0	0	0	0	0	0	0

COUNTY CONTRIBUTING AGENCY	MURDER	RAPE	ROBBERY	ASSAULT	BURGLARY	LARCENY	AUTO THEFT	ARSON	TOTAL
HICKMAN	0	2	0	0	26	17	5	0	50
STATE POLICE	0	2	0	0	3	2	0	0	7
SHERIFF	0	0	0	0	19	11	5	0	35
CLINTON	0	0	0	0	4	4	0	0	8
ALL OTHER AGENCIES	0	0	0	0	0	0	0	0	0
HOPKINS	0	7	13	59	250	726	45	8	1,108
STATE POLICE	0	1	2	6	42	31	8	6	96
SHERIFF	0	0	0	0	1	0	0	0	1
DAWSON SPRINGS	0	0	0	5	23	31	1	0	60
EARLINGTON	0	0	0	1	15	25	1	1	43
MADISONVILLE	0	5	10	45	163	634	35	1	893
MORTONS GAP	0	0	0	0	0	0	0	0	0
NORTONVILLE	0	1	1	2	6	5	0	0	15
ALL OTHER AGENCIES	0	0	0	0	0	0	0	0	0
JACKSON	1	6	1	6	47	45	21	5	132
STATE POLICE	1	5	1	5	24	4	7	5	52
SHERIFF	0	1	0	1	23	41	14	0	80
MCKEE	0	0	0	0	0	0	0	0	0
ALL OTHER AGENCIES	0	0	0	0	0	0	0	0	0
JEFFERSON	40	134	1,358	1,265	6,181	17,239	3,627	285	30,129
STATE POLICE	0	0	0	3	0	9	2	0	14
SHERIFF	0	0	0	0	0	4	4	0	8
JEFFERSON CO PD	15	37	271	381	2,333	7,347	883	19	11,286
LOUISVILLE	25	78	989	823	3,390	7,934	2,434	249	15,922
ST MATTHEWS	0	4	16	20	79	291	51	1	462
SHIVELY	0	8	56	20	162	636	157	4	1,044
ANCHORAGE	0	0	0	21	102	27	107	0	45
WEST BUECHEL	0	0	0	0	0	0	0	0	
FAIRDALE	0	0	0	0	0	0	0	0	0
JEFFERSONTOWN	0	7	21	14	78	519	47	0	686
LYNDON	0	0	0	0	0	0		0	000
MIDDLETOWN	0	0	0	0	0	0	0	0	0
U OF L SECURITY	0	0	2	0	13	265	12	0	292
FAIRGROUND SECURITY	0	0	0	0	0	18	12	0	292
AUDUBON PARK	0	0	0	0	17	32	4	0	53
DEVONDALE	0	0	0	0	0	<u> </u>	4	0	1
LYNNVIEW	0	0	0	0	3	11	0	0	14
HOLLOW CREEK	0	0	0	0	0	0	0	0	0
MINOR LANE HEIGHTS						10	2		-
PROSPECT	0	0	0	0	13			0	25
	0	0	0	0	14	40	5	0	59
JEFFERSON COMM COLL	0	0	0	0	0	0	0	0	0
JEFF CO BD OF ED	0	0	1	0	54	27	0	12	94
REGIONAL AIRPORT AUTH.	0	0	1	1	0	38	23	0	63
ALL OTHER AGENCIES	0	0	1	0	10	30	0	0	41
JESSAMINE	3	6	14	43	349	1,083	78	14	1,590
STATE POLICE	3	0	0	2	6	2	1	0	14
SHERIFF	0	1	1	9	110	163	16	4	304
NICHOLASVILLE	0	4	13	31	212	804	56	10	1,130
WILMORE	0	1	0	1	21	114	5	0	142
ALL OTHER AGENCIES	0	0	0	0	0	0	0	0	0

COUNTY CONTRIBUTING AGENCY	MURDER	RAPE	ROBBERY	ASSAULT	BURGLARY	LARCENY	AUTO THEFT	ARSON	TOTAL
JOHNSON	1	5	6	10	75	224	40	6	367
STATE POLICE	1	4	1	3	16	11	11	6	53
SHERIFF	0	0	1	3	28	68	14	0	114
PAINTSVILLE	0	1	4	4	31	145	15	0	200
ALL OTHER AGENCIES	0	0	0	0	0	0	0	0	0
KENTON	3	52	221	615	1,202	3,820	450	59	6,422
STATE POLICE	0	1	1	0	0	1	0	0	3
SHERIFF	0	0	0	2	0	11	0	0	13
COVINGTON	2	33	189	558	810	2,256	328	42	4,218
ELSMERE	0	2	1	7	21	47	4	1	83
ERLANGER	0	5	6	8	49	368	16	0	452
FT WRIGHT	0	1	5	2	27	120	18	1	174
KENTON CO PD	1	2	3	14	72	112	13	6	223
PARK HILLS	0	0	0	0	7	25	8	1	41
LUDLOW	0	2	1	4	20	85	9	1	122
LAKESIDE PARK	0	1	2	2	20	78	5	0	108
TAYLOR MILL	0	0	2	0	16	30	3	0	51
VILLA HILLS	0	0	0	0	9	66	0	0	75
FT MITCHELL	0	0	4	1	26	161	13	0	205
BROMLEY	0	0	0	0	0	0	0	0	0
EDGEWOOD	0	1	3	4	18	82	1	2	111
INDEPENDENCE	0	2	3	8	72	220	25	3	333
CRESCENT SPRINGS	0	2	1	5	35	155	7	2	207
CRESTVIEW HILLS	0	0	0	0	0	0	0	0	0
ALL OTHER AGENCIES	0	0	0	0	0	3	0	0	3
KNOTT	1	7	1	11	117	151	20	4	312
STATE POLICE	1	7	1	11	99	112	18	2	251
SHERIFF	0	0	0	0	14	20	2	2	38
HINDMAN	0	0	0	0	0	0	0	0	0
PIPPA PASSES	0	0	0	0	4	19	0	0	23
ALL OTHER AGENCIES	0	0	0	0	0	0	0	0	0
KNOX	1	6	6	20	171	191	65	5	465
STATE POLICE	1	5	6	18	149	142	50	5	376
SHERIFF	0	0	0	0	1	0	1	0	2
BARBOURVILLE	0	1	0	2	21	49	14	0	87
ALL OTHER AGENCIES	0	0	0	0	0	0	0	0	0
LARUE	0	3	1	6	39	98	8	2	157
STATE POLICE	0	3	0	1	16	16	2	2	40
SHERIFF	0	0	1	0	14	30	3	0	48
HODGENVILLE	0	0	0	5	9	52	3	0	69
ALL OTHER AGENCIES	0	0	0	0	0	0	0	0	0
LAUREL	2	12	25	31	340	1,375	233	16	2,034
STATE POLICE	2	5	6	8	79	265	53	9	427
SHERIFF	0	1	5	8	169	299	68	3	553
LONDON	0	6	14	15	92	811	112	4	1,054
ALL OTHER AGENCIES	0	0	0	0	0	0	0	0	0
LAWRENCE	1	2	2	6	68	70	38	10	197
STATE POLICE	1	1	2	4	30	18	8	9	73
SHERIFF	0	1	0	2	26	28	19	1	77
LOUISA	0	0	0	0	12	24	11	0	47
ALL OTHER AGENCIES	0	0	0	0	0	0	0	0	0

COUNTY CONTRIBUTING AGENCY	MURDER	RAPE	ROBBERY	ASSAULT	BURGLARY	LARCENY	AUTO THEFT	ARSON	TOTAL
LEE	0	2	3	3	47	14	7	2	78
STATE POLICE	0	2	2	3	41	7	2	2	59
SHERIFF	0	0	0	0	3	2	1	0	6
BEATTYVILLE	0	0	1	0	3	5	4	0	13
ALL OTHER AGENCIES	0	0	0	0	0	0	0	0	0
LESLIE	0	0	2	8	46	42	16	4	118
STATE POLICE	0	0	1	7	36	35	14	3	96
SHERIFF	0	0	1	1	9	6	2	1	20
HYDEN	0	0	0	0	1	1	0	0	2
ALL OTHER AGENCIES	0	0	0	0	0	0	0	0	0
LETCHER	0	4	3	20	97	128	22	2	276
STATE POLICE	0	4	3	18	82	71	16	2	196
SHERIFF	0	0	0	1	9	24	3	0	37
WHITESBURG	0	0	0	0	0	27	2	0	29
JENKINS	0	0	0	1	6	4	1	0	12
FLEMING-NEON	0	0	0	0	0	2	0	0	2
ALL OTHER AGENCIES	0	0	0	0	0	0	0	0	0
LEWIS	0	1	1	7	67	89	18	0	183
STATE POLICE	0	1	1	6	20	12	4	0	44
SHERIFF	0	0	0	0	30	36	11	0	77
VANCEBURG	0	0	0	1	17	41	3	0	62
ALL OTHER AGENCIES	0	0	0	0	0	0	0	0	0
LINCOLN	0	3	4	4	114	141	49	7	322
STATE POLICE	0	3	3	3	40	37	15	6	107
SHERIFF	0	0	1	1	71	91	28	1	193
CRAB ORCHARD	0	0	0	0	3	3	1	0	7
STANFORD	0	0	0	0	0	10	5	0	15
HUSTONVILLE	0	0	0	0	0	0	0	0	0
ALL OTHER AGENCIES	0	0	0	0	0	0	0	0	0
LIVINGSTON	0	1	1	8	56	72	8	2	148
STATE POLICE	0	1	0	6	16	16	0	2	41
SHERIFF	0	0	1	2	40	56	8	0	107
ALL OTHER AGENCIES	0	0	0	0	0	0	0	0	0
LOGAN	1	8	10	52	177	287	21	5	561
STATE POLICE	0	7	0	1	9	8	1	2	28
SHERIFF	0	0	2	9	52	86	13	3	165
RUSSELLVILLE	1	1	7	39	107	182	7	0	344
AUBURN	0	0	0	0	2	8	0	0	10
ADAIRVILLE	0	0	0	3	3	2	0	0	8
LEWISBURG	0	0	1	0	4	1	0	0	6
ALL OTHER AGENCIES	0	0	0	0	0	0	0	0	0
LYON	1	1	1	13	37	63	9	1	126
STATE POLICE	1	1	1	13	22	31	6	1	75
SHERIFF	0	0	0	0	13	23	2	0	38
LYON COUNTY PD	0	0	0	0	0	0	0	0	0
EDDYVILLE	0	0	0	1	2	9	1	0	13
ALL OTHER AGENCIES	0	0	0	0	0	9	0	0	0
MCCRACKEN	2	23	42	177	356	1,446	153	17	2,216
STATE POLICE	0	5	42	3	5	1,440	3	7	40
SHERIFF	0	0	0	0	0	10	0	0	40
PADUCAH	2	18	41	174	350	1,414	149	10	2,158
	2	10	41	1/4	550	1,414	149	10	2,138

COUNTY CONTRIBUTING AGENCY	MURDER	RAPE	ROBBERY	ASSAULT	BURGLARY	LARCENY	AUTO THEFT	ARSON	TOTAL
McCRACKEN CO PD	0	0	0	0	0	0	0	0	0
LONE OAK	0	0	0	0	1	6	1	0	8
ALL OTHER AGENCIES	0	0	0	0	0	10	0	0	10
MCCREARY	2	5	6	12	115	148	30	15	333
STATE POLICE	2	5	5	9	41	44	11	12	129
SHERIFF	0	0	1	3	74	104	19	3	204
POLICE DEPARTMENT	0	0	0	0	0	0	0	0	0
ALL OTHER AGENCIES	0	0	0	0	0	0	0	0	0
MCLEAN	1	0	0	5	50	39	6	4	105
STATE POLICE	1	0	0	5	31	21	6	4	68
SHERIFF	0	0	0	0	0	0	0	0	0
CALHOUN	0	0	0	0	0	0	0	0	0
LIVERMORE	0	0	0	0	19	18	0	0	37
ALL OTHER AGENCIES	0	0	0	0	0	0	0	0	0
MADISON	2	22	39	193	528	1,765	152	10	2,711
STATE POLICE	2	1	3	15	125	152	30	3	331
SHERIFF	0	1	0	5	138	269	25	0	438
BEREA	0	0	0	1	4	77	2	1	85
RICHMOND	0	19	36	170	256	1,177	94	5	1,757
E K U SECURITY	0	1	0	2	5	90	1	1	100
ALL OTHER AGENCIES	0	0	0	0	0	0	0	0	0
MAGOFFIN	1	6	5	10	86	66	26	9	209
STATE POLICE	1	6	2	9	32	19	10	9	88
SHERIFF	0	0	1	0	35	28	10	0	74
SALYERSVILLE	0	0	2	1	19	19	6	0	47
ALL OTHER AGENCIES	0	0	0	0	0	0	0	0	0
MARION	1	5	15	42	186	579	52	12	892
STATE POLICE	1	1	3	13	23	39	11	9	100
SHERIFF	0	0	0	1	43	120	11	1	176
LEBANON	0	4	12	28	120	420	30	2	616
LORETTO	0	0	0	0	0	0	0	0	0
ALL OTHER AGENCIES	0	0	0	0	0	0	0	0	0
MARSHALL	0	1	0	7	47	124	8	1	188
STATE POLICE	0	0	0	0	11	17	1	1	30
SHERIFF	0	0	0	2	21	21	2	0	46
BENTON	0	1	0	5	14	82	5	0	107
CALVERT CITY	0	0	0	0	1	4	0	0	5
ALL OTHER AGENCIES	0	0	0	0	0	0	0	0	0
MARTIN	1	1	2	6	56	46	39	14	165
STATE POLICE	1	1	0	5	24	16	14	13	74
SHERIFF	0	0	2	1	32	30	25	1	91
INEZ	0	0	0	0	0	0	0	0	0
ALL OTHER AGENCIES	0	0	0	0	0	0	0	0	0
MASON	0	2	0	16	90	278	25	2	413
STATE POLICE	0	2	0	0	3	2/8	1	1	9
SHERIFF	0	0	0	6	42	61	5	1	115
MAYSVILLE	0	0	0	10	45	215	19	0	289
ALL OTHER AGENCIES	0	0	0	0	0	0	0	0	0


COUNTY CONTRIBUTING AGENCY	MURDER	RAPE	ROBBERY	ASSAULT	BURGLARY	LARCENY	AUTO THEFT	ARSON	TOTAL
MEADE	0	2	2	13	63	113	20	4	217
STATE POLICE	0	1	2	6	20	12	5	1	47
SHERIFF	0	1	0	7	31	66	9	2	116
BRANDENBURG	0	0	0	0	10	16	3	1	30
MULDRAUGH	0	0	0	0	2	19	3	0	24
ALL OTHER AGENCIES	0	0	0	0	0	0	0	0	0
MENIFEE	0	0	0	4	28	32	10	2	76
STATE POLICE	0	0	0	4	20	15	9	1	49
SHERIFF	0	0	0	0	8	17	1	1	27
ALL OTHER AGENCIES	0	0	0	0	0	0	0	0	0
MERCER	0	4	3	11	97	121	17	2	255
STATE POLICE	0	1	1	2	30	15	8	2	59
SHERIFF	0	0	0	0	10	8	0	0	18
BURGIN	0	0	0	0	0	0	0	0	0
HARRODSBURG	0	3	2	9	57	98	9	0	178
ALL OTHER AGENCIES	0	0	0	0	0	0	0	0	0
METCALFE	1	3	0	4	21	57	5	3	94
STATE POLICE	1	2	0	0	9	8	1	3	24
SHERIFF	0	0	0	2	12	44	4	0	62
EDMONTON	0	1	0	2	0	5	0	0	8
ALL OTHER AGENCIES	0	0	0	0	0	0	0	0	0
MONROE	1	6	0	2	12	20	5	2	48
STATE POLICE	1	6	0	1	4	2	1	2	17
SHERIFF	0	0	0	0	0	0	0	0	0
FOUNTAIN RUN	0	0	0	0	0	0	0	0	0
GAMALIEL	0	0	0	0	0	0	0	0	0
TOMPKINSVILLE	0	0	0	1	8	18	4	0	31
ALL OTHER AGENCIES	0	0	0	0	0	0	0	0	0
MONTGOMERY	1	8	4	26	149	436	62	6	692
STATE POLICE	0	5	0	7	10	14	3	4	43
SHERIFF	0	0	1	6	93	147	27	0	274
MT STERLING	1	3	3	13	46	275	32	2	375
ALL OTHER AGENCIES	0	0	0	0	0	0	0	0	0
MORGAN	0	6	3	7	51	64	19	7	157
STATE POLICE	0	6	1	5	38	27	12	7	96
SHERIFF	0	0	0	0	0	0	0	0	0
WEST LIBERTY	0	0	2	2	13	37	7	0	61
ALL OTHER AGENCIES	0	0	0	0	0	0	0	0	0
MUHLENBERG	1	5	1	9	75	110	12	5	218
STATE POLICE	1	5	0	1	32	26	5	4	74
SHERIFF	0	0	0	2	28	7	3	0	40
DRAKESBORO	0	0	0	0	0	0	0	0	0
GREENVILLE	0	0	0	3	8	10	0	0	21
CENTRAL CITY	0	0	1	3	7	66	4	1	82
POWDERLY	0	0	0	0	0	1	0	0	1
ALL OTHER AGENCIES	0	0	0	0	0	0	0	0	0
NELSON	0	3	5	18	102	123	40	1	292
STATE POLICE	0	1	1	3	7	10	7	1	30
SHERIFF	0	2	4	15	93	110	32	0	256
BARDSTOWN	0	0	0	0	0	0	0	0	0
BLOOMFIELD	0	0	0	0	2	3	1	0	6

COUNTY CONTRIBUTING AGENCY	MURDER	RAPE	ROBBERY	ASSAULT	BURGLARY	LARCENY	AUTO THEFT	ARSON	TOTAL
NELSON CO PD	0	0	0	0	0	0	0	0	0
NEW HAVEN	0	0	0	0	0	0	0	0	0
ALL OTHER AGENCIES	0	0	0	0	0	0	0	0	0
NICHOLAS	0	0	3	5	61	47	10	0	126
STATE POLICE	0	0	2	5	53	24	5	0	89
SHERIFF	0	0	1	0	0	0	0	0	1
CARLISLE	0	0	0	0	8	23	5	0	36
ALL OTHER AGENCIES	0	0	0	0	0	0	0	0	0
OHIO	1	4	2	10	93	144	12	9	275
STATE POLICE	1	4	2	5	31	39	5	7	94
SHERIFF	0	0	0	3	55	81	4	2	145
HARTFORD	0	0	0	2	7	23	3	0	35
BEAVER DAM	0	0	0	0	0	0	0	0	0
CENTERTOWN	0	0	0	0	0	0	0	0	0
FORDSVILLE	0	0	0	0	0	0	0	0	0
ALL OTHER AGENCIES	0	0	0	0	0	1	0	0	1
OLDHAM	0	20	26	30	429	1,222	150	10	1,887
STATE POLICE	0	1	0	1	0	3	0	0	5
SHERIFF	0	0	0	0	0	0	0	0	0
LAGRANGE	0	3	7	5	92	287	29	4	427
PEWEE VALLEY	0	0	0	0	0	0	0	0	0
OLDHAM CO PD	0	16	19	24	337	932	121	6	1,455
ALL OTHER AGENCIES	0	0	0	0	0	0	0	0	0
OWEN	0	1	0	2	59	41	10	5	118
STATE POLICE	0	1	0	2	34	17	4	3	61
SHERIFF	0	0	0	0	18	16	4	1	39
OWENTON	0	0	0	0	7	8	2	1	18
ALL OTHER AGENCIES	0	0	0	0	0	0	0	0	0
OWSLEY	2	0	5	1	23	4	2	3	40
STATE POLICE	2	0	4	1	18	2	2	3	32
SHERIFF	0	0	1	0	5	2	0	0	8
ALL OTHER AGENCIES	0	0	0	0	0	0	0	0	0
PENDLETON	2	3	2	8	60	52	17	1	145
STATE POLICE	2	2	2	7	27	22	4	0	66
SHERIFF	0	0	0	0	11	9	7	0	27
FALMOUTH	0	1	0	1	22	19	6	1	50
BUTLER	0	0	0	0	0	2	0	0	2
ALL OTHER AGENCIES	0	0	0	0	0	0	0	0	0
PERRY	4	9	15	36	233	513	92	13	915
STATE POLICE	3	5	1	10	143	131	51	7	351
SHERIFF	0	1	6	11	37	68	21	4	148
HAZARD	1	3	8	15	53	314	20	2	416
VICCO	0	0	0	0	0	0	0	0	0
ALL OTHER AGENCIES	0	0	0	0	0	0	0	0	0
РІКЕ	4	9	14	46	375	603	109	10	1,170
STATE POLICE	4	9	13	41	357	532	95	10	1,061
SHERIFF	0	0	13	5	15	64	13	0	98
ELKHORN CITY	0	0	0	0	3	6	13	0	10
PIKEVILLE	0	0	0	0	0	1	0	0	10
ALL OTHER AGENCIES	0	0	0	0	0	0	0	0	0

COUNTY CONTRIBUTING AGENCY	MURDER	RAPE	ROBBERY	ASSAULT	BURGLARY	LARCENY	AUTO THEFT	ARSON	TOTAL
POWELL	1	2	1	7	113	217	38	4	383
STATE POLICE	1	2	0	6	66	49	20	4	148
SHERIFF	0	0	0	1	33	110	13	0	157
CLAY CITY	0	0	0	0	0	0	0	0	0
STANTON	0	0	1	0	14	58	5	0	78
ALL OTHER AGENCIES	0	0	0	0	0	0	0	0	0
PULASKI	0	12	22	20	166	590	38	5	853
STATE POLICE	0	4	0	0	20	35	5	2	66
SHERIFF	0	0	0	0	0	0	0	0	0
SCIENCE HILL	0	0	0	0	0	0	0	0	0
SOMERSET	0	7	22	20	136	544	31	3	763
BURNSIDE	0	1	0	0	4	9	1	0	15
EUBANK	0	0	0	0	2	1	0	0	3
FERGUSON	0	0	0	0	2	0	0	0	2
ALL OTHER AGENCIES	0	0	0	0	2	1	1	0	4
ROBERTSON	0	1	0	2	9	6	0	0	18
STATE POLICE	0	1	0	2	9	6	0	0	18
SHERIFF	0	0	0	0	0	0	0	0	0
MT. OLIVET	0	0	0	0	0	0	0	0	0
ALL OTHER AGENCIES	0	0	0	0	0	0	0	0	0
ROCKCASTLE	1	6	7	12	91	103	31	2	253
STATE POLICE	1	6	5	9	50	46	19	2	138
SHERIFF	0	0	0	1	20	26	8	0	55
LIVINGSTON	0	0	0	0	0	0	0	0	0
MT VERNON	0	0	2	1	18	31	4	0	56
ALL OTHER AGENCIES	0	0	0	1	3	0		0	4
ROWAN	0	6	8	26	126	348	35	6	555
STATE POLICE	0	3	5	20	72	110	24	3	224
SHERIFF	0	0	0	0	0	0	0	0	0
MOREHEAD	0	3	2	19	40	171	11	3	249
MOREHEAD STATE UNIV	0	0	1	0	14	67	0	0	82
ALL OTHER AGENCIES	0	0	0	0	0	0	0	0	0
RUSSELL	1	6	1	13	70	101	13	3	208
STATE POLICE	1	6	1	4	37	23	2	1	76
SHERIFF	0	0	0	8	20	56	5	2	91
JAMESTOWN	0	0	0	0	13	21	5	0	39
RUSSELL SPRINGS	0	0	0	1	0	1	0		2
ALL OTHER AGENCIES	0	0	0	0	0	0	0	0	0
SCOTT	0	14	11	29	253	881	75	6	1,269
STATE POLICE	0	1	0	3	5	9	6	1	25
SHERIFF	0	1	1	10	100	126	17	2	257
GEORGETOWN	0	12	10	16	100	743	50	3	981
SADIEVILLE	0	0	0	10	147	2	2	0	5
STAMPING GROUND	0	0	0	0	0	1	0		1
ALL OTHER AGENCIES	0	0	0	0	0	0	0	0	0
SHELBY	0	4	11	7	99	167	41	2	331
STATE POLICE	0	4		3	27	22	41	1	71
SHERIFF		1	4		72	145	30	1	
SHELBYVILLE	0	-		4				-	260
	0	0	0	0	0	0	0	0	0
SIMPSONVILLE	0	0	0	0	0	0	0		0
ALL OTHER AGENCIES	0	0	0	0	0	0	0	0	0

STATE POLICE 1 0 0 2 4 1 0 SHERIFF 0 0 3 2 38 83 18 1 RANKLIN 0 0 0 0 0 0 0 0 0 SPENCER 0 4 0 1 42 38 13 6 STATE POLICE 0 4 0 1 42 38 3 0 TAYLORSVILLE 0 0 0 14 8 3 0 TAYLORSVILLE 0 0 0 3 14 2 0 ALL OTHER AGENCIES 0 0 0 1 6 34 190 490 33 6 9 CAMEBRILSVILLE 0 10 6 30 123 422 21 0 0 ALLOTHER AGENCIES 0 0 0 0 0 0 0	COUNTY CONTRIBUTING AGENCY	MURDER	RAPE	ROBBERY	ASSAULT	BURGLARY	LARCENY	AUTO THEFT	ARSON	TOTAL
SHERIF 0 0 3 2 38 83 18 1 FRANKLIN 0	SIMPSON	1	0	3	2	40	87	19	1	153
FRANKLIN 0<	STATE POLICE	1	0	0	0	2	4	1	0	8
ALL OTHER AGENCIES 0 0 0 0 0 0 0 0 SPENCER 0 4 0 1 42 38 13 6 STATE POLICE 0 4 0 1 22 16 8 6 SHERIFF 0 0 0 0 14 8 3 0 TAYLORSVILE 0	SHERIFF	0	0	3	2	38	83	18	1	145
SPENCER 0 4 0 1 42 38 13 6 STATE POLICE 0 4 0 1 25 16 8 6 STATE POLICE 0 0 0 0 14 8 3 0 ALL OTHER AGENCIES 0 0 0 0 0 0 0 0 ALL OTHER AGENCIES 0 0 0 16 6 8 4 6 STATE FOLICE 0 0 0 16 6 8 4 6 CAMPBELLSVILLE 0 10 6 30 123 422 21 0 0 ALL OTHER AGENCIES 0 0 0 6 4 10 0 2 2 STATE POLICE 0 0 0 17 725 28 3 0 GUTHIRE 0 0 0 0 0 0 0<	FRANKLIN	0	0	0	0	0	0	0	0	0
STATE POLICE 0 4 0 1 25 16 8 6 SHERIF 0 0 0 0 14 8 3 0 ALL OTHER AGENCIES 0	ALL OTHER AGENCIES	0	0	0	0	0	0	0	0	0
SHRIFF 0 0 0 0 0 1 1 8 3 0 TAYLORSVILLE 0	SPENCER	0	4	0	1	42	38	13	6	104
TAYLORSVILLE 0 <t< td=""><td>STATE POLICE</td><td>0</td><td>4</td><td>0</td><td>1</td><td>25</td><td>16</td><td>8</td><td>6</td><td>60</td></t<>	STATE POLICE	0	4	0	1	25	16	8	6	60
ALL OTHER AGENCIES 0 0 0 0 0 0 0 0 0 0 0 0 TAYLOR 2 11 6 34 190 490 33 6 STATE FOLICE 0 0 0 1 6 8 4 6 STATE FOLICE 0 10 6 30 123 422 21 0 0 CAMPBELLSVILLE 0 10 6 30 123 422 21 0 0 ALL OTHER AGENCIES 0	SHERIFF	0	0	0	0	14	8	3	0	25
TAYLOR 2 11 6 34 190 490 33 6 STATE POLICE 0 0 0 1 6 8 4 6 STATE POLICE 0 0 0 1 6 8 4 6 CAMPBELLSVILLE 0 10 6 30 123 422 21 0 ALL OTHER AGENCIES 0	TAYLORSVILLE	0	0	0	0	3	14	2	0	19
STATE POLICE 0 0 1 6 8 4 6 SHERIF 2 1 0 3 61 60 8 0 CAMPBELSVILE 0 10 6 30 123 422 21 0 0 AL OTHER AGENCIES 0	ALL OTHER AGENCIES	0	0	0	0	0	0	0	0	0
SHERIFF 2 1 0 3 61 60 8 0 CAMPBELLSVILLE 0 10 6 30 123 422 21 0 0 ALL OTHER AGENCIES 0<	TAYLOR	2	11	6	34	190	490	33	6	772
CAMPBELLSVILLE 0 10 6 30 123 422 21 0 ALL OTHER AGENCIES 0	STATE POLICE	0	0	0	1	6	8	4	6	25
ALL OTHER AGENCIES 0	SHERIFF	2	1	0	3	61	60	8	0	135
ALL OTHER AGENCIES 0	CAMPBELLSVILLE	0	10	6	30	123	422	21	0	612
TODD 0 0 3 16 44 63 8 2 STATE POLICE 0 0 0 6 4 10 0 2 SHERIFF 0 0 0 0 1 7 25 28 3 0 GUTHRIE 0 0 2 3 15 24 5 0 TRENTON 0	ALL OTHER AGENCIES	0		-					0	0
STATE POLICE 0 0 0 6 4 10 0 2 SHERIFF 0 0 0 1 7 25 28 3 0 ELKTON 0 0 1 7 25 28 3 0 GUTHRIE 0 0 2 3 15 24 5 0 TRENTON 0 0 0 0 0 0 0 0 0 ALL OTHER AGENCIES 0	TODD	0	0			44	63	8	2	136
SHERIFF 0 0 0 1 1 0 0 ELKTON 0 0 1 7 25 28 3 0 GUTHRIE 0 0 2 3 15 24 5 0 TRENTON 0 0 0 0 0 0 0 0 ALL OTHER AGENCIES 0 0 0 0 0 0 0 0 STATE POLICE 0 3 0 4 8 13 2 2 SHERIFF 0 0 1 1 58 24 1 0 CADIZ 0 2 2 12 32 68 3 2 LAND BETWEEN LAKES 0 0 0 0 0 0 0 0 STATE POLICE 0 2 1 15 22 9 8 1 SHERIFF 0 <	STATE POLICE	0								22
ELKTON 0 0 1 7 25 28 3 0 GUTHRIE 0 0 2 3 15 24 5 0 TRENTON 0 0 0 0 0 0 0 0 0 ALL OTHER AGENCIES 0										1
GUTHRIE 0 0 2 3 15 24 5 0 TRENTON 0	ELKTON			_		-	_	-	*	64
TRENTON 0 </td <td>GUTHRIE</td> <td>÷</td> <td>-</td> <td>-</td> <td></td> <td></td> <td></td> <td></td> <td>*</td> <td>49</td>	GUTHRIE	÷	-	-					*	49
ALL OTHER AGENCIES 0		, , , , , , , , , , , , , , , , , , ,								0
TRIGG 0 5 3 17 98 105 6 4 5 STATE POLICE 0 3 0 4 8 13 2 2 SHERIFF 0 0 1 1 58 24 1 0 CADIZ 0 2 2 12 32 68 3 2 LAND BETWEEN LAKES 0 0 0 0 0 0 0 0 ALL OTHER AGENCIES 0 0 0 0 0 0 0 0 TRIMBLE 0 2 1 15 29 28 12 1 STATE POLICE 0 2 1 15 22 9 8 1 SHERIFF 0 0 0 0 0 0 0 0 ALL OTHER AGENCIES 0 0 0 0 0 0 0 0 0		÷	•	-				-	*	0
STATE POLICE 0 3 0 4 8 13 2 2 SHERIFF 0 0 1 1 58 24 1 0 CADIZ 0 2 2 12 32 68 3 2 LAND BETWEEN LAKES 0 </td <td></td> <td>÷</td> <td></td> <td></td> <td>*</td> <td>÷</td> <td><u> </u></td> <td>~</td> <td>*</td> <td>238</td>		÷			*	÷	<u> </u>	~	*	238
SHERIFF 0 0 1 1 58 24 1 0 CADIZ 0 2 2 12 32 68 3 2 LAND BETWEEN LAKES 0								-	-	32
CADIZ 0 2 1 0 <td></td> <td></td> <td></td> <td>_</td> <td></td> <td></td> <td></td> <td></td> <td></td> <td>85</td>				_						85
LAND BETWEEN LAKES 0		~	-	-	-			-	*	121
ALL OTHER AGENCIES 0	-	-								0
TRIMBLE 0 2 1 15 29 28 12 1 STATE POLICE 0 2 1 15 22 9 8 1 SHERIFF 0 0 0 0 7 19 4 0 ALL OTHER AGENCIES 0 0 0 0 0 0 0 0 UNION 0 6 5 20 62 111 16 2 5 STATE POLICE 0 5 5 19 37 40 8 2 5 STATE POLICE 0 5 5 19 37 40 8 2 5 SHERIFF 0 1 0 1 13 43 4 0 MORGANFIELD 0 0 0 0 0 0 0 0 STURGIS 0 0 0 0 0 0 0									*	0
STATE POLICE 0 2 1 15 22 9 8 1 SHERIFF 0 0 0 0 7 19 4 0 ALL OTHER AGENCIES 0				1		~	~		1	88
SHERIFF 0 0 0 0 7 19 4 0 ALL OTHER AGENCIES 0 <td></td> <td></td> <td></td> <td>1</td> <td>_</td> <td></td> <td></td> <td></td> <td>1</td> <td>58</td>				1	_				1	58
ALL OTHER AGENCIES 0		, , , , , , , , , , , , , , , , , , ,		-					0	30
UNION 0 6 5 20 62 11 16 2 STATE POLICE 0 5 5 19 37 40 8 2 SHERIFF 0 1 0 1 13 43 4 0 MORGANFIELD 0 0 0 0 0 0 0 0 STURGIS 0 0 0 0 0 1 0 1 UNIONTOWN 0 0 0 0 0 0 0 0 ALL OTHER AGENCIES 0 0 0 0 0 0 0 0 WARREN 3 44 78 239 734 2,683 193 18 3,9 STATE POLICE 1 7 5 30 93 118 26 6 3 STATE POLICE 1 7 5 30 93 118 26		÷		-				-	*	0
STATE POLICE 0 5 5 19 37 40 8 2 SHERIFF 0 1 0 1 13 43 4 0 MORGANFIELD 0 0 0 0 0 1 0 1 0 0 STURGIS 0 0 0 0 0 3 0 UNIONTOWN 0					\$					222
SHERIFF 0 1 0 1 13 43 4 0 MORGANFIELD 0 0 0 0 0 0 1 0 0 STURGIS 0 0 0 0 0 8 20 3 0 UNIONTOWN 0 0 0 0 4 7 1 0 ALL OTHER AGENCIES 0 <		0		5	10			8	2	116
MORGANFIELD 0 0 0 0 0 0 0 1 0 <th< td=""><td></td><td></td><td></td><td></td><td></td><td></td><td></td><td></td><td></td><td>62</td></th<>										62
STURGIS 0 0 0 0 0 8 20 3 0 UNIONTOWN 0 0 0 0 0 4 7 1 0 ALL OTHER AGENCIES 0			-					-	•	1
UNIONTOWN 0							-			31
ALL OTHER AGENCIES 0										12
WARREN 3 44 78 239 734 2,683 193 18 3,93 STATE POLICE 1 7 5 30 93 118 26 6 5 SHERIFF 0 0 0 1 0 0 0 0 BOWLING GREEN 2 35 73 206 613 2,298 166 3 3,5 SMITHS GROVE 0 0 0 0 0 0 0 0										0
STATE POLICE 1 7 5 30 93 118 26 6 5 SHERIFF 0 0 0 1 0										3,992
SHERIFF 0 0 0 1 0 0 0 0 BOWLING GREEN 2 35 73 206 613 2,298 166 3 3, SMITHS GROVE 0 0 0 0 0 0 0 0		1					,			286
BOWLING GREEN 2 35 73 206 613 2,298 166 3 3,5 SMITHS GROVE 0		0							-	200
SMITHS GROVE 0 <t< td=""><td></td><td>-</td><td></td><td></td><td></td><td>-</td><td>-</td><td></td><td></td><td>3,396</td></t<>		-				-	-			3,396
							-			3,390
WESTERN KY UNIV 0 2 0 2 28 267 1 9		-			2	-	-			309
WESTERN RT UNIV 0 2 0 2 28 207 1 9 3 WOODBURN 0 <td></td> <td></td> <td></td> <td></td> <td></td> <td></td> <td></td> <td></td> <td></td> <td><u> </u></td>										<u> </u>
ALL OTHER AGENCIES 0										0

COUNTY CONTRIBUTING AGENCY	MUDDED	DADE	DODDEDV			LADCENN	AUTO THEFT	ABSON	тотат
WASHINGTON	MURDER 0	RAPE 1	ROBBERY 1	ASSAULT 4	BURGLARY 36	LARCENY 46	1HEF1 6	ARSON 4	TOTAL 98
STATE POLICE	0	1	0	1	14	40	1	4	28
SHERIFF	0	0	0	1	14	22	2	4	41
SPRINGFIELD	0	0	0	2	6	17	3	0	29
ALL OTHER AGENCIES	0	0	0	0	0	0	0	0	29
WAYNE	0	7	2	11	72	141	5	5	243
STATE POLICE	0	7	1	5	11	7	0	5	36
SHERIFF	0	0	0	0	2	/	0	0	30
MONTICELLO	0	0	1	6	59	133	5	0	204
ALL OTHER AGENCIES	0	0	0	0	0	0	0	0	0
WEBSTER	0	2	4	8	24	56	12	4	110
STATE POLICE	0	2	4	3	14	3	3	3	29
SHERIFF	0	0	0	0	4	12	4	0	29
CLAY	0	0	0	0		2		0	20
PROVIDENCE	0	0	3	5	6	39	5	1	59
SEBREE	0	0	0	0	0	0	0	0	0
ALL OTHER AGENCIES	0	0	0	0	0	0	0	0	0
WHITLEY	2	12	10	21	131	381	90	3	650
STATE POLICE	1	7	3	11	48	66	26	1	163
SHERIFF	0	1	0	0	15	27	14	0	57
CORBIN	1	3	7	9	52	228	36	1	337
WILLIAMSBURG	0	1	0	1	16	60	14	1	93
ALL OTHER AGENCIES	0	0	0	0	0	0	0	0	0
WOLFE	2	3	3	6	51	49	18	3	135
STATE POLICE	2	3	3	3	34	32	13	3	93
SHERIFF	0	0	0	3	17	17	5	0	42
CAMPTON	0	0	0	0	0	0	0	0	0
ALL OTHER AGENCIES	0	0	0	0	0	0	0	0	0
WOODFORD	0	1	2	67	52	250	25	3	400
STATE POLICE	0	0	0	1	3	7	3	2	16
SHERIFF	0	0	0	0	0	0	0	0	0
VERSAILLES	0	1	2	56	36	216	21	1	333
WOODFORD CO PD	0	0	0	10	13	27	1	0	51
ALL OTHER AGENCIES	0	0	0	0	0	0	0	0	0
TOTAL	188	1,050	3,340	5,614	26,015	73,075	9,525	1,058	119,865



PROGRAMS OF INTEREST

DOMESTIC VIOLENCE

DOMESTIC VIOLENCE is a problem that has been of major news focus both nationally and in Kentucky. The numbers of reported cases and of victims assisted in protective shelters is proof that this is a serious public safety issue worthy of priority response. Domestic violence includes any of the following crimes when committed by one family member/partner against another: homicide, kidnapping, sex offenses, stalking, assault, and terroristic threatening. The statistics have been compiled for the Fiscal Year of 01 (FY01), which is July 1, 2000 to June 30, 2001.

ADMINISTRATIVE OFFICE OF THE COURTS (AOC)

In FY01, AOC reports that 29,165* **petitions were filed by persons seeking Domestic Violence Protective Orders**. There were 28,114* **disposition case closings**. (AOC does not distinguish between cases dismissed and types of orders issued).

*Both of these figures include estimates from Jefferson County due to "automated system conversion" and data not being readily accessible.

Statistical Source: AOC

I AW INFORMATION NETWORK OF KY (LINK) DOMESTIC VIOLENCE FILE

<u>LAW INFORMATION NETWORK OF KY (I</u>	<u>LINK) DOMESTIC VIOI</u>	<u>LENCE FILE</u>					
<u>(ACTIVE & HIST)</u>	(ACTIVE & HISTORY) FY 01						
	<u>2000</u>	<u>2001</u>					
Emergency Temporary Orders	24,243	25,506					
Emergency Temporary Orders - Caution	4,131	4,273					
Emergency Protective Orders	13,379	13,293					
Emergency Protective Orders - Caution	2,037	1,884					
Domestic Violence Summons	-0-	-0-					
Total	43,790	44,956					

"LINK" Domestic Violence File records (active and history) reflect a 2.7% increase from FY00 to FY01.

Kentucky law mandates Domestic Violence Protective Orders be entered into the LINK Domestic Violence File. LINK provides notice to officers of existence and status of protective orders including "Caution Indicators". The caution indicators are: Weapon Involved, and Believed to be Armed/Dangerous.

Statistical Source: Kentucky State Police

DOMESTIC VIOLENCE

<u>REPORTS TO THE DEPARTMENT FOR COMMUNITY BASED SERVICES</u> (DCBS)

The 1976 Kentucky General Assembly enacted KRS 209, the Adult Protection Act, which mandates reporting any known or suspected cases of adult abuse, neglect or exploitation to the Cabinet for Health and Family Services, Division of Protection and Permanency, Department for Community Based Services (DCBS). DCBS protective and support services are provided to adult victims, upon request. In 1978, the statute was expanded to include the mandatory reporting and delivery of voluntary protective services to victims of spouse abuse. Law enforcement agencies continue to serve as the primary reporting source to DCBS and often work together in responding to violent families.

DCBS Adult and Child Abuse 24-Hour Toll-free Reporting Hotline 1-800-752-6200

Total Kentucky Adult Protection Reports Received by DSS in FY '01 (Adult Abuse, Spouse Abuse, Self Neglect, Caretaker Neglect and Exploitation)	26,916
Total Number of Resulting Allegations	28,230
Domestic Violence Allegations Investigated (Spouse, Ex-Spouse, Paramour)	12,192
Adult Abuse Allegations Investigated	10,468
Caretaker Neglect, Self Neglect and Exploitation Allegations Investigated	5,570
Percent of Total Adult Protection Allegations due to Domestic Violence	45%
Percent Decrease of Domestic Violence Allegations from FY '00	34%

Kentucky has a regionalized network of 15 state-funded spouse abuse centers with shelter capacity for 418 people. Spouse abuse centers also provide crisis line services, advocacy, follow-up counseling, information and referral, community education programs and professional training.

Kentucky Domestic Violence Association:	502/695-2444
# Domestic Violence Related Calls Received FY '01	32,443
# Information and Referral Calls Received FY '01	32,443



Shelter Statistics FY'00 (non-duplicated; refl	lect first time use of services)
Women	2,136*
Men	10*
Children	2,007*
TOTAL SHELTERED	4,153*
TOTAL UNABLE TO SHELTER	(1,176)
TOTAL NON-RESIDENTIAL CLIENTS	20,531**

*These figures are unduplicated for the fiscal year (July 1 - June 30). A woman and her children may come to a domestic violence program facility several times over the course of a year, but these figures only reflect the first time they enter a facility, or receive non-residential services. In addition, outreach services are continually being increased across the state which has increased the availability of services in outlying counties.

**These clients did not receive emergency shelter, but did receive services from the shelter programs. Some of these services include individual and/or group counseling, legal and/or agency and/or hospital advocacy, as well as follow-up assistance.

Statistical Source: Cabinet for Health and Family Services, Division of Protection and Permanency, Department for Community Based Services

2001 HATE BIAS CRIME

DEFINITION:

A criminal offense committed against a person or property which is motivated, in whole or in part, by the offender's bias against a race, religion, disability, ethnicity/ national origin, or sexual orientation. These criminal offenses are also known as "Hate Crimes."

Hate Crime offense information falls into the eight Part I crimes – Murder, Rape, Robbery, Aggravated Assault, Burglary, Larceny-Theft, Motor Vehicle Theft, and Arson – plus Part II crimes of Simple Assault, Intimidation and Vandalism. The most common offense involving hate-bias crimes for 2001 was "Intimidation".

HATE BIAS CRIN	AE OF	FENSES
Offense	No.	% of Total
Murder	0	0%
Rape	0	0%
Robbery	1	1.1%
Aggravated Assault	8	9.0%
Burglary	2	2.2%
Larceny-Theft	0	0%
Motor Vehicle Theft	0	0%
Arson	1	1.1%
Simple Assault	11	12.4%
Intimidation	42	47.2%
Destruction/Damage		
Vandalism	24	27.0%
TOTAL	89	100%

In 2001, the most commonly reported bias motivation was racial. The second largest percentage was ethnicity national origin, followed by sexual orientation and religious tying for third place.

HATE B	IAS	CRIME MOT	IVA	ΓΙΟΝ
Bias Gr	oup		Inci-	% of
Nature	%	Bias Type	dents	Total
Racial 61.8	%	Anti-White	7	7.9%
		Anti-Black	44	49.4%
		Anti-American Indi	an/	
		Alaskan Native	0	0%
		Anti-Asian/Pacific		
		Islander	3	3.4%
		Anti-Multi-Racial		
		Group	1	1.1%
Sexual 11.2	2%	Anti-Male		
Orientation		Homosexual	8	9.0%
		Anti-Female		
		Homosexual	1	1.1%
		Anti-Homosexual		
		Male & Female	1	1.1%
		Anti-Heterosexual	0	0%
		Anti-Bisexual	0	0%
Ethnicity 15.	7%	Anti-Arab	0	0%
National		Anti-Hispanic	1	1.1%
Origin		Anti-Other Ethnic/		
0		National Origin	13	14.6%
Religious 11.	2%	Anti-Jewish	1	1.1%
Tenglous III	_ /0	Anti-Catholic	0	0%
		Anti-Protestant	1	1.1%
		Anti-Islamic	-	
		(Moslem)	7	7.9%
		Anti-Other Religion	1 1	1.1%
Disability (Anti-Physical		
		Disability	0	0%
		Anti-Mental	0	070
		Disability	0	0%
		······	-	270

2001 HATE BIAS CRIMES

Victim types, in the hate crime data collection program are listed as: individual, business, financial institution, government, religious organization, society/public, other and unknown. Of these victim types, "individuals" were reported to be the main hate crime target.


HATE BIAS CRIMES BY VICTIM TYPES							
Victim Type	No.	% of total					
Individual	74	83.2%					
Business	5	5.6%					
Financial Institution	0	0%					
Government	2	2.2%					
Religious Organization	3	3.4%					
Society/Public	3	3.4%					
Other	2	2.2%					
Unknown	0	0%					
TOTAL	89	100%					

The most common race of suspected offender of hate crimes was white.

HATE BIAS CRI BY R		FENDERS					
Suspected Offenders'							
Race	No.	% of Total					
White	50	56.2%					
Black	8	9.0%					
American Indian/							
Alaskan Native	0	0%					
Asian/Pacific Islander	0	0%					
Multi-Racial Group	3	3.4%					
Unknown	28	31.4%					
TOTAL	89	100%					

The most frequently reported location of bias crimes in 2001 was residence/homes. The second most common location was highway/ road/alley/street.

HATE BIAS CRIME LOCATIONS							
Locations I	ncidents	%					
Air/Bus/Train Terminal	0	0%					
Bank/Savings and Loan	0	0%					
Bar/Nightclub	0	0%					
Church/Synagogue/Temple	4	4.5%					
Commercial/Office Building	g 0	0%					
Construction Site	0	0%					
Convenience Store	3	3.4%					
Department/Discount Store	1	1.1%					
Drug Store/Dr. Office/Hospi	ital 3	3.4%					
Field/Woods	0	0%					
Government/Public Building	g 2	2.2%					
Grocery/Supermarket	2	2.2%					
Highway/Road/Alley/Street	13	14.6%					
Hotel/Motel/Etc.	0	0%					
Jail/Prison	0	0%					
Lake/Waterway	0	0%					
Liquor Store	1	1.1%					
Parking Lot/Garages	4	4.5%					
Rental Storage Facility	1	1.1%					
Residence/Home	36	40.5%					
Restaurant	2	2.2%					
School/College	12	13.5%					
Service/Gas Station	0	0%					
Specialty Store (TV, Fur., E	tc.) 1	1.1%					
Other Unknown	4	4.5%					



DRIVING UNDER THE INFLUENCE CONVICTIONS

DUI CONVICTIONS BY COUNTY

*Please use caution in attempting to compare number of DUI arrests with number of DUI convictions due to the fact that the actual arrest and court conviction could appear in different years. Figures are compiled according to the date of the violation and the date the conviction was entered into the automated data system.

COUNTY		4000	1000		
COUNTI	1997	1998	1999	2000	2001
ADAIR	157	160	137	175	180
ALLEN	100	119	102	108	113
ANDERSON	137	172	249	163	187
BALLARD	122	98	103	95	130
BARREN	286	276	272	267	314
BATH	69	62	100	57	101
BELL	444	337	384	376	388
BOONE	641	687	620	743	651
BOURBON	161	154	185	235	190
BOYD	264	361	399	332	314
BOYLE	164	138	162	130	161
BRACKEN	47	53	49	31	43
BREATHITT	129	122	129	113	122
BRECKINRIDGE	88	111	96	92	104
BULLITT	475	431	508	633	437
BUTLER	113	134	137	126	64
CALDWELL	80	78	107	84	111
CALLOWAY	296	267	174	211	213
CAMPBELL	845	1,030	938	926	699
CARLISLE	31	44	35	26	33
CARROLL	199	172	156	233	141
CARTER	167	187	161	274	345
CASEY	190	188	156	124	106
CHRISTIAN	753	957	888	774	805
CLARK	367	354	378	403	333
CLAY	187	253	303	304	219
CLINTON	81	134	150	100	82
CRITTENDEN	43	54	76	95	100
CUMBERLAND	58	77	111	75	80
DAVIESS	608	700	715	659	877
EDMONSON	53	39	31	41	27
ELLIOTT	44	49	25	56	41
ESTILL	130	120	143	109	133
FAYETTE	2,443	2,420	2,201	1,916	2,181
FLEMING	63	48	70	99	107
FLOYD	320	445	397	448	416
FRANKLIN	431	455	361	497	469
FULTON	115	123	126	143	122
GALLATIN	66	87	114	117	131
GARRARD	78	92	190	158	133

*Statistical Source: KY Transportation Cabinet, Division Of Driver Licensing

DUI CONVICTIONS BY COUNTY

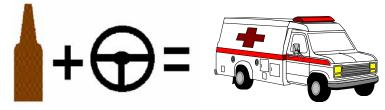
COUNTY	1997	1998	1999	2000	2001
GRANT	249	218	235	195	15
GRAVES	255	268	310	324	40
GRAYSON	152	228	160	150	12
GREEN	37	50	42	46	5
GREENUP	291	309	352	384	42
HANCOCK	51	76	59	61	3
HARDIN	615	663	785	769	57
HARLAN	484	436	506	351	42
HARRISON	164	132	105	122	11
HART	109	113	111	138	8
HENDERSON	412	391	477	493	54
HENRY	193	166	124	124	13
HICKMAN	29	46	34	30	2
HOPKINS	416	364	432	386	48
JACKSON	123	97	110	107	8
JEFFERSON	3,947	3,800	3,678	4,019	3,20
JESSAMINE	223	237	358	476	50
JOHNSON	177	152	196	218	26
KENTON	1,000	1,066	1,277	1,284	1,22
KNOTT	162	138	136	82	13
KNOX	342	327	356	219	19
LARUE	72	67	79	81	6
LAUREL	501	714	737	741	65
LAWRENCE	131	138	124	165	19
LEE	72	44	56	61	5
LESLIE	112	64	133	119	12
LETCHER	152	165	152	122	10
LEWIS	112	138	113	106	11
LINCOLN	118	105	110	111	12
LIVINGSTON	128	94	81	84	7
LOGAN	173	200	221	230	21
LYON	77	73	59	88	9
MCCRACKEN	703	751	636	617	59
MCCREARY	91	138	205	201	10
MCLEAN	56	49	49	41	6
MADISON	859	889	769	730	75
MAGOFFIN	113	100	165	147	13
MARION	163	149	226	212	17
MARSHALL	168	250	231	209	20
MARTIN	102	85	127	183	14
MASON	164	147	143	171	17
MEADE	301	302	232	215	18
MENIFEE	23	25	64	36	3
MERCER	156	171	116	87	13

*Statistical Source: KY Transportation Cabinet, Division Of Driver Licensing

DUI CONVICTIONS BY COUNTY

COUNTY	1997 1998 1999		1999	2000	2001		
METCALEE	77	61	64	74	48		
METCALFE	61	49	88	62	58		
MONROE MONTGOMERY	159	49	198	169	133		
MORGAN	107	101	99	77	95		
MUHLENBERG	201	101	209	194	217		
NELSON	243	269	249	284	346		
NICHOLAS	45	71	58	78	51		
OHIO	166	117	130	138	139		
OLDHAM	161	177	186	130	193		
OWEN	43	57	55	39	33		
OWSLEY	43	37	32	81	80		
PENDLETON	79	104	57	83	97		
PERRY	413	325	376	309	374		
РІКЕ	656	484	452	436	642		
POWELL	110	125	162	136	141		
PULASKI	390	400	451	440	321		
ROBERTSON	13	9	9	3	12		
ROCKCASTLE	261	220	220	247	261		
ROWAN	290	283	258	282	313		
RUSSELL	177	167	132	139	138		
SCOTT	242	239	265	231	274		
SHELBY	349	292	409	421	296		
SIMPSON	153	210	191	180	186		
SPENCER	59	58	78	86	91		
TAYLOR	214	212	181	187	159		
TODD	104	95	77	79	87		
TRIGG	100	130	104	99	156		
TRIMBLE	34	66	50	25	29		
UNION	166	153	160	219	191		
WARREN	1,251	1,235	1,058	1,095	945		
WASHINGTON	50	53	65	63	71		
WAYNE	81	94	121	107	122		
WEBSTER	38	66	62	130	81		
WHITLEY	211	262	376	348	208		
WOLFE	82	76	82	100	91		
WOODFORD	200	250	272	298	242		
MILITARY BASES	54	8	3	3	142		
TOTALS	32,106	32,837	33,348	33,397	32,159		

*Statistical Source: KY Transportation Cabinet, Division Of Driver Licensing





STATE ARREST DATA

2001 ARREST DATA

In viewing the 2001 Arrest Data, you should be aware of the processes involved in deriving these figures:

Due to ongoing computer-related problems, the Kentucky State Police have, for the last five (5) years, relied on the Administrative Office of the Courts (AOC) to supply court data for purposes of compiling our arrest section of the Crime in Kentucky Report. The AOC data reflects all criminal charges against individuals appearing before the Kentucky Court System. Because our publication reflects "counts of persons arrested" as opposed to "varying charges against an individual," several conversion factors are necessary in order to reach this "end product." Each case was reviewed to eliminate the possibility of duplicates being recorded and the "Hierarchy Rule" was applied in any multiple-offense situation. This requires determining which charge ranked the most serious and classifying that crime as either Part I or Part II (violent or non-violent). The only exceptions to this rule are Arson, Driving Under the Influence, and Narcotic Drug Laws. If any of these criminal violations were recorded, they were counted (even in the case of multiple charges). This methodology applies only to crime reporting and in no way affects the way the individual is prosecuted in the Courts.

The above mentioned changes are in accordance with the Uniform Crime Reporting (UCR) guidelines as set forth by the Federal Bureau of Investigation. You will, however, notice a fluctuation in some of the categories simply because of possible duplication of records, or incomplete agency information. For this reason, **comparisons of 1997 thru 2001 arrest data are not advised.** This process will be discontinued with the 2002 publication.

If you have specific data questions, please feel free to contact our Statistics Unit at 502/226-2169.

STATE ARREST DATA (Figures Calculated from Data Provided by Administrative Office of the Courts)

PART I CRIME ARRESTS	2000 ARRESTS	% OF TOTAL	2001 ARRESTS	% OF TOTAL
MURDER	254	0.1%	325	0.1%
FORCIBLE RAPE	433	0.2%	473	0.2%
ROBBERY	1,327	0.5%	1,569	0.5%
AGGRAVATED ASSAULT	4,672	1.7%	4,772	1.7%
BURGLARY	4,597	1.6%	5,574	1.9%
LARCENY-THEFT (EXCEPT AUTO)	15,396	5.5%	16,867	5.8%
AUTO THEFT	1,559	0.6%	1,915	.7%
ARSON	295	0.1%	386	.1%
TOTAL PART I CRIME ARRESTS	28,533	10.2%	31,881	11.1%

PART II CRIME ARRESTS	2000 ARRESTS	% OF TOTAL	2001 ARRESTS	% OF TOTAL
MANSLAUGHTER BY NEGLIGENCE	38	0.0%	54	0.0%
OTHER ASSAULTS	32,014	11.4%	32,382	11.2%
FORGERY & COUNTERFEITING	5,119	1.8%	5,754	2.0%
FRAUD	37,704	13.4%	38,593	13.4%
EMBEZZLEMENT	1,292	0.5%	1,390	.5%
STOLEN PROPERTY;		1.404	1.050	1 70/
BUYING, RECEIVING, POSSESSION	3,959	1.4%	4,850	1.7%
VANDALISM	4,162	1.5%	4,694	1.6%
WEAPONS: CARRYING, POSSESSION, ETC.	2,550	0.9%	2,760	1.0%
PROSTITUTION & COMMERCIALIZED VICE	998	0.4%	845	.3%
SEX OFFENSES	2,171	0.8%	2,465	.9%
NARCOTIC DRUG LAWS	34,082	12.1%	36,502	12.7%
GAMBLING	91	0.0%	97	0.0%
OFFENSES AGAINST FAMILY	9,172	3.3%	9,909	3.4%
DRIVING UNDER INFLUENCE	45,221	16.1%	40,710	14.1%
LIQUOR LAWS	4,170	1.5%	4,713	1.6%
DRUNKENNESS	33,818	12.0%	34,074	11.8%
DISORDERLY CONDUCT	13,788	4.9%	13,613	4.7%
ALL OTHER OFFENSES (EXCEPT TRAFFIC)	21,696	7.7%	22,469	7.8%
CURFEW & LOITERING LAWS	138	0.0%	106	0.0%
RUNAWAYS	480	0.2%	509	.2%
TOTAL PART II CRIME ARRESTS	252,663	89.8%	256,489	88.9%
TOTAL CRIME ARRESTSS	281,196	100.0%	288,370	100.00%

PART I CRIME ARRESTS	10 AND UNDER	11-12	13-14	15	16	17	UNK	TOTAL JUVENILE
MURDER	0	2	2	3	4	10	0	
FORCIBLE RAPE	2	10	13	6	8	7	0	46
ROBBERY	4	10	27	37	46	57	0	181
AGGRAVATED ASSAULT	15	41	109	73	91	104	0	433
BURGLARY	35	121	303	183	225	241	3	1,111
LARCENY-THEFT (EXCEPT AUTO)	47	152	465	345	413	444	2	
AUTO THEFT	0	10	103	95	89	79	0	
ARSON	19	23	42	21	13	23	0	
TOTAL PART I CRIME ARRESTS	121	369	1,064	763	889	965	6	4,177
	10 AND							TOTAL
PART II CRIME ARRESTS	UNDER	11-12	13-14	15	16	17	UNK	JUVENILE
MANSLAUGHTER BY NEGLIGENCE	0	0	0	1	0	2	0	3
OTHER ASSAULTS	123	321	840	648	664	559	5	3,160
FORGERY & COUNTERFEITING	0	1	9	19	20	55	0	104
FRAUD	2	4	19	16	15	49	1	106
EMBEZZLEMENT	0	0	1	2	4	1	0	8
STOLEN PROPERTY; BUYING, RECEIVING,		20	100	104	120	175		518
POSSESSION	4	20	126	104	129	135	0	518
VANDALISM	49	105	204	111	141	162	3	775
WEAPONS: CARRYING, POSSESSION, ETC.	0	3	13	18	20	24	1	79
PROSTITUTION & COMMERCIALIZED VICE	0	0	0	1	0	2	0	3
SEX OFFENSES (EXCEPT FORCIBLE RAPE & PROSTITUTION)	18	49	106	80	54	34	1	342
NARCOTIC DRUG LAWS	4	30	224	272	359	560	2	1,451
GAMBLING	0	0	0	0	0	0	0	0
OFFENSES AGAINST FAMILY	0	3	9	10	10	18	7	57
DRIVING UNDER INFLUENCE	1	1	12	19	193	566	0	792
LIQUOR LAWS	0	1	26	26	63	135	0	251
DRUNKENNESS	2	1	48	91	123	228	7	500
DISORDERLY CONDUCT	30	98	333	232	231	211	3	1,138
ALL OTHER OFFENSES (EXC. TRAFFIC)	45	101	398	303	330	326	24	1,527
CURFEW & LOITERING LAWS	0	0	3	1	0	1	0	5
RUNAWAYS	1	14	123	127	120	99	1	485
TOTAL PART II CRIME ARRESTS	279	752	2,494	2,081	2,476	3,167	55	11,304
TOTAL CRIME ARRESTS	400	1,121	3,558	2,844	3,365	4,132	61	15,481

2001 TOTAL ARRESTS BY AGE - ADULT (Figures Calculated from Data Provided by Administrative Office of the Courts)

PART I CRIME ARRESTS	18	19	20	21	22	23	24	25-29	30-34
MURDER	11	14	18	14	20	9	15	49	38
FORCIBLE RAPE	17	17	20	18	13	8	19	45	70
ROBBERY	121	112	88	97	91	78	52	211	176
AGGRAVATED ASSAULT	181	198	217	213	217	172	177	699	600
BURGLARY	421	425	379	319	235	204	144	649	518
LARCENY-THEFT (EXCEPT AUTO)	1,247	987	889	856	707	564	519	2,107	1,760
AUTO THEFT	157	101	119	82	62	64	62	233	201
ARSON	17	23	10	15	8	11	8	42	21
TOTAL PART I CRIME ARRESTS	2,172	1,877	1,740	1,614	1,353	1,110	996	4,035	3,384
	10	10	20	21	22	22	24	25-29	30-34
PART II CRIME ARRESTS	18	19 6	20	21 5	22	23	24	43-49	6
MANSLAUGHTER BY NEGLIGENCE						1,042	988	4,420	4,199
OTHER ASSAULTS	1,078	1,084 347	1,123	1,192	1,100 298	272	242	958	882
FORGERY & COUNTERFEITING	225				1,404	1,372	1,423	6,134	5,606
FRAUD	464	1,000	1,318	1,456	55	38	41	212	202
EMBEZZLEMENT	20	38	30	43	33	30	41	212	202
STOLEN PROPERTY; BUYING, RECEIVING, POSSESSION	441	413	370	276	246	175	148	686	449
VANDALISM	312	284	216	217	204	184	154	575	442
WEAPONS: CARRYING, POSSESSION, ETC.	163	196	145	148	141	114	89	421	329
PROSTITUTION & COMMERCIALIZED VICE	6	8	8	26	25	26	14	96	139
SEX OFFENSES (EXCEPT FORCIBLE RAPE &		-		271	7252				
PROSTITUTION)	90	84	51	86	71	64	62	272	285
NARCOTIC DRUG LAWS	2,268	2,353	2,230	2,102	1,745	1,566	1,350	5,219	4,278
GAMBLING	1	1	1	4	3	0	0	11	7
OFFENSES AGAINST FAMILY	267	220	264	370	304	312	328	1,713	1,825
DRIVING UNDER INFLUENCE	1,381	1,622	1,812	1,857	1,707	1,658	1,439	5,945	5,294
LIQUOR LAWS	978	1,059	925	120	78	83	43	202	187
DRUNKENNESS	1,342	1,395	1,373	1,555	1,407	1,187	1,060	4,178	4,055
DISORDERLY CONDUCT	614	566	570	705	539	488	402	1,733	1,563
ALL OTHER OFFENSES (EXCEPT TRAFFIC)	919	951	978	978	837	729	690	3,035	2,980
CURFEW & LOITERING LAWS	0	2	0	1	2	1	0	2	15
RUNAWAYS	2	0	0	1	0	0	0	0	0
TOTAL PART II CRIME ARRESTS	10,582	11,629	11,792	11,438	10,168	9,314	8,474	35,816	32,743
		10 10 1	10 500	10.000	11 501	10.101	0.170	20.051	26 127
TOTAL CRIME ARRESTS	12,754	13,506	13,532	13,052	11,521	10,424	9,470	39,851	36,127

2001 TOTAL ARRESTS BY AGE - ADULT (Figures Calculated from Data Provided by Administrative Office of the Courts)

PART I CRIME ARRESTS	35-39	40-44	45-49	50-54	55-59	60-64	65 & OVER	UNK	TOTAL ADULT
MURDER	37	33	13	13	7	1	3	9	304
FORCIBLE RAPE	66	47	21	14	11	4	2	35	427
ROBBERY	147	105	50	14	7	3	2	34	1,388
AGGRAVATED ASSAULT	572	424	222	123	66	33	35	190	4,339
BURGLARY	433	302	143	45	14	14	13	205	4,463
LARCENY-THEFT (EXCEPT AUTO)	1,737	1,274	767	409	205	108	108	755	14,999
AUTO THEFT	148	118	48	19	18	3	7	97	1,539
ARSON	24	23	13	7	4	2	2	15	245
TOTAL PART I CRIME ARRESTS	3,164	2,326	1,277	644	332	168	172	1,340	27,704

PART II CRIME ARRESTS	35-39	40-44	45-49	50-54	55-59	60-64	65 & OVER	UNK	TOTAL ADULT
MANSLAUGHTER BY NEGLIGENCE	6	1	3	1	0	0	0	4	51
OTHER ASSAULTS	4,182	3,067	1,679	918	485	274	295	2,096	29,222
FORGERY & COUNTERFEITING	675	429	219	134	38	22	11	234	5,650
FRAUD	4,711	3,342	1,955	920	506	259	307	6,310	38,487
EMBEZZLEMENT	211	117	82	49	19	11	15	187	1,382
STOLEN PROPERTY; BUYING, RECEIVING, POSSESSION	413	242	164	67	34	13	13	182	4,332
VANDALISM	360	273	185	79	45	19	13	357	3,919
WEAPONS: CARRYING, POSSESSION, ETC.	296	264	144	107	46	13	25	40	2,681
PROSTITUTION & COMMERCIALIZED VICE	184	131	78	39	21	9	16	16	842
SEX OFFENSES (EXCEPT FORCIBLE RAPE & PROSTITUTION)	257	235	152	107	65	35	61	146	2,123
NARCOTIC DRUG LAWS	4,374	3,401	1,942	837	297	140	107	842	35,051
GAMBLING	4	15	19	10	6	4	6	5	97
OFFENSES AGAINST FAMILY	1,734	1,120	534	184	82	32	27	536	9,852
DRIVING UNDER INFLUENCE	5,706	4,811	3,042	1,731	866	420	398	229	39,918
LIQUOR LAWS	148	150	99	75	40	34	39	202	4,462
DRUNKENNESS	4,728	4,548	2,889	1,696		394	332	545	33,574
DISORDERLY CONDUCT	1,485	1,260	736	400	226	127	111	950	12,475
ALL OTHER OFFENSES (EXCEPT TRAFFIC)	2,746	2,154	1,234	665	373	165	202	1,306	20,942
CURFEW & LOITERING LAWS	21	19	20	6	5	0	2	5	101
RUNAWAYS	0	1	0	0	0	0	0	20	24
TOTAL PART II CRIME ARRESTS	32,241	25,580	15,176	8,025	4,044	1,971	1,980	14,212	245,185
TOTAL CRIME ARRESTS	35,405	27,906	16,453	8,669	4,376	2,139	2,152	15,552	272,889

2001 TOTAL ARRESTS BY SEX (Figures Calculated from Data Provided by Administrative Office of the Courts)

		I	PERSONS ARRE	STED	A Martin	
PART I CRIME ARRESTS	MALE	%	FEMALE	%	UNK	%
MURDER	261	80.3%	29	8.9%	35	10.8%
FORCIBLE RAPE	385	81.4%	10	2.1%	78	16.5%
ROBBERY	1,284	81.8%	183	11.7%	102	6.5%
AGGRAVATED ASSAULT	3,542	74.2%	960	20.1%	270	5.7%
BURGLARY	4,580	82.2%	647	11.6%	347	6.2%
LARCENY-THEFT (EXCEPT AUTO)	9,749	57.8%	6,466	38.3%	652	3.9%
AUTO THEFT	1,452	75.8%	335	17.5%	128	6.7%
ARSON	296	76.7%	53	13.7%	37	9.6%
TOTAL PART I CRIME ARRESTS	21,549	67.6%	8,683	27.2%	1,649	5.2%
PART II CRIME ARRESTS	MALE	%	FEMALE	%	UNK	%
MANSLAUGHTER BY NEGLIGENCE	35	64.8%	8	14.8%	11	20.4%
OTHER ASSAULTS	22,859	70.6%	7,846	24.2%	1,677	5.2%
FORGERY/COUNTERFEITING	3,261	56.7%	2,094	36.4%	399	6.9%
FRAUD	15,491	40.1%	16,531	42.8%	6,571	17.1
EMBEZZLEMENT	809	58.2%	394	28.3%	187	13.5%
STOLEN PROPERTY; BUYING, RECEIVING,						

22,859	70.6%	7,846	24.2%	1,077	5.2%
3,261	56.7%	2,094	36.4%	399	6.9%
15,491	40.1%	16,531	42.8%	6,571	17.1
809	58.2%	394	28.3%	187	13.5%
3,775	77.8%	740	15.3%	335	6.9%
3,504	74.6	906	19.3%	284	6.1%
2,495	90.4%	188	6.8%	77	2.8%
291	34.4%	549	65.0%	5	.6%
2,144	87.0%	112	4.5%	209	8.5%
27,937	76.5%	7,059	19.3%	1,506	4.1%
74	76.3%	16	16.5%	7	7.2%
7,378	74.5%	1,672	16.9%	859	8.7%
33,751	82.9%	6,571	16.1%	388	1.0
3,426	72.7%	1,185	25.1%	102	2.2%
28,300	83.0%	5,199	15.3%	575	1.7%
9,076	66.7%	3,921	28.8%	616	4.5%
16,235	72.3%	4,825	21.4%	1,409	6.3%
24	22.6%	80	75.5%	2	1.9%
197	38.7%	279	54.8%	33	6.5%
181,062	70.6%	60,175	23.5%	15,252	5.9%
202,611	70.2%	68,858	23.9%	16,901	5.9%
	3,261 15,491 809 3,775 3,504 2,495 291 2,144 27,937 74 7,378 33,751 3,426 28,300 9,076 16,235 24 197 181,062	3,261 56.7% 15,491 40.1% 809 58.2% 3,775 77.8% 3,504 74.6 2,495 90.4% 2,144 87.0% 27,937 76.5% 74 76.3% 7,378 74.5% 33,751 82.9% 3,426 72.7% 28,300 83.0% 9,076 66.7% 16,235 72.3% 24 22.6% 197 38.7% 181,062 70.6%	3,261 56.7% 2,094 15,491 40.1% 16,531 809 58.2% 394 3,775 77.8% 740 3,504 74.6 906 2,495 90.4% 188 291 34.4% 549 2,144 87.0% 112 27,937 76.5% 7,059 74 76.3% 166 7,378 74.5% 1,672 33,751 82.9% 6,571 3,426 72.7% 1,185 28,300 83.0% 5,199 9,076 66.7% 3,921 16,235 72.3% 4,825 24 22.6% 80 197 38.7% 279 181,062 70.6% 60,175	3,261 56.7% 2,094 36.4% 15,491 40.1% 16,531 42.8% 809 58.2% 394 28.3% 3,775 77.8% 740 15.3% 3,504 74.6 906 19.3% 2,495 90.4% 188 6.8% 291 34.4% 549 65.0% 2,144 87.0% 112 4.5% 27,937 76.5% 7,059 19.3% 74 76.3% 16 16.5% 7,378 74.5% 1,672 16.9% 33,751 82.9% 6,571 16.1% 3,426 72.7% 1,185 25.1% 28,300 83.0% 5,199 15.3% 9,076 66.7% 3,921 28.8% 16,235 72.3% 4,825 21.4% 24 22.6% 80 75.5% 197 38.7% 279 54.8% 181,062 70.6% 60,175	3,261 56.7% 2,094 36.4% 399 15,491 40.1% 16,531 42.8% 6,571 809 58.2% 394 28.3% 187 3,775 77.8% 740 15.3% 335 3,504 74.6 906 19.3% 284 2,495 90.4% 188 6.8% 77 291 34.4% 549 65.0% 5 2,144 87.0% 112 4.5% 209 27,937 76.5% 7,059 19.3% 1,506 74 76.3% 16 16.5% 7 7,378 74.5% 1,672 16.9% 859 33,751 82.9% 6,571 16.1% 388 3,426 72.7% 1,185 25.1% 102 28,300 83.0% 5,199 15.3% 575 9,076 66.7% 3,921 28.8% 616 16,235 72.3% 4,825

*Percentages shown in Total categories are <u>not</u> intended to reflect column totals. Percentages reflect the sex of the individual arrested for each offense type.

2001 TOTAL ARRESTS BY RACE (Figures Calculated from Data Provided by Administrative Office of the Courts)

.PART I CRIME ARRESTS	WHITE	BLACK	AMERICAN INDIAN OR ALASKAN NATIVE	ASIAN OR PACIFIC ISLANDER	UNKNOWN
MURDER	176	91	0	0	58
FORCIBLE RAPE	240	111	2	0	120
ROBBERY	722	657	2	0	188
AGGRAVATED ASSAULT	3,008	1,151	12	2	599
BURGLARY	3,875	1,030	8	2	659
LARCENY-THEFT (EXCEPT AUTO)	11,669	3,357	67	10	1,764
AUTO THEFT	1,288	365	4	3	255
ARSON	270	58	0	1	57
TOTAL PART I CRIME ARRESTS	21,248	6,820	95	18	3,700

PART II CRIME ARRESTS	WHITE	BLACK	AMERICAN INDIAN OR ALASKAN NATIVE	ASIAN OR PACIFIC ISLANDER	UNKNOWN
MANSLAUGHTER BY NEGLIGENCE	35	3	0	0	16
OTHER ASSAULTS	22,877	5,540	78	18	3,869
FORGERY & COUNTERFEITING	3,914	940	14	2	884
FRAUD	23,216	3,747	44	9	11,577
EMBEZZLEMENT	833	227	3	0	327
STOLEN PROPERTY: BUYING, RECEIVING, POSSESSION	3,190	1,018	9	-1	632
VANDALISM	3,347	732	12	1	602
WEAPONS: CARRYING, POSSESSION, ETC.	1,815	692	4	1	248
PROSTITUTION & COMMERCIAL VICE	532	253	42	0	18
SEX OFFENSES	1,758	344	3	1	359
NARCOTIC DRUG LAWS	25,057	7,543	52	10	3,840
GAMBLING	65	15	0	0	17
OFFENSES AGAINST FAMILY	6,912	1,220	20	5	1,752
DRIVING UNDER INFLUENCE	34,204	2,888	115	14	3,489
LIQUOR LAWS	3,994	236	13	2	468
DRUNKENNESS	27,810	3,220	57	20	2,967
DISORDERLY CONDUCT	9,513	2,675	40	7	1,378
ALL OTHER OFFENSES (EXCEPT TRAFFIC)	14,831	4,706	41	9	2,882
CURFEW & LOITERING LAWS	63	33	0	0	10
RUNAWAYS	355	100	1	2	51
TOTAL PART II CRIME ARRESTS	184,321	36,132	548	102	35,386
TOTAL CRIME ARRESTS	205,569	42,952	643	120	39,086

		AD	AIR		ALLEN				ANDERSON			
PART I CRIMES	ADULT	JUV	UNK	TOTAL	ADULT	JUV	UNK	TOTAL	ADULT	JUV	UNK	TOTAL
MURDER	6	0	0	6	1	0	0	101111	1	0	0	1
FORCIBLE RAPE	1	0	0	1	0	0	0	0	i	0	0	1
ROBBERY	0	0	0	0	1	0	0	1	0	0	1	1
AGGRAVATED	U	0	V	U	1	v		-	- V	5		
ASSAULT	21	6	2	29	30	0	3	33	12	1	2	15
BURGLARY	21	6	0	33	20	2	0	22	15	11	0	26
LARCENY-THEFT	64	8	4	76	20	9	1	37	18	6	1	25
			4		11	0	0	11	5	1	0	6
AUTO THEFT	13	3		16		0	0	11	1	4	0	5
ARSON	0	0	0	0	1	U	0	1	1	4	0	5
TOTAL FOR	122			101	01	11		106	53	23	4	80
PART I CRIMES	132	23	6	161	91	11	4	100	55	23	4	00
PART II CRIMES		-	T. L.	Section State			1-11			and the second	1000	57298-81
MANSLAUGHTER BY		Т	1	1	T		1	1				
NEGLIGENCE	0	0	0	0	0	0	0	0	0	0	0	0
OTHER ASSAULTS	105	24	8	137	84	16	5	105	117	26	3	146
FORGERY &	105			107								
COUNTERFEITING	35	0	1	36	11	0	0	11	17	3	1	21
FRAUD	198	1	56	255	172	0	63	235	277	0	19	296
EMBEZZLEMENT	6	0	2	8	4	0	0	4	4	0	0	4
STOLEN PROPERTY:	U	0	4	0	4	U	0	4		5		
BUYING, RECEIVING,												
POSSESSION	26	2	1	20	16	0	1	17	3	3	0	6
	26	2	1	29 37	16	2	0	20	10	3	1	14
VANDALISM	21	8	2	5/	18	2	0	20	10	3	1	14
WEAPONS: CARRYING,		0	0		15	0	0	15	9	0	0	9
POSSESSION, ETC.	5	0	0	5	13	0	U	13	9	U	0	,
PROSTITUTION &								12.00				-1.1.2.20
COMMERCIALIZED	0	0	o	0	2	0	0	2	0	0	0	0
VICE	0	0	0	0	2	0	U	2	0	U	0	U
SEX OFFENSES												
(EXCEPT RAPE &					10	0		19	19	0	1	20
PROSTITUTION)	7	1	0	8	19	0	0	19	19	0		20
NARCOTIC DRUG				101	0.7			02	117	7	6	127
LAWS	153	4	4	161	87	5	0	92	114	0	6	0
GAMBLING	0	0	0	0	0	0	0	0	0	0	0	0
OFFENSES AGAINST	1.1.1							10	17		0	67
FAMILY	59	0	2	61	40	0	2	42	67	0	0	07
DRIVING UNDER THE								100	0.01	-		223
INFLUENCE	189	2	0	191	154	5	1	160	221	2	0	
LIQUOR LAWS	8	4	0	12	14	1	0	15	17	4	1	22
DRUNKENNESS	146	4	3	153	87	3	2	92	147	7	4	158
DISORDERLY		100			172							10
CONDUCT	53	9	6	68	16	1	0	17	31	9	0	40
ALL OTHER OFFENSES										_		
(EXCEPT TRAFFIC)	77	10	5	92	62	1	4	67	66	7	1	74
CURFEW & LOITERING						-						
LAW VIOLATIONS	0	0	0	0	0	0	0	0		0	0	0
RUNAWAYS	0	3	0	3	0	0	0	0	0	0	0	0
TOTAL FOR				-2-2-1								
PART II CRIMES	1,094	72	90	1,256	801	34	78	913	1,119	71	37	1,227
TOTAL CRIMES	1,226	95	96	1,417	892	45	82	1,019	1,172	94	41	1,307

	F	BAL	LARD			BARR	EN			BA	тн	
PART I CRIMES	ADULT	JUV	UNK	TOTAL	ADULT	JUV	UNK	TOTAL	ADULT	JUV	UNK	TOTAL
MURDER	0	0	0	0	4	0	0	4	0	0	0	0
FORCIBLE RAPE	0	0	0	0	7	0	0	7	0	0	0	0
ROBBERY	0	0	0	0	5	0	0	5	2	0	0	2
AGGRAVATED	0		Ű									
ASSAULT	4	0	0	4	44	0	0	44	8	1	0	9
BURGLARY	8	1	1	10	16	4	0	20	13	1	5	19
LARCENY-THEFT	5	0	0	5	79	12	1	92	8	1	2	11
AUTO THEFT	0	0	0	0	9	2	2	13	3	1	2	6
ARSON	1	1	0	2	0	0	0	0	0	0	0	0
TOTAL FOR					-							
PART I CRIMES	18	2	1	21	164	18	3	185	34	4	9	47
TARTICRUMES	10	-	•	21	10.1							
PART II CRIMES		1				The second		10 1 23	The second	and the second		
MANSLAUGHTER BY							1					
NEGLIGENCE	0	0	0	0	0	0	0	0	0	0	0	0
OTHER ASSAULTS	34	2	1	37	297	24	13	334	47	6	1	54
FORGERY &				1								
COUNTERFEITING	4	0	0	4	35	0	1	36	19	0	2	21
FRAUD	33	0	6	39	421	5	570	996	140	0	2	142
EMBEZZLEMENT	0	0	0	0	6	0	1	7	0	0	1	1
STOLEN PROPERTY:				12.00								1000
BUYING, RECEIVING,	1.1										1.1	
POSSESSION	12	4	0	16	55	4	1	60	3	0	1	4
VANDALISM	3	1	0	4	40	5	3	48	7	0	1	8
WEAPONS: CARRYING,				2								
POSSESSION, ETC.	3	0	0	3	45	0	0	45	2	0	1	3
PROSTITUTION &												
COMMERCIALIZED												
VICE	0	0	0	0	0	0	0	0	0	0	0	0
SEX OFFENSES				12201202				APRIL PARTY		1		1000
(EXCEPT RAPE &												100
PROSTITUTION)	4	4	3	11	15	4	1	20	4	0	3	7
NARCOTIC DRUG								20				
LAWS	91	7	2	100	295	8	0	303	54	4	19	77
GAMBLING	0	0	0	0	0	0	0	0	0	0	0	0
OFFENSES AGAINST			- v					A 46 4 5				
FAMILY	23	0	2	25	131	0	6	137	13	0	2	15
DRIVING UNDER THE				and the second second				2				
INFLUENCE	152	2	0	154	393	12	2	407	111	6	1	118
LIQUOR LAWS	20	1	0	21	24	2	1	27	10	0	0	10
DRUNKENNESS	61	1	1	63	345	3	5	353	118	4	2	124
DISORDERLY												
CONDUCT	17	0	2	19	91	16	12	119	10	1	0	11
ALL OTHER OFFENSES												Constraint of the
(EXCEPT TRAFFIC)	50	0	1	51	155	5	10	170	19	0	5	24
CURFEW & LOITERING		2.2420		12				127-127				
LAW VIOLATIONS	0	0	0	0	0	0	0	0	0	0	0	0
RUNAWAYS	0	0	0	0	0	2	0	2	0	1	0	- 1
TOTAL FOR												
PART II CRIMES	507	22	18	547	2,348	90	626	3,064	557	22	41	620
TOTAL CRIMES	525	24	19	568	2,512	108	629	3,249	591	26	50	667

	(Figures			m Data Pr	ovided by			fice of the	Courts)	BOUR		
a la companya de la c	1		LL			BOO						
PART I CRIMES	ADULT	JUV	UNK	TOTAL	ADULT	JUV	UNK	TOTAL	ADULT	JUV	UNK	TOTAL
MURDER	3	0	0	3	4	0	0	4	2	0	0	2
FORCIBLE RAPE	4	0	0	4	14	2	0	16	3	0	0	3
ROBBERY	7	0	0	7	23	6	0	29	10	2	0	12
AGGRAVATED									5.0	_		
ASSAULT	37	3	0	40	52	13	2	67	19	0	2	21
BURGLARY	47	4	0	51	39	13	0	52	25	1	1	27
LARCENY-THEFT	243	13	7	263	561	65	7	633	80	11	0	91
AUTO THEFT	11	1	1	13	29	8	0	37	4	5	0	9
ARSON	3	0	0	3	2	2	0	4	2	0	0	2
TOTAL FOR				-								
PART I CRIMES	355	21	8	384	724	109	9	842	145	19	3	167
			×									
PART II CRIMES		100								The second	1253	
MANSLAUGHTER BY												
NEGLIGENCE	0	0	0	0	1	0	0	1	0	0	0	0
OTHER ASSAULTS	326	14	37	377	330	56	24	410	140	25	6	171
FORGERY &												
COUNTERFEITING	80	0	0	80	138	0	0	138		2	2	78
FRAUD	77	0	65	142	1,233	4	250	1,487	268	0	94	362
EMBEZZLEMENT	10	0	6	16	26	0	1	27	2	0	0	2
STOLEN PROPERTY:												
BUYING, RECEIVING,				in the second								
POSSESSION	86	3	2	91	110	13	1	124		1	- 0	24
VANDALISM	37	3	6	46	63	20	3	86	23	7	1	31
WEAPONS: CARRYING,				1								STELL.
POSSESSION, ETC.	20	1	0	21	32	4	1	37	22	1	1	24
PROSTITUTION &				1.00								HARE .
COMMERCIALIZED												
VICE	0	0	0	0	3	0	0	3	0	0	0	0
SEX OFFENSES												
(EXCEPT RAPE &												
PROSTITUTION)	9	2	1	12	48	8	0	56	17	17	2	36
NARCOTIC DRUG								と意望をい			-	
LAWS	316	6	3	325	665	26	2	693	191	9	2	202
GAMBLING	0	0	0	0	0	0	0	0	0	0	0	0
OFFENSES AGAINST												
FAMILY	60	0	3	63	394	0	19	413	49	0	0	49
DRIVING UNDER THE	1											
INFLUENCE	555	17	1	573	733	8	4	745	285	4		290
LIQUOR LAWS	8	1	0	9	90	6	0	96	16	3	0	19
DRUNKENNESS	382	5	8	395	604	6	5	615	205	8	8	221
DISORDERLY								1. S. S. S.				
CONDUCT	120	0	48	168	234	33	19	286	52	17	3	72
ALL OTHER OFFENSES		-										The second
(EXCEPT TRAFFIC)	238	10	64	312	294	14	4	312	73	2	2	77
CURFEW & LOITERING												1.00
LAW VIOLATIONS	0	0	0	0	2	0	0	2	0	0	0	0
RUNAWAYS	0	1	0	1	0	8	0	8		4	1	5
TOTAL FOR	- ·							STOLE ON			1.000	(1) (2)
PART II CRIMES	2,324	63	244	2,631	5,000	206	333	5,539	1,440	100	123	1,663
TOTAL CRIMES	2,679	84	252	3,015	5,724	315	342	6,381	1,585	119	126	1,830

		BC	YD		BOYLE				BRACKEN			
PART I CRIMES	ADULT	JUV	UNK	TOTAL	ADULT	JUV	UNK	TOTAL	ADULT	JUV	UNK	TOTAL
MURDER		0	0	2	ADOLI	0	0	10111	0	0	0	0
FORCIBLE RAPE	2	0	0	2	1	0	0	1	0	0	0	0
ROBBERY	19	4	0	23	17	1	0	18	0	0	0	0
	19	4	0	45	17	1	U	10	v	V	-	0
AGGRAVATED		2		16	27	2	1	30	4	1	0	5
ASSAULT	44	2	0	46	27	3	0	30	9	2	0	11
BURGLARY	44	12	0	56			3	106	5	0	1	6
LARCENY-THEFT	184	31	1	216	97	6				1	0	2
AUTO THEFT	11	1	0	12	10	0	2	12	1		0	0
ARSON	1	1	0	2	2	0	1	3	0	0	0	0
TOTAL FOR				250	102	10	-		10			24
PART I CRIMES	307	51	1	359	183	12	7	202	19	4	1	24
PART II CRIMES			1.12.5.7		a souther t		in Lines		1 State		T Lord	
MANSLAUGHTER BY					1		1				1	
NEGLIGENCE	0	0	0	0	1	0	0	1	0	0	0	0
OTHER ASSAULTS	268	36	6	310	157	18	3	178	40	5	1	46
	208	30	0	510	137	10		173	40			40
FORGERY & COUNTERFEITING	48	2	0	50	24	0	0	24	2	0	0	2
and the second se	251	0	239	490	178	2	57	237	34	0	18	52
FRAUD		-				0	0	6	1	0	0	1
EMBEZZLEMENT	5	0	0	5	6	0	0	0	1	0		1
STOLEN PROPERTY:								1.1				
BUYING, RECEIVING,				17	17	2	2	21	7	0	0	7
POSSESSION	42	4	1	47	17	2	2	19	9	3	0	12
VANDALISM	27	12	1	40	10	3	- 0	19	9	3	0	12
WEAPONS: CARRYING,	1/2/2									0	0	2
POSSESSION, ETC.	25	1	0	26	8	0	0	8	2	0	0	2
PROSTITUTION &												
COMMERCIALIZED								0	0	0	0	0
VICE	0	0	0	0	0	0	0	0	0	0	0	0
SEX OFFENSES												1
(EXCEPT RAPE &								0	0	2	0	11
PROSTITUTION)	24	2	- 1	27	8	1	0	9	9	2	0	11
NARCOTIC DRUG								0.5	22			25
LAWS	331	25	14	370	82	12	1	95	22	3	0	25
GAMBLING	2	0	0	2	0	0	0	0	0	0	0	0
OFFENSES AGAINST									10			10
FAMILY	62	1	22	85	93	0	0	93	12	0	0	12
DRIVING UNDER THE	1.12								(0)			(0)
INFLUENCE	342	8	2	352	146	5	1	152	68	1	0	69
LIQUOR LAWS	18		1	21	2	0	0	2	14	3	0	17
DRUNKENNESS	415	10	8	433	87	2	4	93	13	0	1	14
DISORDERLY												
CONDUCT	78	12	4	94	82	9	2	93	14	2	0	16
ALL OTHER OFFENSES								S125	1000	02.5		
(EXCEPT TRAFFIC)	121	11	8	140	102	12	6	120	16	2	2	20
CURFEW & LOITERING								E restation				
LAW VIOLATIONS	0	0	0	0	0	0	0	0	0	0	0	0
RUNAWAYS	0	2	0	2	0	1	0	1	0	1	0	1
TOTAL FOR	1							1.1.1.1.1				
PART II CRIMES	2,059	128	307	2,494	1,009	67	76	1,152	263	22	22	307
TOTAL CRIMES	2,366	179	308	2,853	1,192	79	83	1,354	282	26	23	331
												and the second second second

				m Data Pr	Data Provided by Administrative Office of the Courts) BRECKINRIDGE BULLITT							
			THITT									
PART I CRIMES	ADULT	JUV	UNK	TOTAL	ADULT	JUV	UNK	TOTAL	ADULT	JUV	UNK	TOTAL
MURDER	2	0	0	2	0	0	0	0	2	0	0	2
FORCIBLE RAPE	2	0	0	2	3	0	0	3	7	0	0	7
ROBBERY	3	0	0	3	0	0	0	0	12	2	0	14
AGGRAVATED												
ASSAULT	17	1	2	20	21	0	0	21	30	16	0	46
BURGLARY	13	0	2	15	14	11	3	28	44	12	1	57
LARCENY-THEFT	90	1	2	93	18	5	1	24	74	18	7	99
AUTO THEFT	8	0	0	8	9	1	0	10	16	7	0	23
ARSON	1	0	0	1	1	13	1	15	3	1	0	4
TOTAL FOR												and the set
PART I CRIMES	136	2	6	144	66	30	5	101	188	56	8	252
				· · · · · · · · · · · · · · · · · · ·								
PART II CRIMES	111			and the state	ala, inde j	ALL CAR	And a second	The second second		日の国		
MANSLAUGHTER BY												1000
NEGLIGENCE	0	0	0	0	0	0	0	0	1	0	0	1
OTHER ASSAULTS	220	9	6	235	96	12	1	109	380	59	14	453
FORGERY &												
COUNTERFEITING	23	1	1	25	17	0	0	17	25	1	2	28
FRAUD	45	1	4	50	257	0	24	281	305	1	57	363
EMBEZZLEMENT	10	0	0	10	11	0	2	13	13	0	4	17
STOLEN PROPERTY:												
BUYING, RECEIVING,												
POSSESSION	15	1	0	16	13	0	0	13	35	5	0	40
VANDALISM	37	1	0	38	25	9	2	36	37	9	2	48
WEAPONS: CARRYING,	51	1	v	50	20		-	50	57	E		10
POSSESSION, ETC.	7	1	2	10	9	1	0	10	26	1	0	27
PROSTITUTION &	1	- 1	-	10	/	-	-	10				
COMMERCIALIZED												1000
VICE	0	0	0	0	0	0	0	0	0	0	0	0
SEX OFFENSES	0	0	0	0	0	U	-		, v	0		
(EXCEPT RAPE &										1		
PROSTITUTION)	6	0	0	6	7	2	0	9	19	10	0	29
NARCOTIC DRUG			0		-		-					
LAWS	106	6	0	112	84	2	1	87	310	62	5	377
GAMBLING	0	0	0	0	0	0	1	1	7	0	0	7
OFFENSES AGAINST												1.00
FAMILY	62	0	1	63	90	1	5	96	155	2	2	159
DRIVING UNDER THE		-						and the second second				
INFLUENCE	208	4	0	212	112	6	0	118	562	13	1	576
LIQUOR LAWS	11	0	0	11	7	0	1	8	31	1	- 1	33
DRUNKENNESS	224	1	2	227	118	0	0	118		13	3	364
DISORDERLY	224				110		-	110				
CONDUCT	52	0	3	55	29	0	2	31	108	24	8	140
ALL OTHER OFFENSES	52	-		55								
(EXCEPT TRAFFIC)	66	1	3	70	48	7	5	60	187	24	6	217
CURFEW & LOITERING	00		5	10	40		-					
LAW VIOLATIONS	0	0	0	0	0	0	0	0	0	0	0	0
RUNAWAYS	0	0	0	0	0	1	0	1	0	5	0	5
TOTAL FOR	0	U	U	U	0	1		-		5	v	
PART II CRIMES	1,092	26	22	1,140	923	41	44	1,008	2,549	230	105	2,884
TARTICRIMES	1,092	20	42	1,140	125	-11	171	1,000	2,547	220		_,,
TOTAL CRIMES	1,228	28	28	1,284	989	71	49	1,109	2,737	286	113	3,136
LIOTAL CIUMES	1,220	20	20	1,204	,,,,,,,,,,,,,,,,,,,,,,,,,,,,,,,,,,,,,,,	11	77	1,107	-,	200		- ,

A share a share a second	BUTLER				- Sectors	CALDY	VELL			CALLO	OWAY	
PARTICRIMES	ADULT	JUV	UNK	TOTAL	ADULT	JUV	UNK	TOTAL	ADULT	JUV	UNK	TOTAL
MURDER	0	0		0		0	0	0	2	0	0	2
FORCIBLE RAPE	2	-		2		0	0	0	3	0	1	4
ROBBERY	0			0		0		1	4	0	1	5
AGGRAVATED						1		(
ASSAULT	18	0	0	18	7	1	1	9	22	0	1	23
BURGLARY	10			14		6	0	17		19	2	45
LARCENY-THEFT	9			16		8		39		7		82
AUTO THEFT	6			7		0		3		1		22
ARSON	0			0		0	0	0		4		4
TOTAL FOR	<u> </u>		<u> </u>		<u> </u>				()	()		
PARTICRIMES	45	5	7	57	53	15	1	69	147	31	9	187
TAKI I CKIMILI	L	<u> </u>	<u> </u>		1		<u> </u>					
PART II CRIMES	15.82.70						Same!				S. Sauce	1000
MANSLAUGHTER BY	· · · · · · · · · · · · · · · · · · ·			1								
NEGLIGENCE	1	0	0	1 1	0	0	0	0		1	0	2
OTHER ASSAULTS	74			93		3	1	73		7		156
FORGERY &					1	1	—	1	()	\square	\square	
COUNTERFEITING	10	0	1	11	19	0	0	19	33	2	0	35
FRAUD	29					1	26	192	256	4		330
EMBEZZLEMENT	1		-		0	0		1	19	0		19
STOLEN PROPERTY:								1			$ \longrightarrow $	
BUYING, RECEIVING,	1 '	1 '	1 – 1	1	4 I	/	(- T		1 /	()	()	
POSSESSION	11	0	1	12	8	0	1	9	37	2	2	41
VANDALISM	21					2		8		0		20
WEAPONS: CARRYING,					1 T		1					
POSSESSION, ETC.	8	0	2	10	7	0	0	7	5	0	1	6
PROSTITUTION &					1 1		1	·····				
COMMERCIALIZED	1 7	1 '	1 1		1 1	!	(J	1	1	í	(
VICE	0	0	0	0	0	0	0	0	2	0	0	2
SEX OFFENSES										r	\rightarrow	
EXCEPT RAPE &	1	1 /	1 1		1 1	/	(J		1 1	[]	(J	
PROSTITUTION)	1 /	1 /	1	10	1 1		1		1 10	0	1 2	12
	4	4	4	12	4	0	0	4	10	0	2	12
NARCOTIC DRUG			1 10	1			1 1	145	246	10	14	270
LAWS	133	-				3	4	145	246			5
GAMBLING	0	0	0	0	0	0	0	0	5	0		
OFFENSES AGAINST	1 10		1 12	-	1 22			24	57	1 0'	0	57
FAMILY	40	0	13	53	32	0	2	34	57	0		
DRIVING UNDER THE	02	1 .'	1 ,	06	120		1	140	297	6	4	297
INFLUENCE	92											
LIQUOR LAWS	7	_				0						34
DRUNKENNESS	45	0	2	47	38	0	1	39	130	1	0	131
DISORDERLY					[]			10	1 10	1	(J	24
CONDUCT	25	0	2	27	17	2	0	19	19	4	1	24
ALL OTHER OFFENSES		1		1 10					1 124	1	1	120
(EXCEPT TRAFFIC)	46	0	3	49	38	4	2	44	124	5	9	138
CURFEW & LOITERING			1 1						1	1 .		0
LAW VIOLATIONS	0					0		0				0
RUNAWAYS	0	1	1	2	0	0	0	0	0	3	0	3
TOTAL FOR									1	[
PART II CRIMES	547	16	58	621	686	17	38	741	1,428	46	108	1,582
TOTAL CRIMES	592	21	65	678	739	32	39	810	1,575	77	117	1,769
and the second sec	Accession in the second											

	(Figures			n Data Pro	ovided by A			fice of the	Courts)	QUEE		
		CAMP			1	CARLI				CARR		momut
PART I CRIMES	ADULT	JUV	UNK	TOTAL	ADULT	JUV	UNK		ADULT	JUV	UNK	TOTAL
MURDER	1	0		1	0	0						
FORCIBLE RAPE	5	0		6		0						3
ROBBERY	38	4	1	43	0	0	0	0	7	2	0	9
AGGRAVATED						/					[]	
ASSAULT	51	6	1	58		1		1	5	0	1	6
BURGLARY	66	19	0	85		0	1	5		3		
LARCENY-THEFT	282	67	20	369	1	1		3		3		
AUTO THEFT	18	5	2	25		0		4	6	0		
ARSON	2	1	0	3	0	0	0	0	2	0	0	2
TOTAL FOR												
PART I CRIMES	463	102	25	590	7	2	4	13	72	8	7	87
PART II CRIMES	AXC		TEXE				N - N					
MANSLAUGHTER BY		T		()								
NEGLIGENCE	0	0	0	0	0	0		0		0		0
OTHER ASSAULTS	414	120	43	577	12	3		17	95	25	33	153
FORGERY &			<u> </u>	(Part of the second
COUNTERFEITING	124	4	10	138	0	0	0	0	15	0	2	17
FRAUD	371	3		462	14	0		17		0	110	142
EMBEZZLEMENT	7	0		8	0	0		0		0		2
STOLEN PROPERTY:		<u> </u>								$ \square$		
BUYING, RECEIVING,		()	6 T		1)	6 I					
POSSESSION	97	18	6	121	(1	2	2	5	21	2	0	23
VANDALISM	65	20	6		1	0	0	1		2	1	21
WEAPONS: CARRYING,		20		71				· · · ·				
POSSESSION, ETC.	53	1	1	56	2	0	0	2	5	0	0	5
	55	2	1	30								
PROSTITUTION &		()	(J		1		6 I		1 1	6 1		
COMMERCIALIZED		1	6 1			0		0	0	0	0	0
VICE	6	0	1	7	0	0	0	0				
SEX OFFENSES		(J	i = 1)	6 1		1 1	L	1 1	
(EXCEPT RAPE &		1	6 1		(. l							. 9
PROSTITUTION)	37	10	4	51	1	1	0	2	7	2	0	y
NARCOTIC DRUG		1	1	000				20	100	-	2	120
LAWS	859	44		936		1	0	39		7		138
GAMBLING	0	0	0	0	0	0	0	0	0	0	0	0
OFFENSES AGAINST	1	()			(]	1						10
FAMILY	280	20	13	313	14	0	0	14	62	0	6	68
DRIVING UNDER THE	1		1 1		1					1		200
INFLUENCE	740					0		39		5		209
LIQUOR LAWS	148			179	3	0		3				43
DRUNKENNESS	710	11	13	734	10	0	0	10	164	1	4	169
DISORDERLY		()				- J	()		E J	[]		
CONDUCT	355	67	18	440	11	0	1	12	42	16	8	66
ALL OTHER OFFENSES												
(EXCEPT TRAFFIC)	299	90	39	428	6	1	3	10	57	4	20	81
CURFEW & LOITERING												
LAW VIOLATIONS	0	0	0.000			0		0		0		1
RUNAWAYS	0	34	0	34	0	0	0	0	0	6	1	7
TOTAL FOR	1									\square		
PART II CRIMES	4,565	476	289	5,330	152	8	11	171	886	77	191	1,154
TOTAL CRIMES	5,028	578	314	5,920	159	10	15	184	958	85	198	1,241
TOTAL CITATES	0,000								·			

	(Figures			m Data Pr	ovided by			Office of the	Courts)			
			RTER	CASEY CHRISTIAN								
PART I CRIMES	ADULT	JUV	UNK	TOTAL	ADULT	JUV	UNK	TOTAL	ADULT	JUV	UNK	TOTAL
MURDER	3			3		0	0	5		0		
FORCIBLE RAPE	3	0		3		0		3		2		
ROBBERY	9	0	0	9	0	0	0	0	35	9	0	44
AGGRAVATED										1 /		
ASSAULT	32		1	34		2	0	15		18		105
BURGLARY	38	1	0	39		3	0	19		11	0	
LARCENY-THEFT	34	1	8	43	14	0		15		33		
AUTO THEFT	9	0	0	9	11	0	0	11	29	11	1	41
ARSON	4	0	0	4	0	0	0	0	4	1	0	5
TOTAL FOR		\square								/		
PART I CRIMES	132	3	9	144	62	5	1	68	584	85	10	679
						Construction and the second						
PART II CRIMES		223			1. St.				Star Call	ASU T		
MANSLAUGHTER BY										()		
NEGLIGENCE	0	0	0	0	0	0	0	0	1	0		
OTHER ASSAULTS	143		24	194		8	4	86	659	56	15	730
FORGERY &	()	\square	\square				\square			,,		
COUNTERFEITING	6	1	0	7	19	1	0	20	104	4	1	109
FRAUD	149			245		0	118	177	667	1		680
EMBEZZLEMENT	142			1	4	0	1	5		0		35
STOLEN PROPERTY:	()		-				\rightarrow	1	()			
BUYING, RECEIVING,	()	1	1 1		1 1	, J	(J)		(1 /	1 1	
POSSESSION	13	0	0	13	9	1	0	10	68	11	2	81
VANDALISM	20		6	27	23	4	3	30	63	18		81
WEAPONS: CARRYING,					1					,		
POSSESSION, ETC.	21	1	0	22	6	0	0	6	76	1	0	77
PROSTITUTION &					1					1		
COMMERCIALIZED	(/	1 7	i = j		1 1		(í 🔡	[]	(–)	
VICE	0	0	0	0	0	0	0	0	0	0	0	0
SEX OFFENSES							\rightarrow					
(EXCEPT RAPE &	(7	1 7	()		1 1	()	i = l		(]	((– J	
PROSTITUTION)	18	1 -1		27	4	, _]	1	7	30	3	1	34
	18	7	2	21	4	2			30			54
NARCOTIC DRUG	252	1 10	1 12	275	70		1 1	72	641	23	4	668
LAWS	253			275		0	2	72 0	641	23		3
GAMBLING	0	0	0	0	0	0	0					
OFFENSES AGAINST	60	1	16	04	12	0	1 2	15	182	0	3	185
FAMILY	68	0	16	84	12	0	3	1.5	104	V		105
DRIVING UNDER THE	112			404	125	, J	(]	128	947	17	2	966
INFLUENCE	413			424		2		128		<u> </u>	0	
LIQUOR LAWS	39			42		1	0	6				
DRUNKENNESS	284	4	5	293	82	2	3	87	410	3	1	414
DISORDERLY	1	1 2		25	1 26			41	150	20		100
CONDUCT	65	2	18	85	35	4	2	41	158	30	2	190
ALL OTHER OFFENSES	(1 1	1				(J		1 207	- 25	1	202
(EXCEPT TRAFFIC)	121	4	6	131	45	3	4	52	327	25	10	362
CURFEW & LOITERING		1 1	1]			, J	1					
LAW VIOLATIONS	0			0		0		0		0		0
RUNAWAYS	0	3	0	3	0	4	0	4	0	0	1	1
TOTAL FOR	[]											
PART II CRIMES	1,614	70	189	1,873	572	32	142	746	4,412	193	54	4,659
							-					
TOTAL CRIMES	1,746	73	198	2,017	634	37	143	814	4,996	278	64	5,338

	(Figures			m Data Pr	ovided by A			fice of the	Courts)	OL DU	FON	
			RK	1		CLA				CLIN		TOTAL
PART I CRIMES	ADULT	JUV	UNK	TOTAL	ADULT	JUV	UNK	TOTAL	ADULT	JUV	UNK	TOTAL
MURDER	2	0	0	2	7	0	0	7	1	0	0	1
FORCIBLE RAPE	0	0	0	0	2	1	0	3	1	0	1	2
ROBBERY	6	0	0	6	6	0	3	9	0	0	0	0
AGGRAVATED								10				1. 20
ASSAULT	36	1	0	37	41	4	3	48	10	2	1	13
BURGLARY	21	9	1	31	78	8	0	86	14	0	3	17
LARCENY-THEFT	120	11	4	135	154	11	2	167	20	3	- 1	24
AUTO THEFT	5	0	0	5	29	0	3	32	0	1	0	1
ARSON	2	0	0	2	8	0	0	8	0	0	0	0
TOTAL FOR								200				
PART I CRIMES	192	21	5	218	325	24	11	360	46	6	6	58
PART II CRIMES		Status ;	215 S			2220 -				See 5		4
MANSLAUGHTER BY	1						1	1000				
NEGLIGENCE	0	0	0	0	2	0	0	2	1	0	0	1
OTHER ASSAULTS	186	22	17	225	327	31	29	387	118	11	12	141
FORGERY &												
COUNTERFEITING	50	1	1	52	31	1	0	32	37	0	7	44
FRAUD	140	1	25	166	63	0	102	165	213	0	21	234
EMBEZZLEMENT	9	0	1	10	11	0	1	12	7	0	0	7
STOLEN PROPERTY:		-										12231
BUYING, RECEIVING,												112325
POSSESSION	42	4	3	49	53	0	3	56	13	1	2	16
VANDALISM	34	4	4	42	49	4	4	57	12	3	0	15
WEAPONS: CARRYING,												P. STATE
POSSESSION, ETC.	13	0	0	13	26	0	2	28	5	0	0	5
PROSTITUTION &	15			15	20	0		20			-	
COMMERCIALIZED												
VICE	0	0	0	0	0	0	0	0	0	0	0	0
SEX OFFENSES	0			v	-		- V			-	-	
(EXCEPT RAPE &												
PROSTITUTION)	11	2	1	14	7	2	1	10	10	0	0	10
NARCOTIC DRUG			- 1			-						THERE
LAWS	177	5	4	186	371	16	7	394	45	7	4	56
GAMBLING	0	0	0	0	0	0	0	0	0	0	0	0
OFFENSES AGAINST				U			- V			-	-	1
FAMILY	49	0	5	54	137	0	31	168	20	0	7	27
DRIVING UNDER THE	12	-		51	157							
INFLUENCE	271	2	2	275	431	14	0	445	152	5	1	158
LIQUOR LAWS	17	0	0	17	9	1	0	10	9	0	1	10
DRUNKENNESS	617	3	10	630	553	10	2	565	132	3	12	147
DISORDERLY	017	5	10	030	555	10		505	132		12	
CONDUCT	144	8	8	160	94	11	10	115	39	4	3	46
ALL OTHER OFFENSES	144	0	0	100		11	10	115			-	
(EXCEPT TRAFFIC)	170	14	13	197	152	45	13	210	55	1	1	57
	170	14	15	197	152	45	15	210	55			51
CURFEW & LOITERING LAW VIOLATIONS	0	0	0	0	0	0	0	0	0	0	0	0
	0	5	0	5	0	0	0	0	0	0	1	1
RUNAWAYS	0	2	0	3	U	0	0	0	U	v	1	1
TOTAL FOR	1.020	71	04	2.005	2216	135	205	2,656	868	35	72	975
PART II CRIMES	1,930	71	94	2,095	2,316	155	205	2,050	000	55	14	715
TOTAL OPTICES	0.100	0.0	001	0.210	0.001	150	216	2.016	014	41	78	1,033
TOTAL CRIMES	2,122	92	99	2,313	2,641	159	216	3,016	914	41	18	1,035

			Contraction of the same state		ovided by			Office of the	Courts)	DAV	1200	
			TENDEN			CUMBER	and a second			moment		
PART I CRIMES	ADULT	JUV	UNK	TOTAL	ADULT	JUV	UNK	TOTAL	ADULT	JUV	UNK	TOTAL
MURDER	0			0						0		2
FORCIBLE RAPE	0			0				100		3		12
ROBBERY	0	0	0	0	0	0	0	0	30	6	0	36
AGGRAVATED	1 /	1			1 1	1 2		()		[_]		
ASSAULT	8			8		0			56	3		60
BURGLARY	7			7	6			7		14		111
LARCENY-THEFT	16			16				11	260	27		290
AUTO THEFT	2	0	0	2						3		20
ARSON	2	0	0	2	0	0	0	0	2	0	1	3
TOTAL FOR										(
PART I CRIMES	35	0	0	35	29	1	2	32	473	56	5	534
			an addr									
PART II CRIMES	Solei GLI		TREESE /	OF DES	heavy the	- Allen allen		和新的社会 们有	Service and	At leftere		
MANSLAUGHTER BY	[[]								(
NEGLIGENCE	0	- 13.04		0	0			0		0		1
OTHER ASSAULTS	68	6	1	75	39	8	1	48	676	56	13	745
FORGERY &	(/	· ·						[]				
COUNTERFEITING	15	0		-15	7				126	4		130
FRAUD	240	1	22	263	61	0	0	61	959	1		1,034
EMBEZZLEMENT	1		0	-1	0	0	1	1	84	2	0	86
STOLEN PROPERTY:										1		
BUYING, RECEIVING,	1 /	1 2	((1 1	(J			(1 1	
POSSESSION	5			5		0		5		6		104
VANDALISM	7			9	6	8	1	15	54	9	1	64
WEAPONS: CARRYING,	[]	-								1		
POSSESSION, ETC.	5	0	0	5	2	0	0	2	55	0	0	55
PROSTITUTION &	· · · · · ·	1										
COMMERCIALIZED	1/	1 1	f J		1 1	1 1	(J		1 1	1 1	1	
VICE	0	0	0	0	0	0	0	0	7	0	0	7
SEX OFFENSES	1						\square			,		1.1
(EXCEPT RAPE &	1 /	1 2	(- T		1 1	()	1 1		(J	i – 1	(]	-
PROSTITUTION)	10	0	0	10	4	0	0	4	45	4	1	50
NARCOTIC DRUG			—	10		<u> </u>	<u> </u>	(· · · · · · · · · · · · · · · · · · ·		<u> </u>		
LAWS	67	6	0	73	39	3	1	43	869	17	3	889
GAMBLING	07			0				0	9	0		9
OFFENSES AGAINST								(/		,	-	
FAMILY	20	0	0	20	25	0	1	26	294	1 1'	3	298
DRIVING UNDER THE						· · · · ·		()		()	1	
INFLUENCE	107	7	1	115	85	3	0	88	849	28	4	881
LIQUOR LAWS	9						1	8		2		125
DRUNKENNESS	49			and the second sec						8		712
DISORDERLY			 									
CONDUCT	48	0	1	49	50	1	1	52	271	10	2	283
ALL OTHER OFFENSES			<u> </u>	·····							-	
(EXCEPT TRAFFIC)	28	0	0	28	23	0	1	24	272	40	3	315
CURFEW & LOITERING												
LAW VIOLATIONS	0	0	0	0	0	0	0	0	0	0	0	0
RUNAWAYS	0									35	18 A 19	36
TOTAL FOR					ب		—	(<u> </u>	\rightarrow		i i	
PART II CRIMES	679	20	27	726	417	24	15	456	5,484	223	117	5,824
PART II CRIMES	012	20	21	120	111		1.19	100	0,101			0,0
TOTAL CRIMES	714	20	27	761	446	25	17	488	5,957	279	122	6,358
TOTAL CRIMES	/14/	201	41	701	440]	25	1/1	400	5,551	217	100	0,000

	(Figures			m Data Pr	ovided by			ffice of the	Courts)			1
			ONSON		1	ELLIC				EST	TOTAL	
PART I CRIMES	ADULT	JUV	UNK	TOTAL	ADULT	JUV	UNK	TOTAL	ADULT	JUV	UNK	TOTAL
MURDER	2	0	0	2	2	0	0	2	I	0	0	1
FORCIBLE RAPE	0	0	0	0	0	0	0	0	0	0	0	0
ROBBERY	0	0	0	0	0	0	0	0	7	0	0	7
AGGRAVATED												
ASSAULT	6	1	1	8	2	0	3	5	33	1	6	40
BURGLARY	4	2	1	7	9	3	0	12	17	7	2	26
LARCENY-THEFT	9	2	2	13	1	0	0	1	45	3	7	55
AUTO THEFT	5	1	0	6	2	0	1	3	6	4	2	12
ARSON	0	0	0	0	0	0	0	0	4	0	0	4
TOTAL FOR												S
PART I CRIMES	26	6	4	36	16	3	4	23	113	15	17	145
THE TOTAL DO												
PART II CRIMES				S. Children			9. T	LP COST			The state	NI CAR
MANSLAUGHTER BY			- 1		1		1					1
NEGLIGENCE	0	0	0	0	0	0	0	0	0	0	0	0
OTHER ASSAULTS	43	5	1	49	27	0	0	27	106	10	59	175
FORGERY &		-										
COUNTERFEITING	1	0	1	2	3	0	0	3	37	0	9	46
FRAUD	106	0	26	132	37	0	1	38	32	0	126	158
EMBEZZLEMENT	0	0	0	0	1	0	0	1	1	0	3	4
STOLEN PROPERTY:	0			U								
BUYING, RECEIVING,												1 2 3
POSSESSION	12	0	0	12	5	0	0	5	39	1	4	44
VANDALISM	9	2	3	14	2	0	0	2	14	2	9	25
WEAPONS: CARRYING,		-	-	14		-				-		12000
POSSESSION, ETC.	4	0	0	4	5	0	0	5	7	0	1	8
PROSTITUTION &	4	0	0	4		U		3	1			
COMMERCIALIZED												
VICE	0	0	0	0	0	0	0	0	0	0	0	0
SEX OFFENSES	0	U	0	0	v	U	-		v		-	-
(EXCEPT RAPE &								and the				Acres (GA
PROSTITUTION)									-	0		11
A STATISTICS AND A STATISTICS AND A	5	2	0	7	3	0	0	3	7	0	4	11
NARCOTIC DRUG											2	150
LAWS	46	2	3	51	56	2	1	59	146	4	2	152
GAMBLING	0	0	0	0	0	0	0	0	0	0	0	0
OFFENSES AGAINST									10	0	10	26
FAMILY	13	0	1	14	3	0	0	3	16	0	10	26
DRIVING UNDER THE									1.00			102
INFLUENCE	32		0	33	52	3	0	55	160	1	2	163
LIQUOR LAWS	3	0	0	3	4	0	0	4	10	0	2	12
DRUNKENNESS	41	1	1	43	31	1	0	32	137	7	2	146
DISORDERLY				1.1					1000-01			
CONDUCT	10	1	2	13	6	5	0	11	23	3	33	59
ALL OTHER OFFENSES												
(EXCEPT TRAFFIC)	31	1	5	37	30	0	0	30	49	3	13	65
CURFEW & LOITERING				5723								
LAW VIOLATIONS	0	0	0	0	0	0	0	0	0	0	0	0
RUNAWAYS	0	l	0	1	0	1	1	2	0	1	0	1
TOTAL FOR									In Tangar			
PART II CRIMES	356	16	43	415	265	12	3	280	784	32	279	1,095
TOTAL CRIMES	382	22	47	451	281	15	7	303	897	47	296	1,240

	(Figures		A STATE OF A STATE OF A STATE OF A STATE OF A	m Data Pr	rovided by A		a set of the set of the set of the	ffice of the	Courts)				
			ETTE			FLEM				FLO			
PART I CRIMES	ADULT	JUV	UNK	TOTAL	ADULT	JUV	UNK	TOTAL	ADULT	JUV	UNK	TOTAL	
MURDER	22	1	2	25	0	0		0				6	
FORCIBLE RAPE	37		2	40		0		0		0			
ROBBERY	149	26	2	177	0	0	0	0	3	0	1	4	
AGGRAVATED	<u> </u>									E 🧧 🤊	[]		
ASSAULT	256	16	4	276	4	1	0	5		4		68	
BURGLARY	191	37	3	231	6	2	1	9		8		45	
LARCENY-THEFT	1,279	145	112	1,536	11	4	0	15	141	11	21	173	
AUTO THEFT	53		1	66		1		3	8	3	2	13	
ARSON	13		0	16		0		0		0	0	4	
TOTAL FOR								()			\square		
PART I CRIMES	2,000	241	126	2,367	23	8	1	32	258	26	35	319	
	_,												
PART II CRIMES				S Let M He P			1000	a faith -					
MANSLAUGHTER BY			1							T			
NEGLIGENCE	3	0	0	3	0	1	0	1	0	0	0	0	
OTHER ASSAULTS	1,161	105			45				319	29	82	430	
FORGERY &				.,				1					
COUNTERFEITING	425	6	23	454	4	0	0	4	22	1	4	27	
FRAUD	2,600	13			80				57	0	47	104	
EMBEZZLEMENT	2,000	0		79	2				19	1	20	40	
STOLEN PROPERTY:	·	<u> </u>						1					
BUYING, RECEIVING,	()	(/	1 /		() ()	1 1	(/		í – 1		(
POSSESSION	242	34	8	284	10	0	0	10	29	1	2	32	
VANDALISM	156	26		194	10	2	2		31	21	18	70	
WEAPONS: CARRYING,	150	20	14	194									
POSSESSION, ETC.	100	1 2	1 ,'	202	2	0	0	3	11	0	0	11	
	199	3	1	203	3								
PROSTITUTION &	()	6	17		1	[]	[]]		1				
COMMERCIALIZED	100	1		100	0		1 0	0	1	0	1	2	
VICE	109	0	0	109	0	0	0	0					
SEX OFFENSES	((/	[7		/	í – J	(7		í		í - 1		
(EXCEPT RAPE &	1	1 10	1 2				1 .	0		2	1 5	17	
PROSTITUTION)	136	19	5	160	7	2	0	9	9	3	5	17	
NARCOTIC DRUG	(1 27	1 22		20	1 1	1 .7	1	102		15	206	
LAWS	1,415	37			36		1		183	8	15	206	
GAMBLING	5	0	0	5	0	0	0	0	0	0	0	0	
OFFENSES AGAINST	1	('	1 ./	700	20		1	22			6	70	
FAMILY	690	0	16	706	32	0	0	32	73	0	6	79	
DRIVING UNDER THE	((/	1				1 2			~	1 1	e 11	
INFLUENCE	1,972	20			70				514	24	3	541	
LIQUOR LAWS	778				12				55	0	1	56	
DRUNKENNESS	5,513	13	65	5,591	38	3	0	41	656	7	6	669	
DISORDERLY	(<u> </u>			[]		$\Box = 2$				[]	- 32	
CONDUCT	582	61	16	659	10	3	0	13	226	6	74	306	
ALL OTHER OFFENSES		<u> </u>					[]						
(EXCEPT TRAFFIC)	1,110	74	33	1,217	13	0	0	13	229	3	94	326	
CURFEW & LOITERING		[]			1		[]						
LAW VIOLATIONS	89	1			0				0	0	0	0	
RUNAWAYS	0	24	0	24	0	· 1	0	1	0	6	0	6	
TOTAL FOR		([/		· · · ·		\square						
PART II CRIMES	17,261	447	541	18,249	375	30	4	409	2,434	110	378	2,922	
		-											
TOTAL CRIMES	19,261	688	667	20,616	398	38	5	441	2,692	136	413	3,241	
									-				

[(Figures			m Data Pr	ovided by A			fice of the	Courts)	CHLL	ATTIN			
			KLIN	momit	internal.	FULT		TOTAL	1 DUUT	GALL				
Contracting of a low sector of the sector of	ADULT	JUV	UNK	TOTAL	ADULT	JUV	UNK	TOTAL	ADULT	JUV	UNK			
MURDER	0	0	0	0	1	1	0	2	0	0	0	0		
FORCIBLE RAPE	3	0	1	4	4	0	0	4	0	0		0		
ROBBERY	10	3	1	14	0	0	0	0	0	0	0	0		
AGGRAVATED	10000													
ASSAULT	44	7	1	52	22	3	0	25	13	1	0	14		
BURGLARY	38	17	11	66	13	11	0	24	8	0	0	8		
LARCENY-THEFT	166	23	5	194	49	4	0	53	13	10	2	25		
AUTO THEFT	15	9	1	25	9	1	1	11	6	3	1	10		
ARSON	1	1	0	2	2	0	0	2	1	0	0	1		
TOTAL FOR				國、開發國				-2-2010	1923					
PART I CRIMES	277	60	20	357	100	20	1	121	41	14	3	58		
PART II CRIMES														
MANSLAUGHTER BY														
NEGLIGENCE	0	0	0	0	1	0	0	1	0	0	0	0		
OTHER ASSAULTS	427	60	16	503	76	8	1	85	85	14	20	119		
FORGERY &														
COUNTERFEITING	51	0	6	57	19	0	1	20	9	0	0	9		
FRAUD	607	1	40	648	218	1	90	309	42	1	62	105		
EMBEZZLEMENT	9	0	3	12	2	0	0	2	0	0	1	1		
STOLEN PROPERTY:								Acres 1						
BUYING, RECEIVING,						12.00		and the second						
POSSESSION	39	1	2	42	19	2	1	22	6	1	0	7		
VANDALISM	70	16	6	92	10	4	0	14	18	13	3	34		
WEAPONS: CARRYING,														
POSSESSION, ETC.	19	1	1	21	13	0	0	13	2	0	0	2		
PROSTITUTION &							1							
COMMERCIALIZED														
VICE	0	0	0	0	0	0	0	0	0	0	0	0		
SEX OFFENSES												2 1 1 1 1 1 1 1 1 1 1 1 1 1 1 1 1 1 1 1		
(EXCEPT RAPE &														
PROSTITUTION)	22	4	0	26	8	1	0	9	16	1	1	18		
NARCOTIC DRUG														
LAWS	342	4	11	357	94	0	1	95	56	5	2	63		
GAMBLING	0	0	0	0	0	0	0	0	0	0	0	0		
OFFENSES AGAINST								and the second s				14 35 14		
FAMILY	185	0	5	190	37	0	1	38	67	0	3	70		
DRIVING UNDER THE							1					1.444,153		
INFLUENCE	580	8	1	589	143	0	0	143	179	0	1	180		
LIQUOR LAWS	29	2	1	32	7	3	0	10	13	1	0	14		
DRUNKENNESS	178	5	1	184	59	1	0	60	162	2	1	165		
DISORDERLY												ESTIMA TO		
CONDUCT	175	19	5	199	37	9	1	47	24	13	16	53		
ALL OTHER OFFENSES								- X						
(EXCEPT TRAFFIC)	279	27	17	323	120	7	3	130	59	12	31	102		
CURFEW & LOITERING														
LAW VIOLATIONS	0	0	0	0	0	0	0	0	0	0	0	0		
RUNAWAYS	0	6	0	6	0	1	0	1	0	1	0	1		
TOTAL FOR							-	And and				V-TAX		
PART II CRIMES	3,012	154	115	3,281	863	37	99	999	738	64	141	943		
					-									
TOTAL CRIMES	3,289	214	135	3,638	963	57	100	1,120	779	78	144	1,001		

	(Figures			m Data Pr	ovided by A			fice of the	Courts)	ODA	VD0	
			RARD			GRA			1 DI UM	GRA		TOTIL
PART I CRIMES	ADULT	JUV	UNK	TOTAL	ADULT	JUV	UNK	TOTAL	ADULT	JUV	UNK	TOTAL
MURDER	1	0	0	1	1	1	0	2	11	0	1	12
FORCIBLE RAPE	1	0	0	1	0	0	0	0	5	0	0	5
ROBBERY	1	0	0	1	1	3	0	4	8	0	1	9
AGGRAVATED												
ASSAULT	5	1	1	7	18	2	0	20	38	3	0	41
BURGLARY	12	8	1	21	16	17	0	33	32	21	0	53
LARCENY-THEFT	20	7	1	28	54	22	2	78	83	11	2	96
AUTO THEFT	1	3	0	4	5	5	1	11	16	3	0	19
ARSON	0	0	0	0	2	0	0	2	4	0	0	4
TOTAL FOR						1.5			902			
PART I CRIMES	41	19	3	63	97	50	3	150	197	38	4	239
PART II CRIMES					N				en miner		-	1000
MANSLAUGHTER BY			T		T		1			1		
NEGLIGENCE	0	0	0	0	1	0	0	1	0	0	0	0
OTHER ASSAULTS	100	17	5	122	133	46	0	179	237	16	4	257
FORGERY &			-									
COUNTERFEITING	25	2	1	28	21	0	0	21	63	1	0	64
FRAUD	63	1	26	90	139	1	31	171	514	1	18	533
EMBEZZLEMENT	5	0	5	10	5	0	0	5	22	0	2	24
STOLEN PROPERTY:												
BUYING, RECEIVING,				6								
POSSESSION	13	4	1	18	31	8	1	40	31	3	5	39
VANDALISM	18	3	0	21	20	3	0	23	16	2	0	18
WEAPONS: CARRYING,		-	-									
POSSESSION, ETC.	1	0	0	1	13	0	0	13	36	0	0	36
PROSTITUTION &		Ŭ	-					12				
COMMERCIALIZED												
VICE	0	0	0	0	0	0	0	0	1	0	0	1
SEX OFFENSES												1
(EXCEPT RAPE &				3.5								12846
PROSTITUTION)	1	1	0	2	12	3	0	15	17	4	3	24
NARCOTIC DRUG		1		-	12			15			-	
LAWS	108	9	2	119	168	14	3	185	374	23	8	405
GAMBLING	2	0	0	2	0	0	0	0	0	0	0	0
OFFENSES AGAINST		- V		Contraction of the	*		-	-				
FAMILY	12	0	0	12	130	1	6	137	100	0	1	101
DRIVING UNDER THE		-										
INFLUENCE	151	6	2	159	178	3	0	181	440	14	0	454
LIQUOR LAWS	15	1	0	16	11	2	0	13	16	4	0	20
DRUNKENNESS	74	1	2	77	85	8	1	94	165	0	5	170
DISORDERLY						-		1 1 1				THE PARTY
CONDUCT	23	6	0	29	34	27	0	61	63	3	0	66
ALL OTHER OFFENSES												1 2 2 2 1
(EXCEPT TRAFFIC)	21	3	3	27	91	5	1	97	197	7	5	209
CURFEW & LOITERING								1999				
LAW VIOLATIONS	0	0	0	0	0	0	0	0	0	0	0	0
RUNAWAYS	0	3	0	3	0	8	0	8	0	2	0	2
TOTAL FOR			-									
PART II CRIMES	632	57	47	736	1,072	129	43	1,244	2,292	80	51	2,423
					12.21	1000						
TOTAL CRIMES	673	76	50	799	1,169	179	46	1,394	2,489	118	55	2,662
					1111	14						

	(Figures			m Data Pr	ovided by I			office of the	Courts)	ODD	Chillip	
ware effective with			YSON		1 - I M m I	GRE		monut	1 DILL T	GREE		TOTAL
PART I CRIMES	ADULT	JUV	UNK	TOTAL	ADULT	JUV	UNK	TOTAL	ADULT	JUV	UNK	TOTAL
MURDER	1	0		1	0	0		1		0		1
FORCIBLE RAPE	4		0	5		0		2		0		6
ROBBERY	0	0	0	0	2	1	0	3	7	2	0	9
AGGRAVATED						1				1 2		
ASSAULT	17	0		18	12	1	0	13		0		17
BURGLARY	21	10	0	31	7	3		12		1	0	29
LARCENY-THEFT	34		2	43	8	0		8		7		137
AUTO THEFT	11	5		16		0		2		0		18
ARSON	0	1	0	1	0	0	0	0	0	0	0	0
TOTAL FOR										()		
PART I CRIMES	88	24	3	115	33	5	3	41	203	10	4	217
											dine state	
PART II CRIMES			T		T						<u> </u>	
MANSLAUGHTER BY				0		0		0	0	0	0	0
NEGLIGENCE	0	0	0	0	0	0	0	0		19	18	183
OTHER ASSAULTS	154	9	4	167	78	14	0	92	146	19	18	165
FORGERY &			/	10					25			25
COUNTERFEITING	41	0	1	42	4	0	0	4	25	0	0	25 94
FRAUD	908	0	39	947	228	1	13	242	61	1	32	
EMBEZZLEMENT	10	0	0	10	3	0	0	3		0	4	5
STOLEN PROPERTY:		()	(I						í –		(
BUYING, RECEIVING,								2	22	2		24
POSSESSION	37	8	0	45	1		0	2	32	2	0	34
VANDALISM	29	3	1	33	10	4	0	14	17	1	4	22
WEAPONS: CARRYING,												16
POSSESSION, ETC.	13	0	0	13	9	0	0	9	14	1	0	15
PROSTITUTION &						1	(T					
COMMERCIALIZED		1	(J									0
VICE	0	0	0	0	0	0	0	0	0	0	0	0
SEX OFFENSES												
(EXCEPT RAPE &		6 7	(I			J	(1		(J	
PROSTITUTION)	13	5	1	19	5	0	0	5	14	0	1	15
NARCOTIC DRUG										-		
LAWS	137	13	3	153	40	5	0	45	350	28	12	390
GAMBLING	0	0	0	0	0	0	0	0	0	0	0	0
OFFENSES AGAINST												
FAMILY	85	0	2	87	12	0	0	12	83	1	14	98
DRIVING UNDER THE												Contract of the
INFLUENCE	168			171	66	2	0	68	563	9		574
LIQUOR LAWS	7	2	0	9	12	- 1	0	13	8	0		8
DRUNKENNESS	161	4	2	167	48	2	2	52	218	2	1	221
DISORDERLY												
CONDUCT	52	5	2	59	16	1	0	17	50	2	18	70
ALL OTHER OFFENSES												
(EXCEPT TRAFFIC)	91	6	3	100	47	6	0	53	100	5	17	122
CURFEW & LOITERING												
LAW VIOLATIONS	0	0	0	0	0	0	0	0	0	0	0	0
RUNAWAYS	0			5	0	1	0	1	0	1	0	1
TOTAL FOR		<u> </u>				1						
PART II CRIMES	1,906	63	58	2,027	579	38	15	632	1,682	72	123	1,877
Thit i change	*10.40											
TOTAL CRIMES	1,994	87	61	2,142	612	43	18	673	1,885	82	127	2,094
TOTAL CITILITIES	1,771	0,1	011	۵,۰۰۰ ۲					.,			

	(Figures			m Data Pr	ovided by A			ffice of the	Courts)	ILLD		
		_	СОСК			HAR				HAR		momer
PART I CRIMES	ADULT	JUV	UNK	TOTAL	ADULT	JUV	UNK	TOTAL	ADULT	JUV	UNK	TOTAL
MURDER	0	1	0	1	2	2	0	4	5	0	0	5
FORCIBLE RAPE	0	0	0	0	16	3	0	19	2	0	0	2
ROBBERY	0	0	0	0	44	2	1	47	9	0	0	9
AGGRAVATED								As in the second			-	25.5
ASSAULT	3	0	1	4	58	14	1	73	39	6	1	46
BURGLARY	2	0	0	2	70	46	11	127	48	11	0	59
LARCENY-THEFT	1	0	1	2	201	30	1	232	167	23	2	192
AUTO THEFT	1	0	0	1	21	14	2	37	5	5	0	10
ARSON	0	0	0	0	3	1	0	4	2	3	0	5
TOTAL FOR												
PART I CRIMES	7	0	3	10	415	112	16	543	277	48	3	328
•												
PART II CRIMES			1000			None.		122				
MANSLAUGHTER BY												
NEGLIGENCE	0	0	0	0	2	0	0	2	0	0	0	0
OTHER ASSAULTS	37	1	2	40	316	90	7	413	389	39	8	436
FORGERY &				1000								
COUNTERFEITING	9	0	0	9	85	1	2	88	61	2	0	63
FRAUD	66	1	24	91	1,689	2	76	1,767	499	2	13	514
EMBEZZLEMENT	1	0	2	3	8	0	1	9	37	0	2	39
STOLEN PROPERTY:												
BUYING, RECEIVING,								E.S. Sull				= 1 V.
POSSESSION	2	0	0	2	75	9	1	85	64	2	1	67
VANDALISM	3	0	1	4	43	15	0	58	49	16	2	67
WEAPONS: CARRYING,												
POSSESSION, ETC.	2	0	0	2	67	1	0	68	22	0	0	22
PROSTITUTION &			-									
COMMERCIALIZED												Constant of the
VICE	0	0	0	0	1	0	o	1	6	0	0	6
SEX OFFENSES												the second s
(EXCEPT RAPE &												
PROSTITUTION)	0	1	- 1	2	54	5	2	61	6	5	1	12
NARCOTIC DRUG	0		- 1	2	54	3	4	01		5		14
LAWS	66	0	8	74	498	28	20	546	352	18	12	382
GAMBLING	00	0	0	0	498	20	20	0	0	0	0	0
OFFENSES AGAINST	0	- 0		0		0		U			-	
FAMILY	48	0	4	52	172	1	2	175	57	1	0	58
DRIVING UNDER THE	40	0	4	32	172	- 1		115	51			50
	62	0	0	62	782	8	2	792	544	14	3	561
INFLUENCE		0	0	11	28	5	0	33	18	2	0	20
LIQUOR LAWS	11		0			5	1	159	388	15	5	408
DRUNKENNESS	20	0	0	20	153	3	1	139	200	15	5	400
DISORDERLY					70	14	2	06	04	15	4	103
CONDUCT	4	0	2	6	79	14	3	96	- 84	15	4	105
ALL OTHER OFFENSES	24			24	215	00	27	441	170	4	7	181
(EXCEPT TRAFFIC)	26	0	8	34	315	99	27	441	170	4	- /	101
CURFEW & LOITERING								0	0	0	0	0
LAW VIOLATIONS	0	0	0	0	0	0	0	0	0	0	0	0
RUNAWAYS	0	0	1	1	1	17	0	18	0	5	0	2
TOTAL FOR	1000											2011
PART II CRIMES	357	3	53	413	4,368	300	144	4,812	2,746	140	58	2,944
												0.000
TOTAL CRIMES	364	3	56	423	4,783	412	160	5,355	3,023	188	61	3,272

	(Figures			m Data Pr	ovided by A			fice of the	Courts)		DCON	
			RISON			HAF		manut		HENDE		TOTIL
PART I CRIMES	ADULT	JUV	UNK	TOTAL	ADULT	JUV	UNK	TOTAL	ADULT	JUV	UNK	TOTAL
MURDER	0	0	0	0	2	0	0	2	1	0	0	1
FORCIBLE RAPE	2	0	0	2	4	0	2	6	5	1	0	6
ROBBERY	0	0	0	0	3	1	0	4	12	2	0	14
AGGRAVATED				1								
ASSAULT	6	1	0	7	15	4	0	19	44	2	0	46
BURGLARY	16	3	0	19	18	2	0	20	75	15	1	91
LARCENY-THEFT	40	16	1	57	22	7	1	30	211	32	4	247
AUTO THEFT	4	12	0	16	7	1	0	8	14	6	2	22
ARSON	0	0	0	0	3	0	0	3	3	3	0	6
TOTAL FOR								19-2-4-19				
PART I CRIMES	68	32	1	101	74	15	3	92	365	61	7	433
											-	
PART II CRIMES	Q.a., 275		Sec. 10			C. Mary	Carlos S					
MANSLAUGHTER BY												
NEGLIGENCE	0	0	0	0	1	0	0	1	1	0	0	1
OTHER ASSAULTS	104	21	2	127	80	14	3	97	493	84	6	583
FORGERY &												
COUNTERFEITING	16	2	0	18	16	0	2	18	69	2	2	73
FRAUD	220	3	33	256	248	1	23	272	861	5	8	874
EMBEZZLEMENT	3	0	0	3	6	1	0	7	7	0	0	7
STOLEN PROPERTY:		-	-		-							I THE REAL
BUYING, RECEIVING,								37. 27E				2
POSSESSION	7	12	0	19	11	2	1	14	60	8	2	70
VANDALISM	9	6	0	15	12	9	2	23	64	17	2	83
WEAPONS: CARRYING,	,			15	12		-					
POSSESSION, ETC.	5	0	0	5	13	0	0	13	38	2	0	40
PROSTITUTION &	5	0		5	15	-		13	50		-	10
COMMERCIALIZED												
VICE	0	0	0	0	0	0	0	0	3	0	0	3
SEX OFFENSES	0	U		0		0		v				
(EXCEPT RAPE &								PE BURN				20 24.52
PROSTITUTION)	8		0	9	5	4	1	10	53	2	0	55
NARCOTIC DRUG	0	1	U	9		4	- 1	10	55	-		55
LAWS	81	17	0	98	72	3	2	77	533	28	9	570
GAMBLING	0	0	0	98	0	0	0	0	0	0	0	0
	0	0	0	0		0	- 0	U	U		0	v
OFFENSES AGAINST	90			90	19	0	0	19	207	0	4	211
FAMILY	90	0	0	90	19	0		19	207	0	-	211
DRIVING UNDER THE	126			145	116	0		119	614	11	2	627
INFLUENCE	136	9	0	145	116		3		61	9	1	71
LIQUOR LAWS	5	5	0	10	6	0		6			3	311
DRUNKENNESS	176	11	4	191	70	1	1	72	304	4	3	511
DISORDERLY									014	27	2	244
CONDUCT	23	11	4	38	29	2	2	33	214	27	3	244
ALL OTHER OFFENSES								12	107		-	205
(EXCEPT TRAFFIC)	91	21	2	114	39	0	4	43	187	113	5	305
CURFEW & LOITERING												0
LAW VIOLATIONS	0	0	0	0	0	0	0	0	0	0	0	0
RUNAWAYS	0	0	0	0	0	2	0	2	0	6	1	7
TOTAL FOR								New West				
PART II CRIMES	974	119	45	1,138	743	39	44	826	3,769	318	48	4,135
TOTAL CRIMES	1,042	151	46	1,239	817	54	47	918	4,134	379	55	4,568

	(Figure:	THE PERCENT AND A	the way a second provide the second	om Data Pr	ovided by			fice of the	Courts)	HOR		
			NRY			HICK		-		HOP		
PART I CRIMES	ADULT	JUV	UNK	TOTAL	ADULT	JUV	UNK	TOTAL	ADULT	JUV	UNK	TOTAL
MURDER	1	0	0	1	0	0	0	0	0	0	0	0
FORCIBLE RAPE	2	0	0	2	1	0	0	1	5	0	0	5
ROBBERY	1	1	0	2	1	0	0	1	7	1	0	8
AGGRAVATED												de la
ASSAULT	16	4	0	20	1	0	1	2	41	4	0	45
BURGLARY	7	4	3	14	3	0	1	4		16	0	64
LARCENY-THEFT	15	3	0	18	6	1	0	7		20	1	166
AUTO THEFT	9	2	1	12	2	0	0	2	11	1	0	12
ARSON	1	0	0	1	0	0	1	1	3	0	0	3
TOTAL FOR				経営に通								
PART I CRIMES	52	14	4	70	14	1	3	18	260	42	1	303
	AL											
PART II CRIMES		2.000	the start			NAC SU		No. of the local sectors in the				
MANSLAUGHTER BY												
NEGLIGENCE	0		0	0	0	0	0	0	1	0	0	1
OTHER ASSAULTS	68	4	8	80	32	1	0	33	313	25	5	343
FORGERY &												00
COUNTERFEITING	13		2	15	5	0	1	6	89		0	90
FRAUD	95		188	283	52	0	12	64	616	2	11	629
EMBEZZLEMENT	5	0	6	11	0	0	0	0	16	0	0	16
STOLEN PROPERTY:												Mar and
BUYING, RECEIVING,								-				
POSSESSION	17	3	1	21	1	0	0	1	35	3	0	38
VANDALISM	7		4	15	10	3	4	17	36	5	0	41
WEAPONS: CARRYING,												
POSSESSION, ETC.	2	0	2	4	1	0	0	1	23	1	1	25
PROSTITUTION &												
COMMERCIALIZED												
VICE	0	0	0	0	0	0	0	0	1	0	0	-1
SEX OFFENSES												
(EXCEPT RAPE &												
PROSTITUTION)	11	4	0	15	2	0	1	3	28	6	1	35
NARCOTIC DRUG												
LAWS	64	2	1	67	29	0	3	32	484	21	1	506
GAMBLING	0	_	0	0	0	0	0	0	0	0	0	0
OFFENSES AGAINST									1.1.1			11
FAMILY	43	0	3	46	6	0	0	6	114	0	3	117
DRIVING UNDER THE												1
INFLUENCE	162	5	2	169	59	4	1	64	475	20		496
LIQUOR LAWS	37	1	0	38	3	0	0	3	20	2		22
DRUNKENNESS	126	2	6	134	10	1	1	12	234	2	0	236
DISORDERLY												
CONDUCT	28	1	3	32	7	0	1	8	101	8	1	110
ALL OTHER OFFENSES			1				1	2 2 2 2 3 1 1 1 1 1 1 1 1 1 1 1 1 1 1 1				
(EXCEPT TRAFFIC)	41	6	10	57	21	1	2	24	200	3	1	204
CURFEW & LOITERING												
LAW VIOLATIONS	0	0	0	0	0	0	0	0	0	0		0
RUNAWAYS	0		0	3	0	0	0	0	0	1	0	1
TOTAL FOR				NO CLE								
PART II CRIMES	719	35	236	990	238	10	26	274	2,786	100	25	2,911
TOTAL CRIMES	771	49	240	1,060	252	11	29	292	3,046	142	26	3,214

	(Figures			m Data Pr	ovided by A			fice of the	Courts)	IDCOL		
a succession of the second			KSON			JEFFEI				JESSA		
PART I CRIMES	ADULT	JUV	UNK	TOTAL	ADULT	JUV	UNK	TOTAL	ADULT	JUV	UNK	TOTAL
MURDER	1	0	0	1	75	9	0	84	2	4	0	6
FORCIBLE RAPE	3	1	0	4	64	9	1	74	3	0	1	4
ROBBERY	2	0	0	2	485	56	15	556	5	0	0	5
AGGRAVATED												
ASSAULT	14	1	1	16	1,064	137	52	1,253	28	5	0	33
BURGLARY	20	3	1	24	995	327	53	1,375	32	14	2	48
LARCENY-THEFT	27	2	1	30	3,449	570	196	4,215	105	18	2	125
AUTO THEFT	19	6	1	26	333	93	19	445	18	8	0	26
ARSON	3	0	0	3	37	55	3	95	3	3	0	6
TOTAL FOR								1000				
PART I CRIMES	89	13	4	106	6,502	1,256	339	8,097	196	52	5	253
						and a second second						
PART II CRIMES	Zerl Pres	1.3.2									1. 10	
MANSLAUGHTER BY												
NEGLIGENCE	0	0	0	0	3	0	0	3	0	0	0	0
OTHER ASSAULTS	175	20	9	204	5,064	518	343	5,925	429	37	7	473
FORGERY &			-	1998 M								
COUNTERFEITING	11	0	0	11	1,163	26	29	1,218	49	1	0	50
FRAUD	31	0	2	33	3,786	17	198	4,001	78	0	14	92
EMBEZZLEMENT	3	0	1	4	324	1	36	361	7	0	1	8
STOLEN PROPERTY:												1
BUYING, RECEIVING,												
POSSESSION	18	0	0	18	883	168	29	1,080	28	10	1	39
VANDALISM	32	10	0	42	777	138	61	976	30	7	0	37
WEAPONS: CARRYING,						_						
POSSESSION, ETC.	7	0	0	7	704	30	7	741	16	2	0	18
PROSTITUTION &		Ť			101							
COMMERCIALIZED							1					12. 34
VICE	0	0	0	0	597	1	14	612	0	0	0	0
SEX OFFENSES				VALUE W							-	Re La Se
(EXCEPT RAPE &												12.21
PROSTITUTION)	4	1	1	6	393	52	17	462	22	1	1	24
NARCOTIC DRUG	4	1	1	0	373	52	17	402			-	
LAWS	53	8	2	63	9,429	269	186	9,884	305	22	3	330
GAMBLING	0	0	0	05	44	0	2	46	0	0	0	0
OFFENSES AGAINST	0	0		0			-	40		-	-	
FAMILY	42	0	0	42	615	2	21	638	149	0	7	156
DRIVING UNDER THE	42	0	0	42	015	2	- 21	050	142		- 1	150
INFLUENCE	116	2	3	121	5,115	40	41	5,196	596	17	4	617
LIQUOR LAWS	2	0	0	2	815	54	41	910	39	0	0	39
	157	5	1	163	3,020	40	41	3,106	383	5	1	389
DRUNKENNESS	157	3	1	103	3,020	40	40	5,100	202	5	- 1	507
DISORDERLY	- 22		2	25	2 224	215	132	3,581	60	12	12	84
CONDUCT	22	1	2	25	3,234	215	152	3,301	00	12	12	04
ALL OTHER OFFENSES	80	6		0.0	6 671	170	153	5 002	111	7	4	122
(EXCEPT TRAFFIC)	89	6	3	98	5,571	179	155	5,903	111	1	4	144
CURFEW & LOITERING				0		0	0		0	0	0	0
LAW VIOLATIONS	0	0	0	0	4	0 70	2	73	0	6	0	6
RUNAWAYS	0	0	0	0	1	70	2	13	0	0	U	0
TOTAL FOR	7/2		~	020	11.540	1.020	1.250	44 720	2 202	127	55	2,484
PART II CRIMES	762	53	24	839	41,542	1,820	1,358	44,720	2,302	127	22	2,404
									a	100	col	0 707
TOTAL CRIMES	851	66	28	945	48,044	3,076	1,697	52,817	2,498	179	60	2,737

1	(Figures			m Data Pr	rovided by A			fice of the	Courts)		0,000	
States and the second			INSON			KENT				KNC		momit
PART I CRIMES	ADULT	JUV	UNK	TOTAL	ADULT	JUV	UNK	TOTAL	ADULT	JUV	UNK	TOTAL
MURDER	3					0		3	and the second se	0		2
FORCIBLE RAPE	2			1		3				0		2
ROBBERY	2	0	0	2	54	8	2	64	0	0	0	0
AGGRAVATED	['						1			6 . /	1	22
ASSAULT	31			- Contraction		34		and the second sec		1		23
BURGLARY	15					45	6	154				35
LARCENY-THEFT	87			92		64		438				
AUTO THEFT	8					17		44				6
ARSON	0	0	0	0	5	7	0	12	0	1	3	4
TOTAL FOR	· · · · · ·	· ·								[]		
PART I CRIMES	148	5	3	156	781	178	28	987	107	11	17	135
PART II CRIMES								A			154 117	THE REAL PROPERTY OF
MANSLAUGHTER BY	· · · · · ·				T			· · · · ·				
NEGLIGENCE	0	0	0	0	1	0	1	2	0	0	1	1
OTHER ASSAULTS	207		15	233	830	153	33	the second se		17		225
FORGERY &	201				000	100		1,011				
COUNTERFEITING	14	0	0	14	135	1	4	140	9	0	2	11
FRAUD	30			46		2	72		21	0		24
EMBEZZLEMENT	30			40		0	3		10	0		10
STOLEN PROPERTY:												The second
BUYING, RECEIVING,	1 1	1 1	(]		í – †	J	, J	1	1	(J	()	
POSSESSION	20	0	0	20	183	47	3	233	11	1	2	14
VANDALISM	20			32	72	63	6		18	1		23
WEAPONS: CARRYING,												100 C C C C C C C C C C C C C C C C C C
POSSESSION, ETC.	13	1	0	14	126	4	3	133	5	0	0	5
PROSTITUTION &		<u> </u>	<u> </u>				<u> </u>					
COMMERCIALIZED	1 /	1 7	l = 1		é – †)	i – 1		(/ 1	(
VICE	0	0	0	0	75	1	0	76	0	0	0	0
SEX OFFENSES							ب ا					
(EXCEPT RAPE &	1 /	1 1	$\ell = T$		1	1	()		1 1	/	(
PROSTITUTION)	1	1 ,'		7	106	11	()	119	1	3	1	5
	4	3	0	7	106	11	2	117		<u> </u>		
NARCOTIC DRUG	186	10	5	201	1 745	32	25	1,802	49	12	11	72
LAWS	186			201	1,745	32	25			0		0
GAMBLING	0	0	1	1	5							
OFFENSES AGAINST	1 44	1 0'		45	376	9	6	391	10	0	15	25
FAMILY	44	0		4.5	- 370			571	10	<u> </u>		
DRIVING UNDER THE INFLUENCE	307	8	1	316	1,308	15	11	1,334	141	4	1	146
LIQUOR LAWS	307					15	4			0		140
DRUNKENNESS	330	-				7				1		72
	3301			330	1,011			1,012		·		
DISORDERLY CONDUCT	86	3	10	99	781	29	18	828	93	5	9	107
ALL OTHER OFFENSES					101	47	<u> </u>	020		<u> </u>	<u> </u>	
	136	5	5	146	1,044	197	26	1,267	131	2	19	152
(EXCEPT TRAFFIC) CURFEW & LOITERING				140	1,044	- 177	20	1,207				10-
		- o'	0	0	0	2	0	2	0	0	0	0
LAW VIOLATIONS	0			0		36		And the second sec		0		
RUNAWAYS		1	1			30	V	51				
TOTAL FOR	1.412	1 11	60	1 524	0.218	620	248	10,186	779	46	78	903
PART II CRIMES	1,413	51	60	1,524	9,318	620	240	10,100		101	101	100
TOTAL CRIMES	1,561	56	63	1,680	10,099	798	276	11,173	886	57	95	1,038
TOTAL CRIMES	L 1,001	1		1,000			-	1				

	(Figures			m Data Pr	ovided by A			ffice of the	Courts)	1.410	0.DI	
			OX	100 C		LAR				LAU		momul
PART I CRIMES	ADULT	JUV	UNK	TOTAL	ADULT	JUV	UNK	TOTAL	ADULT	JUV	UNK	TOTAL
MURDER	1	0	0	1	0	0	0	0	6	1	0	7
FORCIBLE RAPE	7	0	0	7	3	2	0	5	3	1	10	14
ROBBERY	11	1	0	12	0	1	0	1	24	1	0	25
AGGRAVATED	10000				170.4							
ASSAULT	35	1	2	38	7	0	0	7	24	1	11	36
BURGLARY	39	7	1	47	14	3	0	17	74	5	5	84
LARCENY-THEFT	200	18	18	236	17	2	1	20	345	26	14	385
AUTO THEFT	6	1	3	10	1	i	1	3	27	5	2	34
ARSON	9	2	1	12	1	2	0	3	6	3	0	9
TOTAL FOR										- Level	1	and the second
PART I CRIMES	308	30	25	363	43	11	2	56	509	43	42	594
PART II CRIMES		10	1200	ALC: N	All and a second				1000		AL	
MANSLAUGHTER BY												
NEGLIGENCE	0	0	0	0	0	0	0	0	0	0	0	0
OTHER ASSAULTS	340	27	59	426	56	14	0	70	395	36	43	474
FORGERY &								1.00				
COUNTERFEITING	49	0	9	58	26	0	1	27	74	1	3	78
FRAUD	147	1	31	179	202	0	4	206	228	0	68	296
EMBEZZLEMENT	8	0	9	17	4	0	0	4	13	0	0	13
STOLEN PROPERTY:												
BUYING, RECEIVING,												
POSSESSION	43	4	4	51	4	0	0	4	42	2	0	44
VANDALISM	40	9	9	58	6	1	1	8	52	10	11	73
WEAPONS: CARRYING,							-					200
POSSESSION, ETC.	20	0	1	21	1	0	0	1	68	0	0	68
PROSTITUTION &								12.				
COMMERCIALIZED												
VICE	0	0	0	0	0	0	0	0	0	0	0	0
SEX OFFENSES												
(EXCEPT RAPE &	-											
PROSTITUTION)	11	2	1	14	7	2	1	10	15	4	15	34
NARCOTIC DRUG												
LAWS	153	18	6	177	50	0	1	51	666	29	8	703
GAMBLING	0	0	0	0	0	0	0	0	0	0	0	0
OFFENSES AGAINST												
FAMILY	72	0	26	98	27	0	0	27	91	0	2	93
DRIVING UNDER THE								1		-	-	DI LI
INFLUENCE	335	8	2	345	67	4	0	71	711	21	2	734
LIQUOR LAWS	20	1	1	22	7	1	0	8	25	1	1	27
DRUNKENNESS	257	14	13	284	39	1	2	42	368	17	4	389
DISORDERLY				1					01-			
CONDUCT	53	14	33	100	12	0	0	12	61	10	13	84
ALL OTHER OFFENSES								- 10 M - 10				
(EXCEPT TRAFFIC)	194	33	34	261	43	1	1	45	348	16	20	384
CURFEW & LOITERING												
LAW VIOLATIONS	0	0	0	0	0	1	0	1	0	0	0	0
RUNAWAYS	0	5	0	5	0	3	0	3	0	11	1	12
TOTAL FOR		-	-									
PART II CRIMES	1,742	136	238	2,116	551	28	11	590	3,157	158	191	3,506
	-,]		32.01	_,			0.01					
TOTAL CRIMES	2,050	166	263	2,479	594	39	13	646	3,666	201	233	4,100
	2,020		345	-1.02			27.1					

	(Figures			m Data Pr	ovided by A			fice of the	Courts)	1 80		
(1) 11 11 11 11 11 11 11 11 11 11 11 11 1	527		RENCE			LE				LES		TOTIL
PART I CRIMES	ADULT	JUV	UNK	TOTAL	ADULT	JUV	UNK	TOTAL	ADULT	JUV	UNK	TOTAL
MURDER	0	0	0	0	0	0	0	0	0	0	0	0
FORCIBLE RAPE	1	0	0	1	0	0	0	0	0	0	0	0
ROBBERY	2	0	0	2	1	0	0	1	2	0	0	2
AGGRAVATED	Long to				-							10
ASSAULT	12	0	0	12	17	0	4	21	13	0	2	15
BURGLARY	7	1	0	8	19	0	4	23	20	0	3	23
LARCENY-THEFT	20	4	0	24	16	2	4	22	25	1	6	32
AUTO THEFT	4	2	0	6	3	1	1	5	6	1	2	9
ARSON	1	2	0	3	0	0	0	0	2	0	0	2
TOTAL FOR											1000	
PART I CRIMES	47	9	0	56	56	3	13	72	68	2	13	83
PART II CRIMES					Street of the		Standard 2	Contraction of the		Contraction of the		
				and the same		1						
MANSLAUGHTER BY NEGLIGENCE	0	0	0	0	0	0	0	0	0	0	0	0
OTHER ASSAULTS	128	4	7	139	47	10	10	67	150	10	17	177
FORGERY &	120	4	1	139	4/	10	10	07	150	10	- 17	111
COUNTERFEITING	11	3	0	14	6	-1	4	11	22	0	0	22
FRAUD	43	0	7	50	4	0	41	45	27	0	4	31
		0	0	2	4	0	2	43	0	0	0	0
EMBEZZLEMENT	2	0	0	2	1	0	- 4	3	U	V		U
STOLEN PROPERTY:												
BUYING, RECEIVING,	30	1	2	33	10	0	2	12	3	0	1	4
POSSESSION	30 19	1	2	21	7	0	1	8	24	0	3	27
VANDALISM WEAPONS: CARRYING,	19	2	0	21	/	0		0	24	v		21
POSSESSION, ETC.	10	0	0	10	5	0	0	5	10	0	0	10
	10	0	0	10	3	0	0	J	10	0		10
PROSTITUTION &				1 22.2								
COMMERCIALIZED VICE	0	0	0	0	0	0	0	0	0	0	0	0
SEX OFFENSES	0	0		0		0		V				
(EXCEPT RAPE &								ALC: NO				
PROSTITUTION)	2	0	0	2	0	0	1	1	3	1	0	4
NARCOTIC DRUG	4	0	U	4	0	0	- 1	1		1		
LAWS	79	6	1	86	113	5	4	122	117	3	3	123
GAMBLING	0	0	0	0	0	0	0	0	0	0	0	0
OFFENSES AGAINST	0	0		U	0	V		U		v	-	
FAMILY	20	0	1	21	53	0	2	55	58	0	8	66
DRIVING UNDER THE	20	v		21	55					-		
INFLUENCE	242	5	0	247	73	1	o	74	220	4	1	225
LIQUOR LAWS	4	0	0	4	6	1	0	7	9	1	0	10
DRUNKENNESS	130		1	133	84	1	3	88	138	3	0	141
DISORDERLY	150	4		155	04			00				
CONDUCT	29	1	6	36	14	- 1	14	29	29	1	9	39
ALL OTHER OFFENSES				50								
(EXCEPT TRAFFIC)	86	1	8	95	36	2	9	47	56	6	12	74
CURFEW & LOITERING	00			15	50	-	-					
LAW VIOLATIONS	0	0	0	0	0	0	0	0	0	0	0	0
RUNAWAYS	0	5	0	5	0	0	0	0	0	0	0	0
TOTAL FOR	0	5		5	-	5				-		
PART II CRIMES	835	30	33	898	459	22	93	574	866	29	58	953
I'm II CMMES	655	50	55	070	107			511				
TOTAL CRIMES	882	39	33	954	515	25	106	646	934	31	71	1,036

	(Figures			m Data Pr	ovided by A			fice of the	Courts)		OL NI	
			CHER			LEW				LINC		
PART I CRIMES	ADULT	JUV	UNK	TOTAL	ADULT	JUV	UNK	TOTAL	ADULT	JUV	UNK	TOTAL
MURDER	0	0	0	0	2	0	0	2	7	0	1	8
FORCIBLE RAPE	1	0	0	1	0	0	0	0	3	0	0	3
ROBBERY	7	0	0	7	1	0	0	1	3	0	0	3
AGGRAVATED												1. 2. 2.
ASSAULT	81	1	1	83	6	1	1	8	27	2	6	35
BURGLARY	29	3	2	34	33	0	0	33	14	4	2	20
LARCENY-THEFT	100	5	4	109	16	1	0	17	64	4	3	71
AUTO THEFT	19	2	0	21	17	1	3	21	15	0	0	15
ARSON	2	0	0	2	0	0	0	0	1	0	0	1
TOTAL FOR				1.155.55								
PART I CRIMES	239	11	7	257	75	3	4	82	134	10	12	156
											and a second second	
PART II CRIMES	State of the		100 200				55		Diff Parks		==241	
MANSLAUGHTER BY												
NEGLIGENCE	0	0	0	0	1	0	0	1	0	0	0	0
OTHER ASSAULTS	282	21	12	315	99	9	3	111	145	21	13	179
FORGERY &												
COUNTERFEITING	36	0	1	37	10	0	0	10	25	1	0	26
FRAUD	84	0	4	88	20	0	6	26	68	0	48	116
EMBEZZLEMENT	15	0	0	15	2	0	1	3	2	0	1	3
STOLEN PROPERTY:		-	-									
BUYING, RECEIVING,												
POSSESSION	8	1	0	9	20	2	0	22	17	1	3	21
VANDALISM	39	7	1	47	12	0	1	13	23	1	2	26
WEAPONS: CARRYING,	57	· ·	- 1					10-12-0-17				
POSSESSION, ETC.	5	0	1	6	2	0	0	2	7	0	0	7
PROSTITUTION &		-		0	-	0						
COMMERCIALIZED												areas -
VICE	0	0	0	0	0	0	0	0	0	0	0	0
SEX OFFENSES		v		v								
(EXCEPT RAPE &								- 10 - 22 - 24				125 3 4 1
PROSTITUTION)	-			0	2	1	0	4	8	1	0	9
Contraction and the provide of the second second	7	1	0	8	3	1		4	0	1		,
NARCOTIC DRUG	96	7	2	06	16	9		56	75	2	2	79
LAWS	86	7	3	96 0	46	0	0	0	0	0	0	0
GAMBLING	0	0	0	0		0		0	0	U	U	U
OFFENSES AGAINST	26		0	20	15	0	5	20	20	0	4	24
FAMILY	36	0	0	36	15	0	5	20	20	0		24
DRIVING UNDER THE	1/2	2		101	121			127	132	3	2	137
INFLUENCE	162	2	0	164	121	5	1	127	6	0	0	6
LIQUOR LAWS	3	1	1	5	12		0			0	1	150
DRUNKENNESS	77	2	1	80	126	1	1	128	149	0	1	150
DISORDERLY									07	0	0	35
CONDUCT	42	7	9	58	31	3	0	34	27	0	8	22
ALL OTHER OFFENSES								07	~	0	10	01
(EXCEPT TRAFFIC)	136	4	8	148	81	4	2	87	64	0	18	82
CURFEW & LOITERING				-						0	0	0
LAW VIOLATIONS	0	0	0	0	0	0	0	0	0	0	0	0
RUNAWAYS	0	0	0	0	0	1	0	1	0	0	0	0
TOTAL FOR	5.00000					267.17		100				000
PART II CRIMES	1,018	53	41	1,112	601	35	21	657	768	30	102	900
												1.000
TOTAL CRIMES	1,257	64	48	1,369	676	38	25	739	902	40	114	1,056
A Lot of the second sec												

				m Data Pr	ovided by A			fice of the	Courts)			
			GSTON	31.5		LOG		N		LY		
PART I CRIMES	ADULT	JUV	UNK	TOTAL	ADULT	JUV	UNK	TOTAL	ADULT	JUV	UNK	TOTAL
MURDER	0	0	0	0	3	0	0	3	1	0	0	1
FORCIBLE RAPE	1	0	0	1	5	2	0	7	0	0	0	0
ROBBERY	0	0	0	0	8	0	0	8	0	0	0	0
AGGRAVATED												
ASSAULT	8	1	0	9	38	- 1	0	39	11	1	- 0	12
BURGLARY	7	4	0	11	31	8	0	39	5	1	0	6
LARCENY-THEFT	13	3	1	17	75	6	0	81	14	0	0	14
AUTO THEFT	1	0	0	1	6	0	2	8	0	1	0	1
ARSON	0	0	0	0	2	1	0	3	1	0	0	1
TOTAL FOR												
PART I CRIMES	30	8	1	39	168	18	2	188	32	3	0	35
PART II CRIMES	S 192 201			Contraction of the		10	L sais			in Cal		
MANSLAUGHTER BY							1.5					
NEGLIGENCE	0	0	0	0	0	0	0	0	0	0	0	0
OTHER ASSAULTS	71	12	1	84	209	19	2	230	36	4	0	40
FORGERY &												
COUNTERFEITING	13	2	0	15	43	2	1	46	13	0	1	14
FRAUD	99	0	7	106	285	1	14	300	59	0	9	68
EMBEZZLEMENT	3	1	0	4	11	0	0	11	9	0	1	10
STOLEN PROPERTY:							-					
BUYING, RECEIVING,								111 1 31				
POSSESSION	. 6	1	0	7	12	1	1	14	5	0	1	6
VANDALISM	11	2	2	15	18	4	0	22	3	0	0	3
WEAPONS: CARRYING,		-	-	15	10		-					1
POSSESSION, ETC.	4	0	0	4	21	1	0	22	7	0	0	7
PROSTITUTION &		0		4	21			22	-			
COMMEORCIALIZED												
VICE	0	0	0	0	0	0	0	0	0	0	0	0
SEX OFFENSES	0	v		0				v			-	
(EXCEPT RAPE &		-										
PROSTITUTION)	10			20	10			24	,	0	0	
The second second second second second	18	2	0	20	19	3	2	24	1	0	- 0	1
NARCOTIC DRUG	0.5			0.0	200	2	0	203	81	5	1	87
LAWS	85	3	0	88	200	3	0	and the second se	0	5	0	0
GAMBLING	0	0	0	0	2	0	0	2	0	0	0	0
OFFENSES AGAINST	17			10		0		40	17	0	0	17
FAMILY	17	1	0	- 18	48	0	0	48	17	0	0	17
DRIVING UNDER THE				100	276			202	120			125
INFLUENCE	99	4	0	103	276	6	1	283	120	4	1	125
LIQUOR LAWS	4	0	0	4	8	1	0	9	14	0	0	14
DRUNKENNESS	21	2	0	23	122	6	8	136	76	0	3	79
DISORDERLY	1000			-		1000						10
CONDUCT	16	2	0	18	62	12	4	78	17	1	0	18
ALL OTHER OFFENSES						100						17
(EXCEPT TRAFFIC)	27	0	0	27	79	12	6	97	47	0	0	47
CURFEW & LOITERING												
LAW VIOLATIONS	0	0	0	0	0	0	0	0	0	0	0	0
RUNAWAYS	0	0	0	0	0	1	0	1	0	1	1	2
TOTAL FOR						348-4	-	1 Augusta	and services	1000		
PART II CRIMES	494	32	10	536	1,415	72	39	1,526	505	15	18	538
			1-									
TOTAL CRIMES	524	40	11	575	1,583	90	41	1,714	537	18	18	573
A THE PARTY AND			-									

	1 0			m Data Pr	ovided by A			fice of the	Courts)	MOL		
			ACKEN			MCCRI				MCL		moment
PART I CRIMES	ADULT	JUV	UNK	TOTAL	ADULT	JUV	UNK	TOTAL	ADULT	JUV	UNK	TOTAL
MURDER	3	0	0	3	2	0	0	2	1	0	0	1
FORCIBLE RAPE	3	1	0	4	2	0	0	2	0	0	0	0
ROBBERY	16	3	0	19	4	0	0	4	0	0	0	0
AGGRAVATED												
ASSAULT	69	5	0	74	25	0	0	25	2	0	1	3
BURGLARY	58	25	0	83	18	5	1	24	4	1	0	5
LARCENY-THEFT	280	35	2	317	50	3	0	53	8	1	0	9
AUTO THEFT	21	10	0	31	7	2	0	9	4	0	0	4
ARSON	2	2	0	4	3	0	0	3	1	1	0	2
TOTAL FOR												
PART I CRIMES	452	81	2	535	111	10	1	122	20	3	1	24
						1.10			12 9001	And and a second		
PART II CRIMES			- ALLER	CPELS-TE	1. The		Bi			12.		
MANSLAUGHTER BY											1	
NEGLIGENCE	3	0	0	3	1	0	0	1	0	0	0	0
OTHER ASSAULTS	505	56	6	567	179	25	3	207	34	2	1	37
FORGERY &								A STREAM				
COUNTERFEITING	69	0	0	69	18	0	0	18	10	0	0	10
FRAUD	491	1	8	500	58	0	4	62	76	0	7	83
EMBEZZLEMENT	9	0	0	9	1	0	0	1	0	0	0	0
STOLEN PROPERTY:												
BUYING, RECEIVING,												
POSSESSION	73	11	0	84	24	1	0	25	1	1	0	2
VANDALISM	62	18	0	80	13	8	0	21	4	1	4	9
WEAPONS: CARRYING,							-					- and and
POSSESSION, ETC.	30	1	0	31	10	0	0	10	6	0	0	6
PROSTITUTION &								Sec. 2				11.1
COMMERCIALIZED												1.2
VICE	1	0	0	1	0	0	0	0	0	0	0	0
SEX OFFENSES				Nº TOTAL								
(EXCEPT RAPE &												
PROSTITUTION)	38	9	2	49	5	0	0	5	1	1	0	2
NARCOTIC DRUG	20	9	2	49	5	0	0	5		- 1		
LAWS	731	29	6	766	125	7	2	134	71	1	12	84
GAMBLING	2	0	0	2	0	0	0	0	1	0	0	1
OFFENSES AGAINST	4	0		4	0	0		U	-			1000
FAMILY	180	1	7	188	41	0	3	44	12	0	1	13
DRIVING UNDER THE	160	1		100	41		5	44	12			15
INFLUENCE	711	22	0	733	97	2	0	99	82	3	0	85
LIQUOR LAWS	80	22	1	83	3	1	0	4	6	0	0	6
	485	6	1	492	69	0	0	69	20	0	0	20
DRUNKENNESS	485	0	1	492	09	U	- 0	09	20	V	V	20
DISORDERLY	157	14	2	172	34	8	0	42	8	0	0	8
CONDUCT	157	14	2	173	54	0	0	42	0	U		0
ALL OTHER OFFENSES	222	27	2	262	126	14	11	161	22	0	1	23
(EXCEPT TRAFFIC)	333	21	3	363	136	14		101	22	0	1	25
CURFEW & LOITERING			0	0	0	0		0	0	0	0	0
LAW VIOLATIONS	0	0	0	0	0	0	0	0	0	0	0	0
RUNAWAYS	1	12	0	13	0	3	0	3	U		0	U
TOTAL FOR	2.00	200	26	1.000	014	(0)	22	906	254	9	26	389
PART II CRIMES	3,961	209	36	4,206	814	69	23	900	354	9	20	202
momut contract		2001	201	4 741	onel	70	24	1.000	374	12	27	413
TOTAL CRIMES	4,413	290	38	4,741	925	79	24	1,028	5/4	12	21	415

	(Figures			m Data Pr	ovided by A			ffice of the	Courts)	MAR	ION	
			ISON	「「「「	1200	MAGO			-	MAR		
PART I CRIMES	ADULT	JUV	UNK	TOTAL	ADULT	JUV	UNK	TOTAL	ADULT	JUV	UNK	TOTAL
MURDER	2	1	0	3	1	0	0	1	4	0	0	4
FORCIBLE RAPE	4	0	0	4	1	0	1	2	1	0	0	1
ROBBERY	20	0	0	20	5	0	1	6	7	0	0	7
AGGRAVATED	-											1
ASSAULT	50	4	3	57	20	0	1	21	27	1	1	29
BURGLARY	55	15	1	71	48	0	4	52	12	1	4	17
LARCENY-THEFT	312	35	6	353	61	3	5	69	33	1	1	35
AUTO THEFT	20	3	0	23	5	1	2	8	4	0	0	4
ARSON	1	0	0	1	0	0	0	0	0	0	- 0	0
TOTAL FOR										- 22		1
PART I CRIMES	464	58	10	532	141	4	14	159	88	3	6	97
DIDAU CDU (DO										-		
PART II CRIMES												
MANSLAUGHTER BY						0	0	0		0	0	1
NEGLIGENCE	4	0	0	4	0	0	0	0	1	0	0	104
OTHER ASSAULTS	549	63	29	641	140	2	8	150	116	1	1	124
FORGERY &											2	17
COUNTERFEITING	117	3	1	121	4	0	2	6	44	1	2	47
FRAUD	570	3	212	785	15	1	5	21	350	0		359
EMBEZZLEMENT	13	0	2	15	0	0	0	0	1	0	0	1
STOLEN PROPERTY:												
BUYING, RECEIVING,	N STORE					1.129						
POSSESSION	110	19	4	133	23	0	5	28	14	1	0	15
VANDALISM	74	10	1	85	9	2	0	11	17	1	0	18
WEAPONS: CARRYING,				100	0.001							
POSSESSION, ETC.	33	0	2	35	10	1	0	11	5	0	0	5
PROSTITUTION &				1. S.S.								
COMMERCIALIZED		100										
VICE	0	1	0	1	0	0	0	0	0	0	0	0
SEX OFFENSES								A TRANSPORT				- dela
(EXCEPT RAPE &								a series and				
PROSTITUTION)	27	3	5	35	3	2	0	5	9	1	1	11
NARCOTIC DRUG										-		
LAWS	526	13	26	565	101	5	. 2	108	99	3	2	104
GAMBLING	1	0	0	1	0	0	0	0	0	0	0	0
OFFENSES AGAINST								Contraction of the second				
FAMILY	138	0	2	140	14	0	2	16	39	0	4	43
DRIVING UNDER THE												
INFLUENCE	881	13	7	901	172	2	1	175	264	4	4	272
LIQUOR LAWS	142	3	1	146	6	0	0	6	70	6	2	78
DRUNKENNESS	738	9	16	763	201	13	6	220	190	3	5	198
DISORDERLY	10 mm											
CONDUCT	383	28	24	435	21	0	1	22	64	1	3	68
ALL OTHER OFFENSES												
(EXCEPT TRAFFIC)	336	23	10	369	72	4	8	84	68	1	1	70
CURFEW & LOITERING			1.1	A DEC				1				
LAW VIOLATIONS	0	0	0	0	0	0	0	0	0	0	0	0
RUNAWAYS	0	14	0	14	0	0	0	0	0	0	0	0
TOTAL FOR								Sure la				
PART II CRIMES	4,642	205	342	5,189	791	32	40	863	1,351	29	34	1,414
											_	
TOTAL CRIMES	5,106	263	352	5,721	932	36	54	1,022	1,439	32	40	1,511
No	\$2											

	(Figures			m Data Pr	ovided by A			ffice of the	Courts)		ON	
A CONTRACTOR OF			SHALL			MAR		mamil	. DUT T	MAS		TOTAL
PART I CRIMES	ADULT	JUV	UNK	TOTAL	ADULT	JUV	UNK	TOTAL	ADULT	JUV	UNK	TOTAL
MURDER	1	0	0	1	1	0	0	1	1	0	0	1
FORCIBLE RAPE	1	1	1	3	0	0	0	0	3	0	0	3
ROBBERY	4	0	0	4	1	1	0	2	0	0	0	0
AGGRAVATED			10000					1. 1. 1. 1. 1. 1. 1. 1. 1. 1. 1. 1. 1. 1				
ASSAULT	9	1	0	10	17	1	2	20	25	2	0	27
BURGLARY	30	10	1	41	15	2	2	19	19	6	0	25
LARCENY-THEFT	46	8	1	55	29	1	0	30	32	7	1	40
AUTO THEFT	4	5	0	9	7	2	0	9	12	1	0	13
ARSON	0	0	0	0	0	0	1	1	1	3	0	4
TOTAL FOR			-					1		- 1000		
PART I CRIMES	95	25	3	123	70	7	5	82	93	19	1	113
										A Decision of the		
PART II CRIMES									12200		- P	-
MANSLAUGHTER BY									2	0	0	2
NEGLIGENCE	1	0	1	2	0	0	0	0	3	0	0	3
OTHER ASSAULTS	147	15	5	167	90	8	5	103	142	9	0	151
FORGERY &									20	0	0	20
COUNTERFEITING	27	0	1	28	2	0	0	2	38		0	38
FRAUD	303	1	18	322	25	0	6	31	154	1	22	177
EMBEZZLEMENT	23	0	1	24	1	0	1	2	0	0	0	0
STOLEN PROPERTY:												
BUYING, RECEIVING,								1.5	20			21
POSSESSION	20	1	1	22	9	0	6	15	28 20	2	0	31
VANDALISM	15	3	1	19	11	3	0	14	20	5	0	23
WEAPONS: CARRYING,									10			12
POSSESSION, ETC.	4	1	0	5	8	0	0	8	12	0	1	13
PROSTITUTION &												
COMMERCIALIZED						0		0	0	0	0	0
VICE	0	0	0	0	0	0	0	0	0	- 0		0
SEX OFFENSES				NEVEN				1000				
(EXCEPT RAPE &												
PROSTITUTION)	14	3	2	19	2	0	1	3	10	3	1	14
NARCOTIC DRUG	1		125					10				144
LAWS	168	17	4	189	36	4	0	40	135	8	1	144
GAMBLING	0	0	0	0	0	0	0	0	0	0	0	0
OFFENSES AGAINST									74			75
FAMILY	86	0	3	89	6	0	0	6	74	1	0	75
DRIVING UNDER THE					100			200	177			102
INFLUENCE	217	3	0	220	190	9	1	200	177	5	1	183
LIQUOR LAWS	3	1	0	4	2	0	0	2	12	1		
DRUNKENNESS	110	3	1	114	175	2	8	185	212	5	5	222
DISORDERLY	2/2					1.20						04
CONDUCT	26	4	2	32	28	3	1	32	77	6	1	84
ALL OTHER OFFENSES							-	50	10		,	54
(EXCEPT TRAFFIC)	49	4	3	56	50	1	7	58	49	4	1	54
CURFEW & LOITERING									0	0	0	0
LAW VIOLATIONS	0	0	0	0	0	0	0	0	0	0	0	0
RUNAWAYS	0	3	0	3	0	0	0	0	0	0	U	U
TOTAL FOR					(77	- 20	20	701	1.143	40	24	1 225
PART II CRIMES	1,213	59	43	1,315	635	30	36	701	1,143	48	34	1,225
	1 302			1.430	705	27	- 11	702	1 226	67	35	1,338
TOTAL CRIMES	1,308	84	46	1,438	705	37	41	783	1,236	07	55	1,550

	(Figures			m Data Pr	ovided by A			ffice of the	Courts)		000	
			ADE	· · · · ·	1	MENI				MER		
PART I CRIMES	ADULT	JUV	UNK	TOTAL	ADULT	JUV	UNK	TOTAL	ADULT	JUV	UNK	TOTAL
MURDER	3		0	3	0	0	0	0	0	0	0	0
FORCIBLE RAPE	0	1	0	- 1	0	0	0	0	1	0	0	1
ROBBERY	4	0	0	4	0	0	0	0	2	2	0	4
AGGRAVATED				1 3 3								
ASSAULT	32	2	0	34	0	1	2	3	16	0	0	16
BURGLARY	16	11	3	30	5	2	0	7	26	5	1	32
LARCENY-THEFT	36	2	2	40	4	1	1	6	46	4	0	50
AUTO THEFT	8	0	1	9	2	0	2	4	9	2	0	11
ARSON	2	0	0	2	1	0	0	1	0	0	0	0
TOTAL FOR									350 av 4			
PART I CRIMES	101	16	6	123	12	4	5	21	100	13	1	114
PART II CRIMES				Read and	in a final			AND SHIE		with the	18	1000
MANSLAUGHTER BY			-		T	1	1				1	
NEGLIGENCE	0	0	0	0	0	0	0	0	0	0	0	0
OTHER ASSAULTS	128	9	9	146	41	5	3	49	192	12	4	208
FORGERY &	120		- 1	140			-					
COUNTERFEITING	20	0	2	22	5	0	5	10	23	0	0	23
FRAUD	314	0	4	318	39	0	0	39	120	0	8	128
EMBEZZLEMENT	1	0	0	1	0	0	0	0	1	0	0	1
STOLEN PROPERTY:												N D M M
BUYING, RECEIVING,												
POSSESSION	10	0	1	11	4	0	1	5	6	1	1	8
VANDALISM	32	2	0	34	4	1	1	6	19	4	0	23
WEAPONS: CARRYING,	54	-		34								
POSSESSION, ETC.	13	1	0	14	1	0	0	1	5	0	0	5
PROSTITUTION &								and the second				1.50
COMMERCIALIZED				1.1.2.2			1					
VICE	0	0	0	0	0	0	0	0	0	0	0	0
SEX OFFENSES												
(EXCEPT RAPE &									1			
PROSTITUTION)	18	4	0	22	3	1	5	9	11	2	0	13
NARCOTIC DRUG	10	-						1				
LAWS	87	8	2	97	54	7	6	67	56	2	0	58
GAMBLING	1	0	0	1	0	0	0	0	0	0	0	0
OFFENSES AGAINST								1	1			
FAMILY	113	1	1	115	18	0	3	21	68	0	1	69
DRIVING UNDER THE												
INFLUENCE	252	2	1	255	50	0	0	50	112	3	0	115
LIQUOR LAWS	25	0	0	25	3	1	0	4	10	1	0	11
DRUNKENNESS	124		4	131	49	2	0	51	76	2	7	85
DISORDERLY		-						STO AND				198 18
CONDUCT	38	2	1	41	10	1	1	12	60	7	0	67
ALL OTHER OFFENSES			1									124
(EXCEPT TRAFFIC)	71	4	2	77	15	2	4	21	85	4	1	90
CURFEW & LOITERING												
LAW VIOLATIONS	0	1	0	1	0	0	0	0	0	0	0	0
RUNAWAYS	0	1	1	2	0	1	0	1	0	0	0	0
TOTAL FOR				1000				1000				
PART II CRIMES	1,247	38	28	1,313	296	21	29	346	844	38	22	904
TOTAL CRIMES	1,348	54	34	1,436	308	25	34	367	944	51	23	1,018

	(Figures			m Data Pr	ovided by a			ffice of the				
	122		CALFE			MONI				IONTG		
PART I CRIMES	ADULT	JUV	UNK	TOTAL	ADULT	JUV	UNK	TOTAL	ADULT	JUV	UNK	TOTAL
MURDER	1	0	0	1	1	0	0	1	1	0	0	1
FORCIBLE RAPE	2	0	0	2	2	1	0	3	3	0	1	4
ROBBERY	0	0	0	0	2	0	0	2	1	0	1	2
AGGRAVATED				The second								inerit to the
ASSAULT	7	0	0	7	15	2	0	17	16	0	0	16
BURGLARY	13	0	0	13	12	0	0	12	29	2	5	36
LARCENY-THEFT	11	1	1	13	33	4	0	37	46	14	4	64
AUTO THEFT	5	1	0	6	5	1	0	6	13	2	1	16
ARSON	0	0	0	0	1	0	0	1	4	0	0	4
TOTAL FOR												
PART I CRIMES	39	2	1	42	71	8	0	79	113	18	12	143
											-	
PART II CRIMES	1.5 . 1	10020	12,000	Le Tradis			100					
MANSLAUGHTER BY												
NEGLIGENCE	0	0	0	0	1	0	0	1	0	0	0	0
OTHER ASSAULTS	46	7	1	54	112	11	2	125	122	19	3	144
FORGERY &												
COUNTERFEITING	4	0	0	4	20	0	1	21	53	0	3	56
FRAUD	68	0	15	83	56	0	3	59	464	1	98	563
EMBEZZLEMENT	4	0	1	5	1	0	0	1	10	0	1	11
STOLEN PROPERTY:												
BUYING, RECEIVING,												
POSSESSION	3	1	0	4	17	0	0	17	22	4	5	31
VANDALISM	13	1	1	15	11	2	0	13	21	1	1	23
WEAPONS: CARRYING,		1 — A						1000				
POSSESSION, ETC.	9	1	0	10	7	0	1	8	10	0	0	10
PROSTITUTION &		- 1		10		0				-		1000
COMMERCIALIZED	h											
VICE	0	0	0	0	0	0	0	0	0	0	0	0
SEX OFFENSES			-									
(EXCEPT RAPE &				10.00								
PROSTITUTION)	0			0	3	0	0	3	12	2	5	19
	8	1	0	9		0		3	12	4	5	17
NARCOTIC DRUG	44	0		45	74	1	2	77	68	11	4	83
LAWS GAMBLING	44	0	1	45	0	0	0	0	0	0	0	0
	0	0	0	0	- 0	0		0	U			U
OFFENSES AGAINST	14	0	0	14	26	0	1	27	17	0	2	19
FAMILY	14	0		14	20	U	- 1	21	17	U	-	17
DRIVING UNDER THE	50			50	65	2	0	67	156	4	0	160
INFLUENCE	59	0	0	59	8	2	0	9	27	4	0	31
LIQUOR LAWS	2	1		3		12.42			327	4	9	340
DRUNKENNESS	20	2	0	22	125	2	1	128	321	4	9	540
DISORDERLY				25	47		0	49	75	2	2	79
CONDUCT	23	2	0	25	47	2	0	49	15	2	2	13
ALL OTHER OFFENSES	24			20	22	0		24	07	19	15	121
(EXCEPT TRAFFIC)	36	2	0	38	33	0	1	34	97	19	15	131
CURFEW & LOITERING											0	0
LAW VIOLATIONS	0	0	0	0	0	0	0	0	0	0	0	0
RUNAWAYS	0	2	0	2	0	0	0	0	0	2	1	5
TOTAL FOR	3243234	7983	gross be	in the second		Sec. 1						1.000
PART II CRIMES	353	20	19	392	606	21	12	639	1,481	73	149	1,703
												1 214
TOTAL CRIMES	392	22	20	434	677	29	12	718	1,594	91	161	1,846

	(Figures			m Data Pr	ovided by a			ffice of the	Courts)			
			RGAN			MUHLEN				NEL		
PART I CRIMES	ADULT	JUV	UNK	TOTAL	ADULT	JUV	UNK	TOTAL	ADULT	JUV	UNK	TOTAL
MURDER	0	0	0	0	0	0	0	0	0	0	0	0
FORCIBLE RAPE	0	1	0	1	2	1	1	4	4	0	0	4
ROBBERY	4	0	0	4	0	1	0	1	13	7	0	20
AGGRAVATED												
ASSAULT	5	1	2	8	22	1	0	23	30	6	0	36
BURGLARY	10	5	0	15	23	5	2	30	63	15	1	79
LARCENY-THEFT	12	1	1	14	91	11	3	105	41	20	7	68
AUTO THEFT	3	2	0	5	10	1	0	11	9	3	0	12
ARSON	7	2	0	9	1	0	0	1	1	0	0	1
TOTAL FOR				1.3122				224				NTRACE!
PART I CRIMES	41	12	3	56	149	20	6	175	161	51	8	220
I AIGT T CITIMES			-		1.0		-					
PART II CRIMES		72.2	1.023		South No.			1200		1000	Sec.	
MANSLAUGHTER BY			I	ET NE ST			1			1		
NEGLIGENCE	0	0	0	0	0	0	0	0	0	0	0	0
OTHER ASSAULTS	67	4	0	71	239	15	5	259	251	37	34	322
FORGERY &	07											
COUNTERFEITING	13	0	0	13	28	0	0	28	76	2	2	80
FRAUD	130	0	20	150	372	0	35	407	824	1	633	1,458
EMBEZZLEMENT	2	0	0	2	2	0	0	2	22	0	8	30
STOLEN PROPERTY:		v		-	-		-					
BUYING, RECEIVING,												20 1
POSSESSION	6	1	2	9	16	0	0	16	19	3	1	23
VANDALISM	4	1	0	5	41	4	3	48	41	10	15	66
WEAPONS: CARRYING,	4	- 1		5	41	4		40	41	10	15	00
POSSESSION, ETC.	8	0	1	9	17	1	0	18	21	3	0	24
	٥	0	1	y	17	1		10	21	5	-	
PROSTITUTION &												
COMMERCIALIZED	0	0	0	0	0	0	0	0	0	0	0	0
VICE	0	0	0	0	0	0		U	0	0		0
SEX OFFENSES				F				-				
(EXCEPT RAPE &			2	7	15	3	0	18	19	4	4	27
PROSTITUTION)	4	1	2	1	15	2	0	10	19	4	4	21
NARCOTIC DRUG	0.5	-		101	288	-	12	305	301	28	4	333
LAWS	95	5	1	101		5	0	303	0	20	0	0
GAMBLING	0	0	0	0	0	0	0	0	0	0		U
OFFENSES AGAINST	20		5	21	20	0		29	166	0	16	182
FAMILY	30	0	1	31	28	0	1	29	100	U	10	102
DRIVING UNDER THE				100	070	2		200	460	5	1	466
INFLUENCE	144	2	4	150	276	3	1	280	62	7		400
LIQUOR LAWS	25	2	0	27	10	0	2	12			0	
DRUNKENNESS	55	4	1	60	133	1	2	136	360	2	2	367
DISORDERLY				1					0.0	10		120
CONDUCT	6	0	0	6	77	6	3	86	92	12	28	132
ALL OTHER OFFENSES	1								100			105
(EXCEPT TRAFFIC)	40	7	7	54	279	1	18	298	106	8	11	125
CURFEW & LOITERING						1.00						
LAW VIOLATIONS	0	0	0	0	0	0	0	0	0	0	0	0
RUNAWAYS	0	0	0	0	0	1	0	1	0	10	0	10
TOTAL FOR								- Contractor	150000	00000		
PART II CRIMES	629	27	39	695	1,821	40	82	1,943	2,820	132	762	3,714
TOTAL CRIMES	670	39	42	751	1,970	60	88	2,118	2,981	183	770	3,934

200								AND J				
	(I Igures		IOLAS	III Duta II	ornaca of I	OH				OLDI	HAM	10-10-10-
PART I CRIMES	ADULT	JUV	UNK	TOTAL	ADULT	JUV	UNK	TOTAL	ADULT	JUV	UNK	TOTAL
MURDER	0		0	0	1	0	0	1	2	0	0	2
FORCIBLE RAPE	0	0	0	0	5	0	1	6	1	0	0	1
ROBBERY	0	0	0	0	0	0	0	0	8	2	0	10
AGGRAVATED												
ASSAULT	6	0	0	6	16	0	0	16	19	0	2	21
BURGLARY	6	2	0	8	21	4	2	27	31	9	0	40
LARCENY-THEFT	6	1	0	7	57	3	1	61	50	4	14	68
AUTO THEFT	3	0	0	3	1	1	0	2	7	1	0	8
ARSON	0	0	0	0	6	1	0	7	0	4	0	4
TOTAL FOR				1.51						5		
PART I CRIMES	21	3	0	24	107	9	4	120	118	20	16	154
							G			_		
PART II CRIMES	0.00		1.1	A SALE IS	a share			and a staff	1968.9274	Dia Chi		and and the
MANSLAUGHTER BY												
NEGLIGENCE	0	0	0	0	0	1	0	1	0	0	0	0
OTHER ASSAULTS	40	3	1	44	157	14	5	176	143	24	16	183
FORGERY &												
COUNTERFEITING	5	0	0	5	22	0	1	23	24	1	1	26
FRAUD	33	0	34	67	205	1	39	245	158	0	54	212
EMBEZZLEMENT	5	0	0	5	2	0	0	2	2	0	2	4
STOLEN PROPERTY:												×
BUYING, RECEIVING,	200				2012	100						
POSSESSION	4	0	0	4	25	0	0	25	7	0	2	9
VANDALISM	5	1	0	6	17	4	2	23	12	2	3	17
WEAPONS: CARRYING,			5.180									12
POSSESSION, ETC.	3	0	0	3	14	0	0	14	13	0	0	13
PROSTITUTION &												2.5
COMMERCIALIZED										0	0	0
VICE	0	0	0	0	0	0	0	0	0	0	0	0
SEX OFFENSES				(- <u>-</u>			1	-				
(EXCEPT RAPE &	1. C								6720			
PROSTITUTION)	5	1	0	6	18	2	3	23	14	2	0	16
NARCOTIC DRUG	842		1					105	105			105
LAWS	51	3	1	55	190	3	4	197	185	4	6	195
GAMBLING	0	0	0	0	0	0	0	0	0	0	0	0
OFFENSES AGAINST								25	0.5		-	02
FAMILY	11	0	0	11	35	0	0	35	85	0	7	92
DRIVING UNDER THE								215	276	9	2	286
INFLUENCE	82	2	1	85	211	4	0	215	275 19	9	0	280
LIQUOR LAWS	9		0	10	10	2	1	13				104
DRUNKENNESS	71	2	1	74	113	1	4	118	103	0	1	104
DISORDERLY	10			22	17	-	0	24	17	5	8	30

TOTAL CRIMES	391	20	45	456	1,223	52	71	1,346	1,258	81	129	1,468
	1			CONTRACTOR OF THE								

1,116

CONDUCT

ALL OTHER OFFENSES

CURFEW & LOITERING

(EXCEPT TRAFFIC)

LAW VIOLATIONS

PART II CRIMES

RUNAWAYS

TOTAL FOR

1,226

б

1,314

1,140

Concerning with a start of the	(Figures			m Data Pr	ovided by .			office of the	Courts)	DENIN	FTON	and the second second
			WEN	mamur	t in the	OWSI		TOTAL	ADUUT	PENDL		TOTAL
PART I CRIMES	ADULT	JUV	UNK	TOTAL	ADULT	JUV	UNK	TOTAL	ADULT	JUV	UNK	TOTAL
MURDER	1	0		1	1	0		1		0		0
FORCIBLE RAPE	0			0		0		0		0		2
ROBBERY	0	0	0	0	1	0	0	1	1	0	0	1
AGGRAVATED		1	(J						1	1 -		
ASSAULT	4			4	10	0		10		2		14
BURGLARY	14			19	14	0		14		13		40
LARCENY-THEFT	3			8		1	4	30		2		10
AUTO THEFT	1	0		1	7	3		10	-	2		7
ARSON	2	0	0	2	0	0	0	0	1	3	0	4
TOTAL FOR		(E J				1			1		
PART I CRIMES	25	9	1	35	58	4	4	66	56	22	0	78
PART II CRIMES	13 010-	a						Sister Later	(ALCONT)		OR TEL	198
MANSLAUGHTER BY		\square		T	T	1						
NEGLIGENCE	1	0	0	1	0	0	0	0	0	0	0	0
OTHER ASSAULTS	42	14	1	57	56	5	7	68	81	11	4	96
FORGERY &												
COUNTERFEITING	6	0	0	6	6	0	0	6	2	0	0	2
FRAUD	54			69	4	0		13	135	0	24	159
EMBEZZLEMENT	4	0	1	5	1	0		1	0	0		0
STOLEN PROPERTY:		<u> </u>	-+									Section 1
BUYING, RECEIVING,	[]	()	(I			I	i = 1			1 7	(I	
POSSESSION	2	1 1	0	3	9	4	1	14	12	2	0	14
VANDALISM	8	1	0	9	11	0		11	5	3		8
WEAPONS: CARRYING,			-									12
POSSESSION, ETC.	0	0	0	0	3	0	0	3	7	0	0	7
PROSTITUTION &	<u> </u>	$ \rightarrow $	-							<u> </u>		
COMMERCIALIZED	i – 1	()	(I		(T		(I			(1	
VICE	0	0	0	0	0	0	0	0	0	0	0	0
SEX OFFENSES	~ Ť		-									
(EXCEPT RAPE &	[]	()	c = 1			1	i = 1		(J	/ · · · · · · · ·	(J	
PROSTITUTION)	7	1 2	0	0	0	1	0	1	5	0	0	5
A STATUTE A RECEIPTION OF A STATUTE AND A	1	2		9	0							
NARCOTIC DRUG	25	1 1	1 1	20	53	6	1 2	61	81	10	1	92
LAWS	25	3	1	29	53	6		01	0	0		0
GAMBLING	0	0		0	0							
OFFENSES AGAINST	50	0	1 1	53	11	0	22	33	42	0	0	42
FAMILY	30	0	3			0			42			
DRIVING UNDER THE INFLUENCE	63	1	1	65	87	7	1	95	140	4	1	145
	26		0	27	2	0		2		5		145
LIQUOR LAWS	39			41	81	1	2	84		3		86
DRUNKENNESS	25		1	41	01			04	15			00
DISORDERLY	17			21	22		1 10	41	28	9	2	39
CONDUCT	17	4	0	21	22		18	41	20			55
ALL OTHER OFFENSES	21			26	25	0	20	54	60	9	5	74
(EXCEPT TRAFFIC)	31	3	2	36	25	0	29	34	00			/4
CURFEW & LOITERING		1	1			0		0	0	0	0	0
LAW VIOLATIONS	0			0	0	0		0		1		1
RUNAWAYS	0	0	0	0	0	0	0	0	0			
TOTAL FOR	1	1	1			25	6	107	100	57	1	704
PART II CRIMES	375	31	25	431	371	25	91	487	685	57	42	784
TOTAL CRIMES	400	40	26	466	429	29	95	553	741	79	42	862
TOTAL CRIMES	400	40	201	100	1671							

	(Figures			m Data Pr	ovided by A			fice of the	Courts)			
	生電弧管		RRY		4	PIK		144 F 1-24		POW		
PART I CRIMES	ADULT	JUV	UNK	TOTAL	ADULT	JUV	UNK	TOTAL	ADULT	JUV	UNK	TOTAL
MURDER	7	0	0	7	4	0	1	5	1	0	0	1
FORCIBLE RAPE	1	1	0	2	5	0	0	5	2	0	0	2
ROBBERY	12	2	0	14	13	0	0	13	6	2	3	11
AGGRAVATED								A THE STATE	-			
ASSAULT	38	5	2	45	61	5	12	78	17	3	3	23
BURGLARY	49	7	3	59	71	4	19	94	36	0	6	42
LARCENY-THEFT	259	13	18	290	339	23	99	461	52	7	6	65
AUTO THEFT	18	5	10	24	23	3	10	36	15	3	0	18
ARSON	4	1	1	6	3	1	0	4	10	0	1	2
TOTAL FOR	4	1	- 1	0		1				-		
	388	34	25	447	519	36	141	696	130	15	19	164
PART I CRIMES	200	54	25		519	50	141	090	150	15	17	104
PART II CRIMES				No.		36.75	3	REL TO DE				
MANSLAUGHTER BY		1	1					1				
NEGLIGENCE	0	0	0	0	1	0	0	1	0	0	0	0
OTHER ASSAULTS	384	45	16	445	465	60	533	1,058	140	22	14	176
FORGERY &	501			1.10				-,				
COUNTERFEITING	57	0	3	60	51	1	24	76	64	1	13	78
FRAUD	77	0	9	86	105	2	213	320	258	0	38	296
EMBEZZLEMENT	10	1	2	13	6	0	18	24	29	0	4	33
STOLEN PROPERTY:	10		-	15							-	
BUYING, RECEIVING,												
POSSESSION	45	1	3	49	45	2	24	71	19	2	1	22
VANDALISM	42	6	1	49	35	10	60	105	23	5	0	28
WEAPONS: CARRYING,	42			47	55	10	00	105				
POSSESSION, ETC.	9	0	0	9	31	0	1	32	10	0	1	11
PROSTITUTION &	9			,	51			52	10			
COMMERCIALIZED			1									
VICE	0	0	0	0	0	0	0	0	0	0	0	0
SEX OFFENSES	0		0	0		U						
(EXCEPT RAPE &												
PROSTITUTION)								10	-			-
	21	1	3	25	14	1	4	19	7	0	0	7
NARCOTIC DRUG								100	120	17	10	160
LAWS	277	9	44	330	430	33	25	488	139	17	12	168
GAMBLING	1	0	0	1	0	- 0	0	0	0	0	0	0
OFFENSES AGAINST												70
FAMILY	95	0	5	100	79	2	15	96	72	0	6	78
DRIVING UNDER THE									100			104
INFLUENCE	477	9	6	492	1,082	24	8	1,114	186	4	4	194
LIQUOR LAWS	52	5	1	58	52	4	0	56	8	0	0	8
DRUNKENNESS	540	13	10	563	810	19	15	844	156	3	3	162
DISORDERLY						1214-5						
CONDUCT	174	11	17	202	126	11	97	234	38	16	3	57
ALL OTHER OFFENSES					Laure 1	in the second	-					
(EXCEPT TRAFFIC)	153	5	6	164	142	13	161	316	42	6	10	58
CURFEW & LOITERING												
LAW VIOLATIONS	0	0	0	0	0	0	0	0	0	0	0	0
RUNAWAYS	0	6	0	6	0	7	0	7	0	0	0	0
TOTAL FOR												Sec.
PART II CRIMES	2,414	112	126	2,652	3,474	189	1,198	4,861	1,191	76	109	1,376
TOTAL CRIMES	2,802	146	151	3,099	3,993	225	1,339	5,557	1,321	91	128	1,540
						0.25					6	

	(Figures			m Data Pr	ovided by A			ffice of the			NOTE AND TO D	
	Starson P		ASKI			ROBER				ROCKC		
PART I CRIMES	ADULT	JUV	UNK	TOTAL	ADULT	JUV	UNK	TOTAL	ADULT	JUV	UNK	TOTAL
MURDER	2	0	0	2	0	0	0	0	1	0	0	1
FORCIBLE RAPE	7	2	2	11	0	1	0	1	5	0	0	5
ROBBERY	24	1	0	25	0	0	0	0	6	1	0	7
AGGRAVATED			*******	1. C. S. C. C.				1				S. Standard
ASSAULT	34	0	0	34	2	0	0	2	17	1	1	19
BURGLARY	65	13	2	80	9	2	0	11	18	0	0	18
LARCENY-THEFT	229	19	3	251	0	0	0	0	31	0	0	31
AUTO THEFT	14	4	0	18	0	0	0	0	9	0	0	9
ARSON	2	0	0	2	0	0	0	0	1	0	0	1
TOTAL FOR												
PART I CRIMES	377	39	7	423	11	3	0	14	88	2	1	91
									-			
PART II CRIMES	SIL			Sector Sector	DEUR		14 - 1 - 14 -					ST LEAST
MANSLAUGHTER BY			1	1000		1						AT A STATE
NEGLIGENCE	3	0	0	3	0	0	0	0	0	0	0	0
OTHER ASSAULTS	254	29	2	285	8	2	0	10	124	24	5	153
FORGERY &	201		-	205								
COUNTERFEITING	54	3	2	59	3	0	0	3	26	0	0	26
FRAUD	353	0	10	363	5	0	1	6	110	0	17	127
EMBEZZLEMENT	9	0	1	10	0	0	0	0	7	0	0	7
STOLEN PROPERTY:				10						-		
BUYING, RECEIVING,				17233	43							
POSSESSION	56	0	0	56	0	0	0	0	22	0	0	22
VANDALISM	31	5	0	36	2	1	0	3	17	3	1	21
WEAPONS: CARRYING,	51	5	V	50		- 1		2	17			21
POSSESSION, ETC.	38	0	0	38	0	0	0	0	22	1	0	23
PROSTITUTION &	20	0		20		U	U	U	22			45
COMMERCIALIZED												
VICE	0	0	0	0	0	0	0	0	1	0	0	1
SEX OFFENSES	U	0	V	U				Ű				
(EXCEPT RAPE &				1-1-1-1-1				1 11 2 3 4				
PROSTITUTION)				10					2	0	0	2
A CONTRACTOR OF STATE OF STATE	16	2	0	18	1	0	0	1	2	0		2
NARCOTIC DRUG	251	10		200				(180	8	9	206
LAWS	351	10	8	369	6	0	0	6	189	0	0	200
GAMBLING	0	0	0	0	0	0	0	0	0	0	0	0
OFFENSES AGAINST						0		2	16	0	0	16
FAMILY	111	0	8	119	3	0	0	3	16	0	0	10
DRIVING UNDER THE								10	202			200
INFLUENCE	543	13	3	559	14	1	0	15	302	5	1	308
LIQUOR LAWS	10	1	0	11	0	0	0	0	11	0	0	11
DRUNKENNESS	406	7	2	415	6	0	0	6	119	1	2	122
DISORDERLY		200										
CONDUCT	99	11	3	113	2	2	1	5	39	4	9	52
ALL OTHER OFFENSES		tintos.										
(EXCEPT TRAFFIC)	369	38	10	417	7	1	2	10	136	2	3	141
CURFEW & LOITERING								1				
LAW VIOLATIONS	0	0	0	0	0	0	0	0	0	0	0	0
RUNAWAYS	0	9	0	9	0	0	0	0	0	1	0	1
TOTAL FOR									10000			
PART II CRIMES	2,703	128	49	2,880	57	7	4	68	1,143	49	47	1,239
									1			
TOTAL CRIMES	3,080	167	56	3,303	68	10	4	82	1,231	51	48	1,330

**

	(Figures			m Data Pr	ovided by A			fice of the	Courts)	800		
	and the second		WAN			RUSS				SCO		TOTIL
PART I CRIMES	ADULT	JUV	UNK	TOTAL	ADULT	JUV	UNK	TOTAL	ADULT	JUV	UNK	TOTAL
MURDER	0	0	0	0	3	0	0	3	1	0	0	1
FORCIBLE RAPE	1	0	1	2	1	1	0	2	7	1	1	9
ROBBERY	0	0	0	0	1	1	0	2	4	0	0	4
AGGRAVATED						vel						
ASSAULT	4	0	1	5	22	2	2	26	25	0	0	25
BURGLARY	19	5	1	25	35	13	2	50	26	8	2	36
LARCENY-THEFT	43	13	5	61	61	6	3	70	67	11	1	79
AUTO THEFT	11	2	2	15	14	1	0	15	7	5	0	12
ARSON	3	0	0	3	0	0	0	0	3	1	0	4
TOTAL FOR								100				1000
PART I CRIMES	81	20	10	- 111	137	24	7	168	140	26	4	170
									Ted and		-	1000
PART II CRIMES		-	10000000	10-00			1				-	
MANSLAUGHTER BY								. 0	0	0	1	1
NEGLIGENCE	0	0	0	0	0	0	0		174	39	5	218
OTHER ASSAULTS	131	6	8	145	191	13	4	208	1/4	39	5	210
FORGERY &			-		24			20	50		0	62
COUNTERFEITING	39	1	5	45	36	0	3	39	58	4	58	
FRAUD	292	1	37	330	91	0	7	98	289	4		351
EMBEZZLEMENT	2	0	0	2	1	0	0	1	3	- 1	1	5
STOLEN PROPERTY:				in and				States of the				1
BUYING, RECEIVING,				-	20			24	20		0	24
POSSESSION	24	2	2	28	32	0	2	34 29	20	4	0	24
VANDALISM	11	1	5	17	27	0	- 2	29	17	10	U	21
WEAPONS: CARRYING,								10	10			16
POSSESSION, ETC.	11	0	0	11	8	2	0	10	15	1	0	10
PROSTITUTION &												
COMMERCIALIZED							0	0	4	0	0	4
VICE	0	0	0	0	0	0	0	0	4			4
SEX OFFENSES												
(EXCEPT RAPE &										-		24
PROSTITUTION)	9	3	2	14	8	2	2	12	29	5	0	34
NARCOTIC DRUG								1.50	100		2	170
LAWS	200	3	15	218	136	4	18	158	163	12	3	178
GAMBLING	0	0	0	0	0	0	0	0	0	0	0	0
OFFENSES AGAINST											-	117
FAMILY	36	0	5	41	73	0	17	90	113	2	2	117
DRIVING UNDER THE					100			104	225	2		246
INFLUENCE	345		6	354	186	4	4	194	335	2	9	346
LIQUOR LAWS	71	1	15	87	12	0	0	12	3	1	5	282
DRUNKENNESS	377	5	15	397	194	5	2	201	277	0	2	282
DISORDERLY									06	21		110
CONDUCT	43	3	6	52	59	2	0	61	86	21	3	110
ALL OTHER OFFENSES								04	02	6		102
(EXCEPT TRAFFIC)	89	3	19	111	76	4	4	84	93	6	4	103
CURFEW & LOITERING				0		0		0	0	0	0	0
LAW VIOLATIONS	0	0	0	0	0	0	0	0	0	5	0	5
RUNAWAYS	0	3	0	3	0	1	0	1	0	3	0	J
TOTAL FOR	1 (00	26	1.40	1.057	1 120	27	65	1,232	1,679	117	91	1,887
PART II CRIMES	1,680	35	140	1,855	1,130	37	65	1,232	1,079	117	91	1,007
TOTAL ODDATES	1.761	55	150	1,966	1,267	61	72	1,400	1,819	143	95	2,057
TOTAL CRIMES	1,761	33	150	1,900	1,207	01	14	1,400	1,019	173	15	2,001

	(Figures		LBY	m Data Pr	ovided by A	SIMPS		fice of the	Courts)	SPEN	CER	and the second
DADTICDIMES	ADULT	JUV	UNK	TOTAL	ADULT	JUV	UNK	TOTAL	ADULT	JUV	UNK	TOTAL
PART I CRIMES MURDER		1	0	101AL 5	ADULI 0	0	0	0	0	0	0	0
FORCIBLE RAPE	4	1	1	5	1	0	0	1	0	0	0	0
ROBBERY	13	0	0	13	7	0	0	7	0	0	0	0
AGGRAVATED	15	0	U	15		0	V	'	0	U		0
ASSAULT	22	1	2	25	19	0	0	19	2	1	0	3
BURGLARY	39	3	2	44	24	0	0	24	14	3	0	17
LARCENY-THEFT	100	21	6	127	67	1	0	68	3	3	0	6
AUTO THEFT	100	3	0	127	7	0	0	7	4	2	1	7
ARSON				500				0	0	0	0	0
	0	0	1	1	0	0	0	0	0		0	0
TOTAL FOR PART I CRIMES	194	30	12	236	125	1	0	126	23	9	1	33
PART II CRIMES				in participa		1 STA			Nº S		Maria	
MANSLAUGHTER BY				1941 J								
NEGLIGENCE	0	0	0	0	1	0	0	1	0	0	0	0
OTHER ASSAULTS	104	16	4	124	166	8	3	177	46	6	26	78
FORGERY &	5 5 TO 10 10 10 10 10 10 10 10 10 10 10 10 10											
COUNTERFEITING	28	1	2	31	34	0	0	34	2	0	2	4
FRAUD	180	0	76	256	84	1	58	143	40	0	43	83
EMBEZZLEMENT	9	0	2	11	6	0	0	6	2	0	1	3
STOLEN PROPERTY: BUYING, RECEIVING, POSSESSION	10	3	0	13	23	0	0	23	3	0	1	4
VANDALISM	23	2	1	26	16	2	1	19	4	2	0	6
WEAPONS: CARRYING,	23	4	- 1	20	10	2		17			-	
POSSESSION, ETC.	8	0	1	9	19	0	0	19	1	0	0	1
PROSTITUTION &												1
COMMERCIALIZED				THURSDAY -				1				
VICE	0	0	0	0	1	0	0	1	0	0	0	0
SEX OFFENSES (EXCEPT RAPE & PROSTITUTION)	20	0	4	24	7	1	1	9	5	1	0	6
NARCOTIC DRUG												
LAWS	148	9	2	159	239	3	1	243	53	6	4	63
GAMBLING	0	0	1	1	2	0	0	2	0	0	0	0
OFFENSES AGAINST FAMILY	51	0	4	55	71	0	0	71	19	0	19	38
DRIVING UNDER THE												
INFLUENCE	301	3	6	310	212	5	0	217	114	1	1	116
LIQUOR LAWS	20	0	0	20	10	1	0	11	13	2	2	17
DRUNKENNESS	208	3	19	230	106	0	0	106	96	9	4	109
DISORDERLY												10000
CONDUCT	29	6	2	37	32	4	1	37	11	2	9	22
ALL OTHER OFFENSES (EXCEPT TRAFFIC)	94	4	8	106	106	2	2	110	22	1	10	33
CURFEW & LOITERING						-						
LAW VIOLATIONS	0	0	0	0	0	0	0	0	0	0	0	0
RUNAWAYS	0	1	0	1	0	2	0	2	0	0	0	0
TOTAL FOR												
PART II CRIMES	1,233	48	132	1,413	1,135	29	67	1,231	431	30	122	583
TOTAL CRIMES	1,427	78	144	1,649	1,260	30	67	1,357	454	39	123	616

	(Figures	1.4.9.9.112.5.1.2.5.3.1	CINE OF STREET	m Data Pr	ovided by A		the second second second	fice of the	Courts)		22	
	1100000		LOR			TOD				TRI		
PART I CRIMES	ADULT	JUV	UNK	TOTAL	ADULT	JUV	UNK	TOTAL	ADULT	JUV	UNK	TOTAL
MURDER	2	0	0	2	2	0	0	2	0	0	0	0
FORCIBLE RAPE	3	1	0	4	0	0	0	0	2	0	0	2
ROBBERY	5	0	0	5	3	0	0	3	1	0	0	1
AGGRAVATED		-										
ASSAULT	20	3	0	23	13	1	1	15	10	0	0	10
BURGLARY	19	10	0	29	9	i	0	10	13	1	0	14
LARCENY-THEFT	93	9	0	102	18	2	0	20	16	0	0	16
AUTO THEFT	9	2	0	11	4	0	0	4	2	0	0	2
ARSON	2	3	0	5	0	0	0	0	2	0	0	2
TOTAL FOR												
PART I CRIMES	153	28	0	181	49	4	1	54	46	1	0	47
PART II CRIMES			T T COL					一一首要				
MANSLAUGHTER BY		1			1							
NEGLIGENCE	1	0	0	1	0	0	0	0	0	0	0	0
OTHER ASSAULTS	126	18	1	145	49	1	5	55	64	7	1	72
FORGERY &	120	10		1.10								
COUNTERFEITING	24	0	0	24	11	0	0	11	11	0	0	11
FRAUD	379	1	12	392	67	1	2	70	87	0	11	98
EMBEZZLEMENT	2	0	1	3	4	0	0	4	7	0	0	7
STOLEN PROPERTY:				5		-						THE PARTY
BUYING, RECEIVING,				1.1.1				1				200
POSSESSION	22	3	0	25	18	0	1	19	5	0	0	5
VANDALISM	11	1	0	12	10	1	0	11	5	5	1	11
WEAPONS: CARRYING,	11			12	10					-		
POSSESSION, ETC.	5	0	0	5	11	0	0	11	1	0	0	1
PROSTITUTION &	5	0		5	11	U		11				
COMMERCIALIZED				1000								
VICE	0	0	0	0	0	0	0	0	0	0	0	0
SEX OFFENSES	U	0	U	0		V		v	-	v	-	-
(EXCEPT RAPE &								2				
PROSTITUTION)	10	1	0	11	0	0	0	0	5	0	0	5
NARCOTIC DRUG	10	- 1	U	11	0	U		U				
LAWS	81	6	2	89	128	5	4	137	109	5	1	115
	0	0	0	0	0	0	0	0	0	0	0	0
GAMBLING	0	0	0	0	0	0	0	0	U	U	0	
OFFENSES AGAINST	26		1	27	38	0	0	38	29	0	1	30
FAMILY	20	0	1	21	30	0		30	27	0	1	50
DRIVING UNDER THE	149	6	1	156	113	3	2	118	159	5	0	164
INFLUENCE	43	6 4	1	47	5	0	0	5	5	0	0	5
LIQUOR LAWS			3		- Ch			58	70	2	1	73
DRUNKENNESS	225	4	3	232	54	3	1	38	10	2	1	15
DISORDERLY						2		25	26	2	5	33
CONDUCT	27	2	0	29	21	3	1	25	20	2	3	33
ALL OTHER OFFENSES	101			100	17			50	45		3	52
(EXCEPT TRAFFIC)	104	2	2	108	47	1	4	52	45	4	3	52
CURFEW & LOITERING								0		0	0	0
LAW VIOLATIONS	0	0	0	0	0	0	0	0	0	0	0	0
RUNAWAYS	0	4	0	4	0	0	0	0	0	0	0	0
TOTAL FOR							-		(00)	20	24	(0)
PART II CRIMES	1,235	52	23	1,310	576	18	20	614	628	30	24	682
The second second second second									(8)	21	24	700
TOTAL CRIMES	1,388	80	23	1,491	625	22	21	668	674	31	24	729

	(Figures			m Data Pr	rovided by A	Particular and the second second		ffice of the	Courts)	NV 1 T	DOM	
and the second	Stand's as		MBLE			UNIC				WAR		moment
PART I CRIMES	ADULT	JUV	UNK	TOTAL	ADULT	JUV	UNK	TOTAL	ADULT	JUV	UNK	TOTAL
MURDER	0	0	0	0		0		0		0	0	5
FORCIBLE RAPE	0		0	0		0		2		0	0	7
ROBBERY	0	0	0	0	3	2	0	5	38	8	0	46
AGGRAVATED						!				()		
ASSAULT	7	0	2	9	22	6		29		8	0	78
BURGLARY	8	4	0	12	18	10		28		10	1	75
LARCENY-THEFT	4	0	0	4		6		52		46		482
AUTO THEFT	3	1	1	5		2		9		6		28
ARSON	0		0	0	5	0	0	5	5	0	0	5
TOTAL FOR				1.3.3.5								
PART I CRIMES	22	5	3	30	103	26	1	130	636	78	12	726
			h									114
PART II CRIMES		and the second									122.2	- active and
MANSLAUGHTER BY												
NEGLIGENCE	0	0	0	0	0	0	0	0	0	0	0	0
OTHER ASSAULTS	39	2	16	57	158	19	0	177	595	41	30	666
FORGERY &												
COUNTERFEITING	10	0	0	10	16	0	0	16	111	0	3	114
FRAUD	6	0	42	48	138	0	75	213	444	1	145	590
EMBEZZLEMENT	2	0	1	3	2	0		2	7	0	4	11
STOLEN PROPERTY:						1						12222
BUYING, RECEIVING,		6]					(
POSSESSION	8	1	0	9	5	1	0	6	97	5	1	103
VANDALISM	3	2	4	9	12	3		16	49	9	5	63
WEAPONS: CARRYING,												
POSSESSION, ETC.	1	0	0	1	6	1	0	7	59	3	2	64
PROSTITUTION &										1		and the second
COMMERCIALIZED		[]					6		1			
VICE	0	0	0	0	0	0	0	0	4	0	0	4
SEX OFFENSES												
(EXCEPT RAPE &		1 1			1		(T					
PROSTITUTION)	7	0	T	8	13	0	0	13	26	7	0	33
NARCOTIC DRUG	1	0		0	15			15	20			55
LAWS	19	2	2	23	176	8	0	184	856	35	14	905
GAMBLING	0	0	0	0	0	0		0	0	0	0	0
	U	V	0					0				
OFFENSES AGAINST	21	0		25	66	0	0	66	142	1	9	152
FAMILY DRIVING UNDER THE	21	0	4	25	00			00	142			152
The second se	24	2	0	36	211	10	0	221	1,166	31	8	1,205
INFLUENCE	34		0				0	15		4	0	223
LIQUOR LAWS	0		0	0		1		55		11	24	1,092
DRUNKENNESS	18	0	1	19	54	1	0	33	1,057		24	1,092
DISORDERLY			-	6	27	,	1	21	201	18	22	241
CONDUCT	3	1	2	6	27	3	1	31	201	18	22	241
ALL OTHER OFFENSES	22		10	26	47	_	1 .1	52	222	23	12	359
(EXCEPT TRAFFIC)	23	0	12	35	47	5	1	53	323	25	13	555
CURFEW & LOITERING								0		0	0	0
LAW VIOLATIONS	0	0	0	0	0	0		0	0	0	0	0
RUNAWAYS	0	1	0	1	0	2	0	2	0	19	0	19
TOTAL FOR										200	200	- 044
PART II CRIMES	194	11	85	290	945	54	78	1,077	5,356	208	280	5,844
										-	200	6 680
TOTAL CRIMES	216	16	88	320	1,048	80	79	1,207	5,992	286	292	6,570

r					ovided by A			ffice of the	Courts)	week	VEDD	In second second
			NGTON			WAY			(arm m l	WEBS		moment
PART I CRIMES	ADULT	JUV	UNK	TOTAL	ADULT	JUV	UNK	TOTAL	ADULT	JUV	UNK	TOTAL
MURDER	0	0	0	0	4	0	0	4	0	0	0	0
FORCIBLE RAPE	0	0	0	0	1	0	1	2		0	0	0
ROBBERY	2	1	0	3	6	1	1	8	3	0	0	3
AGGRAVATED												
ASSAULT	10	0	0	10	21	6	1	28	8	0	0	8
BURGLARY	12	0	0	12	29	6	0	35	13	1	0	14
LARCENY-THEFT	13	2	1	16	86	9	0	95	25	3	1	29
AUTO THEFT	4	0	0	4	5	1	1	7	4	2	0	6
ARSON	0	1	0	1	0	0	0	0	1	0	0	1
TOTAL FOR									20.00			
PART I CRIMES	41	4	1	46	152	23	4	179	54	6	1	61
										-	-	
PART II CRIMES					1 40 4 4 4 4 4 4 4 4 4 4 4 4 4 4 4 4 4 4		-	the second second		19.12		
MANSLAUGHTER BY												0
NEGLIGENCE	0	0	0	0	0	0	0	0	0	0	0	0
OTHER ASSAULTS	80	4	3	87	169	9	3	181	119	6	5	130
FORGERY &												
COUNTERFEITING	8	1	0	9	82	0	9	91	15	0	1	16
FRAUD	112	0	11	123	310	0	12	322	157	0	12	169
EMBEZZLEMENT	2	0	0	2	0	0	0	0	1	0	0	1
STOLEN PROPERTY:												
BUYING, RECEIVING,					and a	1.25					-	
POSSESSION	4	0	0	4	44	0	2	46	5	0	0	5
VANDALISM	11	0	0	11	36	5	2	43	12	3	0	15
WEAPONS: CARRYING,												
POSSESSION, ETC.	7	0	0	7	12	0	2	14	6	0	0	6
PROSTITUTION &				10-								0.4
COMMERCIALIZED								-	180	125		
VICE	0	0	0	0	0	0	0	0	0	0	0	0
SEX OFFENSES												1 1 1 5 1
(EXCEPT RAPE &												No.
PROSTITUTION)	6	0	0	6	4	1	0	5	7	2	1	10
NARCOTIC DRUG				22 C 2 2 2 2	1					-		1000
LAWS	73	1	0	74	139	3	7	149	87	0	1	88
GAMBLING	0	0	0	0	0	0	0	0	0	0	0	0
OFFENSES AGAINST					0.0000000000000000000000000000000000000							
FAMILY	24	0	0	24	46	1	4	51	38	0	0	38
DRIVING UNDER THE								ME A				Contraction of the
INFLUENCE	84	3	0	87	153	4	2	159	91	2	1	94
LIQUOR LAWS	15	0	2	17	8	0	0	8	8	0	0	8
DRUNKENNESS	69	0	1	70	207	0	2	209	64	3	0	67
DISORDERLY				and the second				412-32				
CONDUCT	12	1	0	13	78	4	2	84	29	1	1	31
ALL OTHER OFFENSES												
(EXCEPT TRAFFIC)	20	0	0	20	68	2	2	72	58	2	3	63
CURFEW & LOITERING				and the								12331
LAW VIOLATIONS	0	0	0	0	0	0	0	0	0	0	0	0
RUNAWAYS	0	0	0	0	0	0	0	0	0	3	0	3
TOTAL FOR												215 2016
PART II CRIMES	527	10	17	554	1,356	29	49	1,434	697	22	25	744
TOTAL CRIMES	568	14	18	600	1,508	52	53	1,613	751	28	26	805
		- 14 A 24										

	(Figures			m Data Pr	ovided by /			office of the	Courts)	WIG OT	RODE	
			TLEY			WOL				WOOD		
PART I CRIMES	ADULT	JUV	UNK	TOTAL	ADULT	JUV	UNK	TOTAL	ADULT	JUV	UNK	
MURDER	8					0		3		0	-	0
FORCIBLE RAPE	12		0	12		0		0		0		
ROBBERY	7	0	0	7	0	0	0	0	0	0	0	0
AGGRAVATED		()				/					[]	
ASSAULT	35			48	22	1	1	24				
BURGLARY	22		0	29	11	1	0	12	7	2	0	
LARCENY-THEFT	116			139		0	2	17	30	11	0	41
AUTO THEFT	13			17		0		12				14
ARSON	1	1	0	2		0		0		1		
TOTAL FOR				<u> </u>								<u> </u>
PART I CRIMES	214	34	14	262	60	2	6	68	58	21	0	79
TARTICREALS	#1 ·			202	Y							
PART II CRIMES			Tehess			na z i ce		NUCLEY STOR			Mana	
MANSLAUGHTER BY												
NEGLIGENCE	1	0	0	1	0	0		0	0	0	0	0
OTHER ASSAULTS	222	36	53	311	44	6	15	65	85	54	4	143
FORGERY &												
COUNTERFEITING	36	1	1	38	2	0		2	32	1	1	34
FRAUD	55	0	37	92	43	0	89	132	161	0	20	181
EMBEZZLEMENT	8			12	0	0		0		0	0	3
STOLEN PROPERTY:		$ \longrightarrow $										
BUYING, RECEIVING,	[]	()	1 1		í [J	1		1]		()	
POSSESSION	58	3	2	63	3	0	0	3	14	5	0	19
VANDALISM	25	6	9	40	14	2	1	17	8	4	0	12
WEAPONS: CARRYING,		(1		(see a l				
POSSESSION, ETC.	31	0	0	31	5	0	0	5	4	0	0	4
PROSTITUTION &		\rightarrow	<u> </u>	1								
COMMERCIALIZED	[]	()	(J		1	1	(T	22	1	/	(
VICE	1	0	0	1	0	0	0	0	0	0	0	0
SEX OFFENSES	<u> </u>		$ \longrightarrow $		t	 †	-t					
(EXCEPT RAPE &		6 1	(I		(6		1			A State of the
PROSTITUTION)	12	6 1		14	()				9	14	0	23
I DECEMBER OF CONTRACT CONTRACT	13	1	0	14	4	0	0	4	7	14		25
NARCOTIC DRUG	220	1 15	1	220	50			63	64	10	2	76
LAWS	220		4	239	59	5	0	63	64	0	2	0
GAMBLING	0	0	0	0	0	- 0		0				U
OFFENSES AGAINST	157			160	22	0	1 2	25	57	0		58
FAMILY	157	0	12	169	23	0	2	25	57	0	1	50
DRIVING UNDER THE	202	1	1 1	204	104	,	1 2	100	253	4	1	261
INFLUENCE	382			384	104	3		109		4		261 21
LIQUOR LAWS	8			8	9	0		9				
DRUNKENNESS	218	4	4	226	100	1	0	101	155	3	2	160
DISORDERLY		6.)						10	1 17			
CONDUCT	59	17	11	87	13	3	2	18	17	11	0	28
ALL OTHER OFFENSES									1		1	10
(EXCEPT TRAFFIC)	153	3	12	168	26	3	8	37	36	3	1	40
CURFEW & LOITERING		(J	((1		1	
LAW VIOLATIONS	0			0	0	0	0	0		0		0
RUNAWAYS	0	3	0	3	0	1	0	1	0	0	0	0
TOTAL FOR												
PART II CRIMES	1,647	90	150	1,887	449	23	119	591	916	112	35	1,063
TOTAL CRIMES	1,861	124	164	2,149	509	25	125	659	974	133	35	1,142
									-			

2001 DRUG ARRESTS BY AREA DEVELOPMENT DISTRICT AND DRUG TYPE

(Data Provided by Administrative Office of the Courts)

		SYNTHETIC		
OPIUM OR		NARCOTICS	OTHER	
COCAINE AND	and the second state	and the second s	DANGEROUS	TOTAL DRUG
THEIR	A Second States	CAUSE DRUG	NON-NARCOTIC	LAW
DERIVATIVES	MARIJUANA	ADDICTION	DRUGS	ARRESTS
422	393	853	228	1,896
474	259	1,030	361	2,124
400	216	1,093	377	2,086
489	378	1,028	246	2,141
450	251	691	53	1,445
3,733	2,893	4,058	84	10,768
1,287	858	1,728	65	3,938
100	39	131	2	272
253	28	259	6	546
348	116	706	10	1,180
315	45	681	2	1,043
291	71	606	11	979
915	145	1,273	156	2,489
				四日19月1月1日
400	192	614	70	1,276
1,294	871	2,099	55	4,319
0	0	0	0	0
0	0	0	0	0
11,171	6,755	16,850	1,726	36,502
	COCAINE AND THEIR DERIVATIVES 422 474 400 489 450 3,733 1,287 1,287 100 253 348 315 291 915 915 400 1,294 0	COCAINE AND THEIR MARIJUANA DERIVATIVES MARIJUANA 422 393 474 259 474 259 400 216 489 378 450 251 3,733 2,893 1,287 858 100 39 253 28 348 116 315 455 291 71 915 1455 400 192 1,294 871 0 0 0 0	OPIUM OR COCAINE AND THEIR NARCOTICS WHICH CAN CAUSE DRUG ADDICTION 422 393 853 474 259 1,030 474 259 1,030 489 378 1,028 450 251 691 3,733 2,893 4,058 1,287 858 1,728 100 39 131 253 28 259 348 116 706 315 45 681 915 145 1,273 400 192 614 1,294 871 2,099 0 0 0	OPIUM OR COCAINE AND THEIR NARCOTICS WHICH CAN CAUSE DRUG ADDICTION OTHER DANGEROUS NON-NARCOTIC DRUGS 422 393 853 228 474 259 1,030 361 400 216 1,093 377 489 378 1,028 246 450 251 691 53 3,733 2,893 4,058 84 1,287 858 1,728 65 100 39 131 2 253 28 259 6 315 45 681 2 915 145 1,273 156 400 192 614 70 915 145 1,273 156 1,294 871 2,099 55 0 0 0 0 0

BY COUNTY AND DRUG TYPE

COUNTY	OPIUM OR COCAINE AND THEIR DERIVATIVES	MARIJUANA	SYNTHETIC NARCOTICS WHICH CAN CAUSE DRUG ADDICTION	OTHER DANGEROUS NON-NARCOTIC DRUGS	TOTAL DRUG LAW ARRESTS
ADAIR	32	79	44	6	161
ALLEN	26	5	56	5	92
ANDERSON	41	5	81	0	127
BALLARD	26	3	54	17	100
BARREN	59	7	215	22	303
BATH	38	8	29	2	77
BELL	121	17	183	4	325
BOONE	270	77	323	23	693
BOURBON	36	60	105	1	202
BOYD	91	36	234	9	370

2001 DRUG ARRESTS BY AREA DEVELOPMENT DISTRICT AND DRUG TYPE

(Data Provided by Administrative Office of the Courts)
--

	(Data Prov	vided by Adminis	trative Office of the	Courts)	1
			SYNTHETIC		
	OPIUM OR		NARCOTICS	OTHER	
AREA	COCAINE AND		WHICH CAN	DANGEROUS	TOTAL DRUG
DEVELOPMENT	THEIR		CAUSE DRUG	NON-NARCOTIC	LAW
DISTRICTS	DERIVATIVES	MARIJUANA	ADDICTION	DRUGS	ARRESTS
PURCHASE	422	393	853	228	1,896
PENNYRILE	474	259	1,030	361	2,124
GREEN RIVER	400	216	1,093	377	2,086
BARREN RIVER	489	378	1,028	246	2,141
LINCOLN TRAIL	450	251	691	53	1,445
KIPDA	3,733	2,893	4,058	84	10,768
NORTHERN					
KENTUCKY	1,287	858	1,728	65	3,938
BUFFALO TRACE	100	39	131	2	272
GATEWAY	253	28	259	6	546
FIVCO	348	116	706	10	1,180
BIG SANDY	315	45	681	2	1,043
KENTUCKY RIVER	291	71	606	11	979
CUMBERLAND					
VALLEY	915	145	1,273	156	2,489
LAKE					
CUMBERLAND	400	192	614	70	1,276
BLUEGRASS	1,294	871	2,099	55	4,319
PARK SECURITY	0	0	0	0	0
OTHER AGENCIES	0	0	0	0	0
TOTAL	11,171	6,755	16,850	1,726	36,502

BY COUNTY AND DRUG TYPE

COUNTY	OPIUM OR COCAINE AND THEIR DERIVATIVES	MARIJUANA	SYNTHETIC NARCOTICS WHICH CAN CAUSE DRUG ADDICTION	OTHER DANGEROUS NON-NARCOTIC DRUGS	TOTAL DRUG LAW ARRESTS
ADAIR	32	79	44	6	161
ALLEN	26	5	56	5	92
ANDERSON	41	5	81	0	127
BALLARD	26	3	54	17	100
BARREN	59	7	215	22	303
BATH	38	8	29	2	77
BELL	121	17	183	4	325
BOONE	270	77	323	23	693
BOURBON	36	60	105	1	202
BOYD	91	36	234	9	370

2001 DRUG ARRESTS BY COUNTY AND DRUG TYPE

|--|

COUNTY	OPIUM OR COCAINE AND THEIR DERIVATIVES	ř.	VE OFFICE OF THE CO SYNTHETIC NARCOTICS WHICH CAN CAUSE DRUG ADDICTION	OTHER DANGEROUS NON-NARCOTIC DRUGS	TOTAL DRUG LAW ARRESTS
COUNTY BOYLE	43	MARIJUANA 8	40	4	95
BRACKEN	11	0	14	0	25
BREATHITT	41	0	70	1	112
BRECKINRIDGE	48	7	30	2	87
BULLITT	131	27	202	17	377
BUTLER	26	4	77	38	145
CALDWELL	30	12	89	14	145
CALLOWAY	58	28	141	43	270
CAMPBELL	342	162	431	1	936
CARLISLE	8	0	21	10	39
CARROLL	26	40	72	0	138
CARTER	83	8	184	0	275
CASEY	24	8	24	16	72
CHRISTIAN	153	132	330	53	668
CLARK	56	28	99	3	186
CLAY	122	47	207	18	394
CLINTON	122	4	33	4	56
CRITTENDEN	19	1	53	0	73
CUMBERLAND	15	5	23	0	43
DAVIESS	136	141	493	119	889
EDMONSON	16	3	25	7	51
ELLIOTT	12	6	41	0	59
ESTILL	43	6	102	1	152
FAYETTE	345	460	656	13	1,474
FLEMING	24	2	15	0	41
FLOYD	68	10	127	1	206
FRANKLIN	130	79	147	1	357
FULTON	21	33	30	11	95
GALLATIN	18	11	34	0	63
GARRARD	34	19	64	2	119
GRANT	48	9	102	26	
GRAVES	95	102	176	32	405
GRAYSON	60	4	75	14	153
GREEN	16	9	20	0	45
GREENUP	134	58	198	0	390
HANCOCK	17	0	42	15	74
HARDIN	136	74	310	26	546
HARLAN	124	33	225	0	382
HARRISON	26	3	66	3	98
HART	28	7	28	14	77
HENDERSON	154	36	305	75	570
HENRY	21	31	15	0	67
HICKMAN	7	6	13	6	32
HOPKINS	99	53	218	136	

2001 DRUG ARRESTS

BY COUNTY AND DRUG TYPE

(Data Provided by Administrative Office of the Courts)

(Data Provided by Administrative Office of the Courts)										
COUNTY	OPIUM OR COCAINE AND THEIR DERIVATIVES	MADIMIANA	SYNTHETIC NARCOTICS WHICH CAN CAUSE DRUG ADDICTION	OTHER DANGEROUS NON-NARCOTIC DRUGS	TOTAL DRUG LAW ARRESTS					
COUNTY		MARIJUANA			(2)					
JACKSON	43	2 2 772	15	3	63					
JEFFERSON JESSAMINE	3,394 109	2,773 29	3,653 189	64	<u>9,884</u> 330					
JOHNSON	69	29	189	1	201					
KENTON	540	553	701	8	-					
KNOTT	24	2	43	3	1,802					
KNOX	99	8	70	0	72 177					
	-	12	30							
LARUE LAUREL	8 228		30	1 69	51					
LAURENCE	228	10	49		703					
LEE	46	8 29	49	1	86 122					
LEE LESLIE										
LESLIE	44 26	16 5	62 65	1	123					
LEWIS	20	1	32	0	96 56					
LINCOLN	23	26	21	10	79					
LINCOLN	44	3	38	3	88					
LOGAN	44	17		72	203					
LUGAN	20		60	2						
MCCRACKEN		5 215		79	87					
MCCREARY	166 61	14	<u> </u>	0	766					
MCLEAN	16	0	39	31	134 84					
MADISON	227	86	247	5	565					
MAGOFFIN	227	2	80	0						
MAGOFFIN	20	58	24	0	108					
MARSHALL	41	58	112	30	104 189					
MARSHALL	13	0	27		40					
MARTIN	41	36	65	0	144					
MEADE	41 45		47	4	97					
MENIFEE	32	1	32	2	67					
MERCER	22	9	22	5						
METCALFE	16		22	7	45					
MONROE	39	11	27	0	43					
MONTGOMERY	39	11	40	2	83					
MORGAN	50	2	40	0	101					
MUHLENBERG	47	9	135	114	305					
NELSON	104	78	145	6	333					
NICHOLAS	29	10	145	0	55					
OHIO	37	9	91	60	197					
OLDHAM	84	22	89	00	197					
OWEN	10	1	18	0	29					
OWSLEY	28	2	30	1	61					
PENDLETON	33	5	47	7	92					
PERRY	60	17	251	2	330					
PIKE	139		323	0						
LIVE	139	26	525	0	488					

2001 DRUG ARRESTS

BY COUNTY AND DRUG TYPE

(Data Provided by Administrative Office of the Courts)

	(2000110)100	~j 1101111101101	SYNTHETIC		
	OPIUM OR		NARCOTICS	OTHER	
	COCAINE AND		WHICH CAN	DANGEROUS	TOTAL DRUG
	THEIR		CAUSE DRUG	NON-NARCOTIC	LAW ARRESTS
COUNTY	DERIVATIVES	MARIJUANA	ADDICTION	DRUGS	
POWELL	45	3	118	2	168
PULASKI	111	4	215	39	369
ROBERTSON	1	0	5	0	6
ROCKCASTLE	63	7	97	39	206
ROWAN	103	6	109	0	218
RUSSELL	46	30	81	1	158
SCOTT	58	27	91	2	178
SHELBY	67	30	60	2	159
SIMPSON	34	119	79	11	243
SPENCER	27	6	29	1	63
TAYLOR	37	19	32	1	89
TODD	31	20	54	32	137
TRIGG	31	24	53	7	115
TRIMBLE	9	4	10	0	23
UNION	28	22	81	53	184
WARREN	201	205	429	70	905
WASHINGTON	27	17	30	0	74
WAYNE	43	20	83	3	149
WEBSTER	12	8	44	24	88
WHITLEY	115	21	80	23	239
WOLFE	22	0	40	1	63
WOODFORD	28	13	35	0	76
TOTAL	11,171	6,755	16,850	1,726	36,502

2001 DUI ARRESTS BY AGE, SEX, AND RACE (Data provided by Administrative Office of the Courts)

		AGE		SEX			RACE				
COUNTY	ADULT	JUV	UNK	MALE	FEMALE	UNK	BLACK	WHITE	OTHER	UNK	TOTAL
ADAIR	189	2	0	162	27	2	10	175	1	5	191
ALLEN	154	5	1	136	22	2	3	117	0	40	160
ANDERSON	221	2	0	187	33	3	9	210	0	4	223
BALLARD	152	2	0	139	15	0	18	100	0	36	154
BARREN	393	12	2	304	55	48	24	326	0	57	407
BATH	111	6	1	95	22	1	4	99	0	15	118
BELL	555	17	1	481	91	1	9	426	1	137	573
BOONE	733	8	4	576	144	25	19	689	3	34	745
BOURBON	285	4	1	248	40	2	15	186	0	89	290
BOYD	342	8	2	270	75	7	12	320	0	20	352
BOYLE	146	5	1	121	30	1	16	133	0	3	152
BRACKEN	68	1	0	62	7	0	0	64	0	5	69
BREATHITT	208	4	0	180	32	0	1	198	0	13	212
BRECKINRIDGE	112	6	0	95	23	0	4	109	1	4	118
BULLITT	562	13	1	484	91	1	9	556	3	8	576
BUTLER	92	3	1	86	7	3	l	84	0	11	96
CALDWELL	138	2	0	119	20	1	10	127	0	3 47	140
CALLOWAY	287 740	6 13	4	242 609	53 144	2	9 33	238 705	3	47	297 755
CAMPBELL CARLISLE	39	0	0	32	7	0	33	38	4	0	39
CARROLL	204	5	0	185	24	0	7	162	0	40	209
CARTER	413	9	2	370	52	2	2	414	1	40	424
CASEY	125	2	1	106	18	4	0	120	1	7	128
CHRISTIAN	947	17	2	839	126	1	308	624	14	20	966
CLARK	271	2	2	234	40	1	8	258	0	9	275
CLAY	431	14	0	364	79	2	7	431	0	7	445
CLINTON	152	5	1	134	20	4	0	151	0	7	158
CRITTENDEN	107	7	1	100	14	1	4	107	0	4	115
CUMBERLAND	85	3	0	71	17	0	1	87	0	0	88
DAVIESS	849	28	4	728	152	1	47	715	0	119	881
EDMONSON	32	1	0	31	2	0	0	27	0	6	33
ELLIOTT	52	3	0	45	9	1	0	47	0	8	55
ESTILL	160	1	2	124	37	2	0	160	0	3	163
FAYETTE	1,972	20		1,659	333	3	221	1,750	12	12	1,995
FLEMING	70	4	0	66	8	0	3	70	0	1	74
FLOYD	514	24	3	451	84	6	3	470	0	68	541
FRANKLIN	580	8	1	478	109	2	75	477	1	36	589
FULTON	143	0	0	119	23	1	24	114	0	5	143
GALLATIN	179	0	1 2	156	23 22	1	3	169	0	8	180
GARRARD	151 178	6	0	133			11	139	1	8	159
GRANT	440	3 14	0	155 375	26 79	0	34	172 321	1	5 99	<u>181</u> 454
GRAVES GRAYSON	168	3	0	141	30	0		144	1	25	171
GREEN	66	2	0	60	30	0	7	52	0	23	68
GREENUP	563	 9	2	460	112	2	4	514	0	56	574
GNEENUI	505	9	Z	400	112	Z	4	514	0	50	514

2001 DUI ARRESTS BY AGE, SEX, AND RACE (Data provided by Administrative Office of the Courts)

	AGE			SEX			RACE				
COUNTY	ADULT	JUV	UNK	MALE	FEMALE	UNK	BLACK	WHITE	OTHER	UNK	TOTAL
HANCOCK	62	0	0	54	7	1	1	54	0	7	62
HARDIN	782	8	2	665	122	5	134	599	6	53	792
HARLAN	544	14	3	472	87	2	22	533	1	5	561
HARRISON	136	9	0	125	20	0	4	137	1	3	145
HART	116	0	3	99	12	8	15	87	0	17	119
HENDERSON	614	11	2	512	115	0	90	444	2	91	627
HENRY	162	5	2	145	15	9	13	144	0	12	169
HICKMAN	59	4	1	51	11	2	15	33	0	16	64
HOPKINS	475	20	1	409	86	1	46	440	0	10	496
JACKSON	116	2	3	101	19	1	1	118	0	2	121
JEFFERSON	5,115	40	41	4,307	887	2	829	4,200	28	139	5,196
JESSAMINE	596	17	4	509	105	3	25	567	3	22	617
JOHNSON	307	8	1	261	55	0	0	301	0	15	316
KENTON	1,308	15	11	1,064	267	3	58	1,221	2	53	1,334
KNOTT	141	4	1	131	15	0	1	144	0	1	146
KNOX	335	8	2	265	63	17	3	183	0	159	345
LARUE	67	4	0	65	6	0	4	64	0	3	71
LAUREL	711	21	2	624	108	2	13	539	0	182	734
LAWRENCE	242	5	0	198	48	1	0	240	0	7	247
LEE	73	1	0	63	11	0	1	71	0	2	74
LESLIE	220	4	1	180	41	4	0	209	0	16	225
LETCHER	162	2	0	147	17	0	0	103	0	61	164
LEWIS	121	5	1	112	15	0	0	126	1	0	127
LINCOLN	132	3	2	117	18	2	8	120	0	9	137
LIVINGSTON	99	4	0	88	15	0	3	100	0	0	103
LOGAN	276	6	1	244	38	1	37	212	0	34	283
LYON	120	4	1	105	18	2	6	108	1	10	125
MCCRACKEN	711	22	0	585	148	0	74	648	5	6	733
MCCREARY	97	2	0	91	8	0	0	99	0	0	99
MCLEAN	82	3	0	75	10	0	1	63	2	19	85
MADISON	881	13	7	741	154	6	67	811	0	23	901
MAGOFFIN	172	2	1	137	35	3	0	129	0	46	175
MARION	264	4	4	231	35	6	11	220	1	40	272
MARSHALL	217	3	0	187	33	0	1	214	1	4	220
MARTIN	190	9	1	164	32	4	0	193	0	7	200
MASON	177	5	1	158	23	2	16	146	0	21	183
MEADE	252	2	1	217	37	1	11	179	0	65	255
MENIFEE	50	0	0	45	5	0	0	48	1	1	50
MERCER	112	3	0	97	18	0	5	108	2	0	115
METCALFE	59	0	0	56	3	0	0	59	0	0	59
MONROE	65	2	0	61	6	0	0	60	0	7	67
MONTGOMERY	156	4	0	136	23	1	8	147	0	5	160
MORGAN	144	2	4	116	31	3	1	146	0	3	150
MUHLENBERG	276	3	1	229	50	1	10	151	0	119	280
NELSON	460	5	1	394	67	5	25	431	0	10	466
NICHOLAS	82	2	1	74	9	2	0	76	0	9	85
OHIO	211	4	0	194	21	0	3	199	1	12	215
OLDHAM	275	9	2	251	35	0	18	246	2	20	286
OWEN	63	1	1	61	4	0	0	61	2	2	65
OWSLEY	87	7	1	82	13	0	0	95	0	0	95

2001 DUI ARRESTS BY AGE, SEX, AND RACE (Data provided by Administrative Office of the Courts)

	AGE			SEX			RACE				
COUNTY	ADULT	JUV	UNK	MALE	FEMALE	UNK	BLACK	WHITE	OTHER	UNK	TOTAL
PENDLETON	140	4	1	119	26	0	1	136	1	7	145
PERRY	477	9	6	374	100	18	0	145	0	347	492
PIKE	1,082	24	8	897	194	23	5	1,052	0	57	1,114
POWELL	186	4	4	169	22	3	1	176	1	16	194
PULASKI	543	13	3	470	88	1	19	513	0	27	559
ROBERTSON	14	1	0	13	2	0	0	15	0	0	15
ROCKCASTLE	302	5	1	253	48	7	4	295	0	9	308
ROWAN	345	3	6	300	53	1	10	340	1	3	354
RUSSELL	186	4	4	150	42	2	2	185	0	7	194
SCOTT	335	2	9	279	66	1	39	303	1	3	346
SHELBY	301	3	6	271	35	4	34	245	1	30	310
SIMPSON	212	5	0	183	34	0	26	168	0	23	217
SPENCER	114	1	1	103	12	1	3	107	0	6	116
TAYLOR	149	6	1	128	22	6	17	133	0	6	156
TODD	113	3	2	102	15	1	21	92	0	5	118
TRIGG	159	5	0	138	26	0	28	136	0	0	164
TRIMBLE	34	2	0	32	4	0	0	36	0	0	36
UNION	211	10	0	190	31	0	5	173	0	43	221
WARREN	1,166	31	8	927	209	69	75	816	12	302	1,205
WASHINGTON	84	3	0	82	5	0	16	68	0	3	87
WAYNE	153	4	2	142	16	1	2	150	0	7	159
WEBSTER	91	2	1	78	15	1	2	54	0	38	94
WHITLEY	382	1	1	326	54	4	0	322	0	62	384
WOLFE	104	3	2	95	12	2	1	106	0	2	109
WOODFORD	253	4	4	223	34	4	17	217	2	25	261
STATE TOTALS	39,689	792	229	33,751	6,571	388	2,888	34,204	3,489	129	40,710

MUNICIPAL POLICE DEPARTMENTS 2001

MUNICIPALITY		JLL TIME I CEMENT O		FU	JLL TIME CIV EMPLOYE	TOTAL EMPLOYEES	
	MALE	FEMALE	TOTAL	MALE	FEMALE	TOTAL	
ADAIRVILLE	1	0	1	0	0	0	1
ALBANY	10	0	10	1	0	1	11
ALEXANDRIA	10	0	10	0	1	1	11
ALLEN	1	0	1	1	0	1	2
ANCHORAGE	10	0	10	0	4	4	14
ASHLAND	47	1	48	2	6	8	56
AUBURN	3	0	3	0	0	0	3
AUDUBON PARK	6	0	6	1	1	2	8
AUGUSTA	2	0	2	0	0	0	2
BARBOURVILLE	14	0	14	1	2	3	17
BARDSTOWN	15	3	18	1	3	4	22
BARDWELL	1	0	1	0	0	0	1
BARLOW	2	0	2	0	0	0	2
BEATTYVILLE	5	0	5	0	2	2	7
BEAVER DAM	5	0	5	0	0	0	5
BELLEFONTE	3	0	3	0	0	0	3
BELLEVUE	10	0	10	0	1	1	11
BENHAM	4	0	4	0	0	0	4
BENTON	7	0	7	2	0	2	9
BEREA	24	2	26	1	5	6	32
BLOOMFIELD	2	0	20	0	0	0	2
BOWLING GREEN	81	7	88	2	26	28	116
BRANDENBURG	0	0	0	0	0	0	0
BRODHEAD	2	0	2	0	0	0	2
BROOKSVILLE	1	0	1	0	0	0	1
BROWNSVILLE	1	0	1	0	0	0	1
BURGIN	1	0	1	0	0	0	1
BURKESVILLE	5	0	5	1	3	4	9
BURNSIDE	3	0	3	0	0	0	3
BUTLER	5	0	5	0	2	2	7
CADIZ	8	1	9	0	1	1	10
CALHOUN	1	0	1	0	0	0	10
CALVERT CITY	5	0	5	0	0	0	5
CAMPBELLSBURG	1	0	1	0	0	0	1
CAMPBELLSVILLE	17	3	20	0	2	2	22
CAMPTON	1	0	1	0	0	0	1
CANEYILLE	1	0	1	0	0	0	1
CARLISLE	7	0	7	1	0	1	8
CARROLTON	11	0	11	0	1	1	12
CATLETTSBURG	8	0	8	0	0	0	8
CAVE CITY	6	0	6	0	0	0	6
CENTRAL CITY	12	0	12	1	1	2	14
CLARKSON	2	0	2	0	0	0	2
CLAY CITY	2	0	2	0	0	0	2
CLAY	0	1	1	0	0	0	1
CLINTON	5	0	5	0	0	0	5
CLOVERPORT	2	0	2	0	0	0	2
COLD SPRINGS	8	1	9	0	0	0	9
COLUMBIA	10	0	10	0	0	0	<u> </u>
CORBIN	22	0	22	3	4	7	29
COVINGTON	101	9	110	5	23	28	138
COVINGTON CRAB ORCHARD	2	0	2	5	0	28	
	2	0	L	1	0		3

MALE FEMALE TOTAL MALE FEMALE TOTAL CROFTON 1 0 1 2 3 16 CUMERLAND 7 0 17 0 1 2 3 16 CYNTHIANA 17 0 17 0 1 1 18 DAWIDLE 23 3 26 1 10 11 37 DAWRON SPRINCS 6 0 6 0 0 0 0 2 DAYTON 8 0 12 0 0 0 2 2 DEVONDALE 0 12 0 12 0 0 12 5 DEVENOTON 6 0 6 0 0 12 5 5 ELKHORNCITY 3 0 3 1 0 1 11 14 ELKHORNCITY 3 0 0 0 0 0 <td< th=""><th>MUNICIPALITY</th><th></th><th>ULL TIME I RCEMENT O</th><th></th><th>FUI</th><th>LL TIME CIV EMPLOYEE</th><th></th><th>TOTAL EMPLOYEES</th></td<>	MUNICIPALITY		ULL TIME I RCEMENT O		FUI	LL TIME CIV EMPLOYEE		TOTAL EMPLOYEES
CROFTON 1 0 1 0 0 0 1 CUMBELAND 7 0 17 0 1 1 1 18 CANTHLANA 17 0 17 0 1 1 1 18 DANVILE 23 3 26 1 10 11 37 DANTON 8 0 6 3 1 4 10 DAYTON 8 0 8 0 1 4 9 DEVONDALE 0 0 0 0 0 0 1 2 EDGEWOOD 12 0 12 0 0 1 4 ELARDETHTOWN 37 1 38 3 9 12 59 ELANOR 10 0 10 1 1 1 1 1 EMANCER 10 0 10 0 0 0 1			1	1	MALE	1	1	
CUMBERIAND 7 0 7 1 2 3 10 CYNTHIANA 17 0 17 0 1 1 1 18 DANVILLE 23 3 26 1 10 11 37 DAWON SPRINCS 6 0 6 3 1 4 10 DAVTON 8 0 8 0 1 1 9 DEVONDALE 0 0 0 0 0 0 0 12 DEVONDOD 12 0 12 0 0 0 1 1 ELXABETHTOWN 37 1 38 3 9 12 50 ELKRON 8 0 8 0 0 0 1 11 ELKRON 8 0 8 0 0 0 7 1 11 ELKRON 13 1 32 3 5	CROFTON	1		1			-	1
CYNTHANA 17 0 17 0 1 1 18 DANNULE 23 3 26 1 10 11 37 DANSON SPRINCS 6 0 6 3 1 4 10 DAYTON 8 0 8 0 1 4 10 DAYTON 8 0 0 0 0 0 0 0 EXALINGTON 2 0 2 0 0 0 12 EDGEWOOD 12 0 13 3 9 12 50 ELZABETHTOWN 37 1 38 3 9 12 50 ELXHORNCTTY 3 0 3 1 0 1 1 11 EMANCER 10 0 10 0 1 1 1 1 ELXABETHTOWN 37 1 323 5 8 40 0			-	7	1	-	3	
DANVILLE 23 3 26 1 10 11 37 DAWSON SPRINGS 6 0 6 3 1 4 10 DATION 8 0 8 0 1 1 9 DEVONDALE 0 0 0 0 0 0 0 0 ENGINGTON 2 0 1 2 0 0 0 2 EDGEWOOD 12 0 1 38 3 9 12 50 ELKHORN CITY 3 0 3 1 0 1 4 ELKTON 8 0 8 0 0 0 7 ERLANCE 6 1 7 0 0 0 7 ENANK 0 0 0 0 0 0 0 1 ENANK 0 0 1 0 0 0 1 <			-		-		_	· · · · · · · · · · · · · · · · · · ·
DAWSON SERINGS 6 0 6 3 1 4 10 DAYTON 8 0 8 0 1 1 9 DEVONDALE 0 0 0 0 0 0 2 EMMONDON 12 0 12 0 0 0 12 EDMONTON 6 0 6 0 0 0 6 ELZABETHTOWN 37 1 38 3 9 12 50 ELKHORN CTY 3 0 3 1 0 1 1 11 ENTREE 10 0 10 0 1 1 11 11 EMLANGER 31 1 32 3 5 8 40 EVANK 0 0 0 0 0 0 14 14 FALMOUTH 7 0 7 0 1 1 8			-		-	_		
DATION 8 0 8 0 1 1 9 DEVONDALE 0		-	-	-		-		-
DEVONDALE 0 0 0 0 0 0 0 EARLINGTON 2 0 2 0 0 0 0 2 EDGEWOOD 12 0 12 0 0 0 0 12 EDMONTON 6 0 6 0 0 0 0 6 ELXNDETHTOWN 37 1 38 3 9 12 50 ELXABETHTOWN 37 1 38 3 9 12 50 ELXABETHTOWN 8 0 8 0 0 1 1 11 ELXNER 10 0 10 0 1 1 11			-					
EARLINGTON 2 0 2 0 0 0 2 EDGEWOOD 12 0 12 0 0 0 0 12 EDMONTON 6 0 6 0 0 0 6 ELXADRTHTOWN 37 1 38 3 9 12 50 ELKHOR NCTY 3 0 3 1 0 1 4 ELKNOR NCTY 3 0 3 1 0 1 1 ELXNGR 10 0 10 0 1 1 1 ELSMERE 10 0 10 0 0 0 0 0 EVARTS 4 0 4 0 0 0 0 1 1 FERUSON 1 0 1 0 1 0 1 1 12 FLANGNEDRON 2 0 2 0 0		-	0	-	0	0	0	-
EDGEWOOD 12 0 12 0 0 0 12 EDMONTON 6 0 6 0 0 0 6 ELMABETHTOWN 37 1 38 3 9 12 50 ELKHORN CITY 3 0 3 1 0 1 4 ELKNOR 8 0 3 1 0 1 1 11 ELKNOR 6 1 7 0 0 0 7 8 ELSMERE 10 0 10 0 1 1 11 11 EMINCER 31 1 32 3 5 8 40 EUANS 0 0 0 0 0 0 4 5 FALMOUTH 7 0 1 0 0 0 0 1 1 PLATWOODS 9 0 9 1 4		-	-	-	-	-	-	
EDMONTON 6 0 6 0 0 6 ELIZABETHTOWN 37 1 38 3 9 12 50 ELKNOR CITY 3 0 3 1 0 1 4 ELKTON 8 0 8 0 0 0 1 1 ELSMERE 10 0 10 0 1 1 11 EMINENCE 6 1 7 0 0 0 7 ERLANGER 31 1 32 3 5 8 40 EUBANK 0 0 0 0 0 0 0 0 FALMOUTH 7 0 7 0 1 1 8 1 4 5 14 FALMOUTH 7 0 1 0 0 0 0 0 1 1 1 1 1 1 1 1		12	0	12	0	-	0	12
ELIZABETHTOWN 37 1 38 3 9 12 50 ELKNON CITY 3 0 3 1 0 1 4 ELKTON 8 0 8 0 0 0 8 ELSMERE 10 0 11 1 11 11 EMINENCE 6 1 7 0 0 0 7 EVARTS 4 0 4 0 0 0 4 FALMOUTH 7 0 7 0 1 1 8 FLATWODS 9 0 9 1 4 5 14 FLATWODS 9 0 2 0 2 0 2 14 FLATWODS 9 0 9 1 4 5 63 FLARWODS 2 0 2 0 3 3 53 FULONSEQUURG 5 0		6	0		0	-	0	
ELKHORN CTTY 3 0 3 1 0 1 4 ELKTON 8 0 8 0 0 0 8 ELSMERE 10 0 10 0 1 1 11 EMINENCE 6 1 7 0 0 0 7 ERLANGER 31 1 32 3 5 8 40 EUBANK 0 0 0 0 0 0 0 0 FYARTS 4 0 4 0 0 0 0 1 1 8 FERGUSON 1 0 1 0 0 0 0 1		-	-	-	-	÷	÷	-
ELKTON 8 0 8 0 0 0 8 ELSMERE 10 0 10 0 1 1 11 ELSMERE 30 0 0 0 0 0 7 ERLANGER 31 1 32 3 5 8 40 EUBANK 0 0 0 0 0 0 0 4 EVARTS 4 0 4 0 0 0 4 11 8 FERGUSON 1 0 1 0 0 0 1 14 5 14 PLATWOODS 9 0 9 1 4 5 14 PLEMINGSBURG 5 0 5 0 0 0 2 FLONROSBURG 5 3 58 1 4 5 63 FRANKLORT 12 0 12 0 1			0		-	,		
ELSMERE 10 0 10 0 1 1 11 EMIANCER 31 1 32 3 5 8 40 EUBANK 0 0 0 0 0 0 0 0 EVARTS 4 0 4 0 0 0 0 4 FALMOUTH 7 0 7 0 1 1 8 FEROUSON 1 0 1 0 0 0 1 FLATWOODS 9 0 9 1 4 5 14 FLEMINGSUUGG 5 0 5 0 0 0 0 2 FUORENCE 47 3 50 0 3 3 53 FOUNTAIN RUN 0 0 0 0 0 0 0 0 0 FRANKLIN 19 1 10 0 0 0			-			-	_	
EMINENCE 6 1 7 0 0 0 7 ERLANGER 31 1 32 3 5 8 40 EUBANK 0 0 0 0 0 0 0 0 EVARTS 4 0 4 0 0 0 4 FALMOUTH 7 0 1 1 1 8 FEROUSON 1 0 1 0 0 0 1 FEROUSON 2 0 2 0 0 0 2 14 FLEMINGSBURG 5 0 5 0 0 0 0 2 FLONENSURG 55 3 58 1 4 5 63 FRANKLIN 19 1 20 0 1 1 13 FT THOMAS 23 0 23 0 11 124 FWRIGHT 9 </td <td></td> <td>-</td> <td>÷</td> <td>-</td> <td>-</td> <td>-</td> <td>÷</td> <td></td>		-	÷	-	-	-	÷	
ERLANGER 31 1 32 3 5 8 40 EUBANK 0 0 0 0 0 0 0 0 EVARTS 4 0 4 0 0 0 0 4 FALMOUTH 7 0 1 1 8 1 FLEMUOTH 7 0 1 4 5 14 FLATWOODS 9 0 9 1 4 5 14 FLATWOODS 9 0 5 0 0 0 2 14 FLORENCE 47 3 50 0 3 3 53 FOUNTAIN RUN 0 0 0 0 7 7 27 FT MTICHELL 12 0 12 0 1 1 13 FT THOMAS 23 0 23 0 1 1 24 FURNICHT <t< td=""><td></td><td>-</td><td></td><td></td><td></td><td>-</td><td></td><td></td></t<>		-				-		
EUBANK 0 0 0 0 0 0 0 0 EVARTS 4 0 4 0 0 0 4 FALMOUTH 7 0 7 0 1 1 8 FERGUSON 1 0 1 0 0 0 1 FLAMOVTH 2 0 2 0 0 0 0 2 FLEMING-NEON 2 0 2 0 0 0 0 2 FLEMING-NEON 2 0 5 0 0 0 0 2 FLEMING-NEON 2 0 1 4 5 63 FLEMING-NEON 1 1 20 0 7 7 27 FOUNTAIN RUN 0 1 1 20 0 1 1 3 FT MICHELL 12 0 1 1 1 3 4 <td></td> <td>-</td> <td>-</td> <td>-</td> <td>-</td> <td>÷</td> <td>÷</td> <td></td>		-	-	-	-	÷	÷	
EVARTS 4 0 4 0 0 0 1 1 1 FALMOUTH 7 0 1 0 1 1 8 FERGUSON 1 0 1 0 1 0 0 0 1 HAMODS 9 0 9 1 4 5 14 FLATWOODS 9 0 9 1 4 5 14 FLATWOODS 2 0 2 0 0 0 2 FLORENCE 47 3 50 0 3 3 53 FOUNTAIN RUN 0 0 0 0 7 7 27 FT MICHELL 12 0 12 0 1 1 24 FT WRIGHT 9 1 10 0 0 0 0 0 FULTON 11 0 11 1 3 4							-	· · · · · · · · · · · · · · · · · · ·
FALMOUTH 7 0 7 0 1 1 8 FERCUSON 1 0 1 0 0 0 1 1 8 FLATWOODS 9 0 9 1 4 5 14 FLEMINGSBURG 5 0 2 0 0 0 2 FLEMINGSBURG 5 0 5 0 0 0 2 FUORENCE 47 3 50 0 3 3 53 FOUNTAIN RUN 0 0 0 0 0 0 0 0 FRANKLIN 19 1 20 0 7 7 27 7 FT MITCHELL 12 0 12 0 1 1 13 4 15 GAMALEL 0 0 0 0 0 0 0 0 0 0 0 0 0 0		-	÷	-	-	-	÷	
FERGUSON 1 0 1 0 0 0 1 FLATWOODS 9 0 9 0 2 0 0 0 1 FLEMING-NEON 2 0 0 0 0 0 2 FLEMINGSBURG 5 0 5 0 0 0 2 FLEMINGSBURG 47 3 50 0 3 3 53 FOUNTAIN RUN 0 0 0 0 0 0 0 0 FRANKPORT 55 3 58 1 4 5 63 FRANKLIN 19 1 20 0 7 7 27 FT THOMAS 23 0 23 0 1 1 13 GAMALIEL 0 0 0 0 0 0 0 0 GEASCOW 34 1 35 0 10 10			-	-		-	-	-
FLATWOODS 9 0 9 1 4 5 14 FLATWOODS 2 0 2 0 0 0 2 FLEMINGSBURG 5 0 5 0 0 0 2 FLORENCE 47 3 50 0 3 3 53 FOUNTAIN RUN 0 0 0 0 0 0 0 0 FRANKLIN 19 1 20 0 7 7 27 FT <mitchell< td=""> 12 0 12 0 1 1 13 FT MRGHT 9 1 10 0 0 0 10 FUL7DN 11 0 11 1 3 4 15 GAASGOW 34 1 35 0 10 10 45 GRAYSON 9 3 12 0 0 0 12 GREENUP</mitchell<>		-	-		-		_	
FLEMING-NEON 2 0 2 0 0 0 2 FLEMINGSBURG 5 0 5 0 0 0 0 5 FLORENCE 47 3 50 0 0 0 0 0 FRONTAIN RUN 0 0 0 0 0 0 0 0 0 FRANKFORT 55 3 58 1 4 5 63 FRANKIN 19 1 20 0 7 7 27 FT MITCHELL 12 0 12 0 1 1 13 FT WRIGHT 9 1 10 0 0 0 0 0 GAMALEL 0 0 0 0 0 0 0 0 0 GASOW 34 1 35 0 10 10 45 GRAYSON 9 3 12 <t< td=""><td></td><td>-</td><td></td><td>_</td><td></td><td>-</td><td>÷</td><td></td></t<>		-		_		-	÷	
FLEMINGSBURG 5 0 5 0 0 0 0 5 FLORENCE 47 3 50 0 3 3 53 FOUNTAIN RUN 0 0 0 0 0 0 0 0 FRANKFORT 55 3 58 1 4 5 63 FRANKDORT 19 1 20 0 7 7 27 FT MRGHT 19 1 20 0 1 1 13 FT WRIGHT 9 1 10 0 0 0 10 FULTON 11 0 11 1 3 4 15 GAMALEL 0 0 0 0 0 0 0 0 GEORGETOWN 42 2 44 0 7 7 51 GRAYSON 9 3 12 0 0 0 0		-	-	-		-	-	
FLORENCE 47 3 50 0 3 3 53 FOUNTAIN RUN 0 0 0 0 0 0 0 0 0 FRANKFORT 55 3 58 1 4 5 63 FRANKLIN 19 1 20 0 7 7 27 FT MITCHELL 12 0 12 0 1 1 13 FT THOMAS 23 0 23 0 1 1 24 FT WRIGHT 9 1 10 0 0 0 0 0 0 GAMALIEL 0 </td <td></td> <td></td> <td></td> <td></td> <td></td> <td>-</td> <td>÷</td> <td></td>						-	÷	
FOUNTAIN RUN 0 0 0 0 0 0 0 0 FRANKFORT 55 3 58 1 4 5 63 FRANKLIN 19 1 20 0 7 7 27 FT MITCHELL 12 0 12 0 1 1 13 FT MITCHELL 12 0 23 0 1 1 24 FT WRIGHT 9 1 10 0 0 0 10 FULTON 11 0 11 1 3 4 15 GAMALIEL 0 0 0 0 0 0 0 0 GEORGETOWN 42 2 44 0 7 7 51 GLASGOW 34 1 35 0 10 10 45 GREENSBURG 6 0 6 0 0 0 0		-	-	-	-	-	-	
FRANKFORT 55 3 58 1 4 5 63 FRANKLIN 19 1 20 0 7 7 27 FT MITCHELL 12 0 12 0 1 1 13 FT MITCHELL 12 0 23 0 1 1 14 FT WRIGHT 9 1 10 0 0 0 10 FULTON 11 0 11 1 3 4 15 GAMALIEL 0 0 0 0 0 0 0 GEASGOW 34 1 35 0 10 10 45 GRAYSON 9 3 12 0 0 0 12 GREENBURG 6 0 6 0 0 0 0 0 GREENVILE 9 0 9 0 0 0 4 15			-				-	
FRANKLIN 19 1 20 0 7 7 27 FT MITCHELL 12 0 12 0 1 1 13 FT MITCHELL 12 0 23 0 1 1 13 FT WRIGHT 9 1 10 0 0 0 10 FULTON 11 0 11 1 3 4 15 GAMALIEL 0 0 0 0 0 0 0 0 GEASGOWN 42 2 44 0 7 7 51 GLASGOW 34 1 35 0 10 10 45 GRAYSON 9 3 12 0 0 0 12 GREENSURG 6 0 6 0 0 0 4 GUTHRIE 4 0 4 0 0 4 15 HARDINSBURG		-	-	-	-	-	-	
FT MITCHELL 12 0 12 0 1 1 13 FT MOMAS 23 0 23 0 1 1 1 24 FT WRIGHT 9 1 10 0 0 0 10 FULTON 11 0 11 1 3 4 15 GAMALIEL 0 0 0 0 0 0 0 0 GEORGETOWN 42 2 44 0 7 7 51 GLASGOW 34 1 35 0 10 10 45 GRAYSON 9 3 12 0 0 0 12 GREENBURG 6 0 6 0 0 0 0 12 GUTHRIE 4 0 4 0 0 0 4 15 HARDINSBURG 4 0 4 0 0 1 <td< td=""><td></td><td></td><td>-</td><td></td><td>-</td><td>-</td><td></td><td></td></td<>			-		-	-		
FT THOMAS2302301124FT WRIGHT911000010FULTON1101113415GAMALIEL00000000GEORGETOWN4224407751GLASGOW341350101045GRAYSON931200012GREENSBURG6060006GREENVILLE9090004HARDINSBURG404004HARDDSBURG1101131415HARRDDSBURG17017371027HARTFORD50500011HAZARD1801853826HENDERSON4855315659HICKMAN5052249HIGHLAND HEIGHTS9110011111HINDMAN2020002			1	-				
FT WRIGHT911000010FULTON1101113415GAMALIEL00000000GEORGETOWN4224407751GLASGOW341350101045GRAYSON931200012GREENSBURG6060006GREENVILLE9000009GUTHRIE4040004HARDINSBURG11011314HARDDSBURG170173710HARTFORD5050001HARTFORD1801853826HANDERSON4855315659HICKMAN5052249HIGHLAND HEIGHTS9110011111HINDMAN2020002			-		-	-		
FULTON1101113415GAMALIEL000000000GEORGETOWN4224407751GLASGOW341350101045GRAYSON931200012GREENSBURG6060006GREENVILE9000009GUTHRIE4040004HARDINSBURG1101131415HARRODSBURG17017371027HARTFORD50500011HARTFORD1801853826HARDSN4855315659HICKMAN5052249HIGHLAND HEIGHTS9110011111HINDMAN2020002		-	÷	-	-	-	_	
GAMALIEL 0 0 0 0 0 0 0 0 GEORGETOWN 42 2 44 0 7 7 51 GLASGOW 34 1 35 0 10 10 45 GRAYSON 9 3 12 0 0 0 12 GREENSBURG 6 0 6 0 0 0 66 0 6 0 6 6 6 6 0 0 0 6 6 6 6 0 0 0 0 6 6 6 6 0 0 0 0 6 6 6 0 0 0 6 6 6 0 0 0 0 6 6 6 6 6 0 0 0 0 6 6 6 6 0 0 0 0 1 1 1 <td< td=""><td></td><td>-</td><td>_</td><td></td><td>-</td><td>-</td><td>-</td><td>· · · · · · · · · · · · · · · · · · ·</td></td<>		-	_		-	-	-	· · · · · · · · · · · · · · · · · · ·
GEORGETOWN4224407751GLASGOW341350101045GRAYSON931200012GREENSBURG60600006GREENUP00000000GREENVILLE9090009GUTHRIE4040004HARDINSBURG404004HARDINSBURG1101131415HARRODSBURG17017371027HARRFORD5050001HARTFORD1801853826HENDERSON4855315659HIGHLAND HEIGHTS9110011111HILVIEW111200012HINDMAN2020002		-			-	-		
GLASGOW 34 1 35 0 10 10 45 GRAYSON 9 3 12 0 0 0 12 GREENSBURG 6 0 6 0 0 0 0 6 GREENUP 0 0 0 0 0 0 0 0 GREENVILLE 9 0 9 0 0 0 0 9 GUTHRIE 4 0 4 0 0 0 0 4 HARDINSBURG 4 0 4 0 0 0 4 HARLAN 11 0 11 3 1 4 15 HARRODSBURG 17 0 17 3 7 10 27 HARTFORD 5 0 5 0 0 0 1 HAZARD 18 0 18 5 3 8 26		-	-	-	-	-	-	-
GRAYSON931200012GREENSBURG60600006GREENUP000000000GREENVILLE90900090GUTHRIE4040004HARDINSBURG4040004HARLAN1101131415HARRODSBURG17017371027HARTFORD5050001HAZARD1801853826HICKMAN5052249HIGHLAND HEIGHTS911001111HINDMAN2020002					-	-	-	
GREENSBURG60600006GREENUP0000000000GREENVILLE90900009GUTHRIE4040004HARDINSBURG4040004HARLAN1101131415HARRODSBURG17017371027HARTFORD5050001HAZARD1801853826HENDERSON4855315659HICKMAN5052249HIGHLAND HEIGHTS911001111HINDMAN2020002					-	-	-	
GREENUP 0 10 11 0 11 0 11 0 11 0 11 0 11 3 1 4 15 15 16 17 10 17 10 17 10 17 10 11 11 10 11 11 10 11 11 11 10 10 10 10 11 11 11 11 11 11 11 11 11 11 11 11 <t< td=""><td></td><td>-</td><td>-</td><td></td><td></td><td>-</td><td>-</td><td></td></t<>		-	-			-	-	
GREENVILLE90900009GUTHRIE4040004HARDINSBURG4040004HARLAN1101131415HARRODSBURG17017371027HARTFORD5050001HAZARD1801853826HENDERSON4855315659HICKMAN5052249HIGHLAND HEIGHTS9110011111HINDMAN2020002		-	, , , , , , , , , , , , , , , , , , ,	-				-
GUTHRIE 4 0 4 0 0 0 0 4 HARDINSBURG 4 0 4 0 0 0 0 4 HARDINSBURG 4 0 4 0 0 0 4 11 HARLAN 11 0 11 3 1 4 15 HARRODSBURG 17 0 17 3 7 10 27 HARTFORD 5 0 5 0 0 0 1 1 HAZARD 18 0 18 5 3 8 26 HENDERSON 48 5 53 1 5 6 59 HICKMAN 5 0 5 2 2 4 9 HIGHLAND HEIGHTS 9 1 10 0 1 11 11 HINDMAN 2 0 2 0 0 0 <td< td=""><td></td><td></td><td></td><td></td><td></td><td></td><td></td><td>-</td></td<>								-
HARDINSBURG4040004HARLAN1101131415HARRODSBURG17017371027HARTFORD5050005HAWESVILLE1010001HAZARD1801853826HENDERSON4855315659HICKMAN5052249HIGHLAND HEIGHTS9110011111HILVIEW111120002HINDMAN2020002		-	÷	-	-	÷	÷	
HARLAN1101131415HARRODSBURG17017371027HARTFORD5050005HAWESVILLE1010001HAZARD1801853826HENDERSON4855315659HICKMAN5052249HIGHLAND HEIGHTS911001111HILVIEW111120002HINDMAN2020002		-				-	-	
HARRODSBURG17017371027HARTFORD5050005HAWESVILLE1010001HAZARD1801853826HENDERSON4855315659HICKMAN5052249HIGHLAND HEIGHTS911001111HILLVIEW111120002HINDMAN2020002			-			-	-	
HARTFORD5050005HAWESVILLE1010001HAZARD1801853826HENDERSON4855315659HICKMAN5052249HIGHLAND HEIGHTS911001111HILVIEW1111200012HINDMAN2020002			-					
HAWESVILLE1010001HAZARD1801853826HENDERSON4855315659HICKMAN5052249HIGHLAND HEIGHTS911001111HILVIEW1111200012HINDMAN2020002			-				-	
HAZARD1801853826HENDERSON4855315659HICKMAN5052249HIGHLAND HEIGHTS911001111HILVIEW1111200012HINDMAN2020002		-	-		-	-	-	
HENDERSON4855315659HICKMAN5052249HIGHLAND HEIGHTS911001111HILLVIEW1111200012HINDMAN2020002		-					-	
HICKMAN5052249HIGHLAND HEIGHTS911001111HILLVIEW1111200012HINDMAN2020002		-	-		-			
HIGHLAND HEIGHTS 9 1 10 0 1 1 11 HILLVIEW 11 1 12 0 0 0 12 HINDMAN 2 0 2 0 0 0 2					-			
HILLVIEW 11 1 12 0 0 0 12 HINDMAN 2 0 2 0 0 0 2 2			-					· · · · · · · · · · · · · · · · · · ·
HINDMAN 2 0 2 0 0 0 2 2 0 2					-			
					-	-	-	
	HODGENVILLE	7	0	7	0	0	0	7

MUNICIPALITY		JLL TIME I		FU	LL TIME CIV EMPLOYEI		TOTAL EMPLOYEES
	MALE	FEMALE	TOTAL	MALE	FEMALE	TOTAL	
HOPKINSVILLE	59	6	65	3	5	8	73
HORSE CAVE	5	0	5	0	0	0	5
HUSTONVILLE	1	0	1	0	0	0	1
HYDEN	4	0	4	0	0	0	4
INDEPENDENCE	21	2	23	0	2	2	25
INDIAN HILLS	6	1	7	0	0	0	7
INEZ	2	0	2	0	0	0	2
IRVINE	6	1	7	0	0	0	7
IRVINGTON	4	0	4	0	0	0	4
JACKSON	12	0	12	1	0	1	13
JAMESTOWN	4	1	5	0	0	0	5
JEFFERSONTOWN	46	4	50	2	6	8	58
JENKINS	4	0	4	0	1	1	5
JUNCTION CITY	5	0	5	0	0	0	5
LACENTER	2	0	2	0	0	0	2
LAGRANGE	12	1	13	0	1	1	14
LAKESIDE PARK	0	0	0	0	0	0	0
LANCASTER	7	1	8	0	0	0	8
LAWRENCEBURG	15	1	16	3	2	5	21
LEBANON JCT	5	0	5	0	0	0	5
LEBANON	14	1	15	3	4	7	22
LEITCHFIELD	13	1	14	0	1	1	15
LEWISBURG	1	0	1	0	0	0	1
LEWISPORT	0	0	0	0	0	0	0
LEXINGTON	381	45	426	43	118	161	587
LIBERTY	4	0	4	0	0	0	4
LIVERMORE	2	0	2	0	0	0	2
LIVINGSTON	1	0	1	0	0	0	1
LONDON	0	0	0	0	0	0	0
LONE OAK	0	0	0	0	0	0	0
LOUISA	7	0	7	4	0	4	11
LOUISVILLE	593	120	713	81	162	243	956
LOYALL	1	0	1	1	0	1	2
LUDLOW	8	0	8	2	0	2	10
LYNCH	2	0	2	0	0	0	2
LYNNVIEW	2	0	2	0	0	0	2
MADISONVILLE	42	3	45	4	5	9	54
MANCHESTER	12	0	12	0	0	0	12
MARION	7	0	7	0	0	0	7
MARTIN	5	0	5	0	0	0	5
MAYFIELD	26	2	28	0	0	0	28
MAYSVILLE	22	1	23	3	3	6	29
MCKEE	2	0	2	0	0	0	2
MIDDLESBORO	24	0	24	3	1	4	28
MILLERSBURG	3	0	3	0	0	0	3
MINOR LANE HEIGHTS	0	0	0	0	0	0	0
MONTICELLO	9	0	9	0	0	0	9
MOREHEAD	19	0	19	4	5	9	28
MORGANFIELD	6	1	7	5	0	5	12

MALE FEMALE TOTAL MALE FEMALE TOTAL MORCANNON 6 0 0 0 6 MORIONS GAP 1 0 1 0 0 0 1 MI OLVEI 1 0 1 0 0 0 1 MI STERLING 20 22 21 7 8 30 MI VASINGTON 11 1 122 0 1 1 31 MUNPORDVILE 3 1 4 0 0 0 4 MUNPORDVILE 3 1 4 0 0 0 1 MUNPORDVILE 51 3 54 24 12 36 90 NEWOAT 51 3 54 24 12 36 90 NORTONVILE 45 3 48 1 2 3 11 13 14 16 OLVEMANT 5	MUNICIPALITY		JLL TIME I		FU	LL TIME CIV EMPLOYEI		TOTAL EMPLOYEES
NORGANTOWN 6 0 6 0 0 0 6 NORTONS GAP 1 0 1 0 0 0 1 MT CILVET 1 0 1 0 0 0 1 MT SERVING 20 22 22 1 7 8 30 MT VERNON 8 0 8 0 0 0 4 MULDRAUGH 4 0 4 0 0 0 4 MURAY 27 3 30 1 5 6 36 NEW CASTLE 1 0 1 0 0 0 2 NEWPORT 51 3 54 24 12 35 1 NORTONVILE 1 0 1 0 0 0 0 NORTONVILE 1 0 1 0 0 0 1 OWENSBORO 92				1	MALE	1		ENIL LOT LES
MORTONS GAP 1 0 1 0 0 0 1 MT, OLLVET 1 0 1 0 0 0 1 MT, STERLING 20 2 22 1 7 8 30 MT, VERNON 8 0 8 0 0 0 8 MULARAY 20 4 0 0 0 4 MUNNORDYULE 3 1 4 0 0 0 4 MUNNORDYULE 1 0 1 0 0 0 0 1 NEW CASTLE 1 0 1 0 0 0 0 0 1 7 NORTONT 5 1 6 0 1 1 7 8 9 NORTONTOWN 5 1 6 0 0 0 0 1 1 1 1 1 1 1 1	MORGANTOWN	_		-			-	6
NT. OLLVET 1 0 1 0 0 0 1 MT STERLING 20 2 22 1 7 8 30 MT. VERNON 8 0 8 0 0 0 8 MT WASHINGTON 11 1 12 0 1 1 13 MULDRACGH 4 0 4 0 0 0 4 MURAY 77 3 30 1 5 6 36 NEWCASTLE 1 0 1 0 0 0 2 0 2 0 2 36 90 NCHOLASVILE 51 3 54 24 12 36 90 90 1 1 7 7 3 51 1 1 1 1 1 7 7 3 51 1 1 1 1 1 1 1 1 1 1 1 1 1 1 1 1 1 0 0 0		-	-	-		÷	~	
NT STERLING 20 22 22 1 7 8 30 MT. VERNON 8 0 8 0 0 0 8 MT WASHINGTON 11 1 12 0 1 1 13 MULPARDYOLLE 3 1 4 0 0 0 4 MUNPORDVILE 3 1 4 0 0 0 4 MUNPARY 27 3 30 1 5 6 36 NEW CASTLE 1 0 1 0 0 0 0 2 36 90 NICHOLASVILE 45 3 48 1 2 3 51 1 6 0					-		~	
NT. VERNON 8 0 8 0 0 0 8 MT WASHINGTON 11 11 12 0 1 1 13 MULDRANGH 4 0 4 0 0 0 4 MUNDRAVILLE 3 1 4 0 0 0 4 MURRAY 27 3 30 1 5 66 36 NEW GAVEN 2 0 2 0 0 0 1 1 7 NEW HAVEN 2 0 2 0 <t< td=""><td></td><td>-</td><td>-</td><td></td><td>-</td><td>-</td><td>-</td><td></td></t<>		-	-		-	-	-	
NT WASHINGTON 11 1 12 0 1 1 13 MULDRAUGH 4 0 4 0 0 0 4 MUNRORVULE 3 1 4 0 0 0 4 MURRAY 27 3 30 1 5 6 36 NEW CASTLE 1 0 1 0 0 0 1 NEWORT 51 3 44 24 12 36 90 NICHOLASVILLE 45 3 48 1 2 3 51 NORTONVILE 0 0 0 0 0 0 0 0 0 0 0 0 0 0 0 0 0 0 0 16 0 16 0 16 0 16 0 16 0 16 0 16 0 0 0 0 0		-			_		-	
MULDRAUCH 4 0 4 0 0 0 4 MUNFORDVILLE 3 1 4 0 0 0 4 MURRAY 27 3 30 1 5 6 36 NEW CASTLE 1 0 1 0 0 0 2 NEW HAVEN 2 0 2 0 0 0 2 NEW HAVEN 5 1 6 0 1 1 7 NORTONULE 1 0 0 0 0 0 0 0 OKROVEL 11 1 122 1 3 4 16 OLIVE HILL 6 0 6 0 0 0 3 OWENSBORO 92 4 96 6 29 35 131 OWENSBORO 92 4 96 0 0 3 3 OWENSORO		-	-		-	-	-	
MUNORDVILLE 3 1 4 0 0 0 4 MURRAY 27 3 30 1 5 6 36 MURRAY 27 3 30 1 5 6 36 NEW CASTLE 1 0 1 0 0 0 2 NEWPORT 51 3 54 24 12 36 90 NICHOLASVILLE 45 3 48 1 2 3 51 NORTHFIELD 0 0 0 0 0 0 0 0 NORTONULLE 1 0 1 0 0 0 0 0 0 OWENTON 3 0 3 0 0 0 0 3 0 0 0 3 0 0 0 3 0 0 3 0 0 0 3 3 1 14 <t< td=""><td></td><td></td><td>-</td><td></td><td></td><td>-</td><td>-</td><td></td></t<>			-			-	-	
MURAY 27 3 30 1 5 6 36 NEW CASTLE 1 0 1 0 0 0 1 NEW HAVEN 2 0 2 0 0 0 2 NEWPORT 51 3 54 24 12 36 90 NICHOLASVILLE 45 3 48 1 2 3 51 N MIDDLETOWN 5 1 6 0 1 1 7 NORTONULE 1 0 1 0 0 0 1 OAK GROVE 11 1 12 1 3 4 16 OWENSBORO 92 4 96 6 29 35 131 OWENSBORO 92 4 96 6 29 35 131 OWENSBORO 92 4 96 6 29 35 131 PAINTSVILE		-	-	-	-	-	~	
NEW CASTLE 1 0 1 0 0 0 1 NEW HAVEN 2 0 2 0 0 0 2 NEW PORT 51 3 54 24 12 36 90 NICHOLASVILLE 45 3 48 1 2 3 51 N MIDDLETOWN 5 1 6 0 1 1 7 NORTHFIELD 0 0 0 0 0 0 0 0 0 OAK GROVE 11 1 12 1 3 4 16 OLIVE HIL 6 0 6 0 0 0 3 OWENSOR 92 4 96 6 29 35 131 OWENSOR 92 4 96 6 29 35 131 OWENSOR 21 1 22 0 2 2 2 2			1	-	-	÷	~	-
NEW HAVEN 2 0 2 0 0 0 2 NEWPORT 51 3 54 24 12 36 90 NICHOLASVILLE 45 3 48 1 2 3 51 N MIDDLETOWN 5 1 6 0 1 1 7 NORTIONVILLE 1 0 1 0 0 0 0 1 NORTIONVILLE 1 0 1 0 0 0 1 1 OAK GROVE 11 1 12 1 3 4 16 OUVENTID 3 0 3 0 0 0 3 10 3 0 3 0 3 131 14 85 14 10 0 0 0 10 0 10 10 10 10 10 10 10 10 10 10 11 11 <t< td=""><td></td><td>-</td><td>-</td><td></td><td></td><td>-</td><td>-</td><td></td></t<>		-	-			-	-	
NEWPORT 51 3 54 24 12 36 90 NICHOLASVILLE 45 3 48 1 2 3 51 N MIDDLETOWN 5 1 6 0 1 1 7 NORTONVILLE 0 0 0 0 0 0 0 0 NORTONVILLE 1 0 1 0 0 0 0 0 0 OWENSDORO 92 4 96 6 29 35 131 OWENSDORO 92 4 96 6 29 35 131 OWENSORO 92 4 96 6 29 35 131 OWENSORO 92 4 96 6 29 35 131 OWENSORD 3 0 3 0 0 0 3 3 3 3 3 3 3 3 3 3 <td></td> <td></td> <td>-</td> <td>-</td> <td>-</td> <td>-</td> <td></td> <td></td>			-	-	-	-		
NICHOLASVILLE 45 3 48 1 2 3 51 N MIDDLETOWN 5 1 6 0 1 1 7 NORTHFIELD 0 0 0 0 0 0 0 0 NORTONVILLE 1 0 1 0 0 0 0 0 OAK GROVE 11 1 12 1 3 4 16 OLIVE HILL 6 0 6 0 0 0 6 OWENSDORO 92 4 96 6 29 35 131 OWENTON 3 0 5 0 0 0 5 9 1 13 1 14 85 PAINTSVILLE 9 1 10 0 0 0 1 7 PARK HILLS 5 1 6 0 1 1 7 PARK HILLE 1					÷	÷	*	
N MIDDLETOWN 5 1 6 0 1 1 7 NORTINFIELD 0			-	-				
NORTHFIELD 0 0 0 0 0 0 0 NORTONVILLE 1 0 1 0 0 0 1 OAK GROVE 11 1 12 1 3 4 16 OLIVE HILL 6 0 6 0 0 0 6 OWENSON 92 4 96 6 29 35 131 OWENTON 3 0 3 0 0 0 3 0 3 OWINGSVILLE 5 0 5 0 0 0 3 0 3 PAINTSVILLE 9 1 10 0 0 0 2 24 PARK HILS 5 1 6 0 1 1 7 PERMERKE 1 0 1 0 0 0 1 PINEVILE 18 2 20 5 4 9		-	_	-			-	
NORTONVILLE 1 0 1 0 0 0 1 OAK GROVE 11 1 12 1 3 4 16 OAK GROVE 11 1 12 1 3 4 16 OWENSBORO 92 4 96 6 29 35 131 OWENSBORO 92 4 96 6 29 35 131 OWENSWILE 5 0 5 0 0 0 3 OWINGSVILLE 9 1 10 0 0 0 10 PARIS 21 1 22 0 2 2 24 PARK HILS 5 1 6 0 1 1 7 PEMBROKE 1 0 1 0 0 0 1 PRESTONSBUGG 12 1 13 0 0 13 PRESTONSBUGG 12		-	-		-	-	-	
OAK GROVE 11 1 12 1 3 4 16 OLIVE HIL 6 0 6 0 0 0 6 OWENSBORO 92 4 96 6 29 35 131 OWENTON 3 0 3 0 0 0 3 0 3 OWINSSVILLE 5 0 5 0 0 0 3 0 14 85 PADUCAH 68 3 71 13 1 14 85 PAINTSVILLE 9 1 10 0 0 0 10 PARK HILS 21 1 22 0 2 24 24 PARK CITY 2 0 2 0 0 0 1 7 PEMBROKE 1 0 1 0 0 0 1 7 PIKEVILLE 18 2 20			~	-	÷	÷	~	
OLIVE HILL 6 0 6 0 0 0 6 OWENSBORO 92 4 96 6 29 35 131 OWENSBORO 92 4 96 6 29 35 131 OWENTON 3 0 3 0 0 0 3 OWINGSVILLE 5 0 5 0 0 0 0 5 PARIS 21 1 22 0 2 2 24 PARK CITY 2 0 2 0 0 0 1 PARK HILS 5 1 6 0 1 1 7 PEMBROKE 1 0 1 0 0 0 1 PIREVILLE 18 2 20 5 4 9 29 PINEVILLE 8 0 8 0 0 0 1 PRESTONSBURG			-	_	-	-		-
OWENSBORO 92 4 96 6 29 35 131 OWENTON 3 0 3 0 0 0 0 3 OWINGSVILLE 5 0 5 0 0 0 0 3 PADUCAH 68 3 71 13 1 14 85 PAINTSVILLE 9 1 10 0 0 0 10 PARK CITY 2 0 2 0 0 0 2 PARK HILLS 5 1 6 0 1 1 7 PERRYULE 1 0 1 0 0 0 1 PREVILLE 18 2 20 5 4 9 29 PINEVILLE 8 0 8 0 0 0 1 PRESTONSBURG 12 1 13 0 0 0 3			_		-	-	-	
OWENTON 3 0 3 0 0 0 3 OWINGSVILLE 5 0 5 0 0 0 0 5 PADUCAH 68 3 71 13 1 14 85 PANTSVILLE 9 1 10 0 0 0 10 PARK 21 1 22 0 2 2 24 PARK CITY 2 0 2 0 0 0 1 7 PEMBROKE 1 0 1 0 0 0 0 1 PIREVILLE 18 2 20 5 4 9 29 PINEVULE 8 0 8 0 0 0 1 1 PRESTONSBURG 12 1 13 0 0 0 13 PROSPECT 8 1 9 0 0 0 6		-		-	-	÷		*
OWINGSVILLE 5 0 5 0 0 0 5 PADUCAH 68 3 71 13 1 14 85 PAINTSVILLE 9 1 10 0 0 0 10 PARIS 21 1 22 0 2 24 PARK CITY 2 0 2 0 0 0 2 PARK HILLS 5 1 6 0 1 1 7 PEMBROKE 1 0 1 0 0 0 1 PEMBROKE 1 0 1 0 0 0 1 PEMBROKE 1 0 1 0 0 0 1 PINEVILLE 18 2 20 5 4 9 29 PINEVILLE 8 0 8 0 0 0 1 1 PRINCETON 14 <t< td=""><td></td><td></td><td></td><td></td><td>-</td><td></td><td></td><td></td></t<>					-			
PADUCAH 68 3 71 13 1 14 85 PAINTSVILLE 9 1 10 0 0 0 10 PARK S 21 1 22 0 2 2 24 PARK CITY 2 0 2 0 0 0 2 PARK HILS 5 1 6 0 1 1 7 PEMBROKE 1 0 1 0 0 0 1 PIREVILLE 18 2 20 5 4 9 29 PINEVILE 18 2 0 5 4 9 29 PINEVILE 18 2 0 5 4 9 29 PINEVILE 18 0 1 0 0 0 1 1 PROSTONSBURG 12 1 13 0 0 0 6 RACELAND		-	~	-	÷	÷	~	
PAINTSVILLE 9 1 10 0 0 0 10 PARIS 21 1 22 0 2 2 24 PARK CITY 2 0 2 0 0 0 2 PARK HILLS 5 1 6 0 1 1 7 PEMBROKE 1 0 1 0 0 0 1 PERRYVILLE 1 0 1 0 0 0 1 PINEVILLE 18 2 20 5 4 9 29 PINEVILLE 8 0 8 0 0 0 1 PIONEER VILLAGE 5 0 5 0 0 0 13 PINEVILE 8 0 1 0 0 0 13 PINEXIDRG 12 1 13 0 0 0 13 PROSPECT 8		-	-	-	-	-	~	
PARIS 21 1 22 0 2 2 24 PARK CITY 2 0 2 0 0 0 2 PARK HILLS 5 1 6 0 1 1 7 PEMBROKE 1 0 1 0 0 0 1 PERMENOKE 1 0 1 0 0 0 1 PERMENOKE 1 0 1 0 0 0 1 PERMENULLE 18 2 20 5 4 9 29 PINEVILLE 18 0 8 0 0 0 0 1 PIONER VILLAGE 5 0 5 0 0 0 1 1 PROSPECT 8 1 9 0 0 0 6 RACELAND 4 1 5 0 1 1 6 RAVENNA </td <td></td> <td></td> <td>3</td> <td>-</td> <td>13</td> <td>1</td> <td></td> <td>85</td>			3	-	13	1		85
PARK CITY 2 0 2 0 0 0 2 PARK HILLS 5 1 6 0 1 1 7 PEMBROKE 1 0 1 0 0 0 1 PERRYVILLE 1 0 1 0 0 0 1 PIKEVILLE 18 2 20 5 4 9 29 PINEVILLE 8 0 8 0 0 0 8 PIONEER VILLAGE 5 0 5 0 0 0 8 PINEVILLE 8 1 0 1 0 0 1 1 PRESTONSBURG 12 1 13 0 0 0 1 1 PROSPECT 8 1 9 0 0 0 6 6 RACLIFF 33 2 35 5 10 15 50	PAINTSVILLE	-	1	-	-	-		-
PARK HILLS 5 1 6 0 1 1 7 PEMBROKE 1 0 1 0 0 0 0 1 PERRYVILLE 1 0 1 0 0 0 1 PIKEVILLE 18 2 20 5 4 9 29 PINEVILLE 8 0 8 0 0 0 8 PINEVILLE 8 0 5 0 0 0 1 PRINCETON 14 0 1 0 0 0 13 PROSPECT 8 1 9 0 0 0 9 PROVIDENCE 5 1 6 0 0 0 2 RACELAND 4 1 5 0 1 1 6 RAVENNA 2 0 2 0 0 0 2 RUSSELL 12			1		0	_		
PEMBROKE 1 0 1 0 0 0 1 PERRYVILLE 1 0 1 0 0 0 1 PIKEVILLE 18 2 20 5 4 9 29 PINEVILLE 18 2 20 5 4 9 29 PINEVILLE 8 0 8 0 0 0 8 PIONEER VILLAGE 5 0 5 0 0 0 1 PRONDER VILLAGE 12 1 13 0 0 0 1 PRESTONSBURG 12 1 13 0 0 0 13 PRINCETON 14 1 15 0 2 2 17 PROVIDENCE 5 1 6 0 0 0 6 RACELAND 4 1 5 0 1 1 6 RUSSELL SPRINA			0	2	÷	0	0	
PERRYVILLE1010001PIKEVILLE1822054929PINEVILLE8080008PIONEER VILLAGE5050005PIPPA PASSES101001PRESTONSBURG1211300013PRINCETON1411502217PROSPECT8190006RACELAND4150116RACELAND4150116RACELAND4150116RACELAND4150116RACELAND4150116RAVENNA202121463RUSSELL1201200012RUSSELLSPRINGS6060117RUSSELLVILLE1932202224SALYERSVILLE1501505520SEBREE20200011SHEBYVILE1822001121		5	1	6	0	1	1	
PIKEVILLE 18 2 20 5 4 9 29 PINEVILLE 8 0 8 0 0 0 8 PIONEER VILLAGE 5 0 5 0 0 0 5 PIPPA PASSES 1 0 1 0 0 0 1 PRESTONSBURG 12 1 13 0 0 0 13 PROSPECT 8 1 9 0 0 0 9 PROVIDENCE 5 1 6 0 0 0 6 RACELAND 4 1 5 0 1 1 6 RACELAND 4 1 5 0 1 1 6 RAVENNA 2 0 2 0 0 0 2 RUSSELL 12 0 12 0 0 0 12 RUSSELL SPRINGS 6		1	0	1	0	0	0	1
PINEVILLE B 0 8 0 0 0 8 PIONEER VILLAGE 5 0 5 0 0 0 0 5 PIPPA PASSES 1 0 1 0 0 0 1 PRESTONSBURG 12 1 13 0 0 0 13 PRINCETON 14 1 15 0 2 2 17 PROSPECT 8 1 9 0 0 0 9 PROVIDENCE 5 1 6 0 0 0 6 RACELAND 4 1 5 0 1 1 6 RAVENNA 2 0 2 0 0 0 2 12 RUSSELL 12 0 12 0 0 12 14 63 RUSSELL SPRINGS 6 0 6 0 1 1 7			-	1	-	-	-	1
PIONEER VILLAGE5050005PIPPA PASSES1010001PRESTONSBURG1211300013PRINCETON1411502217PROSPECT8190009PROVIDENCE5160006RACELAND4150116RACELAND4150116RACELAND415011550RAVENNA2020002RUSSELL1201200012RUSSELL SPRINGS6060117RUSSELLVILLE1932202224SALYERSVILLE4040001SCIENCE HILL150150520SEBREE2020002SHELBYVILLE1011100011SHEPHERDSVILLE1822001121	PIKEVILLE	18	2	20	5	4	9	29
PIPPA PASSES1010001PRESTONSBURG1211300013PRINCETON1411502217PROSPECT8190009PROVIDENCE5160006RACELAND4150116RACELAND4150116RACLIFF332355101550RAVENNA2020002RUSSELL120120012RUSSELL SPRINGS6060117RUSSELLVILLE1932202224SALYERSVILLE4040001SCOTTSVILLE1501505520SEBREE20200011SHEPHERDSVILLE1822001121	PINEVILLE	8	0	8	0	0	0	8
PRESTONSBURG 12 1 13 0 0 0 13 PRINCETON 14 1 15 0 2 2 17 PROSPECT 8 1 9 0 0 0 9 PROVIDENCE 5 1 6 0 0 0 6 RACELAND 4 1 5 0 1 1 6 RAVENNA 2 0 2 0 0 0 2 RUSSELL 12 0 12 0 0 12 14 63 RUSSELL SPRINGS 6 0 6 0 1 1 7 RUSSELLVILLE		5	0	5	0	0	0	5
PRINCETON1411502217PROSPECT8190009PROVIDENCE5160006RACELAND4150116RADCLIFF332355101550RAVENNA2020002RICHMOND427492121463RUSSELL1201200012RUSSELL SPRINGS6060117RUSSELLVILLE1932202224SALYERSVILLE4040001SCOTTSVILLE1501505520SEBREE20200011SHELBYVILLE1822001121	PIPPA PASSES	1	0	1	0	0	0	1
PROSPECT81900009PROVIDENCE5160006RACELAND4150116RADCLIFF332355101550RAVENNA2020002RICHMOND427492121463RUSSELL1201200012RUSSELL SPRINGS6060117RUSSELLVILLE1932202224SALYERSVILLE4040001SCOTTSVILLE1501505520SEBREE20200011SHELBYVILLE1011100011SHEPHERDSVILLE1822001121	PRESTONSBURG	12	1	13	0	0	0	13
PROVIDENCE5160006RACELAND4150116RADCLIFF332355101550RAVENNA2020002RICHMOND427492121463RUSSELL1201200012RUSSELL SPRINGS6060117RUSSELLVILLE1932202224SALYERSVILLE4040001SCOTTSVILLE1501505520SEBREE20200011SHELBYVILLE1011100011SHEPHERDSVILLE1822001121	PRINCETON	14	1	15	0	2	2	17
RACELAND 4 1 5 0 1 1 6 RACELAND 4 1 5 0 1 1 6 RADCLIFF 33 2 35 5 10 15 50 RAVENNA 2 0 2 0 0 0 2 RICHMOND 42 7 49 2 12 14 63 RUSSELL 12 0 12 0 0 0 12 RUSSELL SPRINGS 6 0 6 0 1 1 7 RUSSELLVILLE 19 3 22 0 2 2 24 SALYERSVILLE 4 0 4 0 0 0 4 SCIENCE HILL 1 0 1 0 0 0 2 SEBREE 2 0 2 0 0 2 2 SHELBYVILLE 16 <td>PROSPECT</td> <td>8</td> <td>1</td> <td>9</td> <td>0</td> <td>0</td> <td>0</td> <td>9</td>	PROSPECT	8	1	9	0	0	0	9
RADCLIFF332355101550RAVENNA2020002RICHMOND427492121463RUSSELL1201200012RUSSELL SPRINGS6060117RUSSELLVILLE1932202224SALYERSVILLE4040004SCIENCE HILL10105520SEBREE20200011SHELBYVILLE1011100011SHEPHERDSVILLE1822001121	PROVIDENCE	5	1	6	0	0	0	6
RAVENNA 2 0 2 0 0 0 2 RICHMOND 42 7 49 2 12 14 63 RUSSELL 12 0 12 0 0 0 12 RUSSELL SPRINGS 6 0 6 0 1 1 7 RUSSELL VILLE 19 3 22 0 2 2 24 SALYERSVILLE 4 0 4 0 0 0 4 SCIENCE HILL 1 0 1 0 0 0 1 SCOTTSVILLE 15 0 15 0 5 5 20 SEBREE 2 0 2 0 0 0 1 1 SHELBYVILLE 10 1 11 0 0 0 11 1 SHEPHERDSVILLE 18 2 20 0 1 1 21	RACELAND	4	1	5	0	1	1	6
RICHMOND427492121463RUSSELL1201200012RUSSELL SPRINGS6060117RUSSELLVILLE1932202224SALYERSVILLE4040004SCIENCE HILL1010011SCOTTSVILLE1501505520SEBREE20200011SHELBYVILLE1822001121	RADCLIFF	33	2	35	5	10	15	50
RUSSELL 12 0 12 0 0 0 12 RUSSELL SPRINGS 6 0 6 0 6 0 1 1 7 RUSSELL VILLE 19 3 22 0 2 2 24 SALYERSVILLE 4 0 4 0 0 0 4 SCIENCE HILL 1 0 1 0 0 0 1 SCOTTSVILLE 15 0 15 0 5 5 20 SEBREE 2 0 2 0 0 0 0 2 SHELBYVILLE 10 1 11 0 0 0 2 SHELBYVILLE 18 2 20 0 1 1 1 2	RAVENNA	2	0	2	0	0	0	2
RUSSELL SPRINGS 6 0 6 0 1 1 7 RUSSELLVILLE 19 3 22 0 2 2 24 SALYERSVILLE 4 0 4 0 0 0 4 SCIENCE HILL 1 0 1 0 0 0 1 SCOTTSVILLE 15 0 15 0 5 5 20 SEBREE 2 0 2 0 0 0 1 SHELBYVILLE 10 1 11 0 0 0 2 SHELBYVILLE 10 1 11 0 0 11 1		42	7	49	2	12	14	63
RUSSELL SPRINGS 6 0 6 0 1 1 7 RUSSELLVILLE 19 3 22 0 2 2 24 SALYERSVILLE 4 0 4 0 0 0 4 SCIENCE HILL 1 0 1 0 0 0 1 SCOTTSVILLE 15 0 15 0 5 5 20 SEBREE 2 0 2 0 0 0 1 SHELBYVILLE 10 1 11 0 0 0 2 SHELBYVILLE 10 1 11 0 0 11 1			0		0			
RUSSELLVILLE 19 3 22 0 2 2 24 SALYERSVILLE 4 0 4 0 0 0 4 SCIENCE HILL 1 0 1 0 0 0 1 SCOTTSVILLE 15 0 15 0 5 5 20 SEBREE 2 0 2 0 0 0 11 SHELBYVILLE 10 1 11 0 0 0 11 SHEPHERDSVILLE 18 2 20 0 1 1 21					0		1	
SALYERSVILLE 4 0 4 0 0 0 4 SCIENCE HILL 1 0 1 0 0 0 1 SCOTTSVILLE 15 0 15 0 5 5 20 SEBREE 2 0 2 0 0 0 11 SHELBYVILLE 10 1 11 0 0 0 11 SHEPHERDSVILLE 18 2 20 0 1 1 21		19	3	22	0	2	2	24
SCIENCE HILL 1 0 1 0 0 0 1 SCOTTSVILLE 15 0 15 0 5 5 20 SEBREE 2 0 2 0 0 0 2 SHELBYVILLE 10 1 11 0 0 0 11 SHEPHERDSVILLE 18 2 20 0 1 1 21								
SCOTTSVILLE 15 0 15 0 5 5 20 SEBREE 2 0 2 0 0 0 2 2 SHELBYVILLE 10 1 11 0 0 0 11 SHEPHERDSVILLE 18 2 20 0 1 1 21								
SEBREE 2 0 2 0 0 0 2 SHELBYVILLE 10 1 11 0 0 0 11 SHEPHERDSVILLE 18 2 20 0 1 1 21		-		-	-		-	
SHELBYVILLE 10 1 11 0 0 0 11 SHEPHERDSVILLE 18 2 20 0 1 1 21								
SHEPHERDSVILLE 18 2 20 0 1 1 21						-	-	
					-			
SHIVELY 18 2 20 2 5 7 27	SHELLESVILLE	18	2	20		5		

MUNICIPALITY		JLL TIME I		FU	LL TIME CIV		TOTAL
		CEMENT O			EMPLOYE		EMPLOYEES
	MALE	FEMALE	TOTAL	MALE	FEMALE	TOTAL	
SILVER GROVE	1	0	1	0	0	0	1
SIMPSONVILLE	0	0	0	0	0	0	0
SOMERSET	33	0	33	1	2	3	36
SOUTH SHORE	1	0	1	0	0	0	1
SOUTHGATE	7	0	7	0	0	0	7
SPRINGFIELD	8	0	8	0	0	0	8
ST MATTHEWS	28	3	31	0	6	6	37
STAMPING GROUND	1	0	1	0	0	0	1
STANFORD	8	0	8	1	0	1	9
STANTON	10	0	10	0	0	0	10
STRATHMOR VILLAGE	2	0	2	0	0	0	2
STURGIS	5	0	5	0	0	0	5
TAYLOR MILL	6	2	8	0	1	1	9
TAYLORSVILLE	5	0	5	0	0	0	5
TOMPKINSVILLE	9	0	9	2	1	3	12
TRENTON	1	0	1	0	0	0	1
UNIONTOWN	2	0	2	0	0	0	2
VANCEBURG	6	0	6	0	0	0	6
VERSAILLES	21	2	23	1	7	8	31
VILLA HILLS	8	0	8	0	1	1	9
VINE GROVE	6	1	7	0	1	1	8
WALTON	0	0	0	0	0	0	0
WARSAW	4	0	4	0	0	0	4
WAYLAND	1	0	1	0	0	0	1
WEST BUECHEL	12	1	13	0	0	0	13
WEST LIBERTY	7	0	7	5	1	6	13
WEST POINT	4	0	4	0	0	0	4
WHEELWRIGHT	1	0	1	0	0	0	1
WHITESBURG	6	0	6	0	0	0	6
WICKLIFFE	1	0	1	0	0	0	1
WILDER	8	0	8	0	0	0	8
WILLIAMSBURG	10	1	11	0	1	1	12
WILLIAMSTOWN	5	0	5	0	0	0	5
WILLIAMSTOWN	5	2	7	0	1	1	8
WINCHESTER	30	0	30	2	10	12	42
WINGO	1	0	1	0	0	0	42
WORTHINGTON	3	0	3	0	0	0	3
WURTLAND	1	0	1	0	0	0	1
TOTAL	3.496	308	3.804	288	633	921	4,725

SHERIFF'S DEPARTMENTS 2001

MALE FEMALE TOTAL MALE FEMALE TOTAL ADAIR 4 0 4 0 2 2 ALLEN 9 0 9 1 0 1 1 ANDERSON 5 2 7 0 1 1 1 BALLARD 8 1 9 0 0 0 0 BARREN 8 2 10 0 1 1 1 BATH 3 0 3 1 0 1 1 1 BARREN 8 2 10 0 0 0 1 1 BOURDN 4 1 5 0 1 1 1 BOYD 17 2 19 0 2 2 2 2 2 2 2 2 2 2 2 2 2 2 2 2 2 2	OYEES
ADAIR 4 0 4 0 2 2 ALLEN 9 0 9 1 0 1 1 ANDERSON 5 2 7 0 1 1 1 BALLARD 8 1 9 0 0 0 1 1 BARH 8 2 10 0 1 1 1 1 BARH 8 2 10 0 0 1 <td< th=""><th></th></td<>	
ALLEN 9 0 9 1 0 1 ANDERSON 5 2 7 0 1 1 BALLARD 8 1 9 0 0 0 BARREN 8 2 10 0 1 1 1 BATH 3 0 3 1 0 1 1 BONE 100 5 105 1 9 10 1 BONE 100 5 105 1 9 10 1 BOVD 17 2 19 0 2 2 2 BOYLE 5 1 6 0 1 1 1 BRECKINRIDGE 5 2 7 0 0 0 2 BULLIT 2 0 2 0 0 0 2 CALDWAY 17 3 20 0 0 0	6
ANDERSON 5 2 7 0 1 1 BALLARD 8 1 9 0 0 0 BARREN 8 2 10 0 1 1 1 BATH 3 0 3 1 0 1 1 1 BLL 8 2 10 0 0 0 1 BULL 8 2 10 0 0 0 1 BOURDN 4 1 5 0 1 1 1 BOYD 17 2 19 0 2 2 2 BYLE 5 1 6 0 1 1 1 BREATHIT 5 0 5 1 0 1 1 BRECKINRIDGE 5 1 6 0 1 1 1 CALDWELL 5 1 6 0 <td< td=""><td>10</td></td<>	10
BALLARD 8 1 9 0 0 0 BAREN 8 2 10 0 1 <t< td=""><td>8</td></t<>	8
BARREN 8 2 10 0 1 1 BATH 3 0 3 1 0 1 BATH 3 0 3 1 0 1 BATH 8 2 10 0 0 0 BOONE 1000 5 105 1 9 10 1 BOVNE 100 5 105 1 9 10 1 BOYD 17 2 19 0 2 2 2 BOYLE 5 1 6 0 1 1 1 BRACKEN 2 0 2 1 0 1 1 BREATHITT 5 0 5 1 0 1 1 BULLITT 28 2 30 0 4 4 2 CALDWAY 17 3 20 0 0 0 2	9
BATH 3 0 3 1 0 1 BELL 8 2 10 1 1<	11
BELL 8 2 10 0 0 0 BOONE 1000 5 105 1 9 10 1 BOURBON 4 1 5 0 1 1 1 BOYD 17 2 19 0 2 2 2 BOYLE 5 1 6 0 1 1 1 BRECKEN 2 0 2 1 0 1 1 BRECKINRIDGE 5 2 7 0 0 0 0 BULLITT 28 2 30 0 4 4 2 CALDWELL 5 1 6 0 1 1 1 2 CALIOWAY 17 3 20 0 0 0 0 CARNISE 3 1 4 0 1 1 1 CAROLL 4 1 5 <td>4</td>	4
BOONE 100 5 105 1 9 10 1 BOURBON 4 1 5 0 1 1 BOYD 17 2 19 0 2 2 2 BOYLE 5 1 6 0 1 1 1 BRACKEN 2 0 2 1 0 1 1 BREATHITT 5 0 5 1 0 1 1 BREXINRIDGE 5 2 7 0 0 0 1 BUTLER 6 0 6 0 2 2 CALDWELL 5 1 6 0 1 1 CALLOWAY 17 3 20 0 0 0 CARLOWAY 17 3 20 0 0 0 CARLOWAY 17 3 20 0 0 0 <t< td=""><td>10</td></t<>	10
BOURBON 4 1 5 0 1 1 BOYD 17 2 19 0 2 2 3 BOYLE 5 1 6 0 1 1 1 BRACKEN 2 0 2 1 0 1 1 BREATHITT 5 0 5 1 0 1 1 BRECKINRIDGE 5 2 7 0 0 0 1 BUTLER 6 0 6 0 2 2 2 CALDWELL 5 1 6 0 1 1 1 CALDWAY 17 3 20 0 0 0 2 CALLOWAY 17 3 20 0 0 0 2 CARDELL 9 1 10 0 1 1 1 CAREQUAY 17 3 1 4	15
BOYD 17 2 19 0 2 2 2 BOYLE 5 1 6 0 1 1 1 BRACKEN 2 0 2 1 0 1 1 BREATHITT 5 0 5 1 0 1 1 BRECKINRIDGE 5 2 7 0 0 0 0 BULLITT 28 2 30 0 4 4 2 CALDWELL 5 1 6 0 1 1 1 CALDWAY 17 3 20 0 0 0 2 CALDWAY 17 3 20 0 0 0 2 CARDELL 9 1 10 0 1 1 1 CARDELL 4 1 5 0 0 0 0 CARPELL 3 1 4	6
BOYLE 5 1 6 0 1 1 BRACKEN 2 0 2 1 0 1 BREATHITT 5 0 5 1 0 1 BRECKINRIDGE 5 2 7 0 0 0 BULLITT 28 2 30 0 4 4 1 BUTLER 6 0 6 0 2 2 2 CALDWELL 5 1 6 0 1 1 1 CALLOWAY 17 3 20 0 0 0 2 CALDWELL 9 1 10 0 1 1 1 CARLISLE 3 1 4 0 0 0 0 CARROLL 4 1 5 0 2 2 2 CASEY 3 1 4 0 1 1 1<	21
BRACKEN 2 0 2 1 0 1 BREATHITT 5 0 5 1 0 1 BRECKINRIDGE 5 2 7 0 0 0 BULLITT 28 2 30 0 4 4 2 BUTLER 6 0 6 0 2 2 2 CALDWELL 5 1 6 0 1 1 1 CALLOWAY 17 3 20 0 0 0 2 CAMPBELL 9 1 10 0 1 1 1 CARROLL 4 1 5 0 0 0 2 CARRER 4 1 5 0 2 2 2 CASEY 3 1 4 0 1 1 1 CHRSTIAN 14 3 17 0 0 <td< td=""><td>7</td></td<>	7
BREATHITT 5 0 5 1 0 1 BRECKINRIDGE 5 2 7 0 0 0 BULLITT 28 2 30 0 4 4 2 BUTLER 6 0 6 0 2 2 2 CALDWELL 5 1 6 0 1 1 1 CALDWAY 17 3 20 0 0 0 2 CARDBELL 9 1 10 0 1 1 1 1 1 CARROLL 4 1 5 0 0 0 0 1 <td>3</td>	3
BRECKINRIDGE 5 2 7 0 0 0 BULLITT 28 2 30 0 4 4 4 5 BUTLER 6 0 6 0 2 2 2 CALDWELL 5 1 6 0 1 1 1 CALDWAY 17 3 20 0 0 0 2 CALLOWAY 17 3 20 0 0 0 2 CARDUL 9 1 10 0 1 1 1 1 CARROLL 4 1 5 0 0 0 0 CARTER 4 1 5 0 2 2 2 CASEY 3 1 4 0 1 1 1 CHRISTIAN 14 3 17 0 0 0 2 CLARK 12 1	6
BULLITT 28 2 30 0 4 4 2 BUTLER 6 0 6 0 2 2 2 CALDWELL 5 1 6 0 1 1 1 CALDWAY 17 3 20 0 0 0 2 CAMPBELL 9 1 10 0 1 1 1 CARISLE 3 1 4 0 0 0 0 CARROLL 4 1 5 0 0 0 0 CARRER 4 1 5 0 2 2 2 CASEY 3 1 4 0 1 1 1 CHRISTIAN 14 3 17 0 0 0 2 CLAY 6 0 6 0 2 2 2 2 CRITTENDEN 2 0	7
BUTLER 6 0 6 0 2 2 CALDWELL 5 1 6 0 1 1 CALOWAY 17 3 20 0 0 0 2 CALLOWAY 17 3 20 0 0 0 2 CAMPBELL 9 1 10 0 1 1 1 1 CARLISLE 3 1 4 0 0 0 0 0 CARROLL 4 1 5 0 2 2 2 CARER 4 1 5 0 2 2 2 CASEY 3 1 4 0 1 1 1 CHRISTIAN 14 3 17 0 0 0 2 CLARK 12 1 13 0 2 2 2 2 CLAY 6 0	34
CALDWELL 5 1 6 0 1 1 CALLOWAY 17 3 20 0 0 0 2 CAMPBELL 9 1 10 0 1 1 1 1 CARLISLE 3 1 4 0 0 0 0 CARROLL 4 1 5 0 0 0 0 CARRER 4 1 5 0 2 2 2 CASEY 3 1 4 0 1 1 1 CHRISTIAN 14 3 17 0 0 0 2 CLARK 12 1 13 0 2 2 2 CLARK 12 1 3 1 1 2 2 CLARK 12 1 3 1 1 2 2 2 2 CLAY 6	8
CALLOWAY 17 3 20 0 0 0 2 CAMPBELL 9 1 10 0 1	7
CAMPBELL 9 1 10 0 1 1 1 CARLISLE 3 1 4 0 0 0 0 CARROLL 4 1 5 0 0 0 0 CARROLL 4 1 5 0 2 2 0 CARTER 4 1 5 0 2 2 0 CASEY 3 1 4 0 1 1 1 CHRISTIAN 14 3 17 0 0 0 1 CLARK 12 1 13 0 2 2 2 CLAY 6 0 6 0 2 2 2 CLINTON 2 1 3 1 1 2 2 CRITTENDEN 2 0 2 0 1 1 1 DAVIESS 30 1 31	20
CARLISLE 3 1 4 0 0 0 CARROLL 4 1 5 0 0 0 0 CARTER 4 1 5 0 2 2 2 CASEY 3 1 4 0 1 1 1 CHRISTIAN 14 3 17 0 0 0 1 CLARK 12 1 13 0 2 2 1 CLAY 6 0 6 0 2 2 1 CLINTON 2 1 3 1 1 2 1 CRITTENDEN 2 0 2 0 1 1 1 CUMBERLAND 4 0 4 0 1 1 1 DAVIESS 30 1 31 3 10 13 4 ELLIOTT 3 0 3 0 <td>11</td>	11
CARROLL 4 1 5 0 0 0 CARTER 4 1 5 0 2 2 CASEY 3 1 4 0 1 1 CHRISTIAN 14 3 17 0 0 0 CLARK 12 1 13 0 2 2 CLARK 12 1 13 0 2 2 2 CLARK 12 1 13 0 2 2 2 CLARK 12 1 13 0 2 2 2 CLAY 6 0 6 0 2 2 2 CLAY 6 0 2 0 2 1 3 1 2 CLINTON 2 1 3 1 1 2 2 CRITTENDEN 2 0 2 0 1 1 DAVIESS 30 1 31 3 10 13 4 4	4
CARTER 4 1 5 0 2 2 CASEY 3 1 4 0 1 1 CHRISTIAN 14 3 17 0 0 0 1 CLARK 12 1 13 0 2 2 1 CLARK 12 1 13 0 2 2 1 CLAY 6 0 6 0 2 2 1 CLINTON 2 1 3 1 1 2 CRITTENDEN 2 0 2 0 1 1 CWBERLAND 4 0 4 0 1 1 DAVIESS 30 1 31 3 10 13 EDMONSON 4 0 4 2 0 2 2 ELLIOTT 3 0 3 0 1 1 1 ESTILL 4 0 4 2 2 2 2 FAYETTE	5
CASEY 3 1 4 0 1 1 CHRISTIAN 14 3 17 0 0 0 1 CLARK 12 1 13 0 2 2 1 CLAY 6 0 6 0 2 2 1 CLAY 6 0 6 0 2 2 1 CLINTON 2 1 3 1 1 2 CRITTENDEN 2 0 2 0 1 1 CUMBERLAND 4 0 4 0 1 1 1 DAVIESS 30 1 31 3 10 13 4 DAVIESS 30 1 31 3 10 13 4 ELLIOTT 3 0 3 0 1 1 ESTILL 4 0 4 0 2 2 2 FAYETTE 44 6 50 4 25 29 2 </td <td>7</td>	7
CHRISTIAN 14 3 17 0 0 0 1 CLARK 12 1 13 0 2 2 1 CLAY 6 0 6 0 2 2 1 CLINTON 2 1 3 1 1 2 1 CRITTENDEN 2 0 2 0 1 1 1 CUMBERLAND 4 0 4 0 1 1 1 DAVIESS 30 1 31 3 10 13 4 EDMONSON 4 0 4 0 2 2 1 ESTILL 4 0 4 0 2 2 1 1 ESTILL 4 0 4 0 2 2 2 1 FAYETTE 44 6 50 4 25 29 1 FLEMING 5 1 6 0 0 0 0 0	5
CLARK 12 1 13 0 2 2 1 CLARK 12 1 13 0 2 2 1 CLAY 6 0 6 0 6 0 2 2 1 CLAY 6 0 6 0 2 2 2 1 CLINTON 2 1 3 1 1 2 2 2 1 3 1 1 2 2 2 1 3 1 1 2 2 2 1 3 1 1 2 2 2 1 3 1 1 2 2 2 1 3 1 1 2 1 <th1< th=""> 1 1</th1<>	<u>.</u> 17
CLAY 6 0 6 0 2 2 CLINTON 2 1 3 1 1 2 1 CRITTENDEN 2 0 2 0 1 1 2 CUMBERLAND 4 0 4 0 1 1 1 DAVIESS 30 1 31 3 10 13 4 EDMONSON 4 0 4 2 0 2 2 ELLIOTT 3 0 3 0 1 1 1 ESTILL 4 0 4 0 2 2 2 FAYETTE 44 6 50 4 25 29 7 FLEMING 5 1 6 0 0 0 0	15
CLINTON 2 1 3 1 1 2 CRITTENDEN 2 0 2 0 1 1 1 CUMBERLAND 4 0 4 0 1 1 1 DAVIESS 30 1 31 3 10 13 4 EDMONSON 4 0 4 2 0 2 2 ELLIOTT 3 0 3 0 1 1 1 ESTILL 4 0 4 0 2 2 2 FAYETTE 44 6 50 4 25 29 7 FLEMING 5 1 6 0 0 0 0	8
CRITTENDEN 2 0 2 0 1 1 CUMBERLAND 4 0 4 0 1 1 1 DAVIESS 30 1 31 3 10 13 4 EDMONSON 4 0 4 2 0 2 4 ELLIOTT 3 0 3 0 1 1 1 ESTILL 4 0 4 0 2 2 2 FAYETTE 44 6 50 4 25 29 7 FLEMING 5 1 6 0 0 0 0	5
CUMBERLAND 4 0 4 0 1 1 DAVIESS 30 1 31 3 10 13 4 EDMONSON 4 0 4 2 0 2 6 ELLIOTT 3 0 3 0 1 1 1 ESTILL 4 0 4 0 2 2 7 FAYETTE 44 6 50 4 25 29 7 FLEMING 5 1 6 0 0 0 0	3
DAVIESS 30 1 31 3 10 13 4 EDMONSON 4 0 4 2 0 2 2 ELLIOTT 3 0 3 0 1 1 1 ESTILL 4 0 4 0 2 2 2 FAYETTE 44 6 50 4 25 29 2 FLEMING 5 1 6 0 0 0 1	5
EDMONSON 4 0 4 2 0 2 ELLIOTT 3 0 3 0 1 1 ESTILL 4 0 4 0 2 2 FAYETTE 44 6 50 4 25 29 7 FLEMING 5 1 6 0 0 0 0	<u>.</u> 14
ELLIOTT 3 0 3 0 1 1 ESTILL 4 0 4 0 2 2 FAYETTE 44 6 50 4 25 29 FLEMING 5 1 6 0 0 0	6
ESTILL 4 0 4 0 2 2 FAYETTE 44 6 50 4 25 29 7 FLEMING 5 1 6 0 0 0 0	4
FAYETTE 44 6 50 4 25 29 29 FLEMING 5 1 6 0 0 0 0	6
FLEMING 5 1 6 0 0 0	. 79
	6
	22
FRANKLIN 11 2 13 0 0 0 1	13
	4
	8
	6
	21
	13
	14
	3
	<u>.</u> 13
	6
	<u> </u>
	20
	<u>6</u>
	7
	/ 24

SHERIFF'S DEPARTMENTS 2001

COUNTY		ULL TIME L RCEMENT O		FUL	L TIME CIVI EMPLOYEES		TOTAL EMPLOYEES
	MALE	FEMALE	TOTAL	MALE	FEMALE	TOTAL	
HENRY	5	1	6	0	0	0	6
HICKMAN	2	1	3	0	0	0	3
HOPKINS	11	2	13	0	2	2	15
JACKSON	7	0	7	0	2	2	9
JEFFERSON	164	38	202	17	31	48	250
JESSAMINE	20	1	21	1	3	4	25
JOHNSON	0	0	0	0	0	0	0
KENTON	29	0	29	0	3	3	32
KNOTT	5	0	5	0	2	2	7
KNOX	5	1	6	0	3	3	9
LARUE	6	0	6	1	0	1	7
LAUREL	0	0	0	0	0	0	0
LAWRENCE	0	0	0	0	0	0	0
LEE	1	0	1	0	1	1	2
LEE	5	0	5	0	2	2	7
LEICHER	7	0	7	3	2	5	12
LEWIS	5	1	6	0	1	1	7
LINCOLN	5	1	6	1	1	2	8
LIVINGSTON	6	1	7	0	0	0	7
LOGAN	14	2	16	0	1	1	17
LYON	3	1	4	0	0	0	4
MADISON	13	3	16	1	0	1	4
MAGOFFIN	4	1	5	0	0	1	6
MAGOFFIN	3	0	3	0	1	1	4
MARION	17	2	19	0	2	2	21
	3		3	-			
MARTIN	10	0	10	0	2 2	2 2	5 12
MASON	31	-	34	0			
MCCRACKEN MCCREARY	7	3	34 7	-	1	1	35
	-	0		0	1	1	8
MCLEAN	4	1	5	0	1	1	6
MEADE	7	1	8	0	2	2	10
MENIFEE	6	0	6	0	0	0	6
MERCER	5	2	7	0	1	1	8
METCALFE	0	0	0	0	0	0	0
MONROE	6	0	6	1	1	2	8
MONTGOMERY	15	0	15	0	3	3	18
MORGAN	2	1	3	0	0	0	3
MUHLENBERG	9	3	12	0	0	0	12
NELSON	18	1	19	1	4	5	24
NICHOLAS	0	0	0	0	0	0	0
OHIO	16	2	18	0	1	1	19
OLDHAM	16	3	19	0	1	1	20
OWEN	4	0	4	0	1	1	5
OWSLEY	4	0	4	0	0	0	4
PENDLETON	5	0	5	0	1	1	6
PERRY	13	3	16	0	0	0	16
PIKE	18	0	18	3	9	12	30
POWELL	8	1	9	0	1	1	10
PULASKI	23	1	24	3	3	6	30
ROBERTSON	1	0	1	0	0	0	1
ROCKCASTLE	4	2	6	0	1	1	7

SHERIFF'S DEPARTMENTS 2001

COUNTY	_	ULL TIME LA RCEMENT OF		-	L TIME CIVI EMPLOYEES		TOTAL EMPLOYEES
	MALE	FEMALE	TOTAL	MALE	FEMALE	TOTAL	
ROWAN	9	0	9	0	3	3	12
RUSSELL	9	1	10	0	1	1	11
SCOTT	22	2	24	0	1	1	25
SHELBY	16	4	20	0	0	0	20
SIMPSON	9	0	9	0	2	2	11
SPENCER	5	0	5	0	0	0	5
TAYLOR	8	1	9	0	3	3	12
TODD	2	1	3	0	1	1	4
TRIGG	5	2	7	0	0	0	7
TRIMBLE	2	1	3	0	0	0	3
UNION	6	1	7	0	1	1	8
WARREN	41	6	47	4	3	7	54
WASHINGTON	3	1	4	0	0	0	4
WAYNE	4	1	5	1	1	2	7
WEBSTER	5	2	7	0	0	0	7
WHITLEY	10	0	10	0	3	3	13
WOLFE	4	0	4	0	2	2	6
WOODFORD	5	0	5	0	0	0	5
TOTAL	165	23	188	5	21	26	214

COUNTY POLICE DEPARTMENTS

COUNTY	FULL TIME LAW ENFORCEMENT OFFICERS			FUL	L TIME CIV	TOTAL EMPLOYEES	
	MALE	FEMALE	TOTAL	MALE	FEMALE	TOTAL	
ANDERSON	2	0	2	0	0	0	2
BOONE	0	0	0	0	0	0	0
BOYD	10	0	10	1	0	1	11
CAMPBELL	24	4	28	1	7	8	36
CHRISTIAN	8	1	9	0	1	1	10
GALLATIN	1	0	1	0	0	0	1
JEFFERSON	420	64	484	48	96	144	628
KENTON	35	0	35	0	2	2	37
NELSON	0	0	0	0	0	0	0
OLDHAM	28	1	29	0	3	3	32
WOODFORD	18	0	18	2	0	2	20
TOTAL	546	70	616	52	109	161	777

DRUG TASK FORCES 2001

AGENCY	FULL TIME LAW ENFORCEMENT OFFICERS			FUL	L TIME CIVI EMPLOYEE	TOTAL EMPLOYEES	
	MALE	FEMALE	TOTAL	MALE	FEMALE	TOTAL	
BUFFALO TRACE / GATEWAY	3	1	4	0	0	0	4
NARCOTIC TASK FORCE							
LAKE CUMBERLAND DRUG	4	0	4	0	1	1	5
TASK FORCE							
F IVCO AREA DRUG TASK	7	0	7	0	1	1	8
FORCE (F A D E)							
NORTHERN KENTUCKY	8	0	8	1	1	2	10
NARCOTICS ENFORCEMENT							
PENNYRILE NARCOTICS TASK	6	3	9	0	0	0	9
FORCE							
TOTAL	28	4	32	1	3	4	36

OTHER LAW ENFORCEMENT AGENCIES

AGENCY		ULL TIME LA RCEMENT OF		FUI	LL TIME CIV EMPLOYEE	TOTAL EMPLOYEES	
	MALE	FEMALE	TOTAL	MALE	FEMALE	TOTAL	
BLUE GRASS AIRPORT	19	1	20	5	4	9	29
CINCINNATI - NORTHERN KENTUCKY AIRPORT	36	2	38	5	10	15	53
TENNESSEE VALLEY AUTHORITY POLICE	8	0	8	0	0	0	8
TOTAL	63	3	66	10	14	24	90

COLLEGES, SCHOOLS AND UNIVERSITIES

2001

AGENCY	FULL TIME LAW ENFORCEMENT OFFICERS			FUL	L TIME CIV	TOTAL EMPLOYEES	
	MALE	FEMALE	TOTAL	MALE	FEMALE	TOTAL	
EASTERN KY UNIVERSITY	18	1	19	4	6	10	29
FAYETTE CO SCHOOLS	17	9	26	2	2	4	30
JEFF COMMUNITY COLLEGE	0	0	0	0	0	0	0
JEFFERSON CO SCHOOL SEC	16	1	17	3	3	6	23
KENTUCKY STATE UNIVERSITY	0	0	0	0	0	0	0
MOREHEAD STATE UNIVERSITY	8	1	9	1	4	5	14
MURRAY STATE UNIVERSITY	11	1	12	3	7	10	22
NORTHERN KY UNIVERSITY	12	2	14	12	5	17	31
UNIVERSITY OF KENTUCKY	27	7	34	9	5	14	48
UNIVERSITY OF LOUISVILLE	23	1	24	7	3	10	34
WESTERN KY UNIVERSITY	21	1	22	0	8	8	30
TOTAL	153	24	177	41	43	84	261

STATE AGENCIES

AGENCY		ULL TIME LA CEMENT OF	- · ·	FUL	L TIME CIVI EMPLOYEE		TOTAL EMPLOYEES
	MALE	FEMALE	TOTAL	MALE	FEMALE	TOTAL	
ALCOHOLIC BEVERAGE	39	4	43	1	2	3	46
CONTROL							
DEPARTMENT OF	11	0	11	0	7	7	18
INSURANCE FRAUD							
KENTUCKY ATTORNEY	34	4	38	1	6	7	45
GENERAL'S OFFICE							
FISH & WILDLIFE RESOURCES/	146	2	148	5	3	8	156
KENTUCKY WATER PATROL							
KENTUCKY HORSE PARK	8	0	8	0	0	0	8
KENTUCKY STATE POLICE	921	33	954	383	352	735	1689
MOTOR VEHICLE	167	6	173	46	57	103	276
ENFORCEMENT							
PARK SECURITY	61	2	63	0	0	0	63
TOTAL	1,387	51	1,438	436	427	863	2,301
TOTAL ALL AGENCIES	5,838	483	6,321	833	1,250	2,083	8,404

LAW ENFORCEMENT OFFICERS ASSAULTED

A total of 1,021 police officers were assaulted in Kentucky during 2001. The chart below shows the type of activity the officer was performing; type of weapon used in the assault, and type of officer assignment.

Of the 1,021 officers assaulted, 360 officers received personal injury. This number represents 35.3% of the total number of officers assaulted. 92.7% of the police assaults were cleared.

TYPE OF ACTIVITY		TYPE OF WEAPON				TYPE OF ASSIGNMENT							
	TOTAL ASSAULT BY WEAPON	FIRE- ARM	KNIFE OR OTHER CUTTING INSTR- UMENT	OTHER DANGE- ROUS WEAPONS	HANDS, FISTS, FEET, ETC.	TWO- OFFICER VEHICLE	ONE-OFFICER VEHICLE		DETECTIVE OR SPECIAL ASSIGN		OTHER		
							ALONE	ASSIS- TED	ALONE	ASSIS- TED	ALONE	ASSIS- TED	
Responding to "Disturbance" calls (family quarrels, man with gun, etc.)	279	49	14	32	184	15	87	160	2	0	10	5	
Burglaries in progress or pursuing burglary suspects	13	3	0	2	8	1	2	7	3	0	0		
Robberies in progress or pursuing robbery suspects	14	2	2	4	6	0	9	3	0	0	2	0	
Attempting other arrests	162	4	4	45	109	15	36	89	6	8	3		
Civil disorder (riot, mass disobedience)	9	0	1	1	7	0	2	6	0	0	0	1	
Handling, transporting, custody of prisoners	67	1	1	10	55	6	26	28	2	1	0	4	
Investigating suspicious persons or circumstances	79	12	1	23	43	6	21	41	0	6	4	1	
Ambush, no warning	0	0	0	0	0	0	0	0	0	0	0	0	
Mentally deranged	19	2	2	1	14	0	4	13	0	0	2	0	
Traffic pursuits and stops	265	5	4	201	55	19	135	100	3	2	2	4	
All other	114	16	5	28	65	13	36	46	3	1	6		
TOTAL	1,021	94	34	347	546	75	358	493	19	18	29	29	

IMPORTANT NOTICE

Here is your copy of the 2001 CRIME IN KENTUCKY report. If you want to receive the 2002 report, please print or type your name and address below and return this form.

Law enforcement and criminal justice agencies do not need to return this form unless address corrections are needed. Individual requests must return the completed form. Existing mailing lists are being revised to include law enforcement and criminal justice agencies and only those individuals who respond to this notice.

ENTUCAL	Name				- ENTUCAL
STATE	Agency/Compa	ny			 STATE
POLICE	Address				 POLICE
	City,	State, Zij	p		 _
Circle one Individu	l News media	State Agency	AD Dist	Other	
		Fold and	tape		
area code phone nun	ıber				

You may FAX a copy of this form to the Kentucky State Police at

FAX # 502 226-2170 ATTN: UCR UNIT

Please Place Stamp Here

KENTUCKY STATE POLICE CRIMINAL IDENTIFICATION & RECORDS BRANCH 1250 Louisville Road Frankfort, KY 40601