1998



CRIME IN KENTUCKY

# CRIME IN KENTUCKY

# COMMONWEALTH OF KENTUCKY 1998 CRIME REPORT

# PAUL E. PATTON GOVERNOR

# ROBERT F. STEPHENS ACTING COMMISSIONER KENTUCKY STATE POLICE

Printed with State funds FY 2000



PAUL E. PATTON GOVERNOR 700 CAPITOL AVENUE SUITE 100 FRANKFORT, KY 40601 (502) 584-2611 FAX. (502) 564-2517

My Fellow Kentuckians:

Crime affects the lives of all Kentuckians. This 1998 Crime in Kentucky report presents a statewide overview of serious crimes that have occurred within our Commonwealth.

As concerned citizens, we strive to make our state a safer place in which to live. I am hopeful that the information contained in this report will aid in your awareness of the reality of crime and the necessity for developing effective strategies to combat criminal acts.

It is extremely important for all citizens of Kentucky to become actively involved in crime prevention. As your Governor, I urge you to continue to support our law enforcement officials in their daily fight against crime.

Sincerely,

Paul E. Patton



# COMMONWEALTH OF KENTUCKY KENTUCKY STATE POLICE 919 VERSAILLES ROAD FRANKFORT 40601


PAUL E. PATTON GOVERNOR Robert F. Stephens Acting Commissioner

The Honorable Paul E. Patton Governor of Kentucky The Capitol Frankfort, Kentucky 40601

Dear Governor Patton:

In accordance with Chapter 17 of the Kentucky Revised Statutes, I am pleased to submit to you and the citizens of Kentucky the 29th annual Crime in Kentucky Report.

It must be noted that these crime statistics could not have been accurately compiled without the dedication and cooperation of all law enforcement agencies throughout the Commonwealth.



The Kentucky State Police pledges its continued support to improving the quality, accuracy and timeliness of Kentucky's Uniform Crime Reporting System.

Respectfully submitted,

Robert F. Stephens Acting Commissioner



AN EQUAL OPPORTUNITY EMPLOYER M/F/D

# **DEDICATION**

This 1998 Crime in Kentucky Report is dedicated to:

#### **REGINA NICKLES**

(Harrodsburg Police Department)

# **MICHAEL PARTIN**


(Covington Police Department)

#### and

#### **BRANDON THACKER**

(Department of Alcoholic Beverage Control)

WHO PAID THE SUPREME SACRIFICE OF THEIR LIVES
ON BEHALF OF THE CITIZENS
OF THE COMMONWEALTH OF KENTUCKY



Harrodsburg Police Officer Regina Woodward Nickles, 45, the only woman to serve as a Harrodsburg patrol officer, was shot and killed February 24, 1998, while responding to a citizen's complaint.

It had been reported that a man was acting suspiciously, crawling around in the parking lot of a local factory. Officer Nickles and a fellow officer arrived at the factory in separate cruisers at approximately the same time. The two officers found the man lying in a field near the factory and when confronted by Officer Nickles, he fired his weapon, striking her twice. The accompanying officer returned fire, wounding the suspect. He was immediately apprehended and taken to a nearby hospital. Officer Regina Nickles was pronounced dead at the same hospital. She was the first Harrodsburg police officer to be killed in the line of duty, as well as the first female officer killed in the state of Kentucky.

Officer Regina Nickles will not only be missed by the loving family she left behind, but also by those who worked with her at the Harrodsburg Police Department, where she was a 15-year veteran, as well as the citizens of Mercer County, who she so loyally served.



On January 4, 1998, Officer Mike Partin, 25, drowned as a result of a fall from the Clay Wade Bailey Bridge into the Ohio River. Officer Partin, a member of the Covington Police Department, was responding to a call for assistance from a fellow police officer with another law enforcement agency. The officer had stopped a suspected drunk-driver who left his vehicle and fled on foot across the bridge. He radioed for help and Officer Partin responded to the call. He drove onto the three-lane bridge and parked his cruiser just north of the pursuit. When Officer Partin attempted to jump from the bridge's roadway to a walkway where the pursuit was taking place, he fell through an opening in the bridge into the Ohio River below.

Since the age of 6, Officer Partin's career goal had been to be a police officer. His superiors described him as a young, energetic, professional who was always willing to give an extra effort and was striving to be the best officer he could be. A bride of only a few months and a large number of other family members survive him.



On April 16, 1998, Investigator Brandon H. Thacker, 27, and three other Alcoholic Beverage Control agents were traveling on the Western Kentucky Parkway in separate vehicles. Their destination was Henderson, Kentucky, to work an enforcement detail. Investigator Thacker radioed the other agents regarding an erratic driver, indicating his intention to pull the car over. The subject driver pulled alongside Thacker's vehicle on the driver's side and fired three shots. One shot penetrated the driver's side door and struck Investigator Thacker in the upper chest. He died enroute to the Caldwell County Hospital in Princeton, Kentucky. The other A.B.C. agents immediately apprehended the suspect.

Commissioner Richard Johnstone, described Investigator Thacker as a "rising star in the future of the A.B.C.". He is survived by a wife and young daughter.


# 1998 KENTUCKY CRIME FACTS

- 123,914 serious crimes were committed in 1998.
- A serious crime was committed every 4 minutes, 14 seconds.
- Murder was committed every 36 hours, 58 minutes.
- Firearms were used in 69% of all murders.
- 75% of all murder victims were white; 74% were male.
- Rape was committed every 7 hours, 55 minutes.
- Robbery was committed every 2 hours, 32 minutes.
- 56.0% of violent crimes were solved.
- 610 police officers were assaulted.
- 21.9% of property crimes were solved.
- Property crimes outnumbered violent crimes by 8.6 to 1.
- 42,100 persons were arrested for DUI.
- 25,560 arrests were made for drug violations.
- A total of 278,984 arrests were made in 1998.

# 1998 TABLE OF CONTENTS

Message from the Governor	iii
Letter of Transmittal, Acting Commissioner, Kentucky State Police	v
Dedication	vii
Kentucky Crime Facts	xv
Table of Contents	xvii
KENTUCKY'S UNIFORM CRIME REPORTING	1
KENTUCKY UNIFORM CRIME REPORTING SYSTEM	3
STATE OFFENSE DATA	4
OFFENSE DATA	4
CLEARANCE RATES	6
MURDER	7
RAPE	9
ROBBERY	10
AGGRAVATED ASSAULT	11
BURGLARY	12
LARCENY	13
VALUE OF PROPERTY STOLEN/RECOVERED	14
AUTO THEFT	15
ARSON	16
KENTUCKY OFFENSES BY COUNTY AND AGENCY	17
PROGRAMS OF INTEREST	33
BRADY HANDGUN ACT	35
DOMESTIC VIOLENCE	36
HATE/BIAS CRIME	38
DRIVING UNDER THE INFLUENCE	41
DUI CONVICTIONS BY COUNTY	43

STATE ARREST DATA	47
STATE ARREST DATA	51
1998 TOTAL ARRESTS BY AGE-JUVENILE	52
1998 TOTAL ARRESTS BY AGE-ADULT	53
1998 TOTAL ARRESTS BY SEX	55
1998 TOTAL ARRESTS BY RACE	56
TOTAL ARRESTS BY COUNTY-ADULT AND JUVENILE	57
1998 DRUG ARRESTS:	
BY AREA DEVELOPMENT DISTRICT AND DRUG TYPE	97
BY COUNTY AND DRUG TYPE	98
1998 DUI ARRESTS BY AGE, SEX, AND RACE	101
LAW ENFORCEMENT EMPLOYEES:	
MUNICIPAL POLICE DEPARTMENTS	104
SHERIFFS' DEPARTMENTS	109
COUNTY POLICE DEPARTMENTS	111
DRUG TASK FORCES	112
OTHER LAW ENFORCEMENT AGENCIES	112
COLLEGES, SCHOOLS, AND UNIVERSITY DEPARTMENTS	113
STATE AGENCIES	113
LAW ENFORCEMENT OFFICERS ASSAULTED	114



# KENTUCKY'S UNIFORM CRIME REPORTING SYSTEM

#### KENTUCKY'S UNIFORM CRIME REPORTING SYSTEM

Prior to July 1, 1987, Kentucky's Uniform Crime Reporting System was based on monthly summary counts of criminal offenses and arrests. This data submitted by state and local law enforcement agencies was adequate for broad analysis of general crime trends, however it did not provide necessary tools for detailed studies required to meet the needs of criminal justice professionals, the law enforcement community and Kentucky legislators. After July 1, 1987, law enforcement agencies were required to submit "Incident" information which differed from "Summary" in that it provided full detail crime specifics. This marked the beginning of Kentucky's Incident Based Reporting System, which required the submission of either the Uniform Offense Report (UOR1) or the uniform data elements as contained in the statewide database. While not 100% compliant, Kentucky continues to make progress toward full implementation of a complete Incident Based Reporting System. The State has been certified for NIBRS reporting, which is already taking place in selected law enforcement agencies. As more agencies become technologically able to submit incident based information, our crime data will become more complete – thus greatly enhancing our query capabilities.

#### 1998

You should be aware that several adaptations have been made in 1998 data reporting, in an effort to improve the quality of the Crime in Kentucky report. These changes are in accordance with UCR guidelines, and will affect your ability to compare the numbers published in this report with previously published data. Definitions of Part I crimes are listed on each individual offense page, however the following list is intended to help clarify the data classification process: 1) The offense of Murder does not contain suicides, negligent manslaughters, accidental deaths, assaults to murder, traffic fatalities and attempted murders. 2) Rape reflects the number of offenses for each female victim raped or upon whom an assault to rape or attempt to rape has been made. 3) Robbery is a crime committed in the presence of the victim who is directly confronted by the perpetrator and is threatened with force or put in fear that force will be used. 4) In the absence of force or threat of force (as in pocket-picking or pursesnatching), the offense is classified as larceny. 5) Aggravated Assaults include all assaults by one person upon another with the intent to kill, maim, or inflict severe bodily injury with the use of any dangerous weapon. If a dangerous weapon is used, it is not necessary that injury result from the assault. 6) The offense of Burglary includes all offenses known as burglary (any degree) plus attempts to commit burglary. 7) Motor Vehicle Theft also includes attempted theft of a motor vehicle. 8) The offense of Arson has been added to the Part I Crime list, in keeping with the passage of the Anti-Arson Act of 1982 (which dictated this change).

In a multiple-offense situation (committed by the same person or group of persons) the *Hierarchy Rule* is applied. This requires counting only the highest offense for statistical comparison purposes. This applies only to crime reporting and does not affect the number of charges for which the defendant may be prosecuted in the courts. An exception to the Hierarchy Rule is Arson (see page 4).

#### STATE OFFENSE DATA

PART I CRIMES	OFFENSES REPORTED					
CLASSIFICATION	1998	1997	% CHANGE	% DIST.		
MURDER	237	253	-6.32%	.19%		
RAPE	1,107	1,191	-7.05%	.89%		
ROBBERY	3,468	3,886	-10.76%	2.80%		
AGGRAVATED ASSAULT	8,097	7,997	+1.25%	6.53%		
BURGLARY	27,998	27,667	+1.20%	22.60%		
LARCENY THEFT	71,971	74,557	-3.47%	58.08%		
AUTO THEFT	9,752	9,815	64%	7.87%		
ARSON	1,284	1,826	-29.68%	1.04%		
TOTAL	123,914	127,192	-2.58%	100.00%		

The total number of Part I crimes reported by law enforcement agencies in Kentucky during 1997 and 1998 is shown in the chart above. It should be noted that these overall statistics reflect only offenses reported to or known by the police. It should further be noted that a revised 1998 format is being used to compile Part I Crime totals, **which now includes the offense of Arson**. For statistical comparisons, we have listed above the 1997 Part I Crime totals including Arson. This number will differ from the Part I Crime total published in the 1997 Crime in Kentucky.

There were 3,278 fewer Part I offenses reported in 1998, a 2.58% decrease from 1997. The categories of Aggravated Assault and Burglary reflect increases, while Murder, Rape, Robbery, Larceny Theft, Auto Theft and Arson reflect decreases.

When making comparisons between years, the following should be taken into account: (1) Part I offenses are not inclusive of all offenses reported to the police; (2) Increases or decreases in the number of crimes reported can be attributed to a variety of factors, including methods of reporting and tabulating on the part of the law enforcement agencies; (3) Differing levels of citizens' awareness and their responsibility to report crime have a direct impact on the number of reports received by police.

The largest percentage of decrease was in the Arson category, showing 542 fewer reported offenses (-29.68%). The only categories which increased were Aggravated Assault and Burglary, which showed a 1.25% and 1.20% increase respectively. In viewing and comparing this data, it should also be noted that these crime statistics are being reported by the number of victims rather than the number of offenses against the same victim. In keeping with Uniform Crime Reporting guidelines, the Hierarchy Rule is applied in multiple-offense situations. An exception to this rule is Arson, in which each offense (even in the case of multiple charges) is counted for statistical analysis.

#### OFFENSE DATA COLLEGES AND UNIVERSITIES

							AUTO		
JURISDICTION	MURDER	RAPE	ROBBERY	ASSAULT	BURGLARY	LARCENY	THEFT	ARSON	TOTAL
EASTERN KY UNIV	0	2	4	1	4	141	2	0	154
JEFF COMM COLLEGE	0	0	0	0	0	0	0	0	0
KY STATE UNIV	0	1	0	2	13	55	2	0	73
MOREHEAD UNIV	0	1	0	0	10	93	1	0	105
MURRAY ST UNIV	0	0	1	0	8	90	0	2	101
NORTHERN KY UNIV	0	0	0	0	17	46	0	0	63
UNIV OF KENTUCKY	0	1	4	2	54	542	17	6	626
UNIV OF LOUISVILLE	0	1	3	1	9	287	15	0	316
WESTERN KY UNIV	0	1	1	0	1	201	5	2	211
TOTAL	0	7	13	6	116	1,455	42	10	1,649

<sup>\*</sup>The chart above shows Part I offenses which were reported by college and university campuses with security/police departments.

#### **KENTUCKY "CRIME INDEX" = 3,148.2\***

The crime index, or rate, is used nationally and is derived from the following formula: Population divided by 100,000 = XNumber of offenses divided by X = crime index. Kentucky's crime index for 1998 is based on the current estimated population of 3.93 million.

# A SERIOUS CRIME OCCURS IN KENTUCKY EVERY 4 MINUTES 14 SECONDS\*

\*These figures were derived from a 1998 revised format for Part I Crime totals which now includes the offense of Arson. Below, Part I offenses are shown for those jurisdictions over 10,000 in population.

#### **JURISDICTION OVER 10,000 POPULATION**

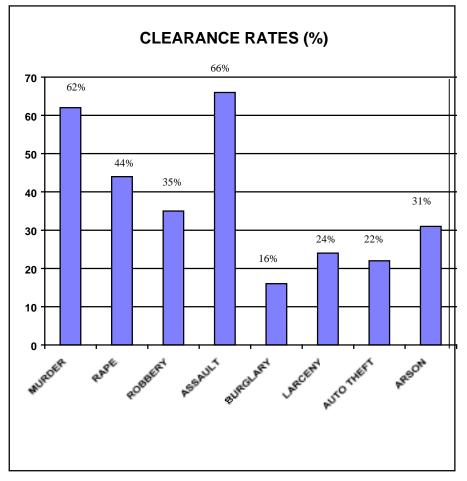
				, , , , , , , , , ,	,,000 1 01 01		AUTO		
JURISDICTION	MURDER	RAPE	ROBBERY	ASSAULT	BURGLARY	LARCENY	THEFT	ARSON	TOTAL
ASHLAND	MUKDEK ()	11	16	95	169	EARCENT 855	51	10	1.207
BEREA	0	3	6	8	87	293	44	2	443
BOWLING GREEN	2	29	92	273	661	2,009	179	6	3,251
CAMPBELLSVILLE	0	0	92	2/3	91	385	28	0	538
COVINGTON	6	32	199	208	703	2.216	287	59	3.710
DANVILLE			199		117	, -	30		- ,
	0	1		20		452		6	638
ELIZABETHTOWN	2	4	30	26	182	755	49	6	1,054
ERLANGER	0	6	6	6	70	404	32	4	528
FLORENCE	0	4	39	43	169	1,333	66	4	1,658
FRANKFORT	0	6	28	43	302	989	58	5	1,431
FT THOMAS	0	1	7	6	32	126	9	1	182
GEORGETOWN	1	8	12	28	191	840	36	8	1,124
GLASGOW	0	4	3	9	72	93	21	1	203
HENDERSON	1	9	25	77	320	1,136	59	7	1,634
HOPKINSVILLE	2	17	75	61	437	1,638	122	12	2,364
INDEPENDENCE	0	5	2	3	98	235	15	0	358
JEFFERSON CO PD	12	67	373	2,548	2,562	7,395	917	39	13,913
JEFFERSONTOWN	0	2	14	14	64	488	45	0	627
LEXINGTON	22	127	470	1,155	2,660	8,318	864	47	13,663
LOUISVILLE	39	93	1,269	1,073	4,592	8,392	2,438	276	18,172
MADISONVILLE	2	8	4	247	138	837	43	4	1,283
MAYFIELD	0	6	10	14	72	146	27	8	283
MIDDLESBORO	1	2	2	17	50	481	26	2	581
MURRAY	1	6	3	30	107	264	20	1	432
NEWPORT	3	10	41	51	125	442	102	5	779
NICHOLASVILLE	0	9	13	28	189	575	45	6	865
OWENSBORO	3	16	45	68	489	1,870	85	3	2,579
PADUCAH	4	21	61	92	352	1,588	120	8	2,246
RADCLIFF	0	16	20	36	209	600	29	4	914
RICHMOND	2	7	29	56	242	940	124	4	1,404
SHIVELY	0	8	56	21	162	636	157	4	1,044
SOMERSET	0	1	1	28	106	457	37	3	633
ST MATTHEWS	0	3	14	5	91	705	56	0	874
WINCHESTER	0	2	10	32	113	576	50	0	783
TOTALS	103	544	2,996	6,446	16,024	48,469	6,271	545	81,398

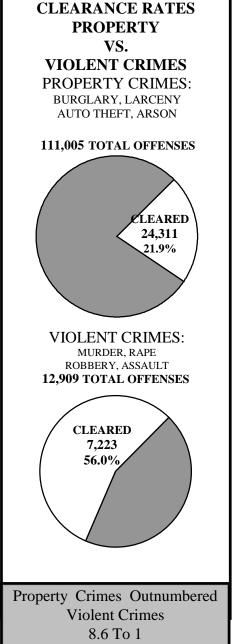
#### **CLEARANCE RATES**

Clearance rates are the percentages of cases cleared (through arrest or exceptional means) when compared with the total number of offenses reported to or known by the police. As shown in the chart, clearance rates for property crimes are traditionally low. With the exception of robbery, clearance rates for violent crimes are high. High clearance rates for murder, rape, and aggravated assault are attributable to the fact that the perpetrator is known, recognizable, or in some way usually associated with the victim. Low clearance rates for robbery as well as property crimes can be attributed to the difficulty of the victim identifying the perpetrator.

The right-hand chart depicts the relative clearance rates of property versus violent Part I crimes.

The chart below depicts relative clearance rates for each of the eight Part I crimes.





#### **MURDER**

#### **DEFINITION**

Murder is the unlawful killing of a human being with malice aforethought. Suicides, accidental deaths, negligent manslaughters, assaults to murder, traffic fatalities, and attempted murders are not included.

NUMBER REPORTED	CLEARANCES	RATE
237	148	62.45%

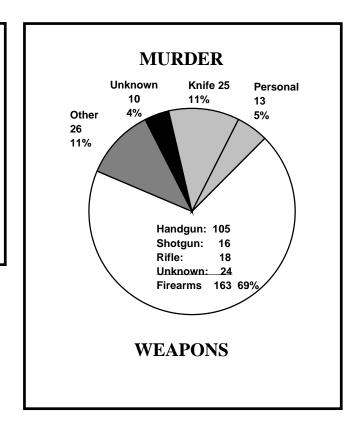
Murder is the most serious of all Part I crimes. The clearance rate is the one of the highest of all Part I crimes, at **62.45**%. Although some murders are difficult to solve, the intensity of police investigations, together with solvability factors, account for the high clearance rate for murder.

MURDER WAS COMMITTED EVERY 36 HOURS, 58 MINUTES

#### MURDER CIRCUMSTANCES/WEAPONS

CIRCUMSTANCES					
ARGUMENT	62				
FELONY INVOLVED	28				
LOVER'S QUARREL	13				
GANGLAND	2				
OTHER	74				
UNKNOWN	58				
TOTAL	237				

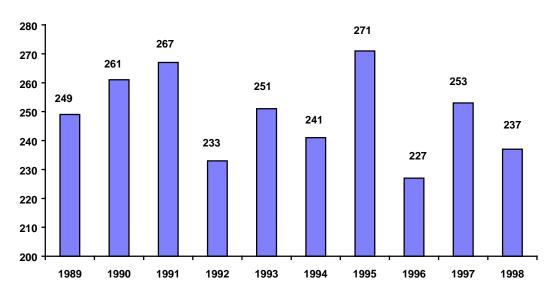
These charts depict murder weapons and circumstances as reported by police officers. The unknown category reflects instances where the weapons/circumstances were not known at the time the report was submitted, or were not specified on the report. 69% of the victims were killed with a firearm.



#### **MURDER**

	VICTIM								OFI	FENDE	ER			
		SEX			RA	CE			SEX			RA	.CE	
AGE	M	F	U	W	В	O	U	M	F	U	W	В	0	U
UNDER 1	5	2	0	5	1	0	1	0	0	0	0	0	0	0
1-4	2	0	0	0	2	0	0	0	0	0	0	0	0	0
5-9	0	0	0	0	0	0	0	0	0	0	0	0	0	0
10-14	1	2	0	3	0	0	0	1	0	0	0	1	0	0
15-19	18	4	0	13	9	0	0	35	2	0	23	14	0	0
20-24	17	7	0	10	14	0	0	33	2	0	20	15	0	0
25-29	19	5	0	18	5	1	0	30	3	0	22	11	0	0
30-34	22	7	0	23	6	0	0	28	2	0	22	8	0	0
35-39	27	4	0	22	9	0	0	26	5	0	27	4	0	0
40-44	19	7	0	22	4	0	0	17	0	0	16	1	0	0
45-49	17	9	0	20	6	0	0	15	1	0	14	2	0	0
50-54	9	3	0	12	0	0	0	7	2	0	8	1	0	0
55-59	9	3	0	11	1	0	0	0	0	0	0	0	0	0
60-64	4	1	0	5	0	0	0	2	0	0	2	0	0	0
65-69	0	1	0	1	0	0	0	0	0	0	0	0	0	0
70-74	2	1	0	3	0	0	0	1	0	0	1	0	0	0
75+	4	4	0	8	0	0	0	0	0	0	0	0	0	0
UNK	0	1	1	1	0	0	1	0	1	62	1	0	0	62
TOTAL	175	61	1	177	57	1	2	195	18	62	156	57	0	62
%	74%	26%	0%	75%	24%	0%	1%	71%	6%	23%	57%	21%	0%	22%

M=MALE, F=FEMALE, U=UNKNOWN, W=WHITE, B=BLACK, O=OTHER, U=UNKNOWN



10 YEAR MURDER VICTIM TREND

#### **RAPE**

#### **DEFINITION**

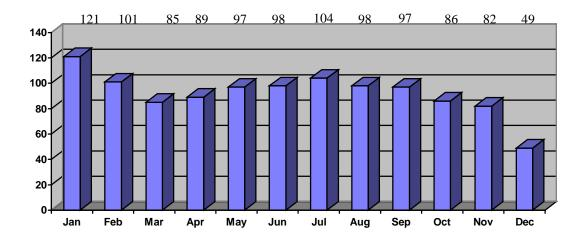
Rape is defined as the carnal knowledge of a person, forcibly or otherwise, against the person's will. Only forcible rapes are included, together with assaults for the purpose of rape and attempted forcible rapes. Excluded are rapes where the victim is under the age of consent and no force is used.

NUMBER REPORTED	CLEARANCES	RATE
1,107	483	43.6%

The 43.6% clearance rate for rape is high when compared with property crimes. One explanation for the number of rapes cleared is the fact that the victim and the offender are frequently acquainted or even related.

RAPE WAS COMMITTED EVERY 7 HOURS, 55 MINUTES

#### NUMBER OF RAPES BY MONTH



#### **ROBBERY**

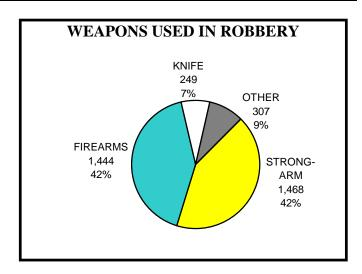
#### **DEFINITION**

Robbery is the felonious taking of the property of another by force, the threat of force, violence, and/or by putting the victim in fear. All attempted robberies are included. Robberies are reported in two general categories: armed (any weapon or threatening object is used) and strong-arm (to include muggings and similar offenses where no weapon is used but strong-arm tactics are employed).

NUMBER REPORTED	CLEARANCES	RATE
3,468	1,222	35.24%

Robbery is considered to be a serious crime because the element of fear and personal confrontation with a weapon or strong-arm tactic is always present. The **35.24**% clearance rate for robbery is slightly higher than for other crimes motivated by the theft of property, but low in comparison to murder, assault, and rape in which the element of personal confrontation is also present. This is attributable to the fact that the perpetrator usually conceals his personal identity from the victim.

Reported robberies decreased by **10.76%** in Kentucky in 1998.



#### **ROBBERY WAS COMMITTED EVERY 2 HOURS, 32 MINUTES**

#### **ROBBERY - PLACE OF OCCURRENCE**

	NUMBER OF	PERCENT OF	TOTAL VALUE	AVERAGE
CLASSIFICATION	OFFENSES	DISTRIBUTION		VALUE
Highway	1,397	40.28%	\$730,739.73	\$523.08
Commercial House	595	17.16%	\$289,112.29	\$485.90
Gas-Service Station	121	3.49%	\$44,396.09	\$366.91
Chain Store	243	7.00%	\$47,660.74	\$196.14
Residence	535	15.43%	\$310,686.82	\$580.72
Bank	79	2.28%	\$265,976.26	\$3,366.79
Miscellaneous	498	14.36%	\$453,449.86	\$910.54
TOTAL	3,468	100.0%	\$2,142,021.79	\$617.65

Robbery classifications denote the type of robbery reported. Highway robberies occur on any roadway, whether it be a highway, county road, or city street. Commercial house robberies are those perpetrated in hotels, motels, restaurants, and like businesses. Chain store robberies include convenience type stores, groceries, and like businesses. Residences include homes and apartments and other dwellings.

#### AGGRAVATED ASSAULT

#### **DEFINITION**

Assault is the unlawful attack by one person upon another for purpose of inflicting severe or aggravated bodily injury. It is not necessary that injury result from an aggravated assault when a gun, knife, or other weapon is used which could, and probably would, result in serious personal injury. Therefore, all assault attempts where serious injury would have been likely to occur are included. Excluded from the Part I crime of aggravated assault are all assaults which do not include the use of a dangerous weapon and in which there was no serious or aggravated injury (assault 4<sup>th</sup>). These simple assaults are counted as Part II crimes.

NUMBER REPORTED	CLEARANCES	RATE
8,097	5,370	66.32%

The **66**% clearance rate is high because the victim is frequently related to or acquainted with the assailant.

# AGGRAVATED ASSAULT WAS COMMITTED EVERY 1 HOUR, 5 MINUTES

The category of aggravated assault includes the following offenses: attempts to murder, poisoning, assault with a dangerous or deadly weapon; maiming; assault with explosives; and all attempts to commit said offenses.

Weapons used in aggravated assault are shown in the chart below.

WEAPONS USED IN AGGRAVATED ASSAULT							
TYPE WEAPON	NUMBER	% OF TOTAL					
PERSONAL WEAPONS	2,999	37.04%					
OTHER WEAPONS	2,543	31.41%					
FIREARMS	1,460	18.03%					
KNIVES	1,095	13.52%					
TOTAL	8,097	100.00%					

#### **BURGLARY**

#### **DEFINITION**

Burglary is the unlawful entering or remaining in a building with the intent to commit a crime. This includes entries where force of any kind is used to gain entrance, entries where no force was used (an unlocked door or by concealment), and attempts to enter forcibly (even though entry was not actually gained).

NUMBER REPORTED	CLEARANCES	RATE
27,998	4,445	15.88%

Burglary is one of the most frequently committed Part I crimes. Burglary increased 1.20% from 27,667 in 1997, to 27,998 in 1998.

#### **BURGLARY WAS COMMITTED EVERY 19 MINUTES.**

#### THE COST OF BURGLARY

Burglary is a crime of opportunity and is most likely to occur when a home or business is not occupied. The number of burglaries, classified by residential and non-residential, including both day and night occurrences, and the value of property losses reported, is shown in the table below.

CLASSIFICATION	NUMBER OF OFFENSES	PERCENT OF DISTRIBUTION	TOTAL VALUE	AVERAGE VALUE
RESIDENTIAL				
NIGHT	8,473	30.2%	\$7,514,033.61	\$886.82
DAY	7,351	26.3%	\$9,449,055.54	\$1,285.41
UNKNOWN	3,209	11.5%	\$3,468,545.61	\$1,080.88
SUBTOTAL	19,033	68.0%	\$20,431,634.76	\$1,073.48
NON-RESIDENTIAL				
NIGHT	5,078	18.1%	\$5,246,714.21	\$1,033.22
DAY	1,957	7.0%	\$2,118,350.31	\$1,082.45
UNKNOWN	1,930	6.9%	\$2,177,289.40	\$1,128.13
SUBTOTAL	8,965	32.0%	\$9,542,353.92	\$1,064.40
TOTAL	27,998	100.0%	\$29,973,988.68	\$1,070.58

#### **LARCENY**

#### **DEFINITION**

Larceny, or larceny-theft, is the unlawful taking of property or articles of value without the use of force, violence, or fraudulent conversion. Included are such offenses as pocket picking, purse snatching (where little or no force is used), shoplifting, thefts from autos, thefts of auto parts and accessories, bicycle thefts, and thefts from buildings when the perpetrator entered legally. Con games, forgeries and bad checks, embezzlement, and obtaining money under false pretenses are not included under the category of larceny.

NUMBER REPORTED	CLEARANCES	RATE
71,971	17,286	24.02%

Larceny is the most frequently committed Part I crime. Other than the stolen property itself, there are normally few clues on which to base an investigation. Consequently, the clearance rate for larceny is low at 24.02% in 1998.

# LARCENY WAS COMMITTED EVERY 7 MINUTES, 18 SECONDS.

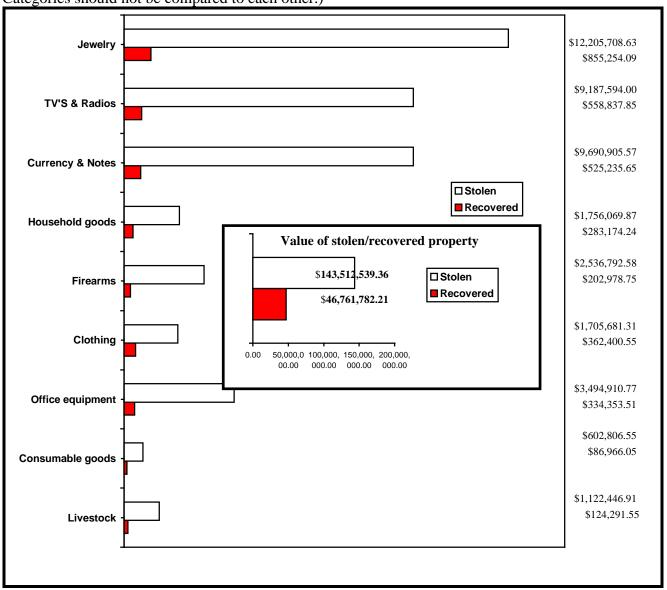
#### THE COST OF LARCENY

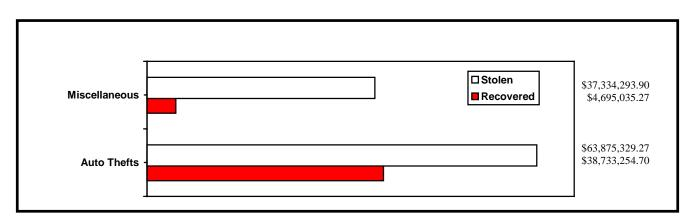
The table below shows the different types of larcenies reported in Kentucky during 1998 by classifications. The number of offenses in each classification as well as the value of the stolen property is shown below.

CLASSIFICATION	NUMBER OF OFFENSES	PERCENT OF DISTRIBUTION	TOTAL VALUE	AVERAGE VALUE
Pocket Picking	696	.9%	\$73,421.60	\$105.49
Purse Snatching	556	.8%	\$170,622.28	\$306.88
Shoplifting	11,570	16.1%	\$1,542,513.14	\$133.32
From Autos	17,695	24.6%	\$12,210,781.20	\$690.07
Auto Parts and Accessories	5,551	7.7%	\$2,062,415.98	\$371.54
Bicycles	3,485	4.8%	\$702,445.21	\$201.56
From Buildings	7,483	10.4%	\$6,866,291.01	\$917.59
From Coin Operated Machines	398	.6%	\$108,236.20	\$271.95
Livestock	100	.1%	\$1,040,917.99	\$10,409.18
Farm Equipment	284	.4%	\$1,306,225.34	\$4,599.39
All Other	24,153	33.6%	\$21,862,635.97	\$905.17
TOTAL	71,971	100.0%	\$47,946,505.92	\$666.19

#### VALUE OF PROPERTY STOLEN/RECOVERED

The estimated value of property reported stolen and recovered in Kentucky during 1998 is illustrated by the graph below. (Graph only shows stolen and recovered value ratios for each category. Categories should not be compared to each other.)





#### **AUTO THEFT**

#### **DEFINITION**

Auto Theft includes all thefts and attempted thefts of motor vehicles. The taking of a vehicle for temporary use when prior authority has been granted would not be classified as auto theft.

NUMBER REPORTED	CLEARANCES	RATE
9,752	2,176	22.31%

# **AUTO THEFT WAS COMMITTED EVERY 53 MINUTES, 54 SECONDS**

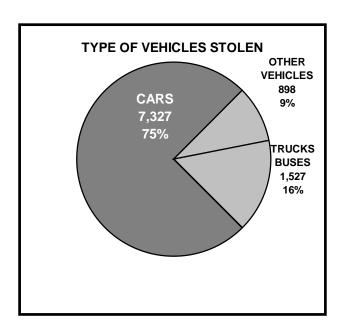
#### THE COST OF AUTO THEFT

The value of stolen vehicles as well as recovered and non-recovered vehicles is shown in the chart below.

Of the 9,752 vehicles stolen, 88.2 % were recovered. These figures do not include vehicles stolen out of state and recovered in Kentucky.

VALUE OF VEHICLES VALUE OF VEHICLES NOT RECOVERED: **VALUE OF 9,752** 1.151 **VEHICLES** \$25,142,074.57 REPORTED STOLEN: VALUE OF 8,601 \$63,875,329.27 **VEHICLES** RECOVERED: \$38,733,254.70

A breakdown, by type of vehicles stolen, is shown in the chart below. Cars include automobiles, taxi cabs, and other passenger vehicles. Other vehicles stolen include mopeds, motorcycles, motor scooters, trailbikes, etc.



#### **ARSON**

#### **DEFINITION**

Arson includes any willful or malicious burning or attempt to burn (with or without intent to defraud) a residence, public building, motor vehicle or aircraft, personal property of another, etc. Only fires determined to have been willfully or maliciously set are classified as arson.

NUMBER REPORTED	CLEARANCES	RATE
1,284	404	31.46%

The chart below shows the number of arsons by property classification, total arsons cleared, and the estimated value of property damage or destruction.

# ARSON WAS COMMITTED EVERY 6 HOURS, 49 MINUTES

PROPERTY CLASSIFICATION	NUMBER OF OFFENSES	TOTAL OFFENSES CLEARED	ESTIMATED VALUE OF PROPERTY DAMAGED
Single Occupancy Residential (Houses, Townhouses, Duplexes, etc.)	429	115	\$7,489,430.27
Other Residential (Apartments, Flats, Hotels, Motels, Dorms, etc.)	125	52	\$1,716,755.00
Storage (Barns, Garages, Warehouses, etc.)	97	14	\$1,475,508.00
Industrial/Manufacturing	2	0	\$75.00
Other Commercial (Stores, Restaurants, Offices, etc.)	67	13	\$2,012,358.00
Community/Public (Churches, Jails, Schools, Colleges, Hospitals, etc.)	76	58	\$2,289,052.00
All Other Structures (Outbuildings, Monuments, Buildings under Construction, etc.)	33	5	\$219,902.16
TOTAL STRUCTURE	829	257	\$15,203,080.43
Motor Vehicles (Autos, Trucks, Buses, Motorcycles, etc.)	249	28	\$1,275,237.08
Other Mobile Property (Trailers, Recreational Vehicles, Airplanes, Boats, etc.)	53	7	\$488,800.00
TOTAL MOBILE	302	35	\$1,764,037.08
TOTAL OTHER (fences, crops, timber, etc.)	153	112	\$145,141.00
GRAND TOTAL	1,284	404	\$17,112,258.51

	COLDUNA COLDUN								
COUNTY CONTRIBUTING AGENCY	MURDER	RAPE	ROBBERY	ASSAULT	BURGLARY	LARCENY	AUTO THEFT	ARSON	TOTAL
ADAIR	0	4	1	11	59	81	16	4	176
STATE POLICE	0	4	0	6	37	43	11	4	105
SHERIFF	0	0	0	0	0	0	0	0	0
COLUMBIA	0	0	1	5	22	38	5	0	71
ALL OTHER AGENCIES	0	0	0	0	0	0	0	0	0
ALLEN	0	4	0	5	14	24	4	2	53
STATE POLICE	0	1	0	1	1	5	0	2	10
SHERIFF	0	0	0	0	1	1	1	0	3
SCOTTSVILLE	0	3	0	4	12	18	3	0	40
ALL OTHER AGENCIES	0	0	0	0	0	0	0	0	0
ANDERSON	1	6	2	8	119	208	16	3	363
STATE POLICE	1	4	2	1	42	24	5	3	82
SHERIFF	0	0	0	2	15	19	1	0	37
LAWRENCEBURG	0	2	0	5	59	164	9	0	239
ANDERSON CO PATROL	0	0	0	0	3	1	1	0	5
ALL OTHER AGENCIES	0	0	0	0	0	0	0	0	0
BALLARD	0	0	0	5	26	37	4	8	80
STATE POLICE	0	0	0	1	0	1	0	4	6
SHERIFF	0	0	0	3	26	36	4	4	73
BARLOW	0	0	0	0	0	0	0	0	0
LACENTER	0	0	0	1	0	0	0	0	1
WICKLIFFE	0	0	0	0	0	0	0	0	0
ALL OTHER AGENCIES	0	0	0	0	0	0	0	0	0
BARREN	1	7	4	12	164	216	41	8	453
STATE POLICE	0	3	1	2	16	9	1	5	37
SHERIFF	1	0	0	0	56	68	14	2	141
GLASGOW	0	4	3	9	72	93	21	1	203
CAVE CITY	0	0	0	1	20	46	5	0	72
PARK CITY	0	0	0	0	0	0	0	0	0
ALL OTHER AGENCIES	0	0	0	0	0	0	0	0	0
BATH	0	4	1	4	47	45	29	4	134
STATE POLICE	0	4	1	4	35	21	13	4	82
SHERIFF	0	0	0	0	3	1	9	0	13
OWINGSVILLE	0	0	0	0	9	23	7	0	39
ALL OTHER AGENCIES	0	0	0	0	0	0	0	0	0
BELL	5	7	3	31	131	560	38	3	778
STATE POLICE	4	5	1	13	64	41	12	1	141
SHERIFF	0	0	0	0	0	0	0	0	0
MIDDLESBORO	1	2	2	17	50	481	26	2	581
PINEVILLE	0	0	0	1	17	38	0	0	56
ALL OTHER AGENCIES	0	0	0	0	0	0	0	0	0
BOONE	1	14	55	116	510	2,205	164	9	3,074
STATE POLICE	0	1	0	1	0	4	2	0	8
SHERIFF	0	0	4	22	53	175	16	0	270
BOONE CO PD	1	9	12	46	276	512	54	5	915
BURLINGTON	0	0	0	0	0	0	0	0	0
FLORENCE	0	4	39	43	169	1,333	66	4	1,658
WALTON	0	0	0	4	12	30	8	0	54
CIN - N KY AIRPORT	0	0	0	0	0	151	18	0	169
ALL OTHER AGENCIES	0	0	0	0	0	0	0	0	0

COUNTY	MUDDED	DADE	DODDEDY	AGGATITA	DUDGI ADV	LADOENN	AUTO	ADCON	TOTAL
CONTRIBUTING AGENCY BOURBON	MURDER 0	RAPE 3	ROBBERY 7	ASSAULT 8	BURGLARY 89	LARCENY 213	<b>THEFT</b> 27	ARSON 4	TOTAL 351
STATE POLICE	0	1	0	0	23	22	7	1	54
SHERIFF	0	0	0	0	4	7	1	0	12
PARIS	0	2	7	8	60	172	18	3	270
MILLERSBURG	0	0	0	0	2	12	0	0	14
NORTH MIDDLETOWN		0	0			0	1		14
ALL OTHER AGENCIES	0	0		0	0	0	-	0	1
	0		0	0	0		0		1.792
BOYD STATE POLICE	0	15	22	117	324	1,199	89	17	1,783
SHERIFF	0	3	2	2	32	84	12	7	142
	0	1	3	15	95	195	21	0	330
ASHLAND	0	11	16	95	169	855	51	10	1,207
CATLETTSBURG	0	0	1	3	22	40	4	0	70
FIVCO DRUG TASK FORCE	0	0	0	0	0	<u>l</u>	0	0	1
BOYD CO PD	0	0	0	2	6	24	1	0	33
ALL OTHER AGENCIES	0	0	0	0	0	0	0	0	0
BOYLE	0	1	12	21	177	515	40	12	778
STATE POLICE	0	0	0	0	13	7	1	4	25
SHERIFF	0	0	0	1	38	38	6	1	84
DANVILLE	0	1	12	20	117	452	30	6	638
JUNCTION CITY	0	0	0	0	7	14	2	1	24
PERRYVILLE	0	0	0	0	2	4	1	0	7
ALL OTHER AGENCIES	0	0	0	0	0	0	0	0	0
BRACKEN	1	1	0	7	15	12	5	0	41
STATE POLICE	1	1	0	7	13	7	1	0	30
SHERIFF	0	0	0	0	0	0	0	0	0
AUGUSTA	0	0	0	0	2	5	4	0	11
BROOKSVILLE	0	0	0	0	0	0	0	0	0
ALL OTHER AGENCIES	0	0	0	0	0	0	0	0	0
BREATHITT	2	4	0	11	91	106	23	12	249
STATE POLICE	2	3	0	10	58	40	14	8	135
SHERIFF	0	0	0	0	8	9	2	0	19
JACKSON	0	1	0	1	25	57	7	4	95
ALL OTHER AGENCIES	0	0	0	0	0	0	0	0	0
BRECKINRIDGE	0	1	1	1	45	42	5	4	99
STATE POLICE	0	1	0	0	28	11	0	4	44
SHERIFF	0	0	0	1	5	14	5	0	25
HARDINSBURG	0	0	0	0	12	12	0	0	24
CLOVERPORT	0	0	1	0	0	4	0	0	5
IRVINGTON	0	0	0	0	0	1	0	0	1
ALL OTHER AGENCIES	0	0	0	0	0	0	0	0	0
BULLITT	2	5	16	21	313	485	89	3	934
STATE POLICE	0	3	0	2	3	6	3	1	18
SHERIFF	1	1	2	7	182	198	32	0	423
BULLITT COUNTY P. D.	0	0	0	0	0	0	0	0	0
SHEPHERDSVILLE	0	0	6	5	61	89	21	0	182
LEBANON JUNCTION	0	0	1	0	22	32	3	0	58
MT WASHINGTON	0	0	1	0	26	77	16	1	121
HILLVIEW	1	1	5	5	15	67	12	1	107
HUNTERS HOLLOW	0	0	0	0	0	0	0	0	0
PIONEER VILLAGE	0	0	1	0	_	15	2	0	22
	_				4				
ALL OTHER AGENCIES	0	0	0	2	0	1	0	0	3

COUNTY CONTRIBUTING AGENCY	MURDER	RAPE	ROBBERY	ASSAULT	BURGLARY	LARCENY	AUTO THEFT	ARSON	TOTAL
BUTLER	0	8	0	6	33	35	16	0	98
STATE POLICE	0	8	0	3	11	5	5	0	32
SHERIFF	0	0	0	0	9	5	8	0	22
MORGANTOWN	0	0	0	3	13	25	3	0	44
ALL OTHER AGENCIES	0	0	0	0	0	0	0	0	0
CALDWELL	0	1	4	7	73	167	16	2	270
STATE POLICE	0	0	0	2	30	15	5	1	53
SHERIFF	0	0	0	0	0	0	0	0	0
PRINCETON	0	1	4	5	43	152	11	1	217
ALL OTHER AGENCIES	0	0	0	0	0	0	0	0	0
CALLOWAY	2	13	5	46	241	524	48	10	889
STATE POLICE	1	0	0	2	3	4	4	6	20
SHERIFF	0	7	1	14	123	166	24	1	336
MURRAY	1	6	3	30	107	264	20	1	432
MURRAY STATE UNIV	0	0	1	0	8	90	0	2	101
ALL OTHER AGENCIES	0	0	0	0	0	0	0	0	0
CAMPBELL	4	18	58	76	354	1,372	179	9	2,070
STATE POLICE	0	0	0	0	2	3	0	0	5
SHERIFF	0	0	0	0	0	0	0	0	0
BELLEVUE	1	2	2	6	38	253	17	0	319
CAMPBELL CO PD	0	4	2	4	71	181	13	2	277
DAYTON	0	1	1	4	26	55	7	0	94
FT THOMAS	0	1	7	6	32	126	9	1	182
HIGHLAND HEIGHTS	0	0	1	1	10	73	7	1	93
NEWPORT	3	10	41	51	125	442	102	5	779
ALEXANDRIA	0	0	2	2	17	130	14	0	165
SOUTHGATE	0	0	0	0	0	0	0	0	0
COLD SPRINGS	0	0	2	1	12	48	3	0	66
SILVER GROVE	0	0	0	1	0	1	0	0	2
WILDER	0	0	0	0	4	14	7	0	25
NORTHERN KY UNIV	0	0	0	0	17	46	0	0	63
ALL OTHER AGENCIES	0	0	0	0	0	0	0	0	0
CARLISLE	0	0	0	4	10	10	3	2	29
STATE POLICE	0	0	0	3	4	1	2	2	12
SHERIFF	0	0	0	0	3	8	1	0	12
BARDWELL	0	0	0	1	3	1	0	0	5
ALL OTHER AGENCIES	0	0	0	0	0	0	0	0	0
CARROLL	0	5	2	18	52	188	25	5	295
STATE POLICE	0	4	2	4	8	23	11	3	55
SHERIFF	0	0	0	2	15	42	8	1	68
CARROLLTON	0	1	0	12	29	123	6	1	172
ALL OTHER AGENCIES	0	0	0	0	0	0	0	0	0
CARTER	1	9	4	32	156	186	53	16	457
STATE POLICE	1	8	2	16	112	108	35	14	296
SHERIFF	0	0	0	0	0	1	0	0	1
GRAYSON	0	1	1	15	40	61	18	1	137
OLIVE HILL	0	0	1	1	4	16	0	1	23
ALL OTHER AGENCIES	0	0	0	0	0	0	0	0	0

COUNTY CONTRIBUTING AGENCY	MURDER	RAPE	ROBBERY	ASSAULT	BURGLARY	LARCENY	AUTO THEFT	ARSON	TOTAL
CASEY	2	7	()	ASSAULT 8	25	28	6	6	82
STATE POLICE	2	7	0	7	14	7	2	6	45
SHERIFF	0	0	0	0	4	7	2	0	13
LIBERTY	0	0	0	1	7	14	2	0	24
ALL OTHER AGENCIES	0	0	0	0	0	0	0	0	0
CHRISTIAN	3	23	98	95	647	1,952	166	19	3,003
STATE POLICE	0	23	3	1	43	55	12	1	117
SHERIFF	0	1	7	9	44	90	13	2	166
CHRISTIAN COUNTY P. D.	0	1	4	6	2	44	3	0	60
HOPKINSVILLE	2	17	75	61	437	1,638	122	12	2,364
CROFTON	0	0	0	0	1	3	122	0	2,304
PEMBROKE	0	0	0	0	0	0	0	0	0
PENNYRILE NARC TF	0	0	0	2	0	3	0	0	5
OAK GROVE	1	2	9	16	120	119	15	4	286
ALL OTHER AGENCIES	0	0	0	0	0	0	0	0	0
CLARK	1	3	12	39	208	714	64	1	1.042
STATE POLICE	1	0	0	0	10	8	3	1	23
SHERIFF		1	2	7	85	130	11	0	236
WINCHESTER	0	-							
ALL OTHER AGENCIES	0	2	10	32	113	576	50	0	783
CLAY	0		0	0	0	125	59	0	0
	1	6	4	21	161			6	383
STATE POLICE SHERIFF	1	5	2	13	49	30	12	3	115
	0	1	0	6	99	70	32	2	210
MANCHESTER ALL OTHER ACENCIES	0	0	2	2	13	25	15	1	58
ALL OTHER AGENCIES	0	0	0	0	0	0	0	0	0
CLINTON	0	3	0	5	31	15	2	13	69
STATE POLICE	0	3	0	4	18	5	1	13	44
SHERIFF	0	0	0	0	6	3	0	0	9
ALBANY	0	0	0	1	7	7	1	0	16
ALL OTHER AGENCIES	0	0	0	0	0	0	0	0	0
CRITTENDEN	0	3	1	5	31	78	9	2	129
STATE POLICE	0	1	0	1	17	11	3	2	35
SHERIFF	0	0	0	1	11	11	4	0	27
MARION	0	2	1	3	3	56	2	0	67
ALL OTHER AGENCIES	0	0	0	0	0	0	0	0	0
CUMBERLAND	0	3	2	3	15	8	2	1	34
STATE POLICE	0	3	2	3	9	3	1	1	22
SHERIFF	0	0	0	0	0	0	0	0	0
BURKESVILLE	0	0	0	0	6	5	1	0	12
ALL OTHER AGENCIES	0	0	0	0	0	0	0	0	0
DAVIESS	4	20	54	81	647	2,308	113	14	3,241
STATE POLICE	1	4	1	4	73	115	10	9	217
SHERIFF	0	0	8	9	85	323	18	2	445
OWENSBORO	3	16	45	68	489	1,870	85	3	2,579
ALL OTHER AGENCIES	0	0	0	0	0	0	0	0	0
EDMONSON	0	1	0	0	48	65	6	1	121
STATE POLICE	0	1	0	0	18	40	2	1	62
SHERIFF	0	0	0	0	30	25	4	0	59
BROWNSVILLE	0	0	0	0	0	0	0	0	0
ALL OTHER AGENCIES	0	0	0	0	0	0	0	0	0

CONTRIBUTING AGENCY   MURDER   RAPE   ROBBEN   ASSAULT   BURGLANY   LARCENY   THEF   ASSON   TOTAL	COUNTY	Minnen	D A DE	DODDEDI	AGGATT	DIIDGI ADV	I A D CEDATA	AUTO	1 DGON	TOTAL T
STATE POLICE										
SHERIFF			_							
ELLIOTT COUNTY P. D.		1								
SANDY HOOK										1
Reference   Color   Color							-			1
ESTILL										
STATE POLICE		1				-	_	Ţ		Ü
SHERIFF		1								
IRVINE										
RAVENNA										
ALL OTHER AGENCIES										
FAYETTE			_							
STATE POLICE			·							Ü
SHERIFF					,	,	,			
LEXINGTON										
UK PD		-			ŷ.					
FAYETTE CO SCHOOLS		1				· · · · · · · · · · · · · · · · · · ·				
BLUEGRASS AIRPORT										
KY HORSE PARK										
ALL OTHER AGENCIES								_		
FLEMING										
STATE POLICE				1		-				
SHERIFF   0	, e			<u>l</u>						
FLEMINGSBURG										
ALL OTHER AGENCIES							•			
FLOYD										
STATE POLICE						-				
SHERIFF										
ALLEN 0 0 0 0 0 0 0 0 0 0 0 0 0 0 0 0 0 0 0										
MARTIN         0 <td></td> <td>1</td> <td></td> <td></td> <td></td> <td></td> <td></td> <td></td> <td></td> <td></td>		1								
PRESTONSBURG							_			
WAYLAND         0         0         0         0         2         0         0         1         3           WHEELWRIGHT         0         0         0         0         0         0         0         1         0         1           ALL OTHER AGENCIES         0						· ·	_			-
WHEELWRIGHT         0         0         0         0         0         1         0         1           ALL OTHER AGENCIES         0         82         15         374         818         97         10         0         0         0         0         0         82         15         374         818         97         2         0 <td></td> <td></td> <td></td> <td></td> <td></td> <td></td> <td></td> <td>_</td> <td></td> <td></td>								_		
ALL OTHER AGENCIES 0 0 0 0 0 0 0 0 0 0 0 0 0 0 0 0 0 0 0								1		1
FRANKLIN         0         17         32         59         503         1,375         102         20         2,108           STATE POLICE         0         10         4         9         143         165         28         15         374           SHERIFF         0         0         0         0         2         23         53         4         0         82           ALCOHOL BEVERAGE CONTROL         0         1         0         19         19         19         13         11         0         12         13         15         2         0         11		Ŭ	Ů				U	0		0
STATE POLICE         0         10         4         9         143         165         28         15         374           SHERIFF         0         0         0         0         2         23         53         4         0         82           ALCOHOL BEVERAGE CONTROL         0         11         0         12         14         11         0         14         7         0         11         0         2         13         55         2         0         73         0         12         14 </td <td></td> <td></td> <td></td> <td></td> <td></td> <td>-</td> <td>-</td> <td></td> <td></td> <td>Ů</td>						-	-			Ů
SHERIFF         0         0         0         2         23         53         4         0         82           ALCOHOL BEVERAGE         0 <td></td> <td>-</td> <td></td> <td></td> <td></td> <td></td> <td>,</td> <td></td> <td>-</td> <td></td>		-					,		-	
ALCOHOL BEVERAGE CONTROL  0 0 0 0 0 0 0 0 0 0 0 0 0 0 0 0 0 0										
CONTROL         0         0         0         0         0         0         0           FISH & WILDLIFE         0         0         0         2         4         12         1         0         19           PARK SECURITY         0         0         0         0         18         97         2         0         117           FRANKFORT         0         6         28         43         302         989         58         5         1,431           KY STATE UNIVERSITY         0         1         0         2         13         55         2         0         73           MOTOR VEHICLE ENFC.         0         0         0         1         0         4         7         0         12           ALL OTHER AGENCIES         0		0	U	<u> </u>		23	33		0	02
FISH & WILDLIFE         0         0         0         2         4         12         1         0         19           PARK SECURITY         0         0         0         0         18         97         2         0         117           FRANKFORT         0         6         28         43         302         989         58         5         1,431           KY STATE UNIVERSITY         0         1         0         2         13         55         2         0         73           MOTOR VEHICLE ENFC.         0         0         0         1         0         4         7         0         12           ALL OTHER AGENCIES         0         0         0         0         0         0         0         0         0         0         0           FULTON         0         0         0         0         0         0         0         4         8           SHERIFF         0         0         2         2         16         19         4         2         45           FULTON         0         0         3         6         38         113         12         6         178		0	0	0	0	0	0	0	0	0
PARK SECURITY         0         0         0         0         18         97         2         0         117           FRANKFORT         0         6         28         43         302         989         58         5         1,431           KY STATE UNIVERSITY         0         1         0         2         13         55         2         0         73           MOTOR VEHICLE ENFC.         0         0         0         1         0         4         7         0         12           ALL OTHER AGENCIES         0         0         0         0         0         0         0         0         0         0         0           FULTON         0         0         0         0         0         0         0         4         8           SHERIFF         0         0         2         2         16         19         4         2         45           FULTON         0         0         3         6         38         113         12         6         178           HICKMAN         0         0         2         8         26         55         3         1         95	FISH & WILDLIFE									
FRANKFORT         0         6         28         43         302         989         58         5         1,431           KY STATE UNIVERSITY         0         1         0         2         13         55         2         0         73           MOTOR VEHICLE ENFC.         0         0         0         1         0         4         7         0         12           ALL OTHER AGENCIES         0         0         0         0         0         0         0         0         0         0         0           FULTON         0         0         0         7         16         82         189         19         13         326           STATE POLICE         0         0         0         0         2         2         0         4         8           SHERIFF         0         0         2         2         16         19         4         2         45           FULTON         0         3         6         38         113         12         6         178           HICKMAN         0         0         2         8         26         55         3         1         95 </td <td></td> <td></td> <td>_</td> <td></td> <td></td> <td>•</td> <td></td> <td></td> <td></td> <td></td>			_			•				
KY STATE UNIVERSITY         0         1         0         2         13         55         2         0         73           MOTOR VEHICLE ENFC.         0         0         0         1         0         4         7         0         12           ALL OTHER AGENCIES         0										
MOTOR VEHICLE ENFC.         0         0         0         1         0         4         7         0         12           ALL OTHER AGENCIES         0         4         8         8         8         8         8         8         8         8         9         0         4         8         8         8         8         9         0         4         8         8         8         8         8         1         13         12         6         178         178         1         10         0         0         0         2         2         16         19         4         2         45         178         1         10         1         1         1         1         1         1         1         1         1         1         1         1 <t< td=""><td></td><td></td><td></td><td></td><td></td><td></td><td></td><td></td><td></td><td></td></t<>										
ALL OTHER AGENCIES         0         0         0         0         0         0         0         0           FULTON         0         0         7         16         82         189         19         13         326           STATE POLICE         0         0         0         0         2         2         0         4         8           SHERIFF         0         0         2         2         16         19         4         2         45           FULTON         0         3         6         38         113         12         6         178           HICKMAN         0         0         2         8         26         55         3         1         95										
FULTON         0         0         7         16         82         189         19         13         326           STATE POLICE         0         0         0         0         2         2         0         4         8           SHERIFF         0         0         2         2         16         19         4         2         45           FULTON         0         0         3         6         38         113         12         6         178           HICKMAN         0         0         2         8         26         55         3         1         95										
STATE POLICE         0         0         0         0         2         2         0         4         8           SHERIFF         0         0         2         2         16         19         4         2         45           FULTON         0         0         3         6         38         113         12         6         178           HICKMAN         0         0         2         8         26         55         3         1         95										
SHERIFF         0         0         2         2         16         19         4         2         45           FULTON         0         0         3         6         38         113         12         6         178           HICKMAN         0         0         2         8         26         55         3         1         95										
FULTON         0         0         3         6         38         113         12         6         178           HICKMAN         0         0         2         8         26         55         3         1         95										
HICKMAN 0 0 2 8 26 55 3 1 95										
	ALL OTHER AGENCIES	0		0	0	0	0	0	0	0

COUNTY CONTRIBUTING AGENCY	MURDER	RAPE	ROBBERY	ASSAULT	BURGLARY	LARCENY	AUTO THEFT	ARSON	TOTAL
GALLATIN	1	4	0	4	29	50	9	5	102
STATE POLICE	1	4	0	3	20	11	6	3	48
SHERIFF	0	0	0	0	0	0	0	0	0
GALLATIN COUNTY P. D.	0	0	0	0	0	0	0	0	0
GLENCOE	0	0	0	0	1	6	0	0	7
WARSAW	0	0	0	1	8	33	3	2	47
ALL OTHER AGENCIES	0	0	0	0	0	0	0	0	0
GARRARD	1	7	3	11	110	110	14	2	258
STATE POLICE	1	7	<u></u>	6	43	19	7	1	85
SHERIFF	0	0	0	0	23	21	4	0	48
LANCASTER	0	0	2	5	44	70	3	1	125
ALL OTHER AGENCIES	0	0	0	0	0	0	0	0	0
GRANT	0	2	4	11	127	200	24	11	379
STATE POLICE	0	2	3	6	94	140	18	5	268
SHERIFF	0	0	1	1	12	6	10	0	21
CRITTENDEN	0	0	0	0	0	0	0	0	0
DRY RIDGE	0	0	0	3	10	26	3	2	44
WILLIAMSTOWN	0	0	0	1	11	28	2	4	46
ALL OTHER AGENCIES	0	0	0	0	0	0	0	0	0
GRAVES	1	9	12	25	168	282	62	17	576
STATE POLICE	1	3	2	8	65	91	21	9	200
SHERIFF	0	0	0	3	31	45	14	0	93
MAYFIELD	0	6	10	14	72	146	27	8	283
WINGO	0	0	0	0	0	0	0	0	0
ALL OTHER AGENCIES	0	0	0	0	0	0	0	0	0
GRAYSON	2	4	1	13	159	192	26	3	400
STATE POLICE	2	1	1	5	6	9	0	2	26
SHERIFF	0	2	0	7	99	86	11	0	205
CANEYVILLE	0	0	0	0	7	7	1	0	15
CLARKSON	0	0	0	0	6	6	1	1	14
LEITCHFIELD	0	1	0	1	41	84	13	0	140
ALL OTHER AGENCIES	0	0	0	0	0	0	0	0	0
GREEN	0	2	0	3	57	18	6	0	86
STATE POLICE	0	2	0	3	33	7	3	0	48
SHERIFF	0	0	0	0	2	2	1	0	5
GREENSBURG	0	0	0	0	22	9	2	0	33
ALL OTHER AGENCIES	0	0	0	0	0	0	0	0	0
GREENUP	0	7	5	17	191	273	42	10	545
STATE POLICE	0	5	0	7	37	36	14	9	108
SHERIFF	0	2	1	7	98	72	10	0	190
BELLEFONTE	0	0	0	0	3	5	0	0	8
FLATWOODS	0	0	2	1	21	61	6	1	92
GREENUP	0	0	1	1	14	13	6	0	35
RACELAND	0	0	0	1	7	25	2	0	35
SOUTH SHORE	0	0	0	0	2	0	1	0	33
RUSSELL	0	0	1	0	9	61	2	0	73
WORTHINGTON	0	0	0	0	0	0	0	0	0
WURTLAND	0	0	0	0	0	0	1	0	1
ALL OTHER AGENCIES	0	0	0	0	0	0	0	0	0
ALL OTHER AGENCIES	1 0	U	0	U	U	U	U	U	U

CONTRIBUTING AGENCY   MURDER   RAPE   ROBBERY   ASSAULT   BURGLARY   LARCENY   THEFT   ARSON   HANCOCK   0 0 0 0 0 1   7   10 0 1   3   3   3   3   3   3   3   3   3	71 22 21 0 28 0 2,370 214 120 1,054 914 38 30 0 613 341 92 6 57
STATE POLICE         0         0         0         1         7         10         1         3           SHERIFF         0         0         0         0         3         13         5         0           HAWESVILLE         0         0         0         0         0         0         0         0         0           LEWISPORT         0         1         1         0         0         0         1         1         7         9         9         15         0         0         1         1         0	22 21 0 28 0 2,370 214 120 1,054 914 38 30 0 613 341 92
SHERIFF         0         0         0         0         3         13         5         0           HAWESVILLE         0         1         1         0         4         2         2         3         0         0	21 0 28 0 2,370 214 120 1,054 914 38 30 0 613 341 92 6
HAWESVILLE	0 28 0 2,370 214 120 1,054 914 38 30 0 613 341 92
LEWISPORT	28 0 2,370 214 120 1,054 914 38 30 0 613 341 92
ALL OTHER AGENCIES 0 0 0 0 0 0 0 0 0 0 0 0 0 0 0 0 0 0 0	0 2,370 214 120 1,054 914 38 30 0 613 341 92
HARDIN         2         38         57         74         529         1,550         98         22           STATE POLICE         0         6         4         11         79         99         15         0           SHERIFF         0         12         1         0         46         49         0         12           ELIZABETHTOWN         2         4         30         26         182         755         49         6           RADCLIFF         0         16         20         36         209         600         29         4           VINE GROVE         0         0         1         1         9         25         2         0           WEST POINT         0         0         1         0         4         22         3         0           ALL OTHER AGENCIES         0	2,370 214 120 1,054 914 38 30 0 613 341 92
STATE POLICE         0         6         4         11         79         99         15         0           SHERIFF         0         12         1         0         46         49         0         12           ELIZABETHTOWN         2         4         30         26         182         755         49         6           RADCLIFF         0         16         20         36         209         600         29         4           VINE GROVE         0         0         1         1         9         25         2         0           WEST POINT         0         0         1         0         4         22         3         0           ALL OTHER AGENCIES         0	214 120 1,054 914 38 30 0 613 341 92 6
SHERIFF         0         12         1         0         46         49         0         12           ELIZABETHTOWN         2         4         30         26         182         755         49         6           RADCLIFF         0         16         20         36         209         600         29         4           VINE GROVE         0         0         1         1         9         25         2         0           WEST POINT         0         0         1         0         4         22         3         0           ALL OTHER AGENCIES         0         0         0         0         0         0         0         0         0           HARLAN         0         11         6         42         193         313         40         8           STATE POLICE         0         9         3         21         138         139         25         6           SHERIFF         0         1         1         7         9         64         9         1           BENHAM         0         0         0         0         3         2         0           C	120 1,054 914 38 30 0 613 341 92
ELIZABETHTOWN         2         4         30         26         182         755         49         6           RADCLIFF         0         16         20         36         209         600         29         4           VINE GROVE         0         0         1         1         9         25         2         0           WEST POINT         0         0         1         0         4         22         3         0           ALL OTHER AGENCIES         0	1,054 914 38 30 0 613 341 92
RADCLIFF         0         16         20         36         209         600         29         4           VINE GROVE         0         0         1         1         9         25         2         0           WEST POINT         0         0         1         0         4         22         3         0           ALL OTHER AGENCIES         0	914 38 30 0 613 341 92 6
VINE GROVE         0         0         1         1         9         25         2         0           WEST POINT         0         0         1         0         4         22         3         0           ALL OTHER AGENCIES         0	38 30 0 613 341 92 6
WEST POINT         0         0         1         0         4         22         3         0           ALL OTHER AGENCIES         0	30 0 613 341 92 6
ALL OTHER AGENCIES 0 0 0 0 0 0 0 0 0 0 0 0 0 0 0 0 0 0 0	0 613 341 92 6
HARLAN         0         11         6         42         193         313         40         8           STATE POLICE         0         9         3         21         138         139         25         6           SHERIFF         0         1         1         7         9         64         9         1           BENHAM         0         0         0         1         0         3         2         0           CUMBERLAND         0         0         0         3         16         37         1         0           EVARTS         0         0         1         2         8         7         1         0           HARLAN         0         1         1         5         10         39         2         0           LOYALL         0         0         0         0         0         1         0         0	613 341 92 6
STATE POLICE         0         9         3         21         138         139         25         6           SHERIFF         0         1         1         7         9         64         9         1           BENHAM         0         0         0         1         0         3         2         0           CUMBERLAND         0         0         0         3         16         37         1         0           EVARTS         0         0         1         2         8         7         1         0           HARLAN         0         1         1         5         10         39         2         0           LOYALL         0         0         0         0         0         1         0         0	341 92 6
SHERIFF         0         1         1         7         9         64         9         1           BENHAM         0         0         0         1         0         3         2         0           CUMBERLAND         0         0         0         3         16         37         1         0           EVARTS         0         0         1         2         8         7         1         0           HARLAN         0         1         1         5         10         39         2         0           LOYALL         0         0         0         0         0         1         0         0	92 6
BENHAM         0         0         0         1         0         3         2         0           CUMBERLAND         0         0         0         3         16         37         1         0           EVARTS         0         0         1         2         8         7         1         0           HARLAN         0         1         1         5         10         39         2         0           LOYALL         0         0         0         0         0         1         0         0	6
CUMBERLAND         0         0         0         3         16         37         1         0           EVARTS         0         0         1         2         8         7         1         0           HARLAN         0         1         1         5         10         39         2         0           LOYALL         0         0         0         0         0         1         0         0	
EVARTS         0         0         1         2         8         7         1         0           HARLAN         0         1         1         5         10         39         2         0           LOYALL         0         0         0         0         0         1         0         0	
HARLAN 0 1 1 5 10 39 2 0 LOYALL 0 0 0 0 0 0 1 0 0	19
LOYALL 0 0 0 0 0 1 0 0	58
	1
	39
WALLINS 0 0 0 0 0 0 0 0 0	0
ALL OTHER AGENCIES 0 0 0 0 0 0 0 0 0	0
HARRISON 1 5 3 14 69 194 36 3	325
STATE POLICE 1 3 0 3 14 14 2 2	39
SHERIFF 0 0 0 0 12 3 6 0	21
CYNTHIANA 0 2 3 11 43 177 28 1	265
ALL OTHER AGENCIES 0 0 0 0 0 0 0 0 0	0
HART 1 5 1 13 50 100 12 3	185
STATE POLICE         1         5         0         6         20         17         5         3	57
SHERIFF 0 0 0 0 20 53 4 0	77
HORSE CAVE 0 0 1 6 10 19 1 0	37
MUNFORDVILLE 0 0 0 1 0 11 2 0	14
ALL OTHER AGENCIES 0 0 0 0 0 0 0 0	0
<b>HENDERSON</b> 1 14 29 95 426 1,330 84 13	1,992
STATE POLICE         0         2         0         4         21         33         7         4	71
SHERIFF 0 3 4 14 85 161 18 2	287
HENDERSON 1 9 25 77 320 1,136 59 7	1,634
ALL OTHER AGENCIES 0 0 0 0 0 0 0 0	0
HENRY 0 6 1 9 42 32 23 3	116
STATE POLICE         0         6         1         9         39         29         23         3	110
SHERIFF         0         0         0         0         1         1         0         0	2
CAMPBELLSBURG 0 0 0 0 0 0 0 0	0
EMINENCE 0 0 0 0 0 0 0 0	0
NEW CASTLE 0 0 0 0 0 1 0 0	1
PLEASUREVILLE 0 0 0 0 0 2 1 0 0	3
ALL OTHER AGENCIES 0 0 0 0 0 0 0 0 0	0

COUNTY CONTRIBUTING AGENCY	MURDER	RAPE	ROBBERY	ASSAULT	BURGLARY	LARCENY	AUTO THEFT	ARSON	TOTAL
HICKMAN	2	0	0	2	22	20	4	2	52
STATE POLICE	2	0	0	2	1	2	1	2	10
SHERIFF	0	0	0	0	14	12	1	0	27
CLINTON	0	0	0	0	7	6	2	0	15
ALL OTHER AGENCIES	0	0	0	0	0	0	0	0	0
HOPKINS	4	12	6	260	281	1,062	62	12	1,699
STATE POLICE	2	4	0	11	47	55	6	4	129
SHERIFF	0	0	1	1	60	95	9	2	168
DAWSON SPRINGS	0	0	0	1	12	49	2	2	66
EARLINGTON	0	0	1	0	15	19	1	0	36
MADISONVILLE	2	8	4	247	138	837	43	4	1,283
MORTONS GAP	0	0	0	0	1	0	0	0	1
NORTONVILLE	0	0	0	0	8	7	1	0	16
ALL OTHER AGENCIES	0	0	0	0	0	0	0	0	0
JACKSON	6	1	3	13	63	42	22	14	164
STATE POLICE	6	1	3	11	34	12	7	13	87
SHERIFF	0	0	0	2	26	29	15	1	73
MCKEE	0	0	0	0	3	1	0	0	4
ALL OTHER AGENCIES	0	0	0	0	0	0	0	0	0
JEFFERSON	51	175	1,746	3,668	7,651	18,487	3,674	329	35,781
STATE POLICE	0	0	0	0	0	19	4	0	23
SHERIFF	0	0	0	1	0	1	10	0	12
JEFFERSON CO PD	12	67	373	2,548	2,562	7,395	917	39	13,913
LOUISVILLE	39	93	1,269	1,073	4,592	8,392	2,438	276	18,172
ST MATTHEWS	0	3	14	5	91	705	56	0	874
SHIVELY	0	8	56	21	162	636	157	4	1,044
ANCHORAGE	0	0	0	0	13	36	137	0	50
WEST BUECHEL	0	1	12	3	27	285	13	1	342
FAIRDALE	0	0	0	0	0	0	0	0	0
JEFFERSONTOWN	0	2	14	14	64	488	45	0	627
LYNDON	0	0	0	0	0	0	0	0	027
MIDDLETOWN	0	0	0	0	0	0	0	0	0
U OF L SECURITY	0	1	3	1	9	287	15	0	316
FAIRGROUND SECURITY	0	0	0	•	3	75	8	0	86
AUDUBON PARK	0	0	4	0	16	58	4	0	82
DEVONDALE	0	0	0	0	3	10	0	0	13
LYNNVIEW	0	0	1	0	2		1	0	8
HOLLOW CREEK	0	0	0	0	0	4	0	0	1
MINOR LANE HEIGHTS	0	0	0	0	10	10	2	0	22
INDIAN HILLS									12
PROSPECT	0	0	0	0	1	10	1	0	
	0	0	0	0	7	19	1	0	27
JEFFERSON COMM COLL	0	0	0	0	0	0	0	0	0
JEFF CO BD OF ED	0	0	0	2	88	56	1	9	156
ALL OTHER AGENCIES	0	0	0	0	1	0	0	0	1 250
JESSAMINE STATE DOLLGE	2	17	18	44	367	828	74	9	1,359
STATE POLICE	1	4	1	2	3	29	2	2	250
SHERIFF	1	1	4	11	153	163	26	0	359
NICHOLASVILLE	0	9	13	28	189	575	45	6	865
WILMORE	0	3	0	3	22	61	1	1	91
ALL OTHER AGENCIES	0	0	0	0	0	0	0	0	0

COUNTY CONTRIBUTING AGENCY	MURDER	RAPE	ROBBERY	ASSAULT	BURGLARY	LARCENY	AUTO THEFT	ARSON	TOTAL
JOHNSON	5	8	4	7	131	159	30	13	357
STATE POLICE	5	8	2	7	108	65	20	13	228
SHERIFF	0	0	0	0	1	0	0	0	1
PAINTSVILLE	0	0	2	0	22	94	10	0	128
ALL OTHER AGENCIES	0	0	0	0	0	0	0	0	0
KENTON	7	52	226	261	1,126	3,685	413	81	5,851
STATE POLICE	0	1	0	2	1,120	4	1	0	9
SHERIFF	0	0	0	0	0	0	0	0	0
COVINGTON	6	32	199	208	703	2,216	287	59	3,710
ELSMERE	0	2	3	5	25	78	12	8	133
ERLANGER	0	6	6	6	70	404	32	4	528
FT WRIGHT	0	0	0	0	8	65	5	0	78
KENTON CO PD	0	2	2	23	73	123	23	3	249
PARK HILLS	0	0	0	0	15	31	4	0	50
LUDLOW	0	0	0	2	18	34	4	0	58
LAKESIDE PARK	0	0	1	3	17	22	3	0	46
TAYLOR MILL	0	2	2	3	16	27	4	2	56
VILLA HILLS	0	1	1	0	11	46	5	3	67
FT MITCHELL	0	0	5	2	23	140	5	1	176
BROMLEY	0	0	0	0	0	0	0	0	0
EDGEWOOD	0	0	0	0	12	35	1	0	48
INDEPENDENCE	0	5	2	3	98	235	15	0	358
CRESCENT SPRINGS	0	1	4	4	19	88	7	1	124
CRESTVIEW HILLS	1	0	1	0	17	137	5	0	161
ALL OTHER AGENCIES	0	0	0	0	0	0	0	0	0
KNOTT	1	8	0	13	62	75	24	9	192
STATE POLICE	1	8	0	9	51	48	15	8	140
SHERIFF	0	0	0	4	10	25	9	1	49
HINDMAN	0	0	0	0	0	0	0	0	0
PIPPA PASSES	0	0	0	0	1	2	0	0	3
ALL OTHER AGENCIES	0	0	0	0	0	0	0	0	0
KNOX	6	6	10	39	189	195	97	3	545
STATE POLICE	6	6	6	37	177	159	80	3	474
SHERIFF	0	0	0	0	0	139	0	0	1
BARBOURVILLE	0	0	4	2	12	35	17	0	70
ALL OTHER AGENCIES	0	0	0	0	0	0	0	0	0
LARUE	1	0	3	14	53	83	15	0	169
STATE POLICE	0	0	0	3	6	7	2	0	18
SHERIFF	0	0	2	7	35		10	0	95
HODGENVILLE	1	0	1	4	12	35	3	0	56
ALL OTHER AGENCIES	·	0	0			0	0		0
LAUREL	0	7		0	0			0	
STATE POLICE	4	6	16 3	24 12	403 142	849 312	224 97	20 14	1,547 587
SHERIFF	3		10		199	266	87		577
LONDON	0	0		7				5	
ALL OTHER AGENCIES		1	3	5	62	271	40	1	383
	0	0	0	0	0	0	0	0	176
LAWRENCE STATE DOLICE	1	5	0	4	49	76	31	10	176
STATE POLICE	1	5	0	2	34	27	9	8	86
SHERIFF	0	0	0	1	9	34	20	2	66
LOUISA	0	0	0	1	6	15	2	0	24
ALL OTHER AGENCIES	0	0	0	0	0	0	0	0	0

COUNTY							AUTO		
CONTRIBUTING AGENCY	MURDER	RAPE	ROBBERY	ASSAULT	BURGLARY	LARCENY	THEFT	ARSON	TOTAL
LEE	0	2	1	5	29	21	6	1	65
STATE POLICE	0	2	1	3	20	15	4	1	46
SHERIFF	0	0	0	0	7	0	2	0	9
BEATTYVILLE	0	0	0	2	2	6	0	0	10
ALL OTHER AGENCIES	0	0	0	0	0	0	0	0	0
LESLIE	2	2	2	11	52	50	19	18	156
STATE POLICE	2	2	2	11	52	48	18	18	153
SHERIFF	0	0	0	0	0	1	0	0	1
HYDEN	0	0	0	0	0	1	1	0	2
ALL OTHER AGENCIES	0	0	0	0	0	0	0	0	0
LETCHER	2	4	6	13	64	95	19	5	208
STATE POLICE	2	2	6	8	41	49	16	5	129
SHERIFF	0	2	0	3	18	22	2	0	47
WHITESBURG	0	0	0	1	1	14	0	0	16
JENKINS	0	0	0	1	3	7	0	0	11
FLEMING-NEON	0	0	0	0	1	3	1	0	5
ALL OTHER AGENCIES	0	0	0	0	0	0	0	0	0
LEWIS	0	5	3	9	88	89	18	6	218
STATE POLICE	0	3	3	6	71	44	12	4	143
SHERIFF	0	0	0	0	3	12	3	0	18
VANCEBURG	0	2	0	3	14	33	3	2	57
ALL OTHER AGENCIES	0	0	0	0	0	0	0	0	0
LINCOLN	0	3	1	10	137	147	25	7	330
STATE POLICE	0	3	1	9	74	55	19	7	168
SHERIFF	0	0	0	1	37	52	4	0	94
CRAB ORCHARD	0	0	0	0	8	11	0	0	19
STANFORD	0	0	0	0	18	29	2	0	49
HUSTONVILLE	0	0	0	0	0	0	0	0	0
ALL OTHER AGENCIES	0	0	0	0	0	0	0	0	0
LIVINGSTON	0	0	2	4	49	69	6	1	131
STATE POLICE	0	0	2	3	21	20	4	0	50
SHERIFF	0	0	0	1	28	49	2	1	81
ALL OTHER AGENCIES	0	0	0	0	0	0	0	0	0
LOGAN	0	8	10	28	146	296	31	10	529
STATE POLICE	0	2	0	1	17	12	1	3	36
SHERIFF	0	2	1	11	56	90	15	1	176
RUSSELLVILLE	0	4	6	13	69	185	15	6	298
AUBURN	0	0	3	3	2	4	0	0	12
ADAIRVILLE	0	0	0	0	1	1	0	0	2
LEWISBURG	0	0	0	0	1	4	0	0	5
ALL OTHER AGENCIES	0	0	0	0	0	0	0	0	0
LYON	1	0	0	26	47	81	5	2	162
STATE POLICE	1	0	0	26	29	51	4	2	113
SHERIFF	0	0	0	0	16	10	1	0	27
LYON COUNTY PD	0	0	0	0	0	0	0	0	0
EDDYVILLE	0	0	0	0	2	20	0	0	22
ALL OTHER AGENCIES	0	0	0	0	0	0	0	0	0
MCCRACKEN	4	34	69	126	578	2,176	176	27	3,190
STATE POLICE	0	6	0	4	3	9	1	10	33
SHERIFF	0	7	8	30	222	563	53	9	892
PADUCAH	4	21	61	92	352	1,588	120	8	2,246

MACRICAN CO PD	COUNTY CONTRIBUTING AGENCY	MURDER	RAPE	ROBBERY	ASSAULT	BURGLARY	LARCENY	AUTO THEFT	ARSON	TOTAL
ALL OTHER AGENCIES  0 0 0 0 0 0 0 0 0 0 0 0 0 0 0 0 0 0 0	McCRACKEN CO PD	0	0	0	0	0	0	0	0	0
MCCREARY	LONE OAK	0	0	0	0	1	16	2	0	19
STATE POLICE	ALL OTHER AGENCIES	0	0	0	0	0	0	0	0	0
SHERIFF	MCCREARY	3	4	4	11	75	64	25	7	193
DOLLEC DEPARTMENT	STATE POLICE	3	2	3	8	66	41	17	7	147
MICLEAN	SHERIFF	0	2	1	3	9	23	8	0	46
MCLEAN	POLICE DEPARTMENT	0	0	0	0	0	0	0	0	0
STATE POLICE	ALL OTHER AGENCIES	0	0	0	0	0	0	0	0	0
STATE POLICE	MCLEAN	0	0	0	6	24	69	5	3	107
CALHOUN	STATE POLICE	0	0	0	5	22	60		3	95
LIVERMORE	SHERIFF	0	0	0	0	0	0	0	0	0
ALL OTHER AGENCIES	CALHOUN	0	0	0	0	0	0	0	0	0
ALL OTHER AGENCIES	LIVERMORE	0	0	0	1	2	9	0	0	12
STATE POLICE	ALL OTHER AGENCIES	0	0	0	0		0	0	0	0
STATE POLICE	MADISON	4	19	48	79	520	1,640	253	11	2,574
SHERIFF   0	STATE POLICE						124			299
BEREA	SHERIFF			0	2		142	36		274
RICHMOND  2 7 29 56 242 940 124 4 1,4 E K U SECURITY  0 2 4 1 1 4 141 2 0 1  ALL OTHER AGENCIES  0 0 0 0 0 0 0 0 0 0 0  MAGOFIN  0 3 2 12 44 33 322 6 13  STATE POLICE  0 3 2 12 44 25 19 6 1  SHERIFF  0 0 0 0 0 0 0 0 0 0 0 0  SALYERSVILLE  0 0 0 0 0 0 0 0 0 0 0 0  MARION  1 7 8 44 121 269 36 9 44  STATE POLICE  1 7 0 13 39 30 7 7 10  SHERIFF  0 0 0 1 2 34 56 6 2 16  LEBANON  0 0 7 29 48 183 23 0 22  LORETTO  0 0 0 0 0 0 0 0 0 0  ALL OTHER AGENCIES  0 0 0 0 0 0 0 0 0 0 0  ALL OTHER AGENCIES  0 0 0 0 0 0 0 0 0 0 0  SHERIFF  1 1 2 2 11 127 385 33 7 55  STATE POLICE  0 8 0 1 7 7 3 3 3  SHERIFF  1 1 3 2 5 92 228 19 4 33  SHERIFF  1 1 3 2 5 92 228 19 4 33  SHERIFF  1 1 3 2 5 92 228 19 4 33  SHERIFF  1 3 3 5 566 3 0 0 0 0 0 0 0 0 0 0 0 0 0 0 0 0  MARSHALL  1 1 12 2 11 127 385 33 7 55  STATE POLICE  0 8 0 1 7 7 7 3 3 3 3  SHERIFF  1 1 3 2 5 92 228 19 4 33  SHERIFF  1 3 3 2 5 92 228 19 4 33  SHERIFF  1 3 3 2 5 92 228 19 4 33  SHERIFF  1 3 3 2 5 92 228 19 4 33  SHERIFF  1 3 3 2 5 92 228 19 4 33  SHERIFF  1 3 3 2 5 92 228 19 4 33  SHERIFF  1 3 3 2 5 92 228 19 4 33  SHERIFF  1 3 3 2 5 92 228 19 4 33  SHERIFF  1 3 3 2 5 92 228 19 4 33  SHERIFF  1 3 3 2 5 92 228 19 4 33  SHERIFF  1 3 3 2 5 92 228 19 4 33  SHERIFF  1 3 3 2 5 92 228 19 4 33  SHERIFF  1 3 3 2 5 92 228 19 4 33  SHERIFF  1 3 3 2 5 92 228 19 4 33  SHERIFF  1 3 3 2 5 92 228 19 4 33  SHERIFF  1 3 3 2 5 92 228 19 4 33  SHERIFF  1 3 3 2 5 5 92 228 19 5 10  SHERIFF  1 4 5 5 92 228 19 5 10  SHERIFF  1 5 6 6 3 0 0 0 0 0 0 0 0 0 0 0 0 0 0 0 0 0	BEREA									443
EK U SECURITY         0         2         4         1         4         141         2         0         11           ALL OTHER AGENCIES         0	RICHMOND									1,404
ALL OTHER AGENCIES	E K U SECURITY									154
MAGOFFIN	ALL OTHER AGENCIES	<b>+</b>			0					0
STATE POLICE	MAGOFFIN	0			_	44		_		122
SHERIFF									-	111
SALYERSVILLE         0         0         0         0         0         0         0           ALL OTHER AGENCIES         0         0         0         0         0         0         0         0           MARION         1         7         8         44         121         269         36         9         44           STATE POLICE         1         7         0         13         39         30         7         7         10           SHERIFF         0         0         1         2         34         56         6         2         10           LEBANON         0         0         7         29         48         183         23         0         22           LORETTO         0         0         0         0         0         0         0         0         0         0         0         0           ALL OTHER AGENCIES         0 <td>SHERIFF</td> <td><b>+</b></td> <td></td> <td></td> <td></td> <td></td> <td></td> <td></td> <td></td> <td>11</td>	SHERIFF	<b>+</b>								11
ALL OTHER AGENCIES	SALYERSVILLE	<b>+</b>			0					0
MARION         1         7         8         44         121         269         36         9         49           STATE POLICE         1         7         0         13         39         30         7         7         10           SHERIFF         0         0         1         2         34         56         6         2         11           LEBANON         0         0         0         0         0         0         0         0           LORETTO         0 <td< td=""><td>ALL OTHER AGENCIES</td><td></td><td></td><td></td><td>0</td><td></td><td>0</td><td>0</td><td>0</td><td>0</td></td<>	ALL OTHER AGENCIES				0		0	0	0	0
STATE POLICE         1         7         0         13         39         30         7         7         10           SHERIFF         0         0         1         2         34         56         6         2         10           LEBANON         0         0         0         0         0         0         0         0         29         48         183         23         0         29           LORETTO         0 <td>MARION</td> <td>1</td> <td></td> <td></td> <td></td> <td></td> <td></td> <td></td> <td></td> <td>495</td>	MARION	1								495
SHERIFF         0         0         1         2         34         56         6         2         III           LEBANON         0         0         0         7         29         48         183         23         0         22           LORETTO         0	STATE POLICE	1			13					104
LEBANON         0         0         7         29         48         183         23         0         29           LORETTO         0	SHERIFF	0								101
LORETTO         0         0         0         0         0         0         0         0           ALL OTHER AGENCIES         0         0         0         0         0         0         0         0           MARSHALL         1         12         2         11         127         385         33         7         5'           STATE POLICE         0         8         0         1         7         7         3         3         3         2           SHERIFF         1         3         2         5         92         228         19         4         3:           BENTON         0         1         0         2         23         84         8         0         1           CALVERT CITY         0         0         0         3         5         66         3         0         '           ALL OTHER AGENCIES         0	LEBANON	0	0	7		48	183	23		290
ALL OTHER AGENCIES         0         0         0         0         0         0         0           MARSHALL         1         12         2         11         127         385         33         7         5'           STATE POLICE         0         8         0         1         7         7         3         3         3         2           SHERIFF         1         3         2         5         92         228         19         4         3         3         2         8         19         4         3         3         2         8         19         4         3         3         2         8         19         4         3         3         2         8         19         4         3         3         3         2         8         19         4         3         3         3         2         2         23         84         8         0         1         0	LORETTO	<b>+</b>		0						0
MARSHALL         1         12         2         11         127         385         33         7         5'           STATE POLICE         0         8         0         1         7         7         3         3         2           SHERIFF         1         3         2         5         92         228         19         4         3:           BENTON         0         1         0         2         23         84         8         0         1           CALVERT CITY         0         0         0         3         5         66         3         0         0           ALL OTHER AGENCIES         0	ALL OTHER AGENCIES	<b>+</b>			0		0	0		0
STATE POLICE         0         8         0         1         7         7         3         3           SHERIFF         1         3         2         5         92         228         19         4         3:           BENTON         0         1         0         2         23         84         8         0         1           CALVERT CITY         0         0         0         3         5         66         3         0         0           ALL OTHER AGENCIES         0         0         0         0         0         0         0         0         0         0         0           MARTIN         3         4         2         8         34         53         27         5         11         5         5         5         12         5         12         5         12         5         12         3         3         2         8         32         30         16         5         9         5         12         3         3         2         8         32         30         16         5         9         5         11         0         1         0         0         0	MARSHALL	1				127	385	33		578
SHERIFF         1         3         2         5         92         228         19         4         33           BENTON         0         1         0         2         23         84         8         0         1           CALVERT CITY         0         0         0         0         3         5         66         3         0         0           ALL OTHER AGENCIES         0         0         0         0         0         0         0         0         0         0           MARTIN         3         4         2         8         34         53         27         5         12         5         5         5         9         2         23         11         0		0								29
BENTON         0         1         0         2         23         84         8         0         1           CALVERT CITY         0         0         0         0         3         5         66         3         0         7           ALL OTHER AGENCIES         0		1		2	5	92	228	19	4	354
CALVERT CITY         0         0         0         3         5         66         3         0         7           ALL OTHER AGENCIES         0 <td< td=""><td></td><td>0</td><td></td><td></td><td></td><td></td><td></td><td></td><td></td><td>118</td></td<>		0								118
ALL OTHER AGENCIES         0         0         0         0         0         0         0         0           MARTIN         3         4         2         8         34         53         27         5         13           STATE POLICE         3         3         2         8         32         30         16         5         9           SHERIFF         0         1         0         0         2         23         11         0         3           INEZ         0         0         0         0         0         0         0         0           ALL OTHER AGENCIES         0         0         0         0         0         0         0         0           MASON         0         1         7         15         75         338         26         2         4           STATE POLICE         0         0         0         0         3         4         1         0										77
MARTIN         3         4         2         8         34         53         27         5         12           STATE POLICE         3         3         2         8         32         30         16         5         9           SHERIFF         0         1         0         0         2         23         11         0         3           INEZ         0         0         0         0         0         0         0         0           ALL OTHER AGENCIES         0         0         0         0         0         0         0         0           MASON         0         1         7         15         75         338         26         2         4           STATE POLICE         0         0         0         0         3         4         1         0										0
STATE POLICE         3         3         2         8         32         30         16         5         9           SHERIFF         0         1         0         0         2         23         11         0         3           INEZ         0 </td <td></td> <td></td> <td></td> <td></td> <td></td> <td></td> <td>_</td> <td></td> <td></td> <td>136</td>							_			136
SHERIFF         0         1         0         0         2         23         11         0         3           INEZ         0 <t< td=""><td></td><td></td><td></td><td></td><td></td><td></td><td></td><td></td><td></td><td>99</td></t<>										99
INEZ         0		1								37
ALL OTHER AGENCIES         0         0         0         0         0         0         0           MASON         0         1         7         15         75         338         26         2         46           STATE POLICE         0         0         0         0         3         4         1         0										0
MASON         0         1         7         15         75         338         26         2         40           STATE POLICE         0         0         0         0         3         4         1         0	·									0
STATE POLICE         0         0         0         0         3         4         1         0										464
										8
TSHEKIFE 1 ()1 ()1 21 11 2X1 4X1 61 ()1 '	SHERIFF	0	0	2	1	28	48	6	0	85
					_					371
ALL OTHER AGENCIES 0 0 0 0 0 0 0 0 0		1								0


COUNTY							AUTO		
CONTRIBUTING AGENCY	MURDER	RAPE	ROBBERY	ASSAULT	BURGLARY	LARCENY	THEFT	ARSON	TOTAL
MEADE	0	9	3	12	56	70	24	4	178
STATE POLICE	0	2	2	7	8	11	4	3	37
SHERIFF	0	5	0	2	40	44	13	0	104
BRANDENBURG	0	0	0	0	3	4	1	0	8
MULDRAUGH	0	2	1	3	5	11	6	1	29
ALL OTHER AGENCIES	0	0	0	0	0	0	0	0	0
MENIFEE	0	2	0	6	32	26	7	2	75
STATE POLICE	0	2	0	6	32	26	7	2	75
SHERIFF	0	0	0	0	0	0	0	0	0
ALL OTHER AGENCIES	0	0	0	0	0	0	0	0	0
MERCER	1	7	1	14	126	141	31	10	331
STATE POLICE	1	1	1	0	22	17	4	3	49
SHERIFF	0	0	0	1	22	13	4	0	40
BURGIN	0	0	0	0	0	0	0	0	0
HARRODSBURG	0	6	0	13	82	111	23	7	242
ALL OTHER AGENCIES	0	0	0	0	0	0	0	0	0
METCALFE	2	1	1	4	30	34	9	2	83
STATE POLICE	2	1	1	2	14	12	5	2	39
SHERIFF	0	0	0	0	8	5	1	0	14
EDMONTON	0	0	0	2	8	17	3	0	30
ALL OTHER AGENCIES	0	0	0	0	0	0	0	0	0
MONROE	1	4	3	2	28	24	9	5	76
STATE POLICE	1	4	2	2	25	24	5	5	68
SHERIFF	0	0	0	0	0	0	0	0	0
FOUNTAIN RUN	0	0	0	0	0	0	0	0	0
GAMALIEL	0	0	0	0	0	0	0	0	0
TOMPKINSVILLE	0	0	1	0	3	0	4	0	8
ALL OTHER AGENCIES	0	0	0	0	0	0	0	0	0
MONTGOMERY	0	11	6	18	165	401	50	2	653
STATE POLICE	0	9	0	4	22	21	8	1	65
SHERIFF	0	0	2	2	78	121	22	0	225
MT STERLING	0	2	4	12	65	259	20	1	363
ALL OTHER AGENCIES	0	0	0	0	0	0	0	0	0
MORGAN	2	1	2	15		85	7	1	146
STATE POLICE	2	1	2	12	23	46	6	1	93
SHERIFF	0	0	0	0	0	0	0	0	0
WEST LIBERTY	0	0	0	3	10	39	1	0	53
ALL OTHER AGENCIES	0	0	0	0	0	0	0	0	0
MUHLENBERG	0	3	1	19	63	200	28	1	315
STATE POLICE	0	2	0	3	28	37	4	1	75
SHERIFF	0	0	1	1	17	13	5	0	37
DRAKESBORO	0	0	0	0	1	2	0	0	3
GREENVILLE	0	1	0	1	3	8	5	0	18
CENTRAL CITY	0	0	0	13	14	140	14	0	181
POWDERLY	0	0	0	1	0	0	0	0	1
ALL OTHER AGENCIES	0	0	0	0	0	0	0	0	0
NELSON	1	9	6	7	159	409	42	2	635
STATE POLICE	0	2	2	1	29	34	7	0	75
SHERIFF	0	0	0	0	43	63	11	1	118
BARDSTOWN	0	1	2	4	51	279	13	0	350
BLOOMFIELD	0	0	1	0	2	5	0	0	8

COUNTY CONTRIBUTING AGENCY	MURDER	RAPE	ROBBERY	ASSAULT	BURGLARY	LARCENY	AUTO THEFT	ARSON	TOTAL
NELSON CO PD	1	6	1	2	34	28	11	1	84
NEW HAVEN	0	0	0	0	0	0	0	0	0
ALL OTHER AGENCIES	0	0	0	0	0	0	0	0	0
NICHOLAS	0	0	0	0	46	60	3	0	109
STATE POLICE	0	0	0	0	29	35	2	0	66
SHERIFF	0	0	0	0	0	0	0	0	0
CARLISLE	0	0	0	0	17	25	1	0	43
ALL OTHER AGENCIES	0	0	0	0	0	0	0	0	0
OHIO	2	9	2	10	96	140	22	16	297
STATE POLICE	2	9	1	6	33	42	5	16	114
SHERIFF	0	0	1	4	50	69	11	0	135
HARTFORD	0	0	0	0	5	16	4	0	25
BEAVER DAM	0	0	0	0	8	13	2	0	23
CENTERTOWN	0	0	0	0	0	0	0	0	0
FORDSVILLE	0	0	0	0	0	0	0	0	0
ALL OTHER AGENCIES	0	0	0	0	0	0	0	0	0
OLDHAM	1	8	13	23	162	422	33	2	664
STATE POLICE	0	2	0	8	1	5	0	0	16
SHERIFF	0	0	0	5	13	18	5	1	42
LAGRANGE	0	2	4	4	33	152	11	0	206
PEWEE VALLEY	0	0	0	0	0	0	0	0	0
OLDHAM CO PD	1	4	9	6	115	247	17	1	400
ALL OTHER AGENCIES	0	0	0	0	0	0	0	0	0
OWEN	5	3	1	2	45	47	9	6	118
STATE POLICE	5	3	1	1	36	28	9	6	89
SHERIFF	0	0	0	0	3	9	0	0	12
OWENTON	0	0	0	1	6	10	0	0	17
ALL OTHER AGENCIES	0	0	0	0	0	0	0	0	0
OWSLEY	1	1	0	8	38	14	4	8	74
STATE POLICE	1	1	0	8	37	10	4	8	69
SHERIFF	0	0	0	0	1	4	0	0	5
ALL OTHER AGENCIES	0	0	0	0	0	0	0	0	0
PENDLETON	0	9	2	3	78	89	17	2	200
STATE POLICE	0	8	2	3	54	43	9	1	120
SHERIFF	0	0	0	0	12	9	2	0	23
FALMOUTH	0	1	0	0	10	29	5	1	46
BUTLER	0	0	0	0	2	6	0	0	8
ALL OTHER AGENCIES	0	0	0	0	0	2	1	0	3
PERRY	0	17	4	36	219	464	76	15	831
STATE POLICE	0	12	3	13	130	136	48	14	356
SHERIFF	0	1	0	13	35	54	6	0	109
HAZARD	0	4	1	10	54	274	22	1	366
VICCO	0	0	0	0	0	0	0	0	0
ALL OTHER AGENCIES	0	0	0	0	0	0	0	0	0
PIKE	6	11	11	54	399	903	128	31	1,543
STATE POLICE	3	7	8	43	339	466	106	27	999
SHERIFF	1	0	0	2	8	84	8	0	103
ELKHORN CITY	0	0	0	0	0	2	0	0	2
PIKEVILLE	2	4	3	9	52	351	14	4	439
ALL OTHER AGENCIES	0	0	0	0	0	0	0	0	0

CONTRIBUTING AGENCY POWELL STATE POLICE	MURDER 3	RAPE	ROBBERY						TOTAL
STATE POLICE	_	5	2	ASSAULT 5	BURGLARY 58	LARCENY 95	<b>THEFT</b> 21	ARSON 4	193
~	3	4	2	4	32	52	15	3	115
SHERIFF	0	0	0	1	22	32	6	1	62
CLAY CITY	0	0	0	0	0	3	0	0	3
STANTON	0	1	0	0	4	8	0	0	13
ALL OTHER AGENCIES	0	0	0	0	0	0	0	0	0
PULASKI	2	11	5	40	385	923	78	20	1,464
STATE POLICE	1	4	0	4	16	22	12	5	64
SHERIFF	1	6	4	8	262	444	29	11	765
SCIENCE HILL	0	0	0	0	0	0	0	0	0
SOMERSET	0	1	1	28	106	457	37	3	633
BURNSIDE	0	0	0	0	0	0	0	0	0
EUBANK	0	0	0	0	1	0	0	1	2
FERGUSON	0	0	0	0	0	0	0	0	0
ALL OTHER AGENCIES	0	0	0	0	0	0	0	0	0
ROBERTSON	0	0	0	1	5	7	1	0	14
STATE POLICE	0	0	0	1	5	7	1	0	14
SHERIFF	0	0	0	0	0	0	0	0	0
ALL OTHER AGENCIES	0	0	0	0	0	0	0	0	0
ROCKCASTLE	3	3	1	11	94	126	45	9	292
STATE POLICE	3	2	0	8	38	35	18	9	113
SHERIFF	0	0	0	2	44	53	19	0	118
LIVINGSTON	0	0	0	0	1	0	0	0	1
MT VERNON	0	1	1	1	11	37	8	0	59
BRODHEAD	0	0	0	0	0	1	0	0	1
ALL OTHER AGENCIES	0	0	0	0	0	0	0	0	0
ROWAN	2	7	0	18	99	368	36	4	534
STATE POLICE	2	6	0	11	60	109	21	4	213
SHERIFF	0	0	0	0	3	3	1	0	7
MOREHEAD	0	0	0	7	26	163	13	0	209
MOREHEAD STATE UNIV	0	1	0	0	10	93	1	0	105
ALL OTHER AGENCIES	0	0	0	0	0	0	0	0	0
RUSSELL	1	6	1	16	58	138	22	2	244
STATE POLICE	1	6	0	6	22	31	13	2	81
SHERIFF	0	0	0	3	5	22	2	0	32
JAMESTOWN	0	0	0	4	15	26	1	0	46
RUSSELL SPRINGS	0	0	1	3	16	59	6	0	85
ALL OTHER AGENCIES	0	0	0	0	0	0	0	0	0
SCOTT	1	10	16	45	279	1,005	63	11	1,430
STATE POLICE	0	1	2	2	13	38	3	0	59
SHERIFF	0	1	2	12	68	113	24	3	223
GEORGETOWN	1	8	12	28	191	840	36	8	1,124
SADIEVILLE	0	0	0	3	4	13	0	0	20
STAMPING GROUND	0	0	0	0	3	1	0	0	4
ALL OTHER AGENCIES	0	0	0	0	0	0	0	0	0
SHELBY	0	8	7	30	144	509	62	5	765
STATE POLICE	0	3	0	5	31	159	11	4	213
SHERIFF	0	0	1	3	39	93	15	1	152
SHELBYVILLE	0	5	6	22	74	257	36	0	400
SIMPSONVILLE	0	0	0	0	0	0	0	0	0
ALL OTHER AGENCIES	0	0	0	0	0	0	0	0	0

COUNTY CONTRIBUTING AGENCY	MURDER	RAPE	ROBBERY	ASSAULT	BURGLARY	LARCENY	AUTO THEFT	ARSON	TOTAL
SIMPSON	0	10	14	18	104	230	39	1	416
STATE POLICE	0	1	0	1	2	3	0	1	8
SHERIFF	0	4	7	1	32	80	13	0	137
FRANKLIN	0	5	7	16	70	147	26	0	271
ALL OTHER AGENCIES	0	0	0	0	0	0	0	0	0
SPENCER	0	0	0	4	49	40	6	0	99
STATE POLICE	0	0	0	2	29	23	5	0	59
SHERIFF	0	0	0	0	11	7	0	0	18
TAYLORSVILLE	0	0	0	2	9	10	1	0	22
ALL OTHER AGENCIES	0	0	0	0	0	0	0	0	0
TAYLOR	1	5	10	30	157	476	42	3	724
STATE POLICE	0	4	0	2	12	9	1	0	28
SHERIFF	1	1	1	3	54	82	13	3	158
CAMPBELLSVILLE	0	0	9	25	91	385	28	0	538
ALL OTHER AGENCIES	0	0	0	0	0	0	0	0	0
TODD	0	1	0	3	25	44	13	3	89
STATE POLICE	0	0	0	1	4	3	0	3	11
SHERIFF	0	0	0	0	5	11	5	0	21
ELKTON	0	1	0	2	14	24	8	0	49
GUTHRIE	0	0	0	0	2	5	0	0	7
TRENTON	0	0	0	0	0	1	0	0	1
ALL OTHER AGENCIES	0	0	0	0	0	0	0	0	0
TRIGG	1	2	6	8	62	124	8	2	213
STATE POLICE	0	2	0	0	6	5	1	0	14
SHERIFF	1	0	0	4	39	42	2	0	88
CADIZ	0	0	6	4	17	77	5	2	111
LAND BETWEEN LAKES	0	0	0	0	0	0	0	0	0
ALL OTHER AGENCIES	0	0	0	0	0	0	0	0	0
TRIMBLE	2	2	2	4	45	37	12	3	107
STATE POLICE	2	2	2	3	22	12	5	3	51
SHERIFF	0	0	0	1	23	25	7	0	56
ALL OTHER AGENCIES	0	0	0	0	0	0	0	0	0
UNION	2	8	5	25	78	249	21	5	393
STATE POLICE	2	4	2	16	31	54	11	5	125
SHERIFF	0	1	0	0	13	20	4	0	38
MORGANFIELD	0	1	3	7	19	130	0	0	160
STURGIS	0	2	0	1	14	42	3	0	62
UNIONTOWN	0	0	0	1	1	3	3	0	8
ALL OTHER AGENCIES	0	0	0	0	0	0	0	0	0
WARREN	2	39	100	304	777	2,311	213	16	3,762
STATE POLICE	0	9	7	31	115	101	29	8	300
SHERIFF	0	0	0	0	0	0	0	0	0
BOWLING GREEN	2	29	92	273	661	2,009	179	6	3,251
SMITHS GROVE	0	0	0	0	0	0	0	0	0
WESTERN KY UNIV	0	1	1	0	1	201	5	2	211
WOODBURN	0	0	0	0	0	0	0	0	0
ALL OTHER AGENCIES	0	0	0	0	0	0	0	0	0

COUNTY							AUTO		
CONTRIBUTING AGENCY	MURDER	RAPE	ROBBERY	ASSAULT	BURGLARY	LARCENY	THEFT	ARSON	TOTAL
WASHINGTON	4	0	2	2	96	105	13	5	227
STATE POLICE	2	0	1	1	28	21	3	5	61
SHERIFF	0	0	0	0	48	53	6	0	107
SPRINGFIELD	2	0	1	1	20	31	4	0	59
ALL OTHER AGENCIES	0	0	0	0	0	0	0	0	0
WAYNE	0	5	3	10	83	113	22	6	242
STATE POLICE	0	3	0	1	2	3	0	5	14
SHERIFF	0	0	0	2	27	19	6	0	54
MONTICELLO	0	2	3	7	54	91	16	1	174
ALL OTHER AGENCIES	0	0	0	0	0	0	0	0	0
WEBSTER	0	1	1	7	22	26	18	4	79
STATE POLICE	0	1	1	3	15	11	7	4	42
SHERIFF	0	0	0	0	0	5	3	0	8
CLAY	0	0	0	0	2	5	4	0	11
PROVIDENCE	0	0	0	4	5	5	4	0	18
SEBREE	0	0	0	0	0	0	0	0	0
ALL OTHER AGENCIES	0	0	0	0	0	0	0	0	0
WHITLEY	9	6	21	63	232	276	138	21	766
STATE POLICE	8	4	9	28	129	75	54	20	327
SHERIFF	0	0	1	0	18	30	9	1	59
CORBIN	0	0	6	31	52	140	39	0	268
WILLIAMSBURG	1	2	5	4	33	31	36	0	112
ALL OTHER AGENCIES	0	0	0	0	0	0	0	0	0
WOLFE	0	1	0	2	44	64	9	1	121
STATE POLICE	0	1	0	2	24	38	7	1	73
SHERIFF	0	0	0	0	20	26	2	0	48
CAMPTON	0	0	0	0	0	0	0	0	0
ALL OTHER AGENCIES	0	0	0	0	0	0	0	0	0
WOODFORD	2	1	2	8	65	212	12	4	306
STATE POLICE	2	0	0	1	2	6	3	4	18
SHERIFF	0	0	0	0	0	0	0	0	0
VERSAILLES	0	1	2	7	63	206	9	0	288
WOODFORD CO PD	0	0	0	0	0	0	0	0	0
ALL OTHER AGENCIES	0	0	0	0	0	0	0	0	0
								-	
TOTAL	237	1,107	3,468	8,097	27,998	71,971	9,752	1,284	123,914



# PROGRAMS OF INTEREST

#### **BRADY HANDGUN ACT**

The U. S. Congress enacted the "Brady Handgun Violence Protection Act" on Nov. 28, 1993, and it became effective Feb. 28, 1994. The "Brady Bill" imposes a national five-business-day waiting period for the purchase of a handgun.

•	Total Kentucky Handgun Purchase Applications Received	59,547
•	Total Kentucky Purchase Denials	1,761
•	Percent Kentucky Denials	3%

(January 1, 1998 – November 30, 1998)

#### **Handgun Purchase Facts:**

1) A person must be 21 to purchase a handgun.	4) Law enforcement officers may purchase a
	handgun in another state if it is necessary for
2) No one under 21 may pawn a handgun or	his/her job and has written authorization to this
retrieve it from pawn.	effect from his/her administrator. Identification
	and background check are still necessary.
3) An individual cannot buy a handgun outside	5) Single shot, antique, or black-powder pistols
of his state of residency.	are not considered handguns - no check is
	required.

#### Reasons for Denial of Handgun Sale

#### Any individual who:

- Has been convicted of a felony.
- Is under indictment for a felony but has not yet gone to court.
- Is an unlawful user of a controlled substance.
- Is drug dependent.
- Has been committed to a mental institution or adjudicated as mentally defective.
- Is an illegal or unlawful US alien.
- Received a dishonorable discharge from the military.
- Has renounced US citizenship.
- Is subject to court order restraining him/her from harassing, stalking, or threatening another.
- Cannot prove residency (Ky.) with proper identification.
- Has an outstanding warrant on the statewide warrant system.
- Cannot prove the disposition as being dismissed or amended to a misdemeanor, or found notguilty.

#### **Purchase Denials By Reason**

(January 1, 1998 – November 30, 1998)

Violent Felony Offenses	353	20%	<b>Domestic Violence Orders</b>	316	18%
Criminal Non-Violent Felony Offenses	544	31%	Outstanding Warrants	309	17%
<b>Drug Felony Offenses</b>	239	14%			



#### DOMESTIC VIOLENCE

**DOMESTIC VIOLENCE** is a problem that has been of major news focus both nationally and in Kentucky. The numbers of reported cases and of victims served in protective shelters is proof that this is a serious public safety issue worthy of priority response. Domestic violence includes any of the following crimes when committed by one family member/partner against another: homicide, kidnapping, sex offenses, stalking, assault, and terroristic threatening.

#### ADMINISTRATIVE OFFICE OF THE COURTS (AOC)

In FY98, AOC reports that 28,732\* **petitions were filed by persons seeking Domestic Violence Protective Orders**. There were 27,475\* **disposition case closings**. (AOC does not distinguish between cases dismissed and types of orders issued).

\*Both of these figures include estimates from Jefferson County due to "automated system conversion" and data not being readily accessible.

Statistical Source: AOC

#### BRADY BILL

Handgun purchase denials due to applicant having Domestic Violence Order	
against him/her	316
Percent of total denials attributed to Domestic Violence (calendar year 1998)	18%
Statistical Source: KY State Police	

#### <u>LAW INFORMATION NETWORK OF KY (LINK) DOMESTIC VIOLENCE FILE</u> (ACTIVE & HISTORY) FY 98

	<u>1998</u>	<u> 1997</u>
<b>Emergency Temporary Orders</b>	25,788	23,750
<b>Emergency Temporary Orders - Caution</b>	3,750	3,979
<b>Emergency Protective Orders</b>	17,570	16,075
<b>Emergency Protective Orders - Caution</b>	1,808	1,825
<b>Domestic Violence Summons</b>	148	661
Total	49,064	46,290

"LINK" Domestic Violence File records (active and history) reflect a 6% increase from FY97 to FY98

Kentucky law mandates Domestic Violence Protective Orders be entered into the LINK Domestic Violence File. LINK provides notice to officers of existence and status of protective orders including "Caution Indicators". The caution indicators are: Weapon Involved, Believed to be Armed/Dangerous, and Divorce/Custody/Visitation Case Pending

Statistical Source: KY State Police

#### DOMESTIC VIOLENCE

#### REPORTS TO THE DEPARTMENT FOR SOCIAL SERVICES (DSS)

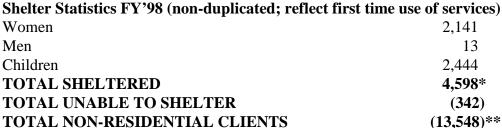
The 1976 Kentucky General Assembly enacted KRS 209, the Adult Protection Act, which mandates reporting any known or suspected cases of adult abuse, neglect or exploitation to the Department for Social Services (DSS), Cabinet for Families and Children (formerly Human Resources). DSS protective and support services are provided to adult victims, upon request. In 1978, the statute was expanded to include the mandatory reporting and delivery of voluntary protective services to victims of spouse abuse. Law enforcement agencies continue to serve as the primary reporting source to DSS and often work together in responding to violent families.

#### DSS Adult and Child Abuse 24-Hour Toll-free Reporting Hotline 1-800-752-6200

Total Kentucky Adult Protection Reports Received by DSS in FY '98	35,479
(Adult Abuse, Spouse Abuse, Self Neglect, Caretaker Neglect and Exploitation)	
Total Number of Resulting Allegations	36,982
Domestic Violence Allegations Investigated (Spouse, Ex-Spouse, Paramour)	24,966
Adult Abuse Allegations Investigated	5,873
Caretaker Neglect, Self Neglect and Exploitation Allegations Investigated	6,143
Percent of Total Adult Protection Allegations due to Domestic Violence	68%
Percent Decrease of Domestic Violence Allegations from FY '97	3%

Kentucky has a regionalized network of 15 state-funded spouse abuse centers with shelter capacity for 403 people. Spouse abuse centers also provide crisis line services, advocacy, follow-up counseling, information and referral, community education programs and professional training.

Kentucky Domestic Violence Association:	502/695-2444	
# Domestic Violence Related Calls Received FY '98	28,752	
# Information and Referral Calls Received FY '98	26,858	





\*The dramatic drop in this number is a result of many things, including the opening of outreach offices across Kentucky. Many clients have been able to receive services in their local areas, as you will see in the increase of non-residential clients by 1,232.

\*\*These clients do not receive emergency shelter, but do receive services from the shelter programs. Some of these services include individual and/or group counseling, legal and/or agency and/or hospital advocacy, as well as follow-up assistance.

Statistical Source: Cabinet for Families and Children, Dept. for Social Services (CFC/DSS)

#### 1998 HATE BIAS CRIME

#### **DEFINITION:**

A criminal offense committed against a person or property which is motivated, in whole or in part, by the offender's bias against a race, religion, disability, ethnicity/national origin, or sexual orientation. These criminal offenses are also known as "Hate Crimes."

Hate Crime offense information falls into the eight Part I crimes – Murder, Rape, Robbery, Aggravated Assault, Burglary, Larceny-Theft, Motor Vehicle Theft, and Arson – plus Part II crimes of Simple Assault, Intimidation and Vandalism. The most common offense involving hate-bias crimes for 1998 was "Intimidation".

HATE BIAS CRIME OFFENSES						
Offense	No.	% of Total				
Murder	0	0%				
Rape	1	1%				
Robbery	2	3%				
Aggravated Assault	7	9%				
Burglary	2	3%				
Larceny-Theft	1	1%				
Motor Vehicle Theft	0	0%				
Arson	0	0%				
Simple Assault	8	10%				
Intimidation	36	46%				
Destruction/Damage						
Vandalism	21	27%				
TOTAL	78	100%				

In 1998, the most commonly reported bias motivation was racial. The second largest percentage was sexual orientation, followed by ethnicity, national origin and religious hate crimes.

HATE BIAS CRIME MOTIVATION						
Bias	Inci-	% of				
Nature	%	Bias Type	dents	Total		
Racial	77%	Anti-White	8	10%		
		Anti-Black	47	60%		
		Anti-American Ind	ian/			
		Alaskan Native	0	0%		
		Anti-Asian/Pacific				
		Islander	3	4%		
		Anti-Multi-Racial				
		Group	2	3%		
Sexual	17%	Anti-Male				
Orientati	on	Homosexual	10	13%		
		Anti-Female				
		Homosexual	1	1%		
		Anti-Homosexual				
		Male & Female	2	3%		
		Anti-Heterosexual	0	0%		
		Anti-Bisexual	0	0%		
Ethnicity	5%	Anti-Arab	0	0%		
National		Anti-Hispanic	4	5%		
Origin		Anti-Other Ethnic/				
		National Origin	0	0%		
Religiou	s 1%	Anti-Jewish	0	0%		
		Anti-Catholic	0	0%		
		Anti-Protestant	0	0%		
		Anti-Islamic				
		(Moslem)	1	1%		
		Anti-Other Religion	n 0	0%		
Disabilit	v 0%	Anti-Physical				
_ 10401111	, 0,0	Disability	0	0%		
		Anti-Mental	~	0,0		
		Disability	0	0%		
		<i>y</i>	~	0		

#### 1998 HATE BIAS CRIMES

Victim types, in the hate crime data collection program are listed as: individual, business, financial institution, government, religious organization, society/public, other and unknown. Of these victim types, "individuals" were reported to be the main hate crime target.

HATE BIAS CRIMES BY VICTIM TYPES						
Victim Type	No.	% of total				
Individual	107	96%				
Business	1	1%				
Financial Institution	0	0%				
Government	0	0%				
Religious Organization	0	0%				
Society/Public	4	3%				
Other	0	0%				
Unknown	0	0%				
TOTAL	112	100%				

The most common race of suspected offender of hate crimes was white.

HATE BIAS CRIME OFFENDERS BY RACE							
Suspected Offenders'							
Race	No.	% of Total					
White	74	72%					
Black	19	18%					
American Indian/							
Alaskan Native	0	0%					
Asian/Pacific Islander	0	0%					
Multi-Racial Group	0	0%					
Unknown	10	10%					
TOTAL	103	100%					

The most frequently reported location of bias crimes in 1998 was residence/homes. The second most common location was parking lot/garages.

HATE BIAS CRIME	E LOCATI	ONS
Locations I	ncidents	%
Air/Bus/Train Terminal	0	0%
Bank/Savings and Loan	0	0%
Bar/Nightclub	2	3%
Church/Synagogue/Temple	0	0%
Commercial/Office Building	g 0	0%
Construction Site	0	0%
Convenience Store	0	0%
Department/Discount Store	1	1%
Drug Store/Dr. Office/Hospi	ital 0	0%
Field/Woods	0	0%
Government/Public Building	g 3	4%
Grocery/Supermarket	2	3%
Highway/Road/Alley/Street	10	11%
Hotel/Motel/Etc.	2	3%
Jail/Prison	2	3%
Lake/Waterway	0	0%
Liquor Store	0	0%
Parking Lot/Garages	20	26%
Rental Storage Facility	0	0%
Residence/Home	24	31%
Restaurant	1	1%
School/College	5	6%
Service/Gas Station	0	0%
Specialty Store (TV, Fur., E	tc.) 0	0%
Other Unknown	6	8%



# DRIVING UNDER THE INFLUENCE CONVICTIONS

#### **DUI CONVICTIONS BY COUNTY**

\*Please use caution in attempting to compare number of DUI arrests with number of DUI convictions due to the fact that the actual arrest and court conviction could appear in different years. Figures are compiled according to the date of the violation and the date the conviction was entered into the automated data system.

COUNTY	1994	1995	1996	1997	1998
ADAIR	132	177	158	157	160
ALLEN	64	83	96	100	119
ANDERSON	106	110	133	137	172
BALLARD	50	72	119	122	98
BARREN	203	226	262	286	276
BATH	80	68	56	69	62
BELL	391	427	380	444	337
BOONE	471	504	481	641	687
BOURBON	161	217	169	161	154
BOYD	295	285	325	264	361
BOYLE	176	147	131	164	138
BRACKEN	42	61	58	47	53
BREATHITT	146	140	97	129	122
BRECKINRIDGE	51	66	73	88	111
BULLITT	335	375	497	475	431
BUTLER	91	115	94	113	134
CALDWELL	95	104	77	80	78
CALLOWAY	214	202	297	296	267
CAMPBELL	575	620	615	845	1,030
CARLISLE	32	34	37	31	44
CARROLL	196	214	163	199	172
CARTER	270	250	170	167	187
CASEY	90	106	162	190	188
CHRISTIAN	466	486	560	753	957
CLARK	250	288	281	367	354
CLAY	120	149	195	187	253
CLINTON	207	152	110	81	134
CRITTENDEN	50	51	40	43	54
CUMBERLAND	54	48	61	58	77
DAVIESS	690	633	597	608	700
EDMONSON	35	47	52	53	39
ELLIOTT	34	32	31	44	49
ESTILL	102	91	106	130	120
FAYETTE	2,218	2,636	2,485	2,443	2,420
FLEMING	62	66	65	63	48
FLOYD	344	380	366	320	445
FRANKLIN	353	422	473	431	455
FULTON	90	146	136	115	123
GALLATIN	62	68	55	66	87
GARRARD	73	76	73	78	92

\*Statistical Source: KY Transportation Cabinet, Division Of Driver Licensing

# **DUI CONVICTIONS BY COUNTY**

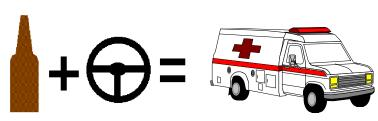
COUNTY	1994	1995	1996	1997	1998
GRANT	301	201	245	249	218
GRAVES	303	245	255	255	268
GRAYSON	146	166	142	152	228
GREEN	20	20	22	37	50
GREENUP	276	233	273	291	309
HANCOCK	37	38	32	51	76
HARDIN	579	588	640	615	663
HARLAN	386	430	470	484	436
HARRISON	94	127	201	164	132
HART	106	105	146	109	113
HENDERSON	437	427	456	412	391
HENRY	136	162	181	193	166
HICKMAN	26	42	24	29	46
HOPKINS	368	435	454	416	364
JACKSON	116	77	104	123	97
JEFFERSON	4,338	4,139	4,191	3,947	3,800
JESSAMINE	220	263	245	223	237
JOHNSON	142	163	165	177	152
KENTON	902	745	905	1,000	1,066
KNOTT	113	122	127	162	138
KNOX	268	286	319	342	327
LARUE	72	108	75	72	67
LAUREL	540	589	447	501	714
LAWRENCE	122	145	94	131	138
LEE	42	55	57	72	44
LESLIE	81	89	63	112	64
LETCHER	236	178	138	152	165
LEWIS	103	101	66	112	138
LINCOLN	106	150	128	118	105
LIVINGSTON	71	94 155	125 193	128 173	94
LVON	210	102	105	77	200 73
LYON MCCRACKEN	838	877	771	703	751
	157	87	129	91	138
MCCREARY MCLEAN	43	34	48	56	49
MADISON	894	987	741	859	889
MAGOFFIN	144	121	152	113	100
MARION	129	196	126	163	149
MARSHALL	152	124	137	168	250
MARTIN	109	98	91	102	85
MASON	139	159	165	164	147
MEADE	175	226	290	301	302
MENIFEE	30	21	19	23	25
MERCER	98	126	183	156	171
	istical Course VV Tro		at Division Of Dr		1/1


\*Statistical Source: KY Transportation Cabinet, Division Of Driver Licensing

# **DUI CONVICTIONS BY COUNTY**

COUNTY	1994	1995	1996	1997	1998
METCALFE	75	44	40	77	61
MONROE	36	60	55	61	49
MONTGOMERY	203	162	155	159	161
MORGAN	70	62	72	107	101
MUHLENBERG	282	269	251	201	198
NELSON	239	218	217	243	269
NICHOLAS	34	28	46	45	71
OHIO	118	148	157	166	117
OLDHAM	160	110	128	161	177
OWEN	58	47	24	43	57
OWSLEY	31	30	32	43	37
PENDLETON	72	81	80	79	104
PERRY	425	472	356	413	325
PIKE	544	561	447	656	484
POWELL	147	112	97	110	125
PULASKI	309	362	371	390	400
ROBERTSON	4	1	6	13	9
ROCKCASTLE	189	183	269	261	220
ROWAN	316	301	289	290	283
RUSSELL	175	138	158	177	167
SCOTT	143	113	177	242	239
SHELBY	204	225	219	349	292
SIMPSON	136	133	159	153	210
SPENCER	30	49	46	59	58
TAYLOR	177	157	168	214	212
TODD	32	46	47	104	95
TRIGG	94	109	129	100	130
TRIMBLE	42	38	23	34	66
UNION	158	158	178	166	153
WARREN	926	862	1,041	1,251	1,235
WASHINGTON	56	65	52	50	53
WAYNE	71	73	60	81	94
WEBSTER	73	54	55	38	66
WHITLEY	182	183	149	211	262
WOLFE	73	65	61	82	76
WOODFORD	187	233	180	200	250
MILITARY BASES		60	13	54	8
TOTALS	29,426	30,222	30,283	32,106	32,837

\*Statistical Source: KY Transportation Cabinet, Division Of Driver Licensing





# STATE ARREST DATA

#### 1998 ARREST DATA

In viewing the 1998 Arrest Data, you should be aware of the processes involved in deriving these figures:

Due to ongoing computer-related problems, the Kentucky State Police have, for the last three (3) years, relied on the Administrative Office of the Courts (AOC) to supply court data for purposes of compiling our arrest section of the Crime in Kentucky Report. The AOC data reflects all criminal charges against individuals appearing before the Kentucky Court System. Because our publication reflects "counts of persons arrested" as opposed to "varying charges against an individual," several conversion factors are necessary in order to reach this "end product." Each case was reviewed to eliminate the possibility of duplicates being recorded and the "Hierarchy Rule" was applied in any multiple-offense situation. This requires determining which charge ranked the most serious and classifying that crime as either Part I or Part II (violent or non-violent). The only exceptions to this rule are Arson, Driving Under the Influence, and Narcotic Drug Laws. If any of these criminal violations were recorded, they were counted (even in the case of multiple charges). This methodology applies only to crime reporting and in no way affects the way the individual is prosecuted in the Courts.

The above mentioned changes are in accordance with the Uniform Crime Reporting (UCR) guidelines as set forth by the Federal Bureau of Investigation. You will, however, notice a severe fluctuation in some of the categories from 1997 to 1998, simply because of incorrect previous classification, possible duplication of records, or incomplete agency information. For this reason, **comparisons of 1997 and 1998 arrest data are not advised.** The steps involved in converting this data from arrest "charges" to "numbers of individuals arrested" will be repeated in the 1999 report; therefore comparisons *will* be possible for future crime data.

Please accept our apologies for the delay in this publication and for any inconvenience our change of format has caused. We are striving to publish a report in compliance with all UCR guidelines, which gives an accurate, overall picture of crime occurring in our Commonwealth. If you have specific data questions, please feel free to contact our Statistics Unit at 502/227-8700 (8259).

#### STATE ARREST DATA

	1997	% OF TOTAL	1998	% OF TOTAL
PART I CRIME ARRESTS	ARRESTS		ARRESTS	
MURDER	278	0.10%	354	0.13%
FORCIBLE RAPE	629	0.23%	592	0.21%
ROBBERY	1,669	0.61%	1,593	0.57%
AGGRAVATED ASSAULT	6,525	2.38%	5,863	2.10%
BURGLARY	5,238	1.91%	5,287	1.90%
LARCENY-THEFT (EXCEPT AUTO)	19,580	7.15%	16,502	5.92%
AUTO THEFT	2,654	0.97%	1,757	0.63%
ARSON	273	0.10%	348	0.12%
TOTAL PART I CRIME ARRESTS	36,846	13.45%	32,296	11.58%

	1997	% OF TOTAL	1998	% OF TOTAL
PART II CRIME ARRESTS	ARRESTS		ARRESTS	
MANSLAUGHTER BY NEGLIGENCE	73	0.03%	21	0.01%
OTHER ASSAULTS	34,409	12.56%	33,254	11.92%
FORGERY & COUNTERFEITING	4,273	1.56%	3,494	1.25%
FRAUD	36,501	13.32%	43,344	15.54%
EMBEZZLEMENT	1	0.00%	1,668	0.60%
STOLEN PROPERTY;				
BUYING, RECEIVING, POSSESSION	3,673	1.34%	3,581	1.28%
VANDALISM	4,195	1.53%	4,397	1.58%
WEAPONS: CARRYING, POSSESSION, ETC.	2,753	1.00%	2,521	0.90%
PROSTITUTION & COMMERCIALIZED VICE	757	0.28%	1,287	0.46%
SEX OFFENSES	7,278	2.66%	1,878	0.67%
NARCOTIC DRUG LAWS	22,329	8.15%	25,560	9.16%
GAMBLING	93	0.03%	150	0.05%
OFFENSES AGAINST FAMILY	6,518	2.38%	6,216	2.23%
*DRIVING UNDER INFLUENCE	35,337	12.90%	*42,100	15.09%
LIQUOR LAWS	4,214	1.54%	4,226	1.51%
DRUNKENNESS	35,494	12.96%	32,412	11.62%
DISORDERLY CONDUCT	10,510	3.84%	15,062	5.40%
ALL OTHER OFFENSES (EXCEPT TRAFFIC)	28,451	10.39%	24,984	8.96%
CURFEW & LOITERING LAWS	17	0.00%	5	0.00%
RUNAWAYS	209	0.08%	528	0.19%
TOTAL PART II CRIME ARRESTS	237,085	86.55%	246,688	88.42%

TOTAL CRIME ARRESTS	273,931	100.00%	278,984	100.00%

<sup>\*</sup>Although the DUI arrests increased for 1998 by 6,763 (19.14%), 5,319 of this increase occurred in Jefferson County, and can be attributed to complete data being unavailable in 1997. If Jefferson County's increase is not factored into the statewide total, DUI arrests for 1998 increased by 1,444 (4.09%).

# 1998 TOTAL ARRESTS BY AGE-JUVENILE

DADEL ODINE ADDROG	10 AND	11.10	12.14	4.5	1.0	.=	******	TOTAL
PART I CRIME ARRESTS	UNDER	11-12	13-14	15	16	17	UNK	JUVENILE
MURDER	0	1	2	6	11	14	0	34
FORCIBLE RAPE	2	2	16	5	14	13	4	56
ROBBERY	1	4	24	30	50	71	6	186
AGGRAVATED ASSAULT	9	19	69	63	103	110	18	391
BURGLARY	46	72	202	171	180	235	14	920
LARCENY-THEFT (EXCEPT AUTO)	43	106	379	308	333	433	36	1,638
AUTO THEFT	4	8	73	74	92	79	11	341
ARSON	7	16	21	9	16	15	4	88
TOTAL PART I CRIME ARRESTS	112	228	786	666	799	970	93	3,654

PART II CRIME ARRESTS	10 AND UNDER	11-12	13-14	15	16	17	UNK	TOTAL JUVENILE
MANSLAUGHTER BY NEGLIGENCE	0	1	2	0	0	1	0	4
OTHER ASSAULTS	41	204	626	421	439	488	2	2,221
FORGERY & COUNTERFEITING	1	0	3	9	12	45	3	73
FRAUD	6	1	8	14	24	103	2	158
EMBEZZLEMENT	0	2	1	1	1	3	0	8
STOLEN PROPERTY; BUYING, RECEIVING,								
POSSESSION	4	11	60	80	92	83	3	333
VANDALISM	20	61	151	107	118	134	4	595
WEAPONS: CARRYING, POSSESSION, ETC.	1	3	11	10	28	33	0	86
PROSTITUTION & COMMERCIALIZED VICE	0	0	0	0	0	1	0	1
SEX OFFENSES (EXCEPT FORCIBLE RAPE								
& PROSTITUTION)	8	44	88	52	33	34	4	263
NARCOTIC DRUG LAWS	3	19	128	131	249	405	2	937
GAMBLING	0	0	0	0	0	0	0	0
OFFENSES AGAINST FAMILY	0	0	2	6	6	16	0	30
DRIVING UNDER INFLUENCE	0	1	5	11	145	509	1	672
LIQUOR LAWS	0	2	17	28	56	157	5	265
DRUNKENNESS	2	5	42	41	86	180	9	365
DISORDERLY CONDUCT	18	67	171	116	140	190	14	716
ALL OTHER OFFENSES (EXC. TRAFFIC)	19	60	315	259	261	288	7	1,209
CURFEW & LOITERING LAWS	0	0	0	0	0	0	0	0
RUNAWAYS	4	17	123	139	139	94	7	523
TOTAL PART II CRIME ARRESTS	127	498	1,753	1,425	1,829	2,764	63	8,459
TOTAL CRIME ARRESTS	239	726	2,539	2,091	2,628	3,734	156	12,113

#### 1998 TOTAL ARRESTS BY AGE-ADULT

(Figures Calculated from Data Provided by Administrative Office of the Courts)

PART I CRIME ARRESTS	18	19	20	21	22	23	24	25-29	30-34
MURDER	17	20	17	13	16	11	11	42	50
FORCIBLE RAPE	19	13	20	26	13	22	13	72	89
ROBBERY	148	163	87	80	53	57	43	210	186
AGGRAVATED ASSAULT	269	265	286	242	217	212	195	908	826
BURGLARY	550	482	284	239	189	152	168	648	539
LARCENY-THEFT (EXCEPT AUTO)	1,350	1,061	794	699	601	548	486	2,116	1,908
AUTO THEFT	144	121	69	61	77	52	58	197	171
ARSON	29	17	15	15	8	12	7	32	26
TOTAL PART I CRIME ARRESTS	2,526	2,142	1,572	1,375	1,174	1,066	981	4,225	3,795

PART II CRIME ARRESTS	18	19	20	21	22	23	24	25-29	30-34
MANSLAUGHTER BY NEGLIGENCE	2	0	2	1	1	0	2	1	2
OTHER ASSAULTS	1,255	1,201	1,205	1,174	1,083	1,024	955	4,833	4,801
FORGERY & COUNTERFEITING	178	247	232	155	156	118	130	607	487
FRAUD	769	1,266	1,582	1,547	1,526	1,410	1,504	7,316	6,264
EMBEZZLEMENT	22	38	38	50	30	43	59	255	206
STOLEN PROPERTY; BUYING, RECEIVING,									
POSSESSION	447	323	245	199	159	122	124	465	381
VANDALISM	359	318	230	201	144	135	148	551	447
WEAPONS: CARRYING, POSSESSION, ETC.	199	181	119	130	119	90	61	305	322
PROSTITUTION & COMMERCIALIZED VICE	21	23	34	23	48	34	30	261	293
SEX OFFENSES (EXCEPT FORCIBLE RAPE &									
PROSTITUTION)	64	62	44	58	50	38	50	229	242
NARCOTIC DRUG LAWS	2,082	1,899	1,570	1,394	1,048	971	881	3,914	3,380
GAMBLING	2	3	0	0	1	2	4	7	6
OFFENSES AGAINST FAMILY	301	234	193	316	241	201	217	1,067	1,099
DRIVING UNDER INFLUENCE	1,240	1,400	1,470	1,636	1,433	1,430	1,249	6,453	6,512
LIQUOR LAWS	1,204	1,158	931	47	27	20	21	79	82
DRUNKENNESS	1,185	1,158	1,144	1,371	1,150	1,042	898	4,204	4,655
DISORDERLY CONDUCT	870	827	701	736	593	534	443	2,118	1,882
ALL OTHER OFFENSES (EXCEPT TRAFFIC)	1,318	1,356	1,153	973	827	765	755	3,566	3,451
CURFEW & LOITERING LAWS	0	1	0	1	0	0	0	0	1
RUNAWAYS	0	0	0	0	0	0	0	0	0
TOTAL PART II CRIME ARRESTS	11,518	11,695	10,893	10,012	8,636	7,979	7,531	36,231	34,513

14,044 13,837 12,465 11,387

9,810

9,045

8,512

40,456

38,308

TOTAL CRIME ARRESTS

1998 TOTAL ARRESTS BY AGE-ADULT (Figures Calculated from Data Provided by Administrative Office of the Courts)

PART I CRIME ARRESTS	35-39	40-44	45-49	50-54	55-59	60-64	65 & OVER	UNK	TOTAL ADULT
MURDER	48	25	17	11	2	4	2	14	320
FORCIBLE RAPE	87	59	41	15	7	7	9	24	536
ROBBERY	172	86	46	16	10	3	4	43	1,407
AGGRAVATED ASSAULT	729	489	262	149	82	49	57	235	5,472
BURGLARY	457	287	113	44	15	10	4	186	4,367
LARCENY-THEFT (EXCEPT AUTO)	1,720	1,331	708	345	274	137	216	570	14,864
AUTO THEFT	168	90	44	18	14	4	6	122	1,416
ARSON	43	17	14	4	4	2	4	11	260
TOTAL PART I CRIME ARRESTS	3,424	2,384	1,245	602	408	216	302	1,205	28,642

							•		
							65 &		TOTAL
PART II CRIME ARRESTS	35-39	40-44	45-49	50-54	55-59	60-64	OVER	UNK	ADULT
MANSLAUGHTER BY NEGLIGENCE	0	2	0	0	0	0	1	3	17
OTHER ASSAULTS	4,519	2,869	1,524	928	504	267	320	2,571	31,033
FORGERY & COUNTERFEITING	453	247	130	70	25	10	13	163	3,421
FRAUD	5,301	3,501	2,029	932	519	279	305	7,136	43,186
EMBEZZLEMENT	173	151	67	38	29	9	12	440	1,660
STOLEN PROPERTY; BUYING, RECEIVING,									
POSSESSION	300	201	76	53	29	13	10	101	3,248
VANDALISM	351	232	115	68	41	15	27	420	3,802
WEAPONS: CARRYING, POSSESSION, ETC.	327	245	142	69	47	20	26	33	2,435
PROSTITUTION & COMMERCIALIZED VICE	224	164	65	27	14	7	8	10	1,286
SEX OFFENSES (EXCEPT FORCIBLE RAPE &									
PROSTITUTION)	226	144	104	73	51	38	46	96	1,615
NARCOTIC DRUG LAWS	3,315	2,091	1,026	405	138	72	76	361	24,623
GAMBLING	14	11	14	20	12	8	13	33	150
OFFENSES AGAINST FAMILY	949	565	254	94	25	9	15	406	6,186
DRIVING UNDER INFLUENCE	6,766	4,803	3,059	1,762	933	531	515	236	41,428
LIQUOR LAWS	70	55	49	70	32	29	37	50	3,961
DRUNKENNESS	5,005	3,969	2,550	1,388	939	539	424	426	32,047
DISORDERLY CONDUCT	1,847	1,145	671	374	214	151	134	1,106	14,346
ALL OTHER OFFENSES (EXCEPT TRAFFIC)	3,371	2,377	1,229	601	332	170	245	1,286	23,775
CURFEW & LOITERING LAWS	0	1	1	0	0	0	0	0	5
RUNAWAYS	0	0	0	0	0	0	0	5	5
TOTAL PART II CRIME ARRESTS	33,211	22,773	13,105	6,972	3,884	2,167	2,227	14,882	238,229
TOTAL CRIME ARRESTS	36,635	25,157	14,350	7,574	4,292	2,383	2,529	16,087	266,871

#### 1998 TOTAL ARRESTS BY SEX

		P	PERSONS ARR	ESTED		
PART I CRIME ARRESTS	MALE	%	FEMALE	%	UNK	%
MURDER	286	80.79%	27	7.63%	41	11.58%
FORCIBLE RAPE	526	88.85%	7	1.18%	59	9.97%
ROBBERY	1,340	84.12%	195	12.24%	58	3.64%
AGGRAVATED ASSAULT	4,430	75.56%	1,215	20.72%	218	3.72%
BURGLARY	4,372	82.69%	617	11.67%	298	5.64%
LARCENY-THEFT (EXCEPT AUTO)	9,715	58.87%	6,169	37.38%	618	3.75%
AUTO THEFT	1,355	77.12%	288	16.39%	114	6.49%
ARSON	267	76.72%	50	14.37%	31	8.91%
TOTAL PART I CRIME ARRESTS	22,291	69.02%	8,568	26.53%	1,437	4.45%

PART II CRIME ARRESTS	MALE	%	FEMALE	%	UNK	%
MANSLAUGHTER BY NEGLIGENCE	13	61.90%	3	14.29%	5	23.81%
OTHER ASSAULTS	23,835	71.68%	8,030	24.15%	1,389	4.18%
FORGERY/COUNTERFEITING	2,075	59.39%	1,198	34.29%	221	6.33%
FRAUD	18,372	42.39%	19,726	45.51%	5,246	12.10%
EMBEZZLEMENT	924	55.40%	476	28.54%	268	16.07%
STOLEN PROPERTY; BUYING, RECEIVING, POSSESSION	2,757	76.99%	632	17.65%	192	5.36%
VANDALISM	3,310	75.28%	827	18.81%	260	5.91%
WEAPONS: CARRYING, POSSESSION, ETC.	2,280	90.44%	186	7.38%	55	2.18%
PROSTITUTION & COMM. VICE	336	26.11%	944	73.35%	7	0.54%
SEX OFFENSES	1,643	87.49%	96	5.11%	139	7.40%
NARCOTIC DRUG LAWS	20,349	79.61%	4,511	17.65%	700	2.74%
GAMBLING	99	66.00%	23	15.33%	28	18.67%
OFF. AGAINST FAM/CHILDREN	4,512	72.59%	1,081	17.39%	623	10.02%
DRIVING UNDER INFLUENCE	35,473	84.26%	6,404	15.21%	223	0.53%
LIQUOR LAWS	3,176	75.15%	974	23.05%	76	1.80%
DRUNKENNESS	27,465	84.74%	4,221	13.02%	726	2.24%
DISORDERLY CONDUCT	10,173	67.54%	4,231	28.09%	658	4.37%
ALL OTHER OFFENSES (EXCEPT TRAFFIC)	18,454	73.86%	5,346	21.40%	1,184	4.74%
CURFEW & LOITERING LAWS	4	80.00%	1	20.00%	0	0.00%
RUNAWAYS	167	31.63%	328	62.12%	33	6.25%
TOTAL PART II CRIME ARRESTS	175,417	71.11%	59,238	24.01%	12,033	4.88%
MOMAL CRIME ADDRESS	107.700	70.070	(7.00)	24.2004	12.470	4.920/
TOTAL CRIME ARRESTS	197,708	70.87%	67,806	24.30%	13,470	4.83%

<sup>\*</sup>Percentages shown in Total categories are <u>not</u> intended to reflect column totals. Percentages reflect the sex of the individual arrested for each offense type.

# 1998 TOTAL ARRESTS BY RACE

.PART I CRIME ARRESTS	WHITE	BLACK	AMERICAN INDIAN OR ALASKAN NATIVE	ASIAN OR PACIFIC ISLANDER	UNKNOWN
MURDER	219	80	0	0	55
FORCIBLE RAPE	370	152	1	1	68
ROBBERY	700	809	0	1	83
AGGRAVATED ASSAULT	3,928	1,572	3	10	350
BURGLARY	3,843	1,051	2	4	387
LARCENY-THEFT (EXCEPT AUTO)	11,785	3,740	7	36	934
AUTO THEFT	1,189	406	2	3	157
ARSON	258	48	0	1	41
TOTAL PART I CRIME ARRESTS	22,292	7,858	15	56	2,075

WHITE	BLACK	AMERICAN INDIAN OR ALASKAN NATIVE	ASIAN OR PACIFIC ISLANDER	UNKNOWN
14	0	0	0	7
25,013	6,253	15	66	1,907
2,363	775	1	14	341
22,666	5,007	3	35	15,633
961	359	0	1	347
2,465	845	0	9	262
3,336	704	3	2	352
1,748	670	0	5	98
666	573	0	15	33
1,420	269	0	8	181
17,831	6,737	7	26	959
105	12	0	1	32
4,567	714	2	9	924
37,997	3,224	15	84	780
3,786	303	1	7	129
27,381	3,474	29	34	1,494
10,869	3,272	2	32	887
16,934	6,358	7	35	1,650
4	1	0	0	0
426	54	0	4	44
180,552	39,604	85	387	26,060
202.844	47 462	100	443	28,135
	14 25,013 2,363 22,666 961 2,465 3,336 1,748 666 1,420 17,831 105 4,567 37,997 3,786 27,381 10,869 16,934 4	14       0         25,013       6,253         2,363       775         22,666       5,007         961       359         2,465       845         3,336       704         1,748       670         666       573         1,420       269         17,831       6,737         105       12         4,567       714         37,997       3,224         3,786       303         27,381       3,474         10,869       3,272         16,934       6,358         4       1         426       54         180,552       39,604	WHITE         BLACK         INDIAN OR ALASKAN NATIVE           14         0         0           25,013         6,253         15           2,363         775         1           22,666         5,007         3           961         359         0           2,465         845         0           3,336         704         3           1,748         670         0           666         573         0           1,420         269         0           17,831         6,737         7           105         12         0           4,567         714         2           37,997         3,224         15           3,786         303         1           27,381         3,474         29           10,869         3,272         2           16,934         6,358         7           4         1         0           426         54         0           180,552         39,604         85	WHITE         BLACK         INDIAN OR ALASKAN NATIVE         ASIAN OR PACIFIC ISLANDER           14         0         0         0           25,013         6,253         15         66           2,363         775         1         14           22,666         5,007         3         35           961         359         0         1           2,465         845         0         9           3,336         704         3         2           1,748         670         0         5           666         573         0         15           1,420         269         0         8           17,831         6,737         7         26           105         12         0         1           4,567         714         2         9           37,997         3,224         15         84           3,786         303         1         7           27,381         3,474         29         34           10,934         6,358         7         35           4         1         0         0           426         54         0 </td

PART I CRIMES   ADULT   IVV   UNK   OTAL   ADULT   IVV   UNK   OTAL   ADULT   IVV   UNK   TOTAL   ADULT   IVV   UNK   UNK   IVV   UNK   IVV   UNK   IVV   UNK   IVV   UNK   UNK   UNK   IVV   UNK   UNK		ADAIR					ALL	EN		ANDERSON			
FORCIBLE RAPE	PART I CRIMES	ADULT			TOTAL	ADULT			TOTAL	ADULT			TOTAL
FORCIBLE RAPE    PART H CRIMES	MURDER	1	0	0	1	0	0	0	0	0	0		1
ROBBERY	FORCIBLE RAPE	2	0	0	2	4	1	0	5	0	0	0	0
ASSAULT  41 0 4 45 31 3 3 0 34 15 0 0 15  BURGIARY 29 2 0 0 31 10 12 2 24 15 9 1 25  LARCENY-THEFT 48 6 5 5 59 35 13 2 50 29 13 0 42  AUTO THEFT 6 0 1 7 7 1 1 1 9 1 1 1 0 2  ARSON 0 0 0 0 0 0 0 0 0 0 0 0 0 0 0 0 0 0  TOTAL FOR PART I CRIMES  BANALAUGHTER BY NEGLIGENCE 0 0 0 0 0 0 0 0 0 0 0 0 0 0 0 0  OTHER ASSAULTS 82 5 10 97 137 9 3 149 113 8 0 121  FORGERY & COUNTERFETING 12 0 4 16 3 1 1 5 14 1 0 15  FRAUD 61 3 14 78 117 1 8 126 431 1 5 0 482  STOLEN PROPERTY:  BMEZIZIEMENT 5 0 2 7 3 0 0 3 2 0 0 2  STOLEN PROPERTY:  BMEZIZIEMENT 5 0 0 1 10 12 1 0 13 10 0 1 11  VANDALISM 27 3 8 8 38 12 3 3 18 6 2 1 1 9  WEARONS: CARRYING, POSSESSION, ETC. 9 0 0 0 9 0 0 0 0 0 0 0 0 0 0 0 0 0  OFFENSES AGAINST FAMILY 40 0 34 74 16 0 0 16 51 0 1 3  RANGOTIC BURG THE  RANGOR ON 0 0 0 0 0 0 0 0 0 0 0 0 0 0 0 0 0 0				0		0	0	0		0	0	0	
ASSAULT  41 0 4 45 31 3 3 0 34 15 0 0 15  BURGIARY 29 2 0 0 31 10 12 2 24 15 9 1 25  LARCENY-THEFT 48 6 5 5 59 35 13 2 50 29 13 0 42  AUTO THEFT 6 0 1 7 7 1 1 1 9 1 1 1 0 2  ARSON 0 0 0 0 0 0 0 0 0 0 0 0 0 0 0 0 0 0  TOTAL FOR PART I CRIMES  BANALAUGHTER BY NEGLIGENCE 0 0 0 0 0 0 0 0 0 0 0 0 0 0 0 0  OTHER ASSAULTS 82 5 10 97 137 9 3 149 113 8 0 121  FORGERY & COUNTERFETING 12 0 4 16 3 1 1 5 14 1 0 15  FRAUD 61 3 14 78 117 1 8 126 431 1 5 0 482  STOLEN PROPERTY:  BMEZIZIEMENT 5 0 2 7 3 0 0 3 2 0 0 2  STOLEN PROPERTY:  BMEZIZIEMENT 5 0 0 1 10 12 1 0 13 10 0 1 11  VANDALISM 27 3 8 8 38 12 3 3 18 6 2 1 1 9  WEARONS: CARRYING, POSSESSION, ETC. 9 0 0 0 9 0 0 0 0 0 0 0 0 0 0 0 0 0  OFFENSES AGAINST FAMILY 40 0 34 74 16 0 0 16 51 0 1 3  RANGOTIC BURG THE  RANGOR ON 0 0 0 0 0 0 0 0 0 0 0 0 0 0 0 0 0 0	AGGRAVATED												
BURGLARY  29 2 0 31 10 12 2 24 15 9 1 25  ARCHNY-HIEFT 48 6 5 5 59 35 13 2 2 50 29 13 0 42  AUTO THEFT 6 0 1 1 7 7 7 1 1 1 9 1 1 1 0 22  ARSON 0 0 0 0 0 0 0 0 0 0 0 0 0 0 0 0 0 0 0		41	0	4	45	31	3	0	34	15	0	0	15
TARCENY-THEFT			2	0				2			9		
AUTO THEFT	LARCENY-THEFT		6	5	59	35	13		50	29	13	0	
ARSON			0						9			0	
PART IL CRIMES		0	0	0						0	0		
PART I CRIMES				1									
PART II CRIMES		127	8	10	145	87	30	5	122	60	23	2	85
MANSLAUGHTER BY   NEGLIGENCE   O   O   O   O   O   O   O   O   O					- 10								
MANSLAUGHTER BY   NEGLIGENCE   O   O   O   O   O   O   O   O   O	PART II CRIMES												
NEGLIGIENCE													
OTHER ASSAULTS		0	0	0	0	0	0	0	0	0	0	0	0
FORGERY & COUNTERFEITING			_										
COUNTERFEITING   12			-										
FRAUD 61 3 14 78 117 1 8 126 431 1 50 482  EMBEZZLEMENT 5 0 2 7 3 0 0 0 3 2 0 0 0 2  STOLEN PROPERTY: BUYING, RECEIVING, POSSESSION 9 0 1 10 12 1 0 13 10 0 1 11  VANDALISM 27 3 8 38 12 3 3 18 6 2 1 9  WEAPONS: CARRYING, POSSESSION, ETC. 9 0 0 9 6 0 0 6 0 0 6 2 1 9  WEAPONS: CARRYING, POSSESSION, ETC. 9 0 0 0 0 0 0 0 0 0 0 0 0 0 0 0 0  PROSTITUTION & COMMERCIALIZED VICE 0 0 0 11 2 2 1 5 2 0 1 3  ARRCOTIC PROFENSES (EXCEPT RAPE & PROSTITUTION)  LAWS 173 10 3 186 77 2 2 2 81 43 7 1 51  GAMBLING 0 0 0 0 0 0 0 0 0 0 0 0 0 0 0 0 0 0 0		12	0	4	16	3	1	1	5	14	1	0	15
EMBEZZLEMENT   5			3	14	78	117	1	8	126	431	1	50	
STOLEN PROPERTY: BUYING, RECEIVING, POSSESSION		5					0						
BUYING, RECEIVING, POSSESSION   9 0 1 10 12 1 0 13 10 0 1 11													
POSSESSION													
VANDALISM		9	0	1	10	12	1	0	13	10	0	1	11
WEAPONS: CARRYING, POSSESSION, ETC.   9   0   0   9   6   0   0   6   0   0   0   0   0   0	VANDALISM			8	38			3				1	9
POSSESSION, ETC.   9		27		Ŭ	30	12	5		10	U	<u>~</u>	-	
PROSTITUTION & COMMERCIALIZED   VICE		9	0	0	9	6	0	0	6	0	0	0	0
COMMERCIALIZED													
VICE         0													
SEX OFFENSES (EXCEPT RAPE & PROSTITUTION)		0	0	0	0	0	0	0	0	0	0	0	0
CEXCEPT RAPE & PROSTITUTION    8	SEX OFFENSES												
NARCOTIC DRUG													
LAWS		8	3	0	11	2	2	1	5	2	0	1	3
LAWS	NARCOTIC DRUG												
GAMBLING         0<		173	10	3	186	77	2	2	81	43	7	1	51
FAMILY	GAMBLING	0	0	0	0	0			0	0	0	0	0
FAMILY	OFFENSES AGAINST												
INFLUENCE		40	0	34	74	16	0	0	16	51	0	1	52
INFLUENCE	DRIVING UNDER THE												
LIQUOR LAWS         4         0         0         4         14         0         0         14         24         10         0         34           DRUNKENNESS         160         4         4         168         72         0         0         72         53         0         2         55           DISORDERLY CONDUCT         35         1         8         44         28         1         4         33         17         2         2         2         2           ALL OTHER OFFENSES (EXCEPT TRAFFIC)         86         2         11         99         91         4         7         102         68         9         4         81           CURFEW & LOITERING LAW VIOLATIONS         0		189	7	0	196	140	3	0	143	226	6	2	234
DRUNKENNESS         160         4         4         168         72         0         0         72         53         0         2         55           DISORDERLY CONDUCT         35         1         8         44         28         1         4         33         17         2         2         21           ALL OTHER OFFENSES (EXCEPT TRAFFIC)         86         2         11         99         91         4         7         102         68         9         4         81           CURFEW & LOITERING LAW VIOLATIONS         0	LIQUOR LAWS	4	0	0	4	14	0	0	14	24	10	0	34
DISORDERLY CONDUCT         35         1         8         44         28         1         4         33         17         2         2         21           ALL OTHER OFFENSES (EXCEPT TRAFFIC)         86         2         11         99         91         4         7         102         68         9         4         81           CURFEW & LOITERING LAW VIOLATIONS         0	`	160	4	4	168	72	0	0	72	53	0	2	
ALL OTHER OFFENSES (EXCEPT TRAFFIC) 86 2 11 99 91 4 7 102 68 9 4 81 CURFEW & LOITERING LAW VIOLATIONS 0 0 0 0 0 0 0 0 0 0 0 0 0 0 0 0 0 0 0								İ					
ALL OTHER OFFENSES (EXCEPT TRAFFIC) 86 2 11 99 91 4 7 102 68 9 4 81 CURFEW & LOITERING LAW VIOLATIONS 0 0 0 0 0 0 0 0 0 0 0 0 0 0 0 0 0 0 0	CONDUCT	35	1	8	44	28	1	4	33	17	2	2	21
CURFEW & LOITERING LAW VIOLATIONS         0													
CURFEW & LOITERING LAW VIOLATIONS         0	(EXCEPT TRAFFIC)	86	2	11	99	91	4	7	102	68	9	4	81
RUNAWAYS         0         1         0         1         0         4         0         4         0         9         0         9           TOTAL FOR PART II CRIMES         900         39         99         1,038         730         31         29         790         1,060         55         65         1,180													
TOTAL FOR PART II CRIMES         900         39         99         1,038         730         31         29         790         1,060         55         65         1,180	LAW VIOLATIONS	0	0	0	0	0		0	0	0		0	0
TOTAL FOR PART II CRIMES         900         39         99         1,038         730         31         29         790         1,060         55         65         1,180	RUNAWAYS	0	1	0	1	0	4	0	4	0	9	0	9
PART II CRIMES         900         39         99         1,038         730         31         29         790         1,060         55         65         1,180	TOTAL FOR												
TOTAL CRIMES         1,027         47         109         1,183         817         61         34         912         1,120         78         67         1,265		900	39	99	1,038	730	31	29	790	1,060	55	65	1,180
TOTAL CRIMES         1,027         47         109         1,183         817         61         34         912         1,120         78         67         1,265								•				'	
	TOTAL CRIMES	1,027	47	109	1,183	817	61	34	912	1,120	78	67	1,265

		BAL	LARD			BARI	REN		ВАТН			
PART I CRIMES	ADULT	JUV	UNK	TOTAL	ADULT	JUV	UNK	TOTAL	ADULT	JUV	UNK	TOTAL
MURDER	0	0	0	0	2	0	0	2	0	0	0	0
FORCIBLE RAPE	0	0	0	0	5	2	0	7	0	0	0	0
ROBBERY	0	0	0	0	2	1	0	3	0	0	0	0
AGGRAVATED												
ASSAULT	6	0	0	6	30	2	1	33	4	0	0	4
BURGLARY	6	0	0	6	19	3	1	23	8	0	1	9
LARCENY-THEFT	13	4	1	18	85	16	10	111	5	5	3	13
AUTO THEFT	3	4	0	7	8	4	2	14	1	3	0	4
ARSON	1	0	0	1	4	5	0	9	0	1	0	1
TOTAL FOR												
PART I CRIMES	29	8	1	38	155	33	14	202	18	9	4	31
PART II CRIMES												
MANSLAUGHTER BY												
NEGLIGENCE	0	0	0	0	0	0	0	0	0	0	0	0
OTHER ASSAULTS	36	4	2	42	291	21	36	348	50	15	3	68
FORGERY &												
COUNTERFEITING	4	1	0	5	23	1	3	27	3	0	0	3
FRAUD	53	0	6	59	405	9	476	890	23	1	1	25
EMBEZZLEMENT	0	0	0	0	9	0	6	15	0	0	0	0
STOLEN PROPERTY:												
BUYING, RECEIVING,												
POSSESSION	3	1	0	4	23	5	2	30	1	3	0	4
VANDALISM	4	5	0	9	39	3	12	54	8	1	0	9
WEAPONS: CARRYING,												
POSSESSION, ETC.	4	0	0	4	26	0	0	26	2	0	0	2
PROSTITUTION &												
COMMERCIALIZED												
VICE	0	0	0	0	0	0	0	0	0	0	0	0
SEX OFFENSES												
(EXCEPT RAPE &												
PROSTITUTION)	1	0	0	1	4	1	0	5	1	0	1	2
NARCOTIC DRUG												
LAWS	51	11	2	64	191	13	1	205	37	7	1	45
GAMBLING	0	0	0	0	0	0	0	0	0	0	0	0
OFFENSES AGAINST	,	-							-	-		
FAMILY	10	0	0	10	56	0	9	65	4	0	1	5
DRIVING UNDER THE		_							•	*		
INFLUENCE	110	4	2	116	364	8	3	375	100	2	0	102
LIQUOR LAWS	6	1	0	7	39	3	2	44	4	0	0	4
DRUNKENNESS	15	0	0	15	280	6	4	290	62	2	2	66
DISORDERLY												
CONDUCT	18	0	3	21	96	13	36	145	12	1	0	13
ALL OTHER OFFENSES								-	_			
( EXCEPT TRAFFIC)	42	1	1	44	189	17	18	224	17	3	0	20
CURFEW & LOITERING												
LAW VIOLATIONS	0	0	0	0	0	0	0	0	0	0	0	0
RUNAWAYS	0	0	0	0	0	7	0	7	0	14	0	14
TOTAL FOR												
PART II CRIMES	357	28	16	401	2,035	107	608	2,750	324	49	9	382
TOTAL CRIMES	386	36	17	439	2,190	140	622	2,952	342	58	13	413

		BI	ELL			BOO	NE			BOUR	BON	
PART I CRIMES	ADULT	JUV	UNK	TOTAL	ADULT	JUV	UNK	TOTAL	ADULT	JUV	UNK	TOTAL
MURDER	5	1	0	6	5	0	0	5	0	0	0	0
FORCIBLE RAPE	3	2	0	5	15	0	0	15	1	0	0	1
ROBBERY	6	0	0	6	21	0	0	21	3	1	0	4
AGGRAVATED												
ASSAULT	44	5	0	49	58	10	1	69	13	2	0	15
BURGLARY	38	5	1	44	38	19	1	58	14	0	0	14
LARCENY-THEFT	200	26	4	230	683	157	9	849	50	11	0	61
AUTO THEFT	12	1	1	14	22	5	0	27	4	5	0	9
ARSON	1	1	0	2	0	0	0	0	1	2	0	3
TOTAL FOR												
PART I CRIMES	309	41	6	356	842	191	11	1,044	86	21	0	107
PART II CRIMES				,				ı	,		T	
MANSLAUGHTER BY												
NEGLIGENCE	0	0	0	0	0	0	0	0	1	0	0	
OTHER ASSAULTS	294	8	24	326	373	53	11	437	190	45	3	238
FORGERY &												
COUNTERFEITING	35	1	0	36	111	2	1	114	30	0	0	30
FRAUD	120	1	50	171	1,136	4	463	1,603	171	1	27	199
EMBEZZLEMENT	9	0	0	9	16	0	2	18	1	0	0	1
STOLEN PROPERTY:												
BUYING, RECEIVING,					0.4			4.04		_		
POSSESSION	45	0	0	45	84	17	0	101	15	1	0	
VANDALISM	39	11	4	54	38	20	3	61	14	10	0	24
WEAPONS: CARRYING,				10	<b>61</b>		0		1.0			20
POSSESSION, ETC.	11	1	0	12	61	1	0	62	19	1	0	20
PROSTITUTION &												
COMMERCIALIZED	0	0	0	0	_	0	0			0		0
VICE	0	0	0	0	6	0	0	6	0	0	0	0
SEX OFFENSES												
(EXCEPT RAPE & PROSTITUTION)	12	4	0	16	30	4	0	34	9	2	0	11
	12	4	U	10	30	4	U	34	9		U	11
NARCOTIC DRUG	0.0	10	0	0.0	600	2.4	_	620	1.00	2		1.65
LAWS	88	10	0	98	609	24	5	638	163	2	0	
GAMBLING CAPAGE	0	0	0	0	2	0	0	2	2	0	0	2
OFFENSES AGAINST FAMILY	36	0	1	37	399	0	8	407	24	0	0	24
	30	U	1	31	399	U	0	407	24	0	0	24
DRIVING UNDER THE INFLUENCE	448	6	1	455	885	9	1	895	215	0	1	216
LIQUOR LAWS	5	1	0	6	80	8	1	893	8	5	0	13
DRUNKENNESS	375	1	4	380	382	4	9	395	68	4	2	
DISORDERLY	3/3	1	4	360	362	4	9	393	08	4		/4
CONDUCT	114	11	68	193	161	17	12	190	77	12	1	90
ALL OTHER OFFENSES	114	11	08	173	101	17	12	190	11	1.2	1	90
(EXCEPT TRAFFIC)	129	14	31	174	322	15	8	345	91	8	5	104
CURFEW & LOITERING	127	17	31	1/4	322	1.5	0	543	/1			104
LAW VIOLATIONS	0	0	0	0	1	0	0	1	0	0	0	0
RUNAWAYS	0	2	0	2	0	10	0	10	0	4	0	
TOTAL FOR	0		0	2	0	10	0	10	0		U	7
PART II CRIMES	1,760	71	183	2,014	4,696	188	524	5,408	1,098	95	39	1,232
	J					· ·						
TOTAL CRIMES	2,069	112	189	2,370	5,538	379	535	6,452	1,184	116	39	1,339

		BC	OYD				BRACKEN					
PART I CRIMES	ADULT	JUV	UNK	TOTAL	ADULT	JUV	UNK	TOTAL	ADULT	JUV	UNK	TOTAL
MURDER	1	0	0	1	0	0	0	0	0	0	0	0
FORCIBLE RAPE	7	0	0	7	2	0	0	2	0	0	0	0
ROBBERY	21	0	0	21	6	1	1	8	0	0	0	0
AGGRAVATED												
ASSAULT	76	6	0	82	31	4	1	36	15	0	0	15
BURGLARY	47	8	0	55	36	8	2	46	3	3	0	6
LARCENY-THEFT	141	24	0	165	100	17	0	117	3	1	1	5
AUTO THEFT	7	4	0	11	14	1	0	15	4	0	0	4
ARSON	2	0	0	2	1	0	0	1	0	0	0	0
TOTAL FOR												
PART I CRIMES	302	42	0	344	190	31	4	225	25	4	1	30
				-							ı	
PART II CRIMES												
MANSLAUGHTER BY												
NEGLIGENCE	0	0	0	0	0	0	0	0	1	1	0	2
OTHER ASSAULTS	266	32	4	302	225	15	4	244	37	5	4	46
FORGERY &												
COUNTERFEITING	28	1	0	29	22	1	1	24	2	0	0	2
FRAUD	80	2	39	121	326	0	29	355	36	0	3	39
EMBEZZLEMENT	3	0	0	3	10	1	1	12	0	0	0	0
STOLEN PROPERTY:												
BUYING, RECEIVING,												
POSSESSION	34	7	1	42	11	1	1	13	1	0	0	1
VANDALISM	24	4	1	29	29	6	0	35	6	1	0	7
WEAPONS: CARRYING,												
POSSESSION, ETC.	26	3	0	29	5	0	0	5	0	0	0	0
PROSTITUTION &												
COMMERCIALIZED												
VICE	0	0	0	0	0	0	0	0	0	0	0	0
SEX OFFENSES												
(EXCEPT RAPE &												
PROSTITUTION)	14	1	0	15	11	1	0	12	3	2	0	5
NARCOTIC DRUG												
LAWS	182	12	3	197	79	3	1	83	16	1	0	17
GAMBLING	1	0	0	1	0	0	0	0	0	0	0	0
OFFENSES AGAINST												
FAMILY	33	1	2	36	76	0	5	81	8	0	0	8
DRIVING UNDER THE												
INFLUENCE	511	4	1	516	183	11	0	194	66	0	0	66
LIQUOR LAWS	27	1	0	28	4	0	0	4	9	0	0	9
DRUNKENNESS	444	4	4	452	74	3	0	77	9	0	0	9
DISORDERLY												
CONDUCT	127	4	0	131	93	8	3	104	19	1	1	21
ALL OTHER OFFENSES												
(EXCEPT TRAFFIC)	156	13	4	173	118	15	6	139	19	2	0	21
CURFEW & LOITERING												
LAW VIOLATIONS	0	0	0	0	0	0	0	0	0	0	0	0
RUNAWAYS	0	7	0	7	0	3	0	3	0	0	0	0
TOTAL FOR												
PART II CRIMES	1,956	96	59	2,111	1,266	68	51	1,385	232	13	8	253
	<u> 1</u>		1			_ 1					_ 1	
TOTAL CRIMES	2,258	138	59	2,455	1,456	99	55	1,610	257	17	9	283

		BREA	THITT			BRECKIN	NRIDG	E	BULLITT				
PART I CRIMES	ADULT	JUV	UNK	TOTAL	ADULT	JUV	UNK	TOTAL	ADULT	JUV	UNK	TOTAL	
MURDER	3	0	0	3	0	0	0111	0	1	0	0	1	
FORCIBLE RAPE	4	0	1	5	2	0	0	2	0	0	0	0	
ROBBERY	1	0	0	1	6	0	0	6	7	2	0	9	
AGGRAVATED	1	U	U	1	U	U	U	0	/		U	9	
ASSAULT	16	2	1	19	9	0	1	10	85	5	2	02	
	16	2	1	-	_	0	1	10		5	2	92	
BURGLARY	7	1	0	8	27	5	0	32	34	14	5	53	
LARCENY-THEFT	59	4	3	66	17	0	0	17	56	9	0	65	
AUTO THEFT	3	2	0	5	2	1	0	3	9	2	0	11	
ARSON	3	1	0	4	6	0	0	6	0	1	0	1	
TOTAL FOR													
PART I CRIMES	96	10	5	111	69	6	1	76	192	33	7	232	
PART II CRIMES											1		
MANSLAUGHTER BY													
NEGLIGENCE	0	0	0	0	0	0	2	2	1	1	0	2	
OTHER ASSAULTS	149	21	6	176	103	1	1	105	265	35	7	307	
FORGERY &													
COUNTERFEITING	5	0	0	5	7	0	0	7	14	0	1	15	
FRAUD	40	0	16	56	230	0	12	242	335	3	108	446	
CURFEW & LOITERING													
LAW VIOLATIONS	2	0	0	2	8	0	1	9	20	0	3	23	
STOLEN PROPERTY:													
BUYING, RECEIVING,													
POSSESSION	9	2	0	11	6	0	0	6	28	15	3	46	
	1.5				_	_			_				
VANDALISM	15	0	2	17	12	3	2	17	32	19	2	53	
WEAPONS: CARRYING,	-	0		0	_		0	_				10	
POSSESSION, ETC.	7	0	1	8	7	0	0	7	11	1	0	12	
PROSTITUTION &													
COMMERCIALIZED													
VICE	0	0	0	0	0	0	0	0	0	0	0	0	
SEX OFFENSES													
(EXCEPT RAPE &													
PROSTITUTION)	5	3	1	9	4	2	1	7	20	3	2	25	
NARCOTIC DRUG													
LAWS	68	14	1	83	55	0	0	55	164	38	1	203	
GAMBLING	0	0	0	0	0	0	0	0	6	0	0	6	
OFFENSES AGAINST													
FAMILY	15	4	0	19	59	0	4	63	121	3	6	130	
DRIVING UNDER THE			1										
INFLUENCE	178	3	0	181	133	3	0	136	601	11	1	613	
LIQUOR LAWS	6	0	0	6	15	0	0	15	19	4	0	23	
DRUNKENNESS	78	2	3	83	80	0	2	82	317	9	1	327	
DISORDERLY													
CONDUCT	54	3	0	57	45	3	2	50	157	12	8	177	
ALL OTHER OFFENSES	- 1	-	-										
(EXCEPT TRAFFIC)	39	8	3	50	48	3	4	55	134	17	5	156	
CURFEW & LOITERING					.0		•		101	- 1	٦	100	
LAW VIOLATIONS	0	0	0	0	0	0	0	0	1	0	0	1	
RUNAWAYS	0	1	0	1	0	3	0	3	0	1	0	1	
TOTAL FOR	U	1	0	1	U	J	U	3	U	1	U	1	
PART II CRIMES	670	61	33	764	812	18	31	861	2,246	172	148	2,566	
I ANT II CNIMES	070	01	33	704	012	18	31	001	∠,∠40	1/2	140	2,300	
TOTAL CDIMES	766	71	20	975	881	24	20	027	2 420	205	155	2.700	
TOTAL CRIMES	766	71	38	875	881	24	32	937	2,438	205	155	2,798	

		RIIT	LER			CALDV	WELL		CALLOWAY				
PART I CRIMES	ADULT	JUV	UNK	TOTAL	ADULT	JUV	UNK	TOTAL	ADULT	JUV	UNK	TOTAL	
MURDER	0	0	1	1	0	0	0	0	1	0	0	1	
FORCIBLE RAPE	4	2	0	6	1	0	0	1	7	0	1	8	
ROBBERY	0	0	0	0	1	0	0	1	4	2	0	6	
AGGRAVATED		Ü			1			1			Ŭ	0	
ASSAULT	8	3	0	11	5	0	1	6	41	3	2	46	
BURGLARY	15	1	1	17	17	6	0	23	30	19	2	51	
LARCENY-THEFT	10	0	0	10	32	2	0	34	94	10	3	107	
AUTO THEFT	7	2	0	9	5	1	0	6	9	3	1	13	
ARSON	1	0	0	1	0	1	0	1	1	1	0	2	
TOTAL FOR		-			-						-	_	
PART I CRIMES	45	8	2	55	61	10	1	72	187	38	9	234	
			li li						1		ı.		
PART II CRIMES													
MANSLAUGHTER BY													
NEGLIGENCE	0	0	0	0	0	0	0	0	0	0	0	0	
OTHER ASSAULTS	45	4	2	51	60	10	2	72	162	20	7	189	
FORGERY &			7				Ţ		T		7		
COUNTERFEITING	3	0	0	3	15	0	0	15	34	1	2	37	
FRAUD	92	0	16	108	156	0	15	171	112	2	166	280	
EMBEZZLEMENT	2	0	1	3	5	0	2	7	16	0	3	19	
STOLEN PROPERTY:													
BUYING, RECEIVING,													
POSSESSION	8	3	2	13	4	0	0	4	37	0	2	39	
VANDALISM	13	2	1	16	3	10	0	13	27	8	0	35	
WEAPONS: CARRYING,	_											1.0	
POSSESSION, ETC.	7	1	0	8	13	0	0	13	9	1	0	10	
PROSTITUTION &													
COMMERCIALIZED	0	0		0	0	0	0	0	1	0		1	
VICE	0	0	0	0	0	0	0	0	1	0	0	1	
SEX OFFENSES													
(EXCEPT RAPE & PROSTITUTION)	1	0	0	1	6	3	0	9	10	5	1	16	
· ·	1	U	U	1	0	3	U	9	10	3	1	16	
NARCOTIC DRUG	440				•			•	4.00				
LAWS	113	2	1	116	29	0	0	29	138	11	13	162	
GAMBLING	0	0	0	0	0	0	0	0	0	0	0	0	
OFFENSES AGAINST	1.0			17	2	0	2	_	20	0	ا	10	
FAMILY	16	1	0	17	3	0	2	5	39	0	3	42	
DRIVING UNDER THE	171	2	ار	175	90	2	1	94	206	13	4	222	
INFLUENCE LIQUOR LAWS	171	2	2	175 10	1	3	0	94	306 11	2	0	323 13	
	68	1	0	69	49	0	0	49	70	3	4	77	
DRUNKENNESS DISORDERLY	08	1	U	09	49	U	U	49	/0	3	4	11	
CONDUCT	14	1	2	17	13	2	0	15	52	2	2	56	
ALL OTHER OFFENSES	14	1	۷	1 /	13	Δ	U	13	34		4	30	
(EXCEPT TRAFFIC)	52	1	5	58	33	5	1	39	91	5	5	101	
CURFEW & LOITERING		1	J	50	55	3	1	3)	/1	J	3	101	
LAW VIOLATIONS	0	0	0	0	0	0	0	0	0	0	0	0	
RUNAWAYS	0	1	1	2	0	0	0	0	0	3	0	3	
TOTAL FOR	0	1	1	2	0	J		0	0	3	0	3	
PART II CRIMES	613	20	34	667	480	33	23	536	1,115	76	212	1,403	
	013	20	51	007	100	55	23	330	2,113	, 0	-12	2,103	
TOTAL CRIMES	658	28	36	722	541	43	24	608	1,302	114	221	1,637	
t			-										

		CAMP	BELL			CARL	ISLE			CARR	OLL	
PART I CRIMES	ADULT	JUV	UNK	TOTAL	ADULT	JUV	UNK	TOTAL	ADULT	JUV	UNK	TOTAL
MURDER	4	3	0	7	0	0	0	0	0	0	0	0
FORCIBLE RAPE	7	1	0	8	0	0	0	0	1	2	0	3
ROBBERY	34	8	1	43	0	0	0	0	0	0	0	0
AGGRAVATED												
ASSAULT	69	10	2	81	7	1	0	8	19	1	0	20
BURGLARY	55	24	3	82	5	4	0	9	9	10	0	19
LARCENY-THEFT	270	70	6	346	4	0	0	4	18	6	4	28
AUTO THEFT	20	8	7	35	0	0	0	0	4	2	0	6
ARSON	6	4	0	10	1	0	0	1	1	1	0	2
TOTAL FOR												
PART I CRIMES	465	128	19	612	17	5	0	22	52	22	4	78
				-								
PART II CRIMES												
MANSLAUGHTER BY												
NEGLIGENCE	0	0	0	0	0	0	0	0	0	0	0	0
OTHER ASSAULTS	482	66	34	582	6	0	0	6	91	14	20	125
FORGERY &												
COUNTERFEITING	53	0	1	54	1	0	0	1	12	1	0	13
FRAUD	218	3	264	485	11	0	6	17	29	0	109	138
EMBEZZLEMENT	10	0	4	14	1	0	0	1	1	0	11	12
STOLEN PROPERTY:												
BUYING, RECEIVING,												
POSSESSION	94	13	3	110	4	0	0	4	5	0	0	5
VANDALISM	49	17	20	86	7	2	1	10	13	5	2	20
WEAPONS: CARRYING,												
POSSESSION, ETC.	66	9	0	75	1	0	0	1	6	1	0	7
PROSTITUTION &												
COMMERCIALIZED												
VICE	16	0	0	16	0	0	0	0	0	0	0	0
SEX OFFENSES												
(EXCEPT RAPE &												
PROSTITUTION)	39	6	2	47	2	0	0	2	6	1	3	10
NARCOTIC DRUG												
LAWS	876	28	8	912	24	8	2	34	74	7	1	82
GAMBLING	0	0	0	0	0	0	0	0	0	0	0	0
OFFENSES AGAINST												
FAMILY	197	5	6	208	13	0	0	13	39	0	12	51
DRIVING UNDER THE												
INFLUENCE	1,277	9	2	1,288	51	4	0	55	202	2	5	209
LIQUOR LAWS	206	31	1	238	3	0	0	3	29	12	1	42
DRUNKENNESS	564	8	8	580	7	0	0	7	86	0	3	89
DISORDERLY												
CONDUCT	352	49	24	425	10	1	0	11	27	6	8	41
ALL OTHER OFFENSES												
( EXCEPT TRAFFIC)	325	27	14	366	19	2	0	21	65	7	28	100
CURFEW & LOITERING												
LAW VIOLATIONS	0	0	0	0	0	0	0	0	0	0	0	0
RUNAWAYS	0	41	0	41	0	0	0	0	0	3	0	3
TOTAL FOR												
PART II CRIMES	4,824	312	391	5,527	160	17	9	186	685	59	203	947
TOTAL CRIMES	5,289	440	410	6,139	177	22	9	208	737	81	207	1,025

	CARTER						CHRISTIAN					
PART I CRIMES	ADULT	JUV	UNK	TOTAL	ADULT	JUV	UNK	TOTAL	ADULT	JUV	UNK	TOTAL
MURDER	3	0	0	3	3	0	0	3	9	2	0	11
FORCIBLE RAPE	1	1	0	2	0	2	0	2	10	2	0	12
ROBBERY	3	0	0	3	1	0	0	1	61	14	0	75
AGGRAVATED												
ASSAULT	25	0	0	25	14	1	2	17	128	21	1	150
BURGLARY	26	7	0	33	11	9	6	26	82	18	0	100
LARCENY-THEFT	32	1	1	34	23	6	2	31	261	50	1	312
AUTO THEFT	8	2	1	11	11	2	1	14	14	10	1	25
ARSON	0	0	0	0	1	0	0	1	3	1	0	4
TOTAL FOR												
PART I CRIMES	98	11	2	111	64	20	11	95	568	118	3	689
PART II CRIMES												
MANSLAUGHTER BY												
NEGLIGENCE	0	0	0	0	0	0	0	0	0	0	0	0
OTHER ASSAULTS	214	10	10	234	101	6	5	112	678	65	9	752
FORGERY &												
COUNTERFEITING	12	0	0	12	6	0	2	8	88	0	1	89
FRAUD	100	0	41	141	64	0	56	120	622	3	11	636
EMBEZZLEMENT	10	0	1	11	4	0	1	5	16	0	0	16
STOLEN PROPERTY:												
BUYING, RECEIVING,												
POSSESSION	8	2	2	12	4	2	0	6	69	6	1	76
VANDALISM	39	2	3	44	8	1	0	9	58	9	0	67
WEAPONS: CARRYING,												
POSSESSION, ETC.	11	0	0	11	8	1	0	9	75	2	2	79
PROSTITUTION &												
COMMERCIALIZED												
VICE	1	0	0	1	0	0	0	0	2	0	0	2
SEX OFFENSES												
(EXCEPT RAPE &												
PROSTITUTION)	14	5	1	20	2	0	0	2	23	7	0	30
NARCOTIC DRUG												
LAWS	173	3	0	176	49	4	0	53	458	25	1	484
GAMBLING	0	0	0	0	0	0	0	0	4	0	0	4
OFFENSES AGAINST												
FAMILY	68	0	7	75	11	0	7	18	105	0	0	105
DRIVING UNDER THE		-										
INFLUENCE	276	10	0	286	231	10	0	241	1,220	15	1	1,236
LIQUOR LAWS	7	2	0	9	4	0	0	4	52	4	0	56
DRUNKENNESS	214	2	2	218	95	2	2	99	576	5	2	583
DISORDERLY												
CONDUCT	60	4	4	68	32	4	14	50	174	19	0	193
ALL OTHER OFFENSES												
( EXCEPT TRAFFIC)	92	1	5	98	52	2	27	81	341	29	0	370
CURFEW & LOITERING												
LAW VIOLATIONS	0	0	0	0	0	0	0	0	0	0	0	0
RUNAWAYS	0	1	0	1	0	0	0	0	0	4	0	4
TOTAL FOR												
PART II CRIMES	1,299	42	76	1,417	671	32	114	817	4,561	193	28	4,782
			1									
TOTAL CRIMES	1,397	53	78	1,528	735	52	125	912	5,129	311	31	5,471

		CL	ARK			CLA	λY			CLIN	TON	
PART I CRIMES	ADULT	JUV	UNK	TOTAL	ADULT	JUV	UNK	TOTAL	ADULT	JUV	UNK	TOTAL
MURDER	2	0	0	2	5	0	0	5	1	0	0	1
FORCIBLE RAPE	2	0	0	2	7	1	0	8	2	0	0	2
ROBBERY	7	1	1	9	6	0	0	6	0	0	0	0
AGGRAVATED												
ASSAULT	33	5	1	39	69	2	0	71	9	0	1	10
BURGLARY	33	8	0	41	54	14	1	69	18	7	4	29
LARCENY-THEFT	80	14	1	95	116	2	8	126	15	1	1	17
AUTO THEFT	5	2	0	7	15	1	3	19	1	0	0	1
ARSON	3	0	0	3	2	1	0	3	1	2	0	3
TOTAL FOR												
PART I CRIMES	165	30	3	198	274	21	12	307	47	10	6	63
PART II CRIMES											1	
MANSLAUGHTER BY												
NEGLIGENCE	0	0	0	0	0	0	0	0	1	0	0	1
OTHER ASSAULTS	216	29	7	252	258	23	7	288	94	5	4	103
FORGERY &	2.1			22	22	0	0	22		0	0	
COUNTERFEITING	21	0	1	22	22	0	0	22	11	0	0	11
FRAUD	327	1	102	430	34	0	21	55	115	0	4	119
EMBEZZLEMENT	8	0	0	8	8	0	1	9	4	0	0	4
STOLEN PROPERTY:												
BUYING, RECEIVING,	20	2	2	22	21	0	0	21	_	0	0	_
POSSESSION VANDALISM	28 31	3	2	32 37	31 46	<u>0</u>	2	31 52	5 21	0	0 2	5 25
WEAPONS: CARRYING,	31	3	3	37	40	4		32	21		2	25
POSSESSION, ETC.	16	0	1	17	18	0	0	18	7	1	1	9
PROSTITUTION &	10	0	1	17	10	0	U	10	,	1	1	,
COMMERCIALIZED												
VICE	0	0	0	0	0	0	0	0	0	0	0	0
SEX OFFENSES	0	U	Ü	U	0	- U	0	0	0	0	Ü	0
(EXCEPT RAPE &												
PROSTITUTION)	17	4	1	22	6	1	1	8	6	0	0	6
NARCOTIC DRUG												
LAWS	136	7	3	146	180	4	1	185	80	5	3	88
GAMBLING	1	0	0	1	0	0	0	0	0	0	0	0
OFFENSES AGAINST												
FAMILY	46	1	7	54	99	0	18	117	5	0	1	6
DRIVING UNDER THE												
INFLUENCE	396	7	3	406	428	5	2	435	166	5	1	172
LIQUOR LAWS	12	1	0	13	1	0	0	1	7	3	0	10
DRUNKENNESS	431	4	5	440	557	12	4	573	194	3	7	204
DISORDERLY												
CONDUCT	117	5	2	124	38	10	20	68	73	4	1	78
ALL OTHER OFFENSES												
(EXCEPT TRAFFIC)	347	37	42	426	146	5	12	163	53	5	4	62
CURFEW & LOITERING	_					_	_					6
LAW VIOLATIONS	0	0	0	0	0	0	0	0	0	0	0	0
RUNAWAYS	0	13	0	13	0	1	0	1	0	1	0	1
TOTAL FOR	0.150	114	170	2 442	1.070	<b>~</b> =	0.0	2.026	0.40	2.4	20	004
PART II CRIMES	2,150	114	179	2,443	1,872	65	89	2,026	842	34	28	904
TOTAL CRIMES	2,315	144	182	2,641	2,146	86	101	2,333	889	44	34	967
TOTAL CRIMES	۷,313	144	102	∠,041	4,140	80	101	2,333	009	44	J4	907

	(	CRITT	ENDEN			CUMBEI	RLAND			DAVI	IESS	
PART I CRIMES	ADULT	JUV	UNK	TOTAL	ADULT	JUV	UNK	TOTAL	ADULT	JUV	UNK	TOTAL
MURDER	0	0	0	0	0	0	0	0	7	2	1	10
FORCIBLE RAPE	3	0	0	3	2	0	0	2	8	0	0	8
ROBBERY	1	0	0	1	2	0	1	3	25	6	0	31
AGGRAVATED												
ASSAULT	13	1	0	14	26	0	0	26	100	3	1	104
BURGLARY	7	0	0	7	4	1	1	6	75	15	1	91
LARCENY-THEFT	22	1	0	23	8	2	0	10	325	50	2	377
AUTO THEFT	0	1	0	1	5	1	0	6	33	6	1	40
ARSON	1	0	0	1	0	0	0	0	0	3	0	3
TOTAL FOR												
PART I CRIMES	47	3	0	50	47	4	2	53	573	85	6	664
PART II CRIMES		ı	1									
MANSLAUGHTER BY		_										
NEGLIGENCE	0	0	0	0	0	0	0	0	0	0	0	0
OTHER ASSAULTS	64	2	2	68	55	0	0	55	503	49	7	559
FORGERY &	_			_	_	_	_				_	
COUNTERFEITING	7	0	0	7	2	0	0	2	63	0	0	63
FRAUD	177	0	15	192	23	0	2	25	827	3	17	847
EMBEZZLEMENT	3	0	0	3	1	0	0	1	64	0	2	66
STOLEN PROPERTY:												
BUYING, RECEIVING,	_											=0
POSSESSION	2	0	0	2	3	0	0	3	70	8	0	78
VANDALISM	9	2	0	11	4	1	2	7	58	13	3	74
WEAPONS: CARRYING,	0		0	0	2	0	0		<b>5</b> 0			
POSSESSION, ETC.	9	0	0	9	3	0	0	3	50	1	0	51
PROSTITUTION &												
COMMERCIALIZED	0	_	0	0	0	0	0	0	0	0	0	0
VICE	0	0	0	0	0	0	0	0	0	0	0	0
SEX OFFENSES												
(EXCEPT RAPE & PROSTITUTION)	1	0	1	2	1	0	0	1	35	4	1	40
· ·	1	U	1		1	U	U	1	33	4	1	40
NARCOTIC DRUG	4.0			4.0								4.50
LAWS	19	0	0	19	11	1	0	12	446	12	1	459
GAMBLING	0	0	0	0	0	0	0	0	3	0	0	3
OFFENSES AGAINST	•	_			^			10	110			110
FAMILY	9	0	0	9	9	0	1	10	112	0	1	113
DRIVING UNDER THE	C 4	,		<b>65</b>	100	_		100	70.5	10	ا ا	011
INFLUENCE	64	1	0	65	108	0	1	109	795	13	3	811
LIQUOR LAWS	7	0	0	7	5	3	0	8	130	2	1	133
DRUNKENNESS	46	1	0	47	89	2	1	92	525	8	2	535
DISORDERLY	21	0	2	2.4	22	, l		26	200	10	ا ا	200
CONDUCT	21	0	3	24	32	4	0	36	288	10	2	300
ALL OTHER OFFENSES	36	-	<i>-</i>	47	22	1	_	20	404	24	3	421
(EXCEPT TRAFFIC)	30	6	5	4/	33	1	5	39	404	24	3	431
CURFEW & LOITERING LAW VIOLATIONS	Λ	0	0	0	0	0	0	0	0	0	0	0
RUNAWAYS	0	0	0	1	0	0	0	0	0	23	0	23
TOTAL FOR	U	1	U	1	U	U	U	0	U	23	U	23
PART II CRIMES	474	13	26	513	379	12	12	403	4,373	170	43	4,586
TART II CRIMES	4/4	13	20	313	319	12	12	403	4,373	170	43	4,300
TOTAL CRIMES	521	16	26	563	426	16	14	456	4,946	255	49	5,250
- January Catalina Di	321		20	203	120	10		150	.,, 10	_55	17	0,200

		EDM	ONSON			ELLI	OTT			EST	ILL	
PART I CRIMES	ADULT	JUV	UNK	TOTAL	ADULT	JUV	UNK	TOTAL	ADULT	JUV	UNK	TOTAL
MURDER	0	0	0	0	1	0	0	1	2	0	0	2
FORCIBLE RAPE	0	1	0	1	0	0	0	0	2	0	0	2
ROBBERY	0	0	0	0	0	0	0	0	2	0	0	2
AGGRAVATED												
ASSAULT	8	1	0	9	6	1	1	8	27	1	0	28
BURGLARY	7	0	4	11	1	0	0	1	18	0	0	18
LARCENY-THEFT	4	0	3	7	4	1	0	5	22	9	0	31
AUTO THEFT	3	0	0	3	3	0	0	3	4	2	0	6
ARSON	1	0	0	1	0	0	0	0	2	0	0	2
TOTAL FOR												
PART I CRIMES	23	2	7	32	15	2	1	18	79	12	0	91
	•	•				•	•		•			
PART II CRIMES		,										
MANSLAUGHTER BY												
NEGLIGENCE	0	1	0	1	0	0	0	0	0	0	0	0
OTHER ASSAULTS	76	3	10	89	48	5	4	57	102	7	9	118
FORGERY &												
COUNTERFEITING	0	0	2	2	2	0	0	2	8	0	0	8
FRAUD	32	0	15	47	13	0	3	16	110	0	25	135
EMBEZZLEMENT	1	0	0	1	1	0	0	1	6	0	0	6
STOLEN PROPERTY:												
BUYING, RECEIVING,					2	0	0	2		2	0	
POSSESSION	10	0	0	1	7	0	0	7	9	2	0	11
VANDALISM WEAPONG GARRYING	10	1	1	12	/	0	0	/	21	- 2	1	24
WEAPONS: CARRYING, POSSESSION, ETC.	8	1	0	9	1	0	0	1	2	0	0	2
PROSTITUTION &	0	1	U	9	1	U	U	1	2	U	U	Δ
COMMERCIALIZED												
VICE	0	0	0	0	0	0	0	0	0	0	0	0
SEX OFFENSES	0	U	U	0	0	0	U	0	U	0	0	0
(EXCEPT RAPE &												
PROSTITUTION)	2	0	0	2	1	0	0	1	5	3	0	8
NARCOTIC DRUG			_	_	_	,			-		-	
LAWS	30	1	0	31	32	2	0	34	48	4	0	52
GAMBLING	0	0	0	0	0	0	0	0	0	0	0	0
OFFENSES AGAINST	0	0	U	0	0	0	0	0	0	0	Ü	0
FAMILY	17	0	5	22	10	0	0	10	12	0	1	13
DRIVING UNDER THE							-					
INFLUENCE	69	0	0	69	61	0	0	61	169	10	1	180
LIQUOR LAWS	0	0	0	0	11	0	0	11	6	0	0	6
DRUNKENNESS	49	1	0	50	65	2	0	67	217	10	3	230
DISORDERLY												
CONDUCT	24	3	7	34	16	0	0	16	68	11	0	79
ALL OTHER OFFENSES												
( EXCEPT TRAFFIC)	30	1	4	35	37	0	2	39	72	1	1	74
CURFEW & LOITERING												
LAW VIOLATIONS	0	0	0	0	0	0	0	0	0	0	0	0
RUNAWAYS	0	2	0	2	0	0	0	0	0	6	0	6
TOTAL FOR												
PART II CRIMES	349	14	44	407	308	9	9	326	855	56	41	952
TOTAL ODDATES	272	1.0	F 1	420	202	1.1	10	244	024	<b>CO</b>	41	1.042
TOTAL CRIMES	372	16	51	439	323	11	10	344	934	68	41	1,043

		FAY	ETTE			FLEM	IING			FLO	YD	
PART I CRIMES	ADULT	JUV	UNK	TOTAL	ADULT	JUV	UNK	TOTAL	ADULT	JUV	UNK	TOTAL
MURDER	30	2	0	32	0	0	0	0	3	0	0	3
FORCIBLE RAPE	50	3	0	53	2	0	0	2	9	0	0	9
ROBBERY	111	22	1	134	0	0	0	0	6	0	0	6
AGGRAVATED												
ASSAULT	363	41	3	407	0	1	0	1	56	1	1	58
BURGLARY	261	69	6	336	7	2	0	9	33	7	1	41
LARCENY-THEFT	1,232	205	15	1,452	11	0	0	11	129	7	12	148
AUTO THEFT	69	28	0	97	3	0	0	3	11	3	3	17
ARSON	10	9	0	19	2	0	0	2	1	0	0	1
TOTAL FOR												
PART I CRIMES	2,126	379	25	2,530	25	3	0	28	248	18	17	283
PART II CRIMES												
MANSLAUGHTER BY												
NEGLIGENCE	0	0	1	1	0		0		0	0	0	0
OTHER ASSAULTS	1,743	176	31	1,950	66	2	2	70	349	30	38	417
FORGERY &												
COUNTERFEITING	311	10	3	324	7		0		12	0	2	14
FRAUD	1,804	14	62	1,880	92		8		55	0	27	82
EMBEZZLEMENT	71	0	2	73	0	0	0	0	2	0	0	2
STOLEN PROPERTY:												
BUYING, RECEIVING,	210	20		2.42	10			10	_	2	0	0
POSSESSION	210	30	2	242	10		0		7	2	0	9
VANDALISM	199	40	8	247	4	1	0	5	40	3	3	46
WEAPONS: CARRYING,	212	9	1	222	2	0	0	2	11	1	0	10
POSSESSION, ETC.	212	9	1	222	2	0	0	2	11	1	0	12
PROSTITUTION &												
COMMERCIALIZED VICE	159	0	0	159	0	0	0	0	0	0	0	0
SEX OFFENSES	139	0	0	139	U	0	0	U	U	0	0	U
(EXCEPT RAPE &												
PROSTITUTION)	166	25	1	192	7	0	0	7	18	4	0	22
NARCOTIC DRUG	100		1	1,72	,		-	,	10	•		
LAWS	1,558	67	10	1,635	27	1	0	28	90	3	2	95
GAMBLING	3	0	0	3	0		1	1	2	0	1	3
OFFENSES AGAINST	_											
FAMILY	468	1	4	473	13	0	0	13	39	1	2	42
DRIVING UNDER THE												
INFLUENCE	2,548	29	6	2,583	44	2	1	47	529	13	3	545
LIQUOR LAWS	729	21	5	755	13		0	15	16	1	2	19
DRUNKENNESS	5,241	23	42	5,306	30	1	1	32	545	1	8	554
DISORDERLY												
CONDUCT	961	69	11	1,041	15	0	0	15	190	5	18	213
ALL OTHER OFFENSES			_ <u></u>									
( EXCEPT TRAFFIC)	1,743	97	16	1,856	27	0	1	28	175	5	43	223
CURFEW & LOITERING												
LAW VIOLATIONS	0	0	0	0	0	_	0		0	0	0	0
RUNAWAYS	0	53	1	54	0	1	0	1	0	4	0	4
TOTAL FOR	40			40							ا ا	
PART II CRIMES	18,126	664	206	18,996	357	11	14	382	2,080	73	149	2,302
TOTAL OPENED	20.252	1.042	221	21.525	202	1.1	1 1 1	410	0.000	01	1.77	2.505
TOTAL CRIMES	20,252	1,043	231	21,526	382	14	14	410	2,328	91	166	2,585

		FRAN	NKLIN			FULT	ON			GALL	ATIN	
PART I CRIMES	ADULT	JUV	UNK	TOTAL	ADULT	JUV	UNK	TOTAL	ADULT	JUV	UNK	TOTAL
MURDER	0	0	0	0	0	0	0	0	0	2	0	2
FORCIBLE RAPE	5	0	2	7	1	1	0	2	1	0	0	1
ROBBERY	20	14	1	35	1	1	0	2	0	0	0	0
AGGRAVATED												
ASSAULT	60	4	1	65	20	1	0	21	21	0	3	24
BURGLARY	42	24	2	68	14	1	0	15	11	7	0	18
LARCENY-THEFT	216	21	10	247	30	9	1	40	2	4	0	6
AUTO THEFT	17	14	0	31	2	1	0	3	3	6	2	11
ARSON	1	0	0	1	3	1	0	4	0	2	0	2
TOTAL FOR												
PART I CRIMES	361	77	16	454	71	15	1	87	38	21	5	64
				-			J			J		
PART II CRIMES												
MANSLAUGHTER BY												
NEGLIGENCE	0	0	0	0	0	0	0	0	0	0	0	0
OTHER ASSAULTS	423	55	21	499	99	7	5	111	58	4	23	85
FORGERY &				.,,			-					
COUNTERFEITING	31	0	3	34	9	0	1	10	3	1	0	4
FRAUD	751	2	81	834	123	0	140	263	7	0	41	48
EMBEZZLEMENT	13	0	2	15	1	0	0	1	0	0	1	1
STOLEN PROPERTY:										-		
BUYING, RECEIVING,												
POSSESSION	24	7	4	35	12	1	0	13	6	1	0	7
VANDALISM	44	3	1	48	17	2	1	20	4	1	3	8
WEAPONS: CARRYING,			-				-			-		
POSSESSION, ETC.	27	2	0	29	10	0	0	10	2	0	0	2
PROSTITUTION &									_			
COMMERCIALIZED												
VICE	0	0	0	0	0	0	0	0	0	0	0	0
SEX OFFENSES				v						Ü		
(EXCEPT RAPE &												
PROSTITUTION)	17	3	6	26	6	2	0	8	6	3	0	9
NARCOTIC DRUG				_								
LAWS	277	13	21	311	65	5	0	70	39	2	0	41
GAMBLING	1	0	0	1	0.0	0	0	0	0	0	0	0
OFFENSES AGAINST	1	0	0	1	0	0	U	0	U	U	U	0
FAMILY	98	1	11	110	9	0	0	9	65	1	1	67
DRIVING UNDER THE	70	-	11	110	,	0	0		05	•		07
INFLUENCE	599	7	6	612	154	3	0	157	140	3	0	143
LIQUOR LAWS	18	1	0	19	4	4	4	12	4	2	0	6
DRUNKENNESS	308	8	1	317	95	3	1	99	58	0	4	62
DISORDERLY	300		1	317	)3	3	1	79	50	U	4	02
CONDUCT	196	16	6	218	44	3	0	47	31	4	7	42
ALL OTHER OFFENSES	170	10	- 0	210	7-7	3	0	7/	51	7	,	72
(EXCEPT TRAFFIC)	755	44	23	822	66	1	2	69	27	3	7	37
CURFEW & LOITERING	755	7-7	23	022		1		0)	21	3	,	31
LAW VIOLATIONS	0	0	0	0	0	0	0	0	0	0	0	0
RUNAWAYS	0	8	1	9	0	0	0	0	0	3	0	3
TOTAL FOR	U		1	,	0	U	U	0	U	3	U	
PART II CRIMES	3,582	170	187	3,939	714	31	154	899	450	28	87	565
TAKE II CRIMED	3,302	1/0	107	3,737	/17	31	154	0//	730	20	07	303
TOTAL CRIMES	3,943	247	203	4,393	785	46	155	986	488	49	92	629
	2,773	<b>~</b> →7/	203	1,373	703	-10	133	700	700	77	72	02)

		GAR	RARD			GRA	NT			GRA	VES	
PART I CRIMES	ADULT	JUV	UNK	TOTAL	ADULT	JUV	UNK	TOTAL	ADULT	JUV	UNK	TOTAL
MURDER	3	1	0	4	0	0	0	0	1	0	1	2
FORCIBLE RAPE	4	0	0	4	2	0	0	2	1	0	0	1
ROBBERY	1	0	0	1	0	0	0	0	7	1	0	8
AGGRAVATED												
ASSAULT	19	2	0	21	19	1	0	20	23	3	0	26
BURGLARY	14	13	0	27	10	5	2	17	27	16	1	44
LARCENY-THEFT	26	2	2	30	32	13	0	45	63	25	0	88
AUTO THEFT	8	6	0	14	4	1	0	5	5	7	0	12
ARSON	0	0	0	0	7	1	0	8	2	2	0	4
TOTAL FOR												
PART I CRIMES	75	24	2	101	74	21	2	97	129	54	2	185
	•	•	•				•					
PART II CRIMES												
MANSLAUGHTER BY												
NEGLIGENCE	0	0	0	0	0	0	0	0	0	0	0	0
OTHER ASSAULTS	108	14	1	123	138	21	7	166	183	26	1	210
FORGERY &												
COUNTERFEITING	38	0	1	39	8	0	0	8	28	2	0	30
FRAUD	83	0	14	97	179	5	24	208	376	1	19	396
EMBEZZLEMENT	6	0	2	8	1	0	0	1	23	0	0	23
STOLEN PROPERTY:												
BUYING, RECEIVING,												
POSSESSION	9	1	1	11	12	2	1	15	34	3	0	37
VANDALISM	13	2	1	16	14	6	1	21	15	7	0	22
WEAPONS: CARRYING,												
POSSESSION, ETC.	8	1	0	9	12	0	0	12	13	2	1	16
PROSTITUTION &												
COMMERCIALIZED												
VICE	0	0	0	0	0	0	0	0	0	0	0	0
SEX OFFENSES												
(EXCEPT RAPE &	3	1	0	4	2	2	0	4	8	3	1	12
PROSTITUTION)	3	1	U	4	2	2	U	4	0	3	1	12
NARCOTIC DRUG	<b>5</b> 0	2			120	0	2	120	100	_		116
LAWS	53	2	1	56	120	8		130	108	7	1	116
GAMBLING CALVET	0	0	0	0	0	0	0	0	0	0	0	0
OFFENSES AGAINST FAMILY	27	0	0	27	86	0	0	86	84	0	1	85
DRIVING UNDER THE	21	U	U	21	80	U	0	80	04	U	1	63
INFLUENCE	121	1	1	123	227	0	0	227	333	7	1	341
LIQUOR LAWS	3	0	0	3	5	1	0	6	13	0	0	13
DRUNKENNESS	47	0	1	48	100	0	3	103	161	1	5	167
DISORDERLY	47	U	1	40	100	U	3	103	101	1	3	107
CONDUCT	28	6	2	36	37	20	1	58	39	2	1	42
ALL OTHER OFFENSES	20	0		30	31	20	1	30	37		1	72
(EXCEPT TRAFFIC)	53	6	1	60	60	7	2	69	190	9	8	207
CURFEW & LOITERING	33	3		00		,		0)	170	,	0	207
LAW VIOLATIONS	0	0	0	0	0	0	0	0	0	0	0	0
RUNAWAYS	0	3	0	3	0	3	0	3	0	3	0	3
TOTAL FOR				3			<u> </u>	3	J	5	J	
PART II CRIMES	600	37	26	663	1,001	75	41	1,117	1,608	73	39	1,720
					,			,	,			,. ,
TOTAL CRIMES	675	61	28	764	1,075	96	43	1,214	1,737	127	41	1,905

		GRA	YSON			GRE	EN			GREE	ENUP	
PART I CRIMES	ADULT	JUV	UNK	TOTAL	ADULT	JUV	UNK	TOTAL	ADULT	JUV	UNK	TOTAL
MURDER	2	0	0	2	1	0	0	1	0	0	0	0
FORCIBLE RAPE	2	0	0	2	1	0	0	1	2	0	0	2
ROBBERY	0	0	0	0	0	0	0	0	5	4	0	9
AGGRAVATED												-
ASSAULT	23	0	0	23	21	0	0	21	20	5	0	25
BURGLARY	11	2	0	13	14	1	1	16	37	11	0	48
LARCENY-THEFT	35	3	1	39	11	1	3	15	75	5	7	87
AUTO THEFT	4	0	0	4	6	2	0	8	11	2	1	14
ARSON	0	0	0	0	0	0	0	0	2	0	0	2
TOTAL FOR												
PART I CRIMES	77	5	1	83	54	4	4	62	152	27	8	187
								,				207
PART II CRIMES												
MANSLAUGHTER BY												
NEGLIGENCE	0	0	0	0	0	0	0	0	2	0	0	2
OTHER ASSAULTS	150	5	4	159	86	3	0	89	157	10	18	185
FORGERY &												
COUNTERFEITING	7	0	0	7	7	0	1	8	10	0	0	10
FRAUD	322	0	30	352	168	3	22	193	92	1	98	191
EMBEZZLEMENT	15	0	1	16	1	0	0	1	12	0	8	20
STOLEN PROPERTY:												
BUYING, RECEIVING,												
POSSESSION	13	0	2	15	6	0	0	6	22	0	0	22
VANDALISM	22	3	1	26	21	3	1	25	20	9	4	33
WEAPONS: CARRYING,												
POSSESSION, ETC.	9	0	0	9	3	0	0	3	11	0	0	11
PROSTITUTION &												
COMMERCIALIZED												
VICE	0	0	0	0	0	0	0	0	0	0	0	0
SEX OFFENSES												
(EXCEPT RAPE &												
PROSTITUTION)	8	1	0	9	2	0	0	2	4	2	0	6
NARCOTIC DRUG												
LAWS	98	5	2	105	16	0	0	16	190	17	2	209
GAMBLING	0	0	0	0	0	0	0	0	0	0	0	0
OFFENSES AGAINST												
FAMILY	61	0	1	62	11	0	0	11	38	0	12	50
DRIVING UNDER THE												
INFLUENCE	229	6	5	240	58	0	0	58	379	6	4	389
LIQUOR LAWS	2	1	0	3	4	0	0	4	4	0	1	5
DRUNKENNESS	115	7	9	131	31	0	0	31	115	1	0	116
DISORDERLY												
CONDUCT	58	4	2	64	15	1	0	16	55	3	21	79
ALL OTHER OFFENSES												
( EXCEPT TRAFFIC)	72	5	3	80	21	1	1	23	103	2	8	113
CURFEW & LOITERING												
LAW VIOLATIONS	0	0	0	0	0	0	0	0	0	0	0	0
RUNAWAYS	0	4	0	4	0	0	0	0	0	9	0	9
TOTAL FOR												
PART II CRIMES	1,181	41	60	1,282	450	11	25	486	1,214	60	176	1,450
TOTAL CDIMES	1.050	1.0	C1	1 205	504	1.5	20	£40	1 200	07	104	1 (27
TOTAL CRIMES	1,258	46	61	1,365	504	15	29	548	1,366	87	184	1,637

		HAN	COCK			HAR	DIN			HAR	LAN	
PART I CRIMES	ADULT	JUV	UNK	TOTAL	ADULT	JUV	UNK	TOTAL	ADULT	JUV	UNK	TOTAL
MURDER	1	0	0	1	3	1	0	4	1	0	0	1
FORCIBLE RAPE	0	0	0	0	19	4	1	24	6	0	0	6
ROBBERY	0	0	0	0	30	6	1	37	5	0	1	6
AGGRAVATED												
ASSAULT	4	0	0	4	68	15	1	84	48	4	1	53
BURGLARY	4	1	0	5	52	38	2	92	27	19	0	46
LARCENY-THEFT	11	0	2	13	288	42	1	331	125	9	0	134
AUTO THEFT	1	0	0	1	7	5	0	12	12	1	0	13
ARSON	0	0	0	0	5	2	0	7	7	2	0	9
TOTAL FOR												
PART I CRIMES	21	1	2	24	472	113	6	591	231	35	2	268
		•					•	•				
PART II CRIMES												
MANSLAUGHTER BY												
NEGLIGENCE	0	0	0	0	0	0	0	0	0	1	0	1
OTHER ASSAULTS	46	2	2	50	295	66	8	369	451	30	4	485
FORGERY &												
COUNTERFEITING	6	0	0	6	54	2	2	58	22	1	0	23
FRAUD	68	0	27	95	1,337	13	43	1,393	637	0	22	659
EMBEZZLEMENT	1	0	0	1	19	0	0	19	3	0	0	3
STOLEN PROPERTY:												
BUYING, RECEIVING,												
POSSESSION	6	0	0	6	54	18	0	72	19	3	0	22
VANDALISM	17	6	0	23	32	22	4	58	58	10	0	68
WEAPONS: CARRYING,												
POSSESSION, ETC.	7	0	0	7	38	3	3	44	27	1	0	28
PROSTITUTION &												
COMMERCIALIZED												
VICE	0	0	0	0	0	0	0	0	0	0	0	0
SEX OFFENSES												
(EXCEPT RAPE &	2	1	0	2	26		1	22	7		0	0
PROSTITUTION)	2	1	0	3	26	6	1	33	7	1	0	8
NARCOTIC DRUG			_							_		
LAWS	24	2	0	26	441	28	14	483	192	9	3	204
GAMBLING	0	0	0	0	0	0	0	0	1	0	0	1
OFFENSES AGAINST	27	0	0	27	7.4	0	1	7.5	21	0	0	21
FAMILY	27	0	0	27	74	0	1	75	31	0	0	31
DRIVING UNDER THE	0.1	1	1	0.2	777	10	4	702	499	4	0	502
INFLUENCE LIQUOR LAWS	91	2	1	93 7	777	12	0	793 8	29	4 0	0	503
_ `	12	0	0	12	135		0	139	485	10	2	29 497
DRUNKENNESS DISORDERLY	12	U	U	12	133	4	U	139	485	10	2	497
CONDUCT	12	0	1	13	79	15	4	98	105	8	0	113
ALL OTHER OFFENSES	12	U	1	13	19	13	4	96	103	0	U	113
(EXCEPT TRAFFIC)	29	4	3	36	320	58	11	389	145	8	6	159
CURFEW & LOITERING	29	4	3	50	320	30	11	309	143	0	U	139
LAW VIOLATIONS	0	0	0	0	0	0	0	0	0	0	0	0
RUNAWAYS	0	1	0	1	0	20	1	21	0	3	0	3
TOTAL FOR	0	1	0	1	0	20	1	21	0	3	0	3
PART II CRIMES	352	19	35	406	3,687	269	96	4,052	2,711	89	37	2,837
	332	/	55	100	3,007	207	7.0	1,032	-,,,11	0)	5,	2,037
TOTAL CRIMES	373	20	37	430	4,159	382	102	4,643	2,942	124	39	3,105
	0.0	_0	υ,	.50	.,,	202		.,0.0	-,	'		-,200

		HAR	RISON			HAI	RT			HENDE	ERSON	
PART I CRIMES	ADULT	JUV	UNK	TOTAL	ADULT	JUV	UNK	TOTAL	ADULT	JUV	UNK	TOTAL
MURDER	1	0	0	1	0	0	1	1	3	0	0	3
FORCIBLE RAPE	1	1	0	2	1	0	0	1	3	0	0	3
ROBBERY	1	0	0	1	0	0	0	0	16	8	0	24
AGGRAVATED												
ASSAULT	18	0	1	19	25	4	0	29	61	6	0	67
BURGLARY	11	1	0	12	12	0	0	12	52	9	0	61
LARCENY-THEFT	38	8	1	47	17	5	0	22	231	41	0	272
AUTO THEFT	3	4	0	7	2	0	0	2	32	7	2	41
ARSON	3	0	0	3	0	0	0	0	4	0	1	5
TOTAL FOR									-		_	
PART I CRIMES	76	14	2	92	57	9	1	67	402	71	3	476
				7 -				J.		, -		1, 5
PART II CRIMES												
MANSLAUGHTER BY												
NEGLIGENCE	0	0	0	0	1	0	0	1	0	0	0	0
OTHER ASSAULTS	68	10	0	78	90	12	2	104	525	61	8	594
FORGERY &				, 0	7.0			201				
COUNTERFEITING	9	2	1	12	6	0	1	7	64	5	1	70
FRAUD	237	4	39	280	204	2	22	228	790	0	14	804
EMBEZZLEMENT	2	0	0	2	6	0	0	6	12	0	0	12
STOLEN PROPERTY:		Ü	- U		Ů	Ü	Ů	Ü			Ů	
BUYING, RECEIVING,												
POSSESSION	10	1	0	11	13	0	0	13	38	8	0	46
VANDALISM	10	4	0	14	4	0	0	4	42	18	1	61
WEAPONS: CARRYING,	10		Ů		•		Ů		•	- 10		
POSSESSION, ETC.	4	0	0	4	4	1	0	5	39	6	0	45
PROSTITUTION &	·	0	Ü	•	•	•	Ü		37	-	Ü	10
COMMERCIALIZED												
VICE	0	0	0	0	0	0	0	0	1	0	0	1
SEX OFFENSES		Ü	- U	v	Ŭ	Ü	Ů	Ü	-		Ů	
(EXCEPT RAPE &												
PROSTITUTION)	8	1	0	9	10	3	0	13	25	3	0	28
NARCOTIC DRUG												
LAWS	45	5	2	52	31	2	7	40	288	22	4	314
GAMBLING	0	0	0	0	0	0	0	0	0	0	0	0
OFFENSES AGAINST												
FAMILY	133	0	3	136	64	1	1	66	87	1	0	88
DRIVING UNDER THE												
INFLUENCE	136	2	2	140	120	1	0	121	448	10	1	459
LIQUOR LAWS	12	0	0	12	1	0	0	1	57	14	0	71
DRUNKENNESS	123	4	2	129	69	1	2	72	270	6	0	276
DISORDERLY												
CONDUCT	46	5	1	52	38	1	3	42	191	21	1	213
ALL OTHER OFFENSES												
( EXCEPT TRAFFIC)	99	6	7	112	29	1	0	30	271	39	4	314
CURFEW & LOITERING												
LAW VIOLATIONS	0	0	0	0	0	0	0	0	0	0	0	0
RUNAWAYS	0	1	0	1	0	5	0	5	0	11	1	12
TOTAL FOR												
PART II CRIMES	942	45	57	1,044	690	30	38	758	3,148	225	35	3,408
TOTAL CRIMES	1,018	59	59	1,136	747	39	39	825	3,550	296	38	3,884
						- U						

		HF	ENRY			HICK	MAN			HOP	KINS	
PART I CRIMES	ADULT	JUV	UNK	TOTAL	ADULT	JUV	UNK	TOTAL	ADULT	JUV	UNK	TOTAL
MURDER	1	0	0	1	3	0	0	3	1	3	1	5
FORCIBLE RAPE	3	0	0	3	0	0	0	0	2	0	0	2
ROBBERY	0	0	0	0	0	0	0	0	4	1	0	5
AGGRAVATED												
ASSAULT	9	0	2	11	2	3	0	5	35	14	2	51
BURGLARY	4	3	0	7	7	1	0	8	41	12	2	55
LARCENY-THEFT	11	1	2	14	5	5	0	10	169	23	0	192
AUTO THEFT	4	2	0	6	0	1	0	1	6	4	0	10
ARSON	0	0	0	0	0	0	0	0	4	2	0	6
TOTAL FOR												
PART I CRIMES	32	6	4	42	17	10	0	27	262	59	5	326
PART II CRIMES												
MANSLAUGHTER BY												
NEGLIGENCE	0	0	0	0	0	0	0	0	0		0	0
OTHER ASSAULTS	64	6	16	86	44	3	0	47	447	40	2	489
FORGERY &												
COUNTERFEITING	9	0	6	15	3	2	0	5	72	0	0	72
FRAUD	38	0	289	327	13	0	1	14	513	1	20	534
EMBEZZLEMENT	1	0	3	4	1	0	0	1	35	0	4	39
STOLEN PROPERTY:												
BUYING, RECEIVING,												
POSSESSION	7	1	0	8	3	0	0	3	42	5	0	47
VANDALISM	4	3	4	11	8	4	1	13	37	8	3	48
WEAPONS: CARRYING,						-						
POSSESSION, ETC.	3	0	0	3	4	0	0	4	22	2	0	24
PROSTITUTION &												
COMMERCIALIZED												
VICE	0	0	0	0	0	0	0	0	1	0	0	1
SEX OFFENSES												
(EXCEPT RAPE &												
PROSTITUTION)	5	1	3	9	6	0	0	6	14	6	0	20
NARCOTIC DRUG												
LAWS	48	3	0	51	16	3	0	19	251	8	1	260
GAMBLING	0	0	0	0	0	0	0	0	1	0	0	1
OFFENSES AGAINST						-						
FAMILY	39	0	19	58	9	0	0	9	84	0	5	89
DRIVING UNDER THE												
INFLUENCE	170	4	1	175	49	1	0	50	376	13	1	390
LIQUOR LAWS	13	1	0	14	5	1	1	7	37	4	0	41
DRUNKENNESS	38	1	3	42	21	0	0	21	184	2	0	186
DISORDERLY												
CONDUCT	24	2	5	31	30	0	2	32	120	1	2	123
ALL OTHER OFFENSES												
( EXCEPT TRAFFIC)	33	0	13	46	37	1	1	39	244	12	2	258
CURFEW & LOITERING												
LAW VIOLATIONS	0	0	0	0	0	0	0	0	0	0	0	0
RUNAWAYS	0	1	0	1	0	0	0	0	0	0	0	0
TOTAL FOR												
PART II CRIMES	496	23	362	881	249	15	6	270	2,480	102	40	2,622
TOTAL CRIMES	528	29	366	923	266	25	6	297	2,742	161	45	2,948

		JAC	KSON			JEFFE	RSON			JESSA	MINE	
PART I CRIMES	ADULT	JUV	UNK	TOTAL	ADULT	JUV	UNK	TOTAL	ADULT	JUV	UNK	TOTAL
MURDER	4	0	0	4	55	3	0	58	5	1	0	6
FORCIBLE RAPE	3	0	0	3	109	2	4	115	6	1	0	7
ROBBERY	0	0	0	0	606	33	25	664	3	0	0	3
AGGRAVATED												
ASSAULT	48	3	0	51	1,344	24	112	1,480	81	3	1	85
BURGLARY	33	10	1	44	1,231	17	70	1,318	22	8	1	31
LARCENY-THEFT	24	4	0	28	4,138	14	232	4,384	136	38	3	177
AUTO THEFT	9	0	1	10	382	0	52	434	13	8	0	21
ARSON	2	0	0	2	47	1	1	49	2	0	0	2
TOTAL FOR												
PART I CRIMES	123	17	2	142	7,912	94	496	8,502	268	59	5	332
	I.	1			,		•	,				
PART II CRIMES												
MANSLAUGHTER BY												
NEGLIGENCE	0	0	0	0	1	0	0	1	1	0	0	1
OTHER ASSAULTS	68	7	4	79	5,664	17	1,123	6,804	350	39	9	398
FORGERY &												
COUNTERFEITING	8	1	0	9	817	1	60	878	29	0	0	29
FRAUD	26	0	1	27	11,445	34	1,902	13,381	116	3	8	127
EMBEZZLEMENT	2	0	1	3	475	1	290	766	6	0	0	6
STOLEN PROPERTY:												
BUYING, RECEIVING,												
POSSESSION	15	0	2	17	736	9	16	761	35	4	1	40
VANDALISM	16	0	0	16	742	1	152	895	41	6	4	51
WEAPONS: CARRYING,												
POSSESSION, ETC.	4	0	0	4	717	0	10	727	12	0	0	12
PROSTITUTION &												
COMMERCIALIZED												
VICE	0	0	0	0	980	1	7	988	1	0	0	1
SEX OFFENSES												
(EXCEPT RAPE &												
PROSTITUTION)	4	1	0	5	336	0	18	354	15	3	0	18
NARCOTIC DRUG												
LAWS	38	1	1	40	8,071	32	88	8,191	84	12	4	100
GAMBLING	0	0	0	0	70	0	21	91	0	0	0	0
OFFENSES AGAINST												
FAMILY	47	0	4	51	446	0	32	478	81	0	1	82
DRIVING UNDER THE												
INFLUENCE	128	3	0	131	5,512	32	42	5,586	280	5	1	286
LIQUOR LAWS	6	0	0	6	819	14	8	841	18	3	1	22
DRUNKENNESS	139	6	1	146	3,481	3	27	3,511	244	0	2	246
DISORDERLY												
CONDUCT	36	3	1	40	3,825	14	381	4,220	70	15	6	91
ALL OTHER OFFENSES												
( EXCEPT TRAFFIC)	77	2	2	81	6,637	37	253	6,927	98	7	5	110
CURFEW & LOITERING												
LAW VIOLATIONS	0	0	0	0	3	0	0	3	0	0	0	0
RUNAWAYS	0	0	0	0	0	0	0	0	0	10	0	10
TOTAL FOR												
PART II CRIMES	614	24	17	655	50,777	196	4,430	55,403	1,481	107	42	1,630
TOTAL CRIMES	737	41	19	797	58,689	290	4,926	63,905	1,749	166	47	1,962

		JOH	NSON			KENT	ΓON			KNO	)TT	
PART I CRIMES	ADULT	JUV	UNK	TOTAL	ADULT	JUV	UNK	TOTAL	ADULT	JUV	UNK	TOTAL
MURDER	4	0	0	4	8	0	0	8	2	0	0	2
FORCIBLE RAPE	3	0	0	3	9	1	1	11	4	1	1	6
ROBBERY	1	0	0	1	34	14	0	48	0	0	0	0
AGGRAVATED												
ASSAULT	17	0	2	19	203	33	6	242	22	1	0	23
BURGLARY	20	5	3	28	124	51	0	175	7	2	1	10
LARCENY-THEFT	91	11	1	103	315	56	0	371	20	2	3	25
AUTO THEFT	4	1	0	5	6	9	0	15	3	3	0	6
ARSON	0	0	0	0	5	7	0	12	1	0	0	1
TOTAL FOR												
PART I CRIMES	140	17	6	163	704	171	7	882	59	9	5	73
							-					
PART II CRIMES												
MANSLAUGHTER BY												
NEGLIGENCE	0	0	0	0	0	0	0	0	0	0	0	0
OTHER ASSAULTS	141	7	9	157	899	81	32	1,012	182	45	4	231
FORGERY &								,				
COUNTERFEITING	4	0	1	5	73	3	0	76	3	0	1	4
FRAUD	38	0	4	42	746	4	39	789	12	0	2	14
EMBEZZLEMENT	3	0	1	4	19	2	5	26	6	0	3	9
STOLEN PROPERTY:												
BUYING, RECEIVING,												
POSSESSION	16	2	0	18	127	18	1	146	1	0	0	1
VANDALISM	22	3	1	26	76	25	8	109	23	5	1	29
WEAPONS: CARRYING,												
POSSESSION, ETC.	7	2	0	9	59	5	0	64	4	0	0	4
PROSTITUTION &												
COMMERCIALIZED												
VICE	0	0	0	0	87	0	2	89	0	0	0	0
SEX OFFENSES												
(EXCEPT RAPE &												
PROSTITUTION)	4	3	1	8	50	6	0	56	8	4	1	13
NARCOTIC DRUG												
LAWS	68	2	3	73	970	48	9	1,027	45	3	2	50
GAMBLING	0	0	1	1	1	0	0	1	1	0	0	1
OFFENSES AGAINST												
FAMILY	19	0	4	23	195	0	3	198	12	0	2	14
DRIVING UNDER THE												
INFLUENCE	205	2	2	209	1,491	17	4	1,512	162	3	0	165
LIQUOR LAWS	4	0	0	4	204	15	0	219	6	2	0	8
DRUNKENNESS	222	2	4	228	1,503	9	8	1,520	208	1	0	209
DISORDERLY												
CONDUCT	55	0	10	65	813	26	16	855	58	2	4	64
ALL OTHER OFFENSES												
( EXCEPT TRAFFIC)	61	16	8	85	1,023	169	25	1,217	47	2	2	51
CURFEW & LOITERING												
LAW VIOLATIONS	0	0	0	0	0	0	0	0	0	0	0	0
RUNAWAYS	0	5	0	5	0	42	0	42	0	0	0	0
TOTAL FOR												
PART II CRIMES	869	44	49	962	8,336	470	152	8,958	778	67	22	867
TOTAL CRIMES	1,009	61	55	1,125	9,040	641	159	9,840	837	76	27	940

		KN	IOX			LAR	LIF.			LAU	REI.	
PART I CRIMES	ADULT	JUV	UNK	TOTAL	ADULT	JUV	UNK	TOTAL	ADULT	JUV	UNK	TOTAL
MURDER	7	1	0	8	2	0	0	2	5	1	0	6
FORCIBLE RAPE	1	0	0	1	0	0	0	0	3	4	3	10
ROBBERY	18	2	0	20	4	1	0	5	18	2	0	20
AGGRAVATED	10		U	20	4	1	U	3	10		U	20
ASSAULT	55	7	6	68	14	4	0	18	35	5	0	40
BURGLARY	36	5	0	41	3	5	0	8	61	5	0	66
	133	26	16	175	5		0	9	342	23	13	378
LARCENY-THEFT					7	4						
AUTO THEFT	10	5	8	23		1	0	8	25	10	1	36
ARSON	5	0	0	5	0	0	0	0	4	1	0	5
TOTAL FOR	2.55	4.5	20	241	2.5	1.5	0	50	402		1.7	
PART I CRIMES	265	46	30	341	35	15	0	50	493	51	17	561
PART II CRIMES												
MANSLAUGHTER BY												
NEGLIGENCE	0	0	0	0	0	0	0	0	1	0	0	1
OTHER ASSAULTS	323	32	74	429	73	6	0	79	413	51	31	495
FORGERY &	020	02		,	,,,	Ü	Ů	.,	.10			.,,,
COUNTERFEITING	20	2	1	23	6	1	0	7	50	0	0	50
FRAUD	62	0	56	118	97	1	3	101	191	2	32	225
EMBEZZLEMENT	0	0	2	2	2	0	0	2	9	0	3	12
STOLEN PROPERTY:	0	U				· ·	U			Ů	3	12
BUYING, RECEIVING,												
POSSESSION	40	3	2	45	11	0	0	11	26	9	2	37
VANDALISM	34	10	15	59	9	4	0	13	48	4	4	56
WEAPONS: CARRYING,	34	10	13	37		7	U	13	70			30
POSSESSION, ETC.	16	1	2	19	6	0	0	6	34	1	0	35
PROSTITUTION &	10	1		17	0	· ·	- U	0	34	1	0	
COMMERCIALIZED												
VICE	0	0	0	0	0	0	0	0	16	0	0	16
SEX OFFENSES	U	U	U	U	U	U	U	0	10	U	U	10
(EXCEPT RAPE &												
PROSTITUTION)	9	4	0	13	10	0	0	10	13	9	3	25
· ·	,	7	U	13	10	U	U	10	13	,	3	23
NARCOTIC DRUG	150	1.7	4	170	20	4		25	217	22		2.45
LAWS	152	17	4	173	30	4	1	35	317	22	6	345
GAMBLING	0	0	0	0	0	0	0	0	0	0	0	0
OFFENSES AGAINST	2.4				• •			•	0.4			
FAMILY	31	0	14	45	28	0	0	28	81	1	11	93
DRIVING UNDER THE												
INFLUENCE	443	11	14	468	95	0	0	95	838	14	10	862
LIQUOR LAWS	20	2	0	22	10	1	0	11	29	5	0	34
DRUNKENNESS	234	9	9	252	84	0	2	86	476	14	6	496
DISORDERLY												
CONDUCT	35	5	27	67	10	0	0	10	73	5	11	89
ALL OTHER OFFENSES												
( EXCEPT TRAFFIC)	243	16	30	289	32	5	0	37	336	10	7	353
CURFEW & LOITERING												
LAW VIOLATIONS	0	0	0	0	0	0	0	0	0	0	0	0
RUNAWAYS	0	6	0	6	0	2	0	2	0	2	0	2
TOTAL FOR		Ī					Ţ					
PART II CRIMES	1,662	118	250	2,030	503	24	6	533	2,951	149	126	3,226
TOTAL CRIMES	1,927	164	280	2,371	538	39	6	583	3,444	200	143	3,787

		LAWI	RENCE			LE	E			LES	LIE	
PART I CRIMES	ADULT	JUV	UNK	TOTAL	ADULT	JUV	UNK	TOTAL	ADULT	JUV	UNK	TOTAL
MURDER	1	0	0	1	0	0	0	0	2	0	1	3
FORCIBLE RAPE	0	0	0	0	2	0	0	2	0	0	0	0
ROBBERY	0	0	0	0	0	0	0	0	5	0	0	5
AGGRAVATED												
ASSAULT	27	1	1	29	13	1	4	18	23	1	0	24
BURGLARY	9	5	0	14	10	0	2	12	12	1	2	15
LARCENY-THEFT	8	1	0	9	20	4	8	32	21	0	6	27
AUTO THEFT	8	0	0	8	4	0	2	6	2	0	0	2
ARSON	0	3	0	3	0	0	0	0	0	0	0	0
TOTAL FOR	- v						Ů			Ŭ		
PART I CRIMES	53	10	1	64	49	5	16	70	65	2	9	76
THE TOTAL SE	33	10	1	01		5	10	70	- 03		,	70
PART II CRIMES												
MANSLAUGHTER BY												
NEGLIGENCE	0	0	0	0	0	0	0	0	0	0	0	0
OTHER ASSAULTS	95	6	6	107	46	7	14	67	109	6	10	125
FORGERY &	,,,		Ü	10,		,		0,	107		10	120
COUNTERFEITING	3	2	0	5	3	0	2	5	7	0	0	7
FRAUD	12	0	5	17	8	0	31	39	11	0	7	18
EMBEZZLEMENT	1	0	3	4	0	1	1	2	1	0	0	1
STOLEN PROPERTY:	1	0	3		0	1	1	2	1	U	U	1
BUYING, RECEIVING,												
POSSESSION	12	2	0	14	6	1	5	12	3	0	1	4
VANDALISM	13	5	2	20	7	2	4	13	15	0	0	15
WEAPONS: CARRYING,	13	3	2	20	,	2	4	13	13	U	0	13
POSSESSION, ETC.	11	0	0	11	3	0	0	3	5	0	0	5
PROSTITUTION &	11	0	U	11	3	U	U	3	3	0	U	3
COMMERCIALIZED												
VICE	0	0	0	0	0	0	0	0	0	0	0	0
SEX OFFENSES	U	U	U	U	0	U	U	U	U	U	0	U
(EXCEPT RAPE &												
PROSTITUTION)	6	0	0	6	1	0	1	2	2	0	0	2
NARCOTIC DRUG	0	U	U	0	1	U	1	2	2	U	0	
LAWS	63	2	5	70	18	0	1	19	21	0	1	22
GAMBLING	0.0	0	0	0	0	0	0	0	0	0	0	0
OFFENSES AGAINST	U	0	U	U	U	U	U	U	U	U	U	U
FAMILY	11	0	1	12	8	0	3	11	11	0	26	37
DRIVING UNDER THE	11	U	1	12	0	U	3	11	11	U	20	37
INFLUENCE	158	3	1	162	67	1	1	69	131	0	0	131
LIQUOR LAWS	2	0	0	2	0	0	0	09	8	0	0	8
DRUNKENNESS	87	7	3	97	117	3	5	125	124	1	0	125
DISORDERLY	0/	1	3	97	11/	3	3	123	124	1	U	123
CONDUCT	67	1		72	20	2	25	47	29	0	1	30
	0/	1	4	12	20	2	23	4/	29	U	1	30
ALL OTHER OFFENSES (EXCEPT TRAFFIC)	61	0	2	63	48	0	14	62	33	2	6	41
CURFEW & LOITERING	01	U	2	0.3	48	U	14	62	33	2	6	41
	0	0		0	0	0	0	0	0	0	0	0
LAW VIOLATIONS	0	0	0	0	0	0	0	0	0	0	0	0
RUNAWAYS	0	4	0	4	0	0	0	0	0	U	0	0
TOTAL FOR	C02	22	22	(((	252	1.7	107	476	510		50	F71
PART II CRIMES	602	32	32	666	352	17	107	476	510	9	52	571
TOTAL OPPATE		40	22	700	404	22.1	100	F.4.		4.1		C 4.77
TOTAL CRIMES	655	42	33	730	401	22	123	546	575	11	61	647

(Figures Calculated from Data Provided by Administrative Office of the Courts)

		LET	CHER			LEW	/IS			LINC	OLN	
PART I CRIMES	ADULT	JUV	UNK	TOTAL	ADULT	JUV	UNK	TOTAL	ADULT	JUV	UNK	TOTAL
MURDER	1	0	0	1	1	0	0	1	3	0	0	3
FORCIBLE RAPE	4	0	0	4	6	0	1	7	2	0	0	2
ROBBERY	5	3	1	9	3	0	0	3	0	0	0	0
AGGRAVATED			-						Ü	Ü		
ASSAULT	51	2	2	55	7	0	0	7	21	1	5	27
BURGLARY	20	1	1	22	18	9	2	29	31	2	1	34
LARCENY-THEFT	45	11	7	63	15	1	0	16	49	13	8	70
AUTO THEFT	2	6	0	8	2	3	0	5	6	4	1	11
ARSON	0	0	0	0	2	0	0	2	2	2	0	4
TOTAL FOR												
PART I CRIMES	128	23	11	162	54	13	3	70	114	22	15	151
PART II CRIMES												
MANSLAUGHTER BY			Т							T	T	
NEGLIGENCE	0	0	0	0	0	0	0	0	0	0	0	0
OTHER ASSAULTS	216	29	8	253	89	7	1	97	183	13	44	240
FORGERY &												
COUNTERFEITING	16	0	0	16	3	1	0	4	12	2	2	16
FRAUD	30	0	3	33	26	0	3	29	169	0	87	256
EMBEZZLEMENT	4	0	2	6	2	0	1	3	3	0	4	7
STOLEN PROPERTY:												
BUYING, RECEIVING,	26	0	0	26	0	2		1.1	22		_	20
POSSESSION	26	0	0	26	8	2 2	1	11	22 27	1 2	5	28
VANDALISM WEAPONG GAPPVING	20	4	2	26	15	2	0	17	27	2	9	38
WEAPONS: CARRYING, POSSESSION, ETC.	2	0	0	2	5	1	0	6	7	0	2	9
PROSTITUTION &	2	U	U	2	3	1	U	0	/	U	2	9
COMMERCIALIZED												
VICE	0	0	0	0	0	0	0	0	0	0	0	0
SEX OFFENSES	U	U	0	U	U	U	0	U	U	U	U	0
(EXCEPT RAPE &												
PROSTITUTION)	9	1	0	10	5	2	1	8	11	0	3	14
NARCOTIC DRUG		-	Ü			_	-	Ü				
LAWS	58	3	1	62	46	15	1	62	39	2	2	43
GAMBLING	0	0	0	02	0	0	0	02	0	0	0	0
OFFENSES AGAINST	U	0	U	U	U	U	- 0	U	U	U	U	0
FAMILY	20	0	2	22	7	0	1	8	10	0	7	17
DRIVING UNDER THE		Ŭ			,	Ŭ		Ü	10			
INFLUENCE	219	1	3	223	138	6	0	144	139	3	2	144
LIQUOR LAWS	4	1	0	5	4	0	0	4	12	2	0	14
DRUNKENNESS	188	1	1	190	93	3	0	96	156	1	2	159
DISORDERLY												
CONDUCT	77	8	8	93	21	6	0	27	43	8	22	73
ALL OTHER OFFENSES												
( EXCEPT TRAFFIC)	95	10	4	109	60	2	2	64	62	5	50	117
CURFEW & LOITERING												
LAW VIOLATIONS	0	0	0	0	0	0	0	0	0	0	0	0
RUNAWAYS	0	2	0	2	0	3	0	3	0	6	0	6
TOTAL FOR												
PART II CRIMES	984	60	34	1,078	522	50	11	583	895	45	241	1,181
	ا دید و	1	, T		1		.,1		,T	1	a 1	4 1
TOTAL CRIMES	1,112	83	45	1,240	576	63	14	653	1,009	67	256	1,332

PART IL CRIMES   ADULT   JUV   UNK   TOTAL   ADULT   JUV			LIVIN	GSTON			LOG	AN			LY	ON	
FORCIBLE RAPE  O O O O O S S S S S S S S S S S S S S	PART I CRIMES				TOTAL	ADULT			TOTAL	ADULT			TOTAL
FORCIBLE RAPE  O O O O O S S S S S S S S S S S S S S	MURDER	0	0	0	0	1	0	0	1	1	0	0	1
ROBERY		0	0	0	0	8	1	0	9	0	0	0	0
AGGRAVATED AGSAULT 6 0 0 6 52 4 1 57 15 0 0 15 BUEGLARY 9 3 0 12 38 5 1 44 2 3 3 0 5 LARCENY-THEFT 13 1 0 0 4 78 7 1 0 8 9 5 4 0 0 9 AUTO THEET 3 1 0 0 4 7 7 1 0 8 4 0 0 0 4 ARSON 0 2 0 2 0 2 1 0 1 2 0 0 0 0 0 ARSON 0 1 2 0 2 1 0 1 2 0 0 0 0 0 ARSON PART I CRIMES  PART I CRIMES  NEGLIGENCE 0 0 0 0 0 0 0 0 0 0 0 0 0 0 0 0 0 0 0		2	0	0		7	0	2		0	0	0	0
ASSAULT	AGGRAVATED								-				
BURGLARY		6	0	0	6	52	4	1	57	15	0	0	15
LARCENY-THEFT		9	3	0	12		5	1			3	0	
AUTO THEFT				0								0	
ARSON			1	0				0					
TOTAL FOR PART I CRIMES	ARSON		2	0			0	1		0	0	0	0
PART I CRIMES													
PART II CRIMES		33	7	0	40	192	18	9	219	27	7	0	34
MANSLAUGHTER BY   NEGLIGENCE   O   O   O   O   O   O   O   O   O					-				-				
MANSLAUGHTER BY   NEGLIGENCE   O   O   O   O   O   O   O   O   O	PART II CRIMES												
NEGLIGENCE													
FORGERY & COUNTERFEITING 6 2 0 8 35 0 1 36 4 1 0 5 5 FRAUD 85 1 5 91 378 1 18 397 67 2 4 73 EMBEZZLEMENT 1 0 1 2 8 0 0 8 1 0 0 0 1 1 STOLEN PROPERTY:  BUYING, RECEIVING, POSSESSION 5 0 0 5 9 0 0 0 9 6 2 0 8 VANDALISM 8 5 0 13 24 5 0 29 1 0 0 1 1 WEAPONS: CARRYING, POSSESSION, ETC. 4 0 0 4 17 1 0 18 3 0 0 3 3 PROSTITUTION & COMMERCIALIZED VICE 0 0 0 0 0 0 0 0 0 0 0 0 0 0 0 0 0 0 0		0	0	0	0	0	0	0	0	0	0	0	0
FORGERY & COUNTERFEITING				0	46	160		2	179	30			
COUNTERFEITING		_											
EMBEZZLEMENT		6	2	0	8	35	0	1	36	4	1	0	5
STOLEN PROPERTY: BUYING, RECEIVING, POSSESSION	FRAUD	85		5	91	378	1	18	397	67	2	4	
BUYING, RECEIVING, POSSESSION   5   0   0   5   9   0   0   9   6   2   0   8   8   8   5   0   13   24   5   0   29   1   0   0   0   1   1   1   1   1   1	EMBEZZLEMENT	1	0	1	2	8	0	0	8	1	0	0	1
BUYING, RECEIVING, POSSESSION   5   0   0   5   9   0   0   9   6   2   0   8   8   8   5   0   13   24   5   0   29   1   0   0   0   1   1   1   1   1   1	STOLEN PROPERTY:												
POSSESSION													
VANDALISM		5	0	0	5	9	0	0	9	6	2	0	8
POSSESSION, ETC.   4   0   0   4   17   1   0   18   3   0   0   3     PROSTITUTION & COMMERCIALIZED   VICE   0   0   0   0   0   0   0   0   0	VANDALISM	8	5	0	13	24	5	0	29	1		0	1
PROSTITUTION & COMMERCIALIZED   VICE	WEAPONS: CARRYING,												
COMMERCIALIZED	POSSESSION, ETC.	4	0	0	4	17	1	0	18	3	0	0	3
VICE         0         2         0         2         0         2         0         2         0         2         0         2         0         2         0         2         0         2         0         2         0         2         0         2         0         2         0         2         0         2         0         2         0         2         0         2         0         2         0         0         2         0         0         2         0         0         2         0         0         2         0         0         2         0         0         0         0         0         0         0         0         0         0         0         0         0         0         0         0         0         0	PROSTITUTION &												
SEX OFFENSES (EXCEPT RAPE & PROSTITUTION)   3   2   0   5   8   3   0   11   2   0   0   2	COMMERCIALIZED												
CEXCEPT RAPE & PROSTITUTION)   3   2   0   5   8   3   0   11   2   0   0   2	VICE	0	0	0	0	0	0	0	0	0	0	0	0
PROSTITUTION    3   2   0   5   8   3   0   11   2   0   0   2	SEX OFFENSES												
NARCOTIC DRUG													
LAWS	PROSTITUTION)	3	2	0	5	8	3	0	11	2	0	0	2
GAMBLING 0 0 0 0 0 0 0 0 0 0 0 0 0 0 0 0 0 0 0	NARCOTIC DRUG												
OFFENSES AGAINST FAMILY  12 0 0 12 24 0 3 27 7 0 0 7 DRIVING UNDER THE INFLUENCE 100 0 0 100 265 8 1 274 81 3 0 84 LIQUOR LAWS 3 0 0 0 3 5 0 0 0 5 2 0 0 0 2 DRUNKENNESS 2 6 0 0 0 2 6 247 6 6 6 259 2 6 1 0 27 DISORDERLY CONDUCT 17 2 1 20 106 7 6 119 12 0 0 12 ALL OTHER OFFENSES (EXCEPT TRAFFIC) 45 1 0 46 204 15 4 223 36 2 1 39 CURFEW & LOITERING LAW VIOLATIONS 0 0 0 0 0 0 0 0 0 0 0 0 0 0 0 0 0 0 0	LAWS	72	1	0	73	133	11	7	151	50	2	0	52
FAMILY	GAMBLING	0	0	0	0	0	0	0	0	0	0	0	0
DRIVING UNDER THE INFLUENCE         100         0         100         265         8         1         274         81         3         0         84           LIQUOR LAWS         3         0         0         3         5         0         0         5         2         0         0         2           DRUNKENNESS         26         0         0         26         247         6         6         259         26         1         0         27           DISORDERLY CONDUCT         17         2         1         20         106         7         6         119         12         0         0         12           ALL OTHER OFFENSES (EXCEPT TRAFFIC)         45         1         0         46         204         15         4         223         36         2         1         39           CURFEW & LOITERING LAW VIOLATIONS         0         <	OFFENSES AGAINST												
INFLUENCE	FAMILY	12	0	0	12	24	0	3	27	7	0	0	7
LIQUOR LAWS       3       0       0       3       5       0       0       5       2       0       0       2         DRUNKENNESS       26       0       0       26       247       6       6       259       26       1       0       27         DISORDERLY CONDUCT       17       2       1       20       106       7       6       119       12       0       0       12         ALL OTHER OFFENSES (EXCEPT TRAFFIC)       45       1       0       46       204       15       4       223       36       2       1       39         CURFEW & LOITERING LAW VIOLATIONS       0       <	DRIVING UNDER THE												
DRUNKENNESS         26         0         0         26         247         6         6         259         26         1         0         27           DISORDERLY CONDUCT         17         2         1         20         106         7         6         119         12         0         0         12           ALL OTHER OFFENSES (EXCEPT TRAFFIC)         45         1         0         46         204         15         4         223         36         2         1         39           CURFEW & LOITERING LAW VIOLATIONS         0 <td>INFLUENCE</td> <td>100</td> <td>0</td> <td>0</td> <td>100</td> <td>265</td> <td>8</td> <td>1</td> <td>274</td> <td>81</td> <td>3</td> <td>0</td> <td>84</td>	INFLUENCE	100	0	0	100	265	8	1	274	81	3	0	84
DISORDERLY CONDUCT         17         2         1         20         106         7         6         119         12         0         0         12           ALL OTHER OFFENSES (EXCEPT TRAFFIC)         45         1         0         46         204         15         4         223         36         2         1         39           CURFEW & LOITERING LAW VIOLATIONS         0 <td>LIQUOR LAWS</td> <td>3</td> <td>0</td> <td>0</td> <td>3</td> <td>5</td> <td>0</td> <td>0</td> <td>5</td> <td>2</td> <td>0</td> <td>0</td> <td></td>	LIQUOR LAWS	3	0	0	3	5	0	0	5	2	0	0	
CONDUCT         17         2         1         20         106         7         6         119         12         0         0         12           ALL OTHER OFFENSES (EXCEPT TRAFFIC)         45         1         0         46         204         15         4         223         36         2         1         39           CURFEW & LOITERING LAW VIOLATIONS         0	DRUNKENNESS	26	0	0	26	247	6	6	259	26	1	0	27
ALL OTHER OFFENSES (EXCEPT TRAFFIC) 45 1 0 46 204 15 4 223 36 2 1 39 CURFEW & LOITERING LAW VIOLATIONS 0 0 0 0 0 0 0 0 0 0 0 0 0 0 0 0 0 0 0													
(EXCEPT TRAFFIC)         45         1         0         46         204         15         4         223         36         2         1         39           CURFEW & LOITERING LAW VIOLATIONS         0	CONDUCT	17	2	1	20	106	7	6	119	12	0	0	12
CURFEW & LOITERING LAW VIOLATIONS         0	ALL OTHER OFFENSES												
LAW VIOLATIONS         0	,	45	1	0	46	204	15	4	223	36	2	1	39
RUNAWAYS         0         0         0         0         1         0         1         0         0         0         0           TOTAL FOR PART II CRIMES         432         15         7         454         1,623         75         48         1,746         328         17         5         350	CURFEW & LOITERING												
TOTAL FOR PART II CRIMES         432         15         7         454         1,623         75         48         1,746         328         17         5         350	LAW VIOLATIONS	0		0	0	0	0	0	0	0		0	0
PART II CRIMES         432         15         7         454         1,623         75         48         1,746         328         17         5         350	RUNAWAYS	0	0	0	0	0	1	0	1	0	0	0	0
	TOTAL FOR												
TOTAL CRIMES         465         22         7         494         1,815         93         57         1,965         355         24         5         384	PART II CRIMES	432	15	7	454	1,623	75	48	1,746	328	17	5	350
TOTAL CRIMES         465         22         7         494         1,815         93         57         1,965         355         24         5         384							<u></u>			<u></u>			
	TOTAL CRIMES	465	22	7	494	1,815	93	57	1,965	355	24	5	384

		MCCR	ACKEN			MCCRI	EARY			MCL	EAN	
PART I CRIMES	ADULT	JUV	UNK	TOTAL	ADULT	JUV	UNK	TOTAL	ADULT	JUV	UNK	TOTAL
MURDER	6	1	0	7	6	0	1	7	0	0	0	0
FORCIBLE RAPE	8	0	0	8	1	0	0	1	0	0	0	0
ROBBERY	17	6	2	25	6	0	0	6	0	0	0	0
AGGRAVATED												
ASSAULT	82	4	1	87	32	1	0	33	8	1	1	10
BURGLARY	43	25	0	68	34	11	2	47	3	3	0	6
LARCENY-THEFT	264	50	1	315	44	3	1	48	17	2	0	19
AUTO THEFT	15	1	0	16	17	6	0	23	1	0	0	1
ARSON	4	4	0	8	3	3	1	7	2	0	0	2
TOTAL FOR												
PART I CRIMES	439	91	4	534	143	24	5	172	31	6	1	38
	I.											
PART II CRIMES												
MANSLAUGHTER BY												
NEGLIGENCE	0	0	0	0	0	0	0	0	0	0	0	0
OTHER ASSAULTS	516	43	0	559	191	10	9	210	26	3	1	30
FORGERY &												
COUNTERFEITING	51	4	0	55	14	0	1	15	9	0	0	9
FRAUD	367	4	5	376	61	0	6	67	44	0	3	47
EMBEZZLEMENT	14	0	0	14	1	0	1	2	0	0	0	0
STOLEN PROPERTY:												
BUYING, RECEIVING,												
POSSESSION	45	14	0	59	20	2	2	24	1	0	0	1
VANDALISM	46	19	4	69	19	5	1	25	9	2	0	11
WEAPONS: CARRYING,												
POSSESSION, ETC.	21	1	0	22	7	0	1	8	2	1	0	3
PROSTITUTION &												
COMMERCIALIZED												
VICE	0	0	0	0	0	0	0	0	0	0	0	0
SEX OFFENSES												
(EXCEPT RAPE &												
PROSTITUTION)	24	6	0	30	11	0	1	12	2	2	1	5
NARCOTIC DRUG												
LAWS	329	19	3	351	99	0	2	101	16	7	0	23
GAMBLING	0	0	0	0	0	0	0	0	0	0	0	0
OFFENSES AGAINST												
FAMILY	44	0	6	50	16	1	5	22	8	0	0	8
DRIVING UNDER THE												
INFLUENCE	795	10	1	806	215	4	2	221	54	0	0	54
LIQUOR LAWS	55	3	0	58	3	1	0	4	1	0	0	1
DRUNKENNESS	499	5	4	508	190	0	2	192	7	0	0	7
DISORDERLY												
CONDUCT	188	19	1	208	58	6	1	65	7	3	1	11
ALL OTHER OFFENSES												
( EXCEPT TRAFFIC)	423	40	9	472	96	3	7	106	20	1	0	21
CURFEW & LOITERING												
LAW VIOLATIONS	0	0	0	0	0	0	0	0	0	0	0	0
RUNAWAYS	0	11	0	11	0	8	0	8	0	0	0	0
TOTAL FOR												
PART II CRIMES	3,417	198	33	3,648	1,001	40	41	1,082	206	19	6	231
				,			. 1				-	
TOTAL CRIMES	3,856	289	37	4,182	1,144	64	46	1,254	237	25	7	269

		MAI	DISON			MAGO	FFIN			MAR	ION	
PART I CRIMES	ADULT	JUV	UNK	TOTAL	ADULT	JUV	UNK	TOTAL	ADULT	JUV	UNK	TOTAL
MURDER	8	0	1	9	2	0	0	2	1	0	0	1
FORCIBLE RAPE	5	1	0	6	4	0	0	4	0	0	0	0
ROBBERY	27	2	1	30	0	0	0	0	8	3	1	12
AGGRAVATED												
ASSAULT	64	3	4	71	16	1	2	19	50	2	3	55
BURGLARY	71	15	0	86	10	4	1	15	16	0	1	17
LARCENY-THEFT	243	39	8	290	34	4	1	39	30	4	2	36
AUTO THEFT	15	8	3	26	4	1	1	6	9	1	0	10
ARSON	4	1	0	5	0	0	0	0	0	0	0	0
TOTAL FOR												
PART I CRIMES	437	69	17	523	70	10	5	85	114	10	7	131
PART II CRIMES											1	
MANSLAUGHTER BY												
NEGLIGENCE	0	0	0	0	0	0	0	0	0	0	0	0
OTHER ASSAULTS	643	53	36	732	131	8	9	148	139	6	3	148
FORGERY &					_			_				
COUNTERFEITING	52 550	0	2	54	5	0	0	5	23	0	1	24
FRAUD	558	3	174	735	21	0	3	24	235	2	26	263
EMBEZZLEMENT	14	0	1	15	0	0	0	0	8	0	0	8
STOLEN PROPERTY:												
BUYING, RECEIVING,	92	10	4	105	0	0		1.5	1.4	0	0	1.4
POSSESSION VANDALISM	82 77	19	4	105 97	9	<u>0</u>	6	15 17	14 25	0	0 2	14 29
WEAPONS: CARRYING,	11	16	4	91	13	4	0	17	25		2	29
POSSESSION, ETC.	48	3	0	51	0	0	0	0	8	0	0	8
PROSTITUTION &	40	3	U	31	U	U	0	U	0	0	0	0
COMMERCIALIZED												
VICE	0	0	0	0	0	0	0	0	0	0	0	0
SEX OFFENSES	V	Ü	Ŭ	0	0	0	0	0	0	0	Ů	0
(EXCEPT RAPE &												
PROSTITUTION)	23	3	3	29	6	0	1	7	4	5	0	9
NARCOTIC DRUG												
LAWS	278	14	0	292	46	1	8	55	73	1	2	76
GAMBLING	0	0	0	0	0	0	0	0	2	0	5	7
OFFENSES AGAINST		-		Ü		Ŭ		-				,
FAMILY	39	1	1	41	7	0	1	8	15	0	2	17
DRIVING UNDER THE					-				-	-		
INFLUENCE	1,014	18	17	1,049	137	1	1	139	231	4	3	238
LIQUOR LAWS	193	5	4	202	8	1	0	9	39	2	1	42
DRUNKENNESS	971	6	12	989	170	1	14	185	218	1	10	229
DISORDERLY												
CONDUCT	566	37	32	635	29	2	2	33	34	2	2	38
ALL OTHER OFFENSES												
( EXCEPT TRAFFIC)	538	23	31	592	47	4	1	52	80	3	2	85
CURFEW & LOITERING												
LAW VIOLATIONS	0	0	0	0	0	0	0	0	0	0	0	0
RUNAWAYS	0	7	0	7	0	2	0	2	0	1	0	1
TOTAL FOR				_								
PART II CRIMES	5,096	208	321	5,625	629	24	46	699	1,148	29	59	1,236
TOTAL CRIMES	5,533	277	338	6,148	699	34	51	784	1,262	39	66	1,367
TOTAL CRIMES	2,233	411	220	0,140	079	54	JI	704	1,404	33	00	1,507

		MARS	SHALL			MAR	TIN			MAS	SON	
PART I CRIMES	ADULT	JUV	UNK	TOTAL	ADULT	JUV	UNK	TOTAL	ADULT	JUV	UNK	TOTAL
MURDER	2	0	0	2	3	0	0	3	0	0	0	0
FORCIBLE RAPE	3	0	0	3	0	0	2	2	2	0	0	2
ROBBERY	2	0	0	2	2	0	1	3	6	7	0	13
AGGRAVATED												
ASSAULT	26	6	2	34	17	1	4	22	18	0	1	19
BURGLARY	10	4	4	18	5	3	2	10	13	3	0	16
LARCENY-THEFT	52	15	1	68	21	2	2	25	63	4	0	67
AUTO THEFT	9	2	0	11	4	3	2	9	2	0	1	3
ARSON	3	1	1	5	0	0	3	3	0	0	0	0
TOTAL FOR												
PART I CRIMES	107	28	8	143	52	9	16	77	104	14	2	120
												-
PART II CRIMES												
MANSLAUGHTER BY												
NEGLIGENCE	0	0	0	0	0	0	0	0	0	0	0	0
OTHER ASSAULTS	170	12	5	187	96	1	3	100	136	9	4	149
FORGERY &												
COUNTERFEITING	10	2	5	17	1	0	0	1	17	0	1	18
FRAUD	291	1	9	301	20	0	1	21	244	1	13	258
EMBEZZLEMENT	11	0	4	15	1	0	0	1	2	0	0	2
STOLEN PROPERTY:												
BUYING, RECEIVING,												
POSSESSION	11	3	2	16	6	0	0	6	10	1	0	11
VANDALISM	9	4	0	13	2	2	0	4	22	4	0	26
WEAPONS: CARRYING,												
POSSESSION, ETC.	11	1	0	12	2	0	0	2	12	0	1	13
PROSTITUTION &												
COMMERCIALIZED												
VICE	0	0	0	0	0	0	0	0	0	0	0	0
SEX OFFENSES												
(EXCEPT RAPE &												
PROSTITUTION)	13	2	3	18	1	1	3	5	8	3	0	11
NARCOTIC DRUG												
LAWS	95	19	2	116	25	1	1	27	93	12	4	109
GAMBLING	0	0	0	0	0	0	0	0	0	0	0	0
OFFENSES AGAINST												
FAMILY	57	1	3	61	5	0	0	5	37	1	1	39
DRIVING UNDER THE												
INFLUENCE	290	5	1	296	119	1	1	121	158	6	1	165
LIQUOR LAWS	1	0	0	1	0	0	0	0	16	1	2	19
DRUNKENNESS	93	1	0	94	135	1	2	138	126	4	2	132
DISORDERLY												
CONDUCT	38	4	2	44	18	0	1	19	90	7	6	103
ALL OTHER OFFENSES												
( EXCEPT TRAFFIC)	114	9	12	135	35	0	3	38	56	1	3	60
CURFEW & LOITERING												
LAW VIOLATIONS	0	0	0	0	0	0	0	0	0	0	0	0
RUNAWAYS	0	3	0	3	0	2	0	2	0	0	0	0
TOTAL FOR												
PART II CRIMES	1,214	67	48	1,329	466	9	15	490	1,027	50	38	1,115
							-				· <u></u> -	
TOTAL CRIMES	1,321	95	56	1,472	518	18	31	567	1,131	64	40	1,235

		ME	ADE			MENI	FEE			MER	CER	
PART I CRIMES	ADULT	JUV	UNK	TOTAL	ADULT	JUV	UNK	TOTAL	ADULT	JUV	UNK	TOTAL
MURDER	1	0	0	1	0	0	0	0	1	0	0	1
FORCIBLE RAPE	6	0	0	6	1	0	0	1	4	1	0	5
ROBBERY	4	1	0	5	0	0	0	0	2	0	1	3
AGGRAVATED												
ASSAULT	20	0	0	20	9	0	0	9	19	0	0	19
BURGLARY	11	8	0	19	1	4	0	5	19	6	0	25
LARCENY-THEFT	38	2	1	41	3	2	0	5	36	6	1	43
AUTO THEFT	7	5	0	12	4	3	0	7	12	0	0	12
ARSON	3	0	0	3	2	0	0	2	0	0	0	0
TOTAL FOR												
PART I CRIMES	90	16	1	107	20	9	0	29	93	13	2	108
									, ,			200
PART II CRIMES												
MANSLAUGHTER BY												
NEGLIGENCE	1	0	0	1	0	0	0	0	0	0	0	0
OTHER ASSAULTS	153	14	1	168	53	4	1	58	149	12	0	161
FORGERY &	100		-	100			-	20	1.7		, j	101
COUNTERFEITING	11	0	0	11	2	3	1	6	16	0	0	16
FRAUD	314	1	11	326	9	0	1	10	183	0	1	184
EMBEZZLEMENT	4	0	1	5	1	0	0	1	6	0	1	7
STOLEN PROPERTY:			-		-		Ů	-			-	,
BUYING, RECEIVING,												
POSSESSION	10	2	0	12	2	0	0	2	6	0	2	8
VANDALISM	22	12	0	34	8	0	1	9	14	1	0	15
WEAPONS: CARRYING,	22	12	Ü	34	0	0	1		1.7	1	Ů	13
POSSESSION, ETC.	2	0	0	2	2	0	0	2	3	1	0	4
PROSTITUTION &		0	0			0	Ů		3	1	Ů	
COMMERCIALIZED												
VICE	0	0	0	0	0	0	0	0	0	0	0	0
SEX OFFENSES	· ·	U	Ü	U	U	0	Ŭ	U	V	0	Ü	- O
(EXCEPT RAPE &												
PROSTITUTION)	13	1	0	14	3	0	0	3	2	1	0	3
NARCOTIC DRUG	10	-	Ü						_	-		
LAWS	69	5	0	74	31	0	0	31	54	2	0	56
GAMBLING	0	0	0	0	0	0	0	0	0	0	0	0
OFFENSES AGAINST		U	Ü	0	- U	0	Ü	Ü	Ü		Ü	
FAMILY	105	0	1	106	4	0	2	6	44	0	2	46
DRIVING UNDER THE	103	Ü	-	100	'	0		Ü				10
INFLUENCE	323	5	0	328	66	0	0	66	180	6	1	187
LIQUOR LAWS	24	3	0	27	2	0	0	2	13	1	0	14
DRUNKENNESS	45	1	0	46	16	0	0	16	117	1	3	121
DISORDERLY	7.7	1	U	70	10	0	0	10	11/	1	3	121
CONDUCT	49	1	2	52	13	2	0	15	64	2	1	67
ALL OTHER OFFENSES	77	1		32	13			13	0-7		1	07
(EXCEPT TRAFFIC)	59	4	0	63	14	1	0	15	61	6	2	69
CURFEW & LOITERING	57		Ŭ	- 03	1.1	1	Ŭ	13	01			0)
LAW VIOLATIONS	0	0	0	0	0	0	0	0	0	0	0	0
RUNAWAYS	0	1	0	1	0	0	0	0	0	3	0	3
TOTAL FOR	0	1	0	1	0	0		U	3	3	, J	3
PART II CRIMES	1,204	50	16	1,270	226	10	6	242	912	36	13	961
	1,207	50	10	1,270	220	10	<u> </u>	2.2	712	20	13	701
TOTAL CRIMES	1,294	66	17	1,377	246	19	6	271	1,005	49	15	1,069
TOTAL CHINED	-,	00	- /	2,077	2.10	17	9	2,1	2,005	.,	1.0	2,007

		MET	CALFE			MON	ROE		N	MONTG	OMER	Y
PART I CRIMES	ADULT	JUV	UNK	TOTAL	ADULT	JUV	UNK	TOTAL	ADULT	JUV	UNK	TOTAL
MURDER	2	0	0	2	2	0	0	2	0	0	0	0
FORCIBLE RAPE	0	0	0	0	2	1	1	4	4	0	0	4
ROBBERY	1	0	0	1	6	0	0	6	6	0	0	6
AGGRAVATED												
ASSAULT	13	0	0	13	5	0	0	5	14	3	1	18
BURGLARY	4	0	0	4	15	0	3	18	29	10	1	40
LARCENY-THEFT	9	2	2	13	24	1	3	28	67	14	2	83
AUTO THEFT	4	0	1	5	11	1	1	13	5	3	0	8
ARSON	0	0	0	0	0	0	0	0	0	0	0	0
TOTAL FOR												
PART I CRIMES	33	2	3	38	65	3	8	76	125	30	4	159
		ı										
PART II CRIMES												
MANSLAUGHTER BY												
NEGLIGENCE	0	0	0	0	0	0	0	0	0	0	0	0
OTHER ASSAULTS	83	9	1	93	99	4	3	106	109	23	3	135
FORGERY &	_											
COUNTERFEITING	4	0	0	4	18	0	2	20	23	2	0	25
FRAUD	12	0	4	16	12	1	6	19	385	0	130	515
EMBEZZLEMENT	3	0	1	4	2	0	0	2	5	0	0	5
STOLEN PROPERTY:												
BUYING, RECEIVING,												
POSSESSION	4	0	0	4	11	0	0	11	20	5	3	28
VANDALISM	15	1	1	17	9	0	1	10	14	4	2	20
WEAPONS: CARRYING,												
POSSESSION, ETC.	7	0	0	7	7	0	0	7	7	1	0	8
PROSTITUTION &												
COMMERCIALIZED												
VICE	0	0	0	0	0	0	0	0	0	0	0	0
SEX OFFENSES												
(EXCEPT RAPE &												
PROSTITUTION)	2	0	0	2	5	2	1	8	11	4	0	15
NARCOTIC DRUG												
LAWS	17	0	0	17	64	2	0	66	66	2	0	68
GAMBLING	0	0	0	0	0	0	0	0	0	0	0	0
OFFENSES AGAINST												
FAMILY	6	0	0	6	19	0	1	20	13	0	1	14
DRIVING UNDER THE												
INFLUENCE	63	1	0	64	70	0	0	70	236	4	2	242
LIQUOR LAWS	3	2	0	5	6	1	0	7	19	2	0	21
DRUNKENNESS	10	0	0	10	137	0	0	137	282	8	5	295
DISORDERLY												
CONDUCT	31	4	3	38	51	0	3	54	80	5	3	88
ALL OTHER OFFENSES												
( EXCEPT TRAFFIC)	21	0	0	21	76	1	1	78	66	17	9	92
CURFEW & LOITERING												
LAW VIOLATIONS	0	0	0	0	0	0	0	0	0	0	0	0
RUNAWAYS	0	1	0	1	0	2	0	2	0	12	0	12
TOTAL FOR												
PART II CRIMES	281	18	10	309	586	13	18	617	1,336	89	158	1,583
						<u></u>			<u></u>			
TOTAL CRIMES	314	20	13	347	651	16	26	693	1,461	119	162	1,742

		MOI	RGAN			MUHLE	NBERG	1		NEL	SON	
PART I CRIMES	ADULT	JUV	UNK	TOTAL	ADULT	JUV	UNK	TOTAL	ADULT	JUV	UNK	TOTAL
MURDER	0	0	0	0	0	0	0	0	1	0	0	1
FORCIBLE RAPE	1	0	0	1	1	0	0	1	5	1	0	6
ROBBERY	0	0	0	0	1	2	0	3	9	4	0	13
AGGRAVATED												
ASSAULT	6	3	0	9	39	2	0	41	24	1	1	26
BURGLARY	2	3	0	5	19	13	2	34	23	9	0	32
LARCENY-THEFT	8	4	1	13	132	14	3	149	77	12	1	90
AUTO THEFT	3	2	0	5	12	2	0	14	5	5	0	10
ARSON	1	0	0	1	0	0	0	0	1	0	0	1
TOTAL FOR												
PART I CRIMES	21	12	1	34	204	33	5	242	145	32	2	179
		•						•				
PART II CRIMES												
MANSLAUGHTER BY												
NEGLIGENCE	0	0	0	0	0	0	0	0	0	0	0	0
OTHER ASSAULTS	78	5	2	85	273	14	8	295	286	21	4	311
FORGERY &												
COUNTERFEITING	0	1	0	1	23	0	2	25	24	0	0	24
FRAUD	88	1	20	109	198	0	19	217	695	0	19	714
EMBEZZLEMENT	3	0	0	3	3	0	1	4	10	0	0	10
STOLEN PROPERTY:												
BUYING, RECEIVING,												
POSSESSION	3	0	0	3	18	3	0	21	5	0	0	5
VANDALISM	3	4	0	7	24	3	1	28	40	3	1	44
WEAPONS: CARRYING,												
POSSESSION, ETC.	4	1	0	5	13	0	0	13	12	0	0	12
PROSTITUTION &												
COMMERCIALIZED												
VICE	0	0	0	0	0	0	0	0	0	0	0	0
SEX OFFENSES												
(EXCEPT RAPE &												
PROSTITUTION)	3	1	0	4	10	2	1	13	23	4	0	27
NARCOTIC DRUG												
LAWS	77	5	0	82	150	7	2	159	185	6	5	196
GAMBLING	0	0	0	0	2	0	3	5	0	0	0	0
OFFENSES AGAINST	• •			•								
FAMILY	28	0	1	29	24	0	0	24	25	0	0	25
DRIVING UNDER THE	400				2-1		_	• • •	• • •			• • •
INFLUENCE	123	4	0	127	254	3	2	259	284	9	1	294
LIQUOR LAWS	9	4	0	13	12	3	3	18	38	1	0	39
DRUNKENNESS	59	6	0	65	136	2	2	140	229	3	3	235
DISORDERLY	4.4		4	10	0.5	_	_	110	70	_		0.4
CONDUCT	11	6	1	18	96	9	5	110	78	5	1	84
ALL OTHER OFFENSES	F 1	0		(1	201	4	11	226	100	ے		100
(EXCEPT TRAFFIC)	51	8	2	61	321	4	11	336	123	5	1	129
CURFEW & LOITERING	_	0		0	_	_		0	_	0		0
LAW VIOLATIONS	0	0	0	0	0	0	0	0	0	7	0	0
RUNAWAYS	0	0	0	0	0	3	0	3	0	1	0	7
TOTAL FOR	E 40	4.0	26	(10	1 557	50	<b>CO</b>	1.670	2.057	<i>- A</i>	25	2.156
PART II CRIMES	540	46	26	612	1,557	53	60	1,670	2,057	64	35	2,156
TOTAL CRIMES	EC1	58	27	(1)	1,761	86	(=	1.012	2 202	06	37	2 225
TOTAL CRIMES	561	38	21	646	1,/01	80	65	1,912	2,202	96	3/	2,335

		NICH	IOLAS			OHI	(O			OLDI	HAM	
PART I CRIMES	ADULT	JUV	UNK	TOTAL	ADULT	JUV	UNK	TOTAL	ADULT	JUV	UNK	TOTAL
MURDER	0	0	0	0	2	0	0	2	0	0	0	0
FORCIBLE RAPE	0	0	0	0	2	0	0	2	5	0	0	5
ROBBERY	0	0	0	0	2	0	0	2	4	5	0	9
AGGRAVATED												
ASSAULT	4	0	0	4	18	2	0	20	26	3	2	31
BURGLARY	4	2	0	6	24	0	0	24	14	7	2	23
LARCENY-THEFT	8	0	1	9	40	3	1	44	75	13	1	89
AUTO THEFT	2	1	0	3	6	4	0	10	4	3	0	7
ARSON	0	0	0	0	6	0	0	6	1	0	0	1
TOTAL FOR												
PART I CRIMES	18	3	1	22	100	9	1	110	129	31	5	165
PART II CRIMES												
MANSLAUGHTER BY												
NEGLIGENCE	0	0	0	0	0	0	0	0	0	0	0	0
OTHER ASSAULTS	27	2	4	33	129	13	3	145	112	11	6	129
FORGERY &												
COUNTERFEITING	3	0	0	3	20	1	0	21	6	0	0	6
FRAUD	68	0	26	94	143	1	11	155	175	3	130	308
EMBEZZLEMENT	0	0	0	0	1	0	2	3	0	0	0	0
STOLEN PROPERTY:												
BUYING, RECEIVING,												
POSSESSION	3	0	0	3	14	1	0	15	19	3	0	22
VANDALISM	5	0	0	5	13	0	0	13	5	1	1	7
WEAPONS: CARRYING,												
POSSESSION, ETC.	0	0	0	0	10	1	1	12	10	0	0	10
PROSTITUTION &												
COMMERCIALIZED												
VICE	0	0	0	0	0	0	0	0	0	0	0	0
SEX OFFENSES												
(EXCEPT RAPE &												
PROSTITUTION)	4	0	0	4	11	2	0	13	7	4	0	11
NARCOTIC DRUG												
LAWS	29	2	0	31	113	4	1	118	114	5	0	119
GAMBLING	0	0	0	0	0	0	0	0	0	0	0	0
OFFENSES AGAINST												
FAMILY	7	0	1	8	16	0	1	17	91	0	3	94
DRIVING UNDER THE												
INFLUENCE	66	0	0	66	148	2	0	150	230	17	0	247
LIQUOR LAWS	12	1	0	13	5	3	0	8	9	0	0	9
DRUNKENNESS	30	4	1	35	58	0	0	58	83	1	1	85
DISORDERLY												
CONDUCT	16	1	2	19	12	2	2	16	24	1	2	27
ALL OTHER OFFENSES												
( EXCEPT TRAFFIC)	24	1	0	25	97	3	5	105	70	6	6	82
CURFEW & LOITERING												
LAW VIOLATIONS	0	0	0	0	0	0	0	0	0	0	0	0
RUNAWAYS	0	0	0	0	0	7	0	7	0	0	0	0
TOTAL FOR												
PART II CRIMES	294	11	34	339	790	40	26	856	955	52	149	1,156
						1			انددو		41	
TOTAL CRIMES	312	14	35	361	890	49	27	966	1,084	83	154	1,321

		OV	VEN			OWSI	LEY			PENDL	ETON	
PART I CRIMES	ADULT	JUV	UNK	TOTAL	ADULT	JUV	UNK	TOTAL	ADULT	JUV	UNK	TOTAL
MURDER	5	0	1	6	1	0	0	1	0	0	0	0
FORCIBLE RAPE	0	1	0	1	2	0	0	2	5	0	1	6
ROBBERY	0	0	0	0	0	0	0	0	0	0	0	0
AGGRAVATED												
ASSAULT	3	0	0	3	19	0	1	20	5	0	0	5
BURGLARY	11	12	1	24	13	10	0	23	9	9	0	18
LARCENY-THEFT	8	4	1	13	25	0	1	26	9	2	0	11
AUTO THEFT	1	1	0	2	8	0	0	8	1	1	1	3
ARSON	2	0	0	2	1	0	0	1	2	0	0	2
TOTAL FOR												
PART I CRIMES	30	18	3	51	69	10	2	81	31	12	2	45
DADE H CDD (EG												
PART II CRIMES												
MANSLAUGHTER BY	1	0	0	1	0	0	0	0	0	0	0	0
NEGLIGENCE	55	0	0	1	0	0	0	0	0	0 15	0	0
OTHER ASSAULTS	55	11	5	71	54	4	6	64	82	15	4	101
FORGERY &	2	0	0	2	0	0	0	0	2	0	0	2
COUNTERFEITING	2 87	0	0	2	8	0	0	8	2	0	0	2
FRAUD		0	35	122	17	0	2	19	55	0	13	68
EMBEZZLEMENT	1	0	1	2	1	0	0	1	0	0	0	0
STOLEN PROPERTY:												
BUYING, RECEIVING,		0	0		_	0	2	-			0	10
POSSESSION	6	0	0	6	5	3	2	7	11	1	0	12
VANDALISM	8	3	1	12	12	3	2	17	8	5	0	13
WEAPONS: CARRYING,	7	0	0	7	_	0	0	_	4	0	1	_
POSSESSION, ETC.	7	0	0	7	5	0	0	5	4	0	1	5
PROSTITUTION &												
COMMERCIALIZED	0	0	0	0	0	0	0	0	0	0	0	0
VICE	0	U	U	0	0	0	0	0	0	0	0	0
SEX OFFENSES												
(EXCEPT RAPE & PROSTITUTION)	2	6	0	8	0	0	0	0	5	0	0	5
· ·		0	U	0	U	U	U	U	3	U	U	3
NARCOTIC DRUG						,	_		•	_		2.4
LAWS	44	9	0	53	55	4	2	61	29	7	0	36
GAMBLING	0	0	1	1	0	0	0	0	0	0	0	0
OFFENSES AGAINST	<b>5</b> 0				4		0		22	0		22
FAMILY	53	0	2	55	4	0	0	4	32	0	0	32
DRIVING UNDER THE	70	0		70	0.1	0	1	02	100	٦		100
INFLUENCE	73	0	0	73	91	0	1	92	120	2	0	122
LIQUOR LAWS	20	4	0	6	9	0	0	9	10	0	0	10
DRUNKENNESS	29	0	1	30	231	1	4	236	87	3	2	92
DISORDERLY	25		_	2.4	25		_	40	1	ء ا	4	21
CONDUCT	27	7	0	34	37	0	6	43	15	2	4	21
ALL OTHER OFFENSES	50		2	<i></i>	40		1.4	C.4	F 4	2		<i>-</i> 4
(EXCEPT TRAFFIC)	53	9	3	65	49	1	14	64	51	3	0	54
CURFEW & LOITERING		0	0	0		0		0		0		0
LAW VIOLATIONS	0	0	0	0	0	0	0	0	0	0	0	0
RUNAWAYS	0	1	0	1	0	0	0	0	0	1	0	1
TOTAL FOR	450	50	40	540	<i>57</i> 0	10	20	(20)	511	20	24	574
PART II CRIMES	450	50	49	549	578	13	39	630	511	39	24	574
TOTAL CRIMES	480	68	52	600	647	23	41	711	542	51	26	619
TOTAL CRIMES	<del>1</del> 00	00	34	000	0+7	23	71	/ 11	574	J 1	20	017

		PE	RRY			PIK	Œ			POW	ELL	
PART I CRIMES	ADULT	JUV	UNK	TOTAL	ADULT	JUV	UNK	TOTAL	ADULT	JUV	UNK	TOTAL
MURDER	3	0	0	3	8	2	1	11	1	0	1	2
FORCIBLE RAPE	8	5	1	14	9	0	1	10	2	1	0	3
ROBBERY	6	0	0	6	2	1	0	3	1	0	0	1
AGGRAVATED												
ASSAULT	55	2	3	60	56	0	8	64	18	0	1	19
BURGLARY	62	13	1	76	49	10	5	64	25	8	5	38
LARCENY-THEFT	164	11	1	176	263	30	57	350	41	9	6	56
AUTO THEFT	20	1	3	24	10	3	10	23	6	2	0	8
ARSON	1	3	0	4	7	0	2	9	0	1	0	1
TOTAL FOR												
PART I CRIMES	319	35	9	363	404	46	84	534	94	21	13	128
	I.	I	1				•				l l	
PART II CRIMES												
MANSLAUGHTER BY												
NEGLIGENCE	0	0	0	0	1	0	0	1	0	0	0	0
OTHER ASSAULTS	326	43	15	384	618	57	456	1,131	123	26	12	161
FORGERY &												
COUNTERFEITING	29	0	1	30	23	0	9	32	10	0	4	14
FRAUD	84	0	5	89	73	1	387	461	78	0	11	89
EMBEZZLEMENT	6	1	1	8	8	0	29	37	10	0	4	14
STOLEN PROPERTY:												
BUYING, RECEIVING,												
POSSESSION	39	2	0	41	22	5	5	32	9	0	2	11
VANDALISM	38	9	1	48	46	9	48	103	16	3	3	22
WEAPONS: CARRYING,												
POSSESSION, ETC.	12	1	0	13	24	1	0	25	9	0	0	9
PROSTITUTION &												
COMMERCIALIZED												
VICE	1	0	0	1	1	0	0	1	0	0	0	0
SEX OFFENSES												
(EXCEPT RAPE &												
PROSTITUTION)	21	5	1	27	8	0	7	15	5	2	3	10
NARCOTIC DRUG												
LAWS	200	10	6	216	212	10	5	227	157	9	3	169
GAMBLING	8	0	0	8	0	0	0	0	0	0	0	0
OFFENSES AGAINST												
FAMILY	47	0	2	49	78	1	10	89	32	0	3	35
DRIVING UNDER THE												
INFLUENCE	421	7	4	432	679	16	3	698	201	2	0	203
LIQUOR LAWS	21	5	0	26	43	5	3	51	14	0	0	14
DRUNKENNESS	682	12	11	705	716	7	15	738	293	2	2	297
DISORDERLY												
CONDUCT	149	10	5	164	103	12	82	197	57	3	5	65
ALL OTHER OFFENSES									_			
(EXCEPT TRAFFIC)	141	5	9	155	265	9	167	441	80	3	7	90
CURFEW & LOITERING	_		_		_					٠		
LAW VIOLATIONS	0	0	0	0	0	0	0	0	0	0	0	0
RUNAWAYS	0	8	0	8	0	7	0	7	0	0	0	0
TOTAL FOR												
PART II CRIMES	2,225	118	61	2,404	2,920	140	1,226	4,286	1,094	50	59	1,203
TOTAL OPENING	2511	150	70	2.767	2 224	100	1 210	4.000	1 100	71	70	1 221
TOTAL CRIMES	2,544	153	70	2,767	3,324	186	1,310	4,820	1,188	71	72	1,331

		PUI.	ASKI			ROBER	TSON			ROCKC	ASTLE	,
PART I CRIMES	ADULT	JUV	UNK	TOTAL	ADULT	JUV	UNK	TOTAL	ADULT	JUV	UNK	TOTAL
MURDER	3	0	0	3	0	0	0	0	2	0	0	2
FORCIBLE RAPE	1	0	0	1	0	0	0	0	1	0	0	1
ROBBERY	7	0	0	7	0	0	0	0	0	0	0	0
AGGRAVATED												
ASSAULT	46	3	0	49	1	0	0	1	15	1	1	17
BURGLARY	50	10	0	60	1	1	0	2	10	5	0	15
LARCENY-THEFT	182	19	0	201	3	1	0	4	26	3	0	29
AUTO THEFT	20	3	0	23	0	0	0	0	9	0	0	9
ARSON	9	1	0	10	0	0	0	0	0	0	0	0
TOTAL FOR												
PART I CRIMES	318	36	0	354	5	2	0	7	63	9	1	73
	•	•					•	•				
PART II CRIMES												
MANSLAUGHTER BY												
NEGLIGENCE	0	0	0	0	0	0	0	0	0	0	0	0
OTHER ASSAULTS	303	24	2	329	7	0	0	7	149	12	8	169
FORGERY &												
COUNTERFEITING	29	1	0	30	0	0	0	0	15	0	2	17
FRAUD	603	0	26	629	10	0	0	10	15	0	9	24
EMBEZZLEMENT	16	0	0	16	0	0	0	0	2	0	0	2
STOLEN PROPERTY:												
BUYING, RECEIVING,												
POSSESSION	54	5	0	59	0	0	0	0	19	0	0	19
VANDALISM	34	6	0	40	1	1	0	2	22	0	0	22
WEAPONS: CARRYING,												
POSSESSION, ETC.	25	0	1	26	1	0	0	1	14	0	0	14
PROSTITUTION &												
COMMERCIALIZED												
VICE	0	0	0	0	0	0	0	0	0	0	0	0
SEX OFFENSES												
(EXCEPT RAPE &	20		0	22		0	0				0	-
PROSTITUTION)	20	2	0	22	1	0	0	1	6	1	0	7
NARCOTIC DRUG												
LAWS	171	9	2	182	4	1	0	5	113	5	0	118
GAMBLING	0	0	0	0	0	0	0	0	0	0	0	0
OFFENSES AGAINST		_			_	_				_		
FAMILY	41	0	0	41	0	0	0	0	18	0	1	19
DRIVING UNDER THE				<b>-</b> 0.4					•04	_		• • • •
INFLUENCE	572	14	0	586	9	0	0	9	281	7	0	288
LIQUOR LAWS	32	0	0	32	0	0	0	0	17	0	1	18
DRUNKENNESS	478	3	7	488	2	0	0	2	117	0	1	118
DISORDERLY	106	_	0	111	_	0	0	~	40	~	4	40
CONDUCT	106	5	0	111	5	0	0	5	40	5	4	49
ALL OTHER OFFENSES	201	0	_	215	10		0	12	107		10	100
(EXCEPT TRAFFIC)	301	9	5	315	12	0	0	12	107	6	10	123
CURFEW & LOITERING		0	0	0	Λ.	0	0	0	0	0	0	0
LAW VIOLATIONS RUNAWAYS	0	10	0	10	0	0	0	0	0	0	0	0
TOTAL FOR	U	10	U	10	0	0	U	0	U	U	U	U
PART II CRIMES	2,785	88	43	2,916	52	2	0	54	935	36	36	1,007
I ART II CRIMES	2,703	00	43	2,910	32		U	54	733	30	30	1,007
TOTAL CRIMES	3,103	124	43	3,270	57	4	0	61	998	45	37	1,080
TOTAL CRIVIES	3,103	124	43	3,470	31	4	U	UI	770	43	31	1,000

	ROWAN					RUSS	ELL			SCC	TT	
PART I CRIMES	ADULT	JUV	UNK	TOTAL	ADULT	JUV	UNK	TOTAL	ADULT	JUV	UNK	TOTAL
MURDER	2	0	0	2	1	0	0	1	3	0	0	3
FORCIBLE RAPE	2	0	0	2	2	0	0	2	11	0	0	11
ROBBERY	0	0	0	0	1	0	0	1	7	0	0	7
AGGRAVATED												
ASSAULT	8	1	0	9	46	2	0	48	34	4	0	38
BURGLARY	6	0	0	6	16	8	0	24	41	12	4	57
LARCENY-THEFT	26	3	0	29	60	9	4	73	116	20	4	140
AUTO THEFT	3	3	0	6	10	2	1	13	9	3	0	12
ARSON	1	0	1	2	2	0	0	2	0	2	0	2
TOTAL FOR								_				
PART I CRIMES	48	7	1	56	138	21	5	164	221	41	8	270
THE TOTAL PROPERTY.		,	-	20	100			10.			Ü	2,0
PART II CRIMES												
MANSLAUGHTER BY												
NEGLIGENCE	0	0	0	0	0	0	0	0	0	0	0	0
OTHER ASSAULTS	97	13	7	117	153	5	4	162	279	25	7	311
FORGERY &						,						
COUNTERFEITING	8	0	1	9	10	0	1	11	43	1	2	46
FRAUD	127	0	25	152	143	0	6	149	317	0	89	406
EMBEZZLEMENT	5	0	1	6	3	0	1	4	14	2	1	17
STOLEN PROPERTY:		Ü		Ŭ		Ŭ	-					17
BUYING, RECEIVING,												
POSSESSION	33	3	0	36	9	1	1	11	51	7	2	60
VANDALISM	17	0	1	18	21	0	0	21	21	8	1	30
WEAPONS: CARRYING,												
POSSESSION, ETC.	15	1	0	16	9	1	0	10	24	0	2	26
PROSTITUTION &					-			-				
COMMERCIALIZED												
VICE	0	0	0	0	0	0	0	0	0	0	0	0
SEX OFFENSES								-				
(EXCEPT RAPE &												
PROSTITUTION)	9	0	1	10	6	3	2	11	16	7	1	24
NARCOTIC DRUG												
LAWS	170	2	3	175	106	3	2	111	224	9	4	237
GAMBLING	0	0	0	0	0	0	0	0	4	0	0	4
OFFENSES AGAINST	· ·	U	Ü	U	U	0	0	0		0	Ŭ	7
FAMILY	18	0	2	20	33	1	5	39	81	1	5	87
DRIVING UNDER THE	10								01	-		0,
INFLUENCE	328	7	2	337	193	9	1	203	291	1	5	297
LIQUOR LAWS	43	4	2	49	7	0	0	7	26	1	0	27
DRUNKENNESS	218	4	4	226	237	3	3	243	181	6	3	190
DISORDERLY	210	7		220	231	3	3	213	101		3	170
CONDUCT	58	0	4	62	74	3	0	77	114	10	7	131
ALL OTHER OFFENSES	30	U	•	02	, ,		0	, ,	11.	10	,	131
(EXCEPT TRAFFIC)	64	2	21	87	100	3	10	113	148	12	7	167
CURFEW & LOITERING	0.1			0,	100	3	10	113	110	12		107
LAW VIOLATIONS	0	0	0	0	0	0	0	0	0	0	0	0
RUNAWAYS	0	2	0	2	0	2	0	2	0	3	0	3
TOTAL FOR	0		J	2	3		J		3	3		3
PART II CRIMES	1,210	38	74	1,322	1,104	34	36	1,174	1,834	93	136	2,063
	-,210	23		-,022	-,		23	-,-,	-,001	,5	-200	2,000
TOTAL CRIMES	1,258	45	75	1,378	1,242	55	41	1,338	2,055	134	144	2,333
	1,230		, 5	2,570	-,	55	1.2	1,550	2,000	151	- 11	2,555

		SHE	ELBY			SIMP	SON			SPEN	CER	
PART I CRIMES	ADULT	JUV	UNK	TOTAL	ADULT	JUV	UNK	TOTAL	ADULT	JUV	UNK	TOTAL
MURDER	0	0	1	1	1	0	0	1	0	0	0	0
FORCIBLE RAPE	6	0	0	6	7	1	0	8	0	0	0	0
ROBBERY	6	0	0	6	7	0	0	7	0	0	0	0
AGGRAVATED												
ASSAULT	26	0	2	28	16	3	0	19	9	0	2	11
BURGLARY	26	4	2	32	23	0	0	23	6	6	3	15
LARCENY-THEFT	96	9	2	107	41	7	1	49	2	1	0	3
AUTO THEFT	6	2	0	8	7	4	0	11	0	0	0	0
ARSON	2	0	0	2	2	1	0	3	0	0	0	0
TOTAL FOR												
PART I CRIMES	168	15	7	190	104	16	1	121	17	7	5	29
							I					
PART II CRIMES												
MANSLAUGHTER BY												
NEGLIGENCE	0	0	0	0	0	0	0	0	0	0	0	0
OTHER ASSAULTS	100	9	4	113	192	14	1	207	34	3	6	43
FORGERY &		-				•						
COUNTERFEITING	39	2	3	44	16	2	1	19	3	0	0	3
FRAUD	184	1	103	288	214	1	15	230	25	0	29	54
EMBEZZLEMENT	5	0	0	5	13	0	0	13	1	0	0	1
STOLEN PROPERTY:	3		U	3	13	U	U	13	1	0	0	1
BUYING, RECEIVING,												
POSSESSION	17	3	2	22	14	1	0	15	2	0	0	2
VANDALISM	15	6	1	22	22	1	0	23	10	1	0	11
	13	0	1	22	22	1	U	23	10	1	U	11
WEAPONS: CARRYING,	17		0	17	1.4	0	1	1.5	2	0	0	2
POSSESSION, ETC.	17	0	0	17	14	0	1	15	3	0	0	3
PROSTITUTION & COMMERCIALIZED												
VICE	0	0	0	0	0	0	0	0	0	0	0	0
SEX OFFENSES	0		U	U	0	U	U	U	U	U	U	0
(EXCEPT RAPE &												
PROSTITUTION)	8	3	3	14	7	1	0	8	2	0	0	2
NARCOTIC DRUG			3	- 1	,	-	0	0		Ů	Ü	
LAWS	125	10	5	140	133	2	3	138	22	1	3	26
GAMBLING	0	0	0	0	0	0	0	0	0	0	0	0
OFFENSES AGAINST						-						
FAMILY	45	0	2	47	23	0	0	23	12	0	4	16
DRIVING UNDER THE	13			1,	23	0	0	23	12	Ů	•	10
INFLUENCE	333	5	8	346	277	5	0	282	78	0	1	79
LIQUOR LAWS	13	1	0	14	6	0	0	6	1	0	0	1
DRUNKENNESS	267	2	36	305	110	1	0	111	43	0	3	46
DISORDERLY	207		23	303	110	1		111	.5			13
CONDUCT	53	4	2	59	35	2	0	37	15	0	6	21
ALL OTHER OFFENSES	33	7		39	33	2	U	31	13	U	0	21
(EXCEPT TRAFFIC)	115	5	23	143	91	3	3	97	23	4	6	33
CURFEW & LOITERING	113		23	173	71	3	3	71	23			33
LAW VIOLATIONS	0	0	0	0	0	0	0	0	0	0	0	0
RUNAWAYS	0	8	0	8	0	3	0	3	0	2	0	2
TOTAL FOR				3				3	<u> </u>			
PART II CRIMES	1,336	59	192	1,587	1,167	36	24	1,227	274	11	58	343
	1,550	37	1/2	1,507	1,107	50	2-1	1,227	21-1	11	50	343
TOTAL CRIMES	1,504	74	199	1,777	1,271	52	25	1,348	291	18	63	372
	-,501		-//	-,	- , <del></del> · ·			-,5.3	-/-		20	٥, -

		TAY	LOR			TOI	DD		TRIGG			
PART I CRIMES	ADULT	JUV	UNK	TOTAL	ADULT	JUV	UNK	TOTAL	ADULT	JUV	UNK	TOTAL
MURDER	2	0	0	2	1	0	0	1	1	0	0	1
FORCIBLE RAPE	1	1	1	3	0	1	1	2	0	0	0	0
ROBBERY	12	1	0	13	0	0	0	0	6	0	0	6
AGGRAVATED												
ASSAULT	36	1	1	38	11	2	0	13	10	5	0	15
BURGLARY	24	11	0	35	8	2	0	10	10	2	1	13
LARCENY-THEFT	130	23	0	153	20	0	1	21	16	3	2	21
AUTO THEFT	11	2	0	13	4	1	2	7	5	1	1	7
ARSON	0	0	0	0	4	0	0	4	0	0	0	0
TOTAL FOR							-				-	
PART I CRIMES	216	39	2	257	48	6	4	58	48	11	4	63
						-					<u> </u>	
PART II CRIMES												
MANSLAUGHTER BY												
NEGLIGENCE	0	0	0	0	0	0	0	0	0	0	0	0
OTHER ASSAULTS	86	16	0	102	54	2	1	57	82	6	0	88
FORGERY &												
COUNTERFEITING	11	1	0	12	12	0	2	14	4	0	0	4
FRAUD	309	0	20	329	67	1	7	75	118	0	3	121
EMBEZZLEMENT	2	0	0	2	1	0	0	1	5	0	1	6
STOLEN PROPERTY:												
BUYING, RECEIVING,												
POSSESSION	15	0	0	15	8	1	0	9	1	1	0	2
VANDALISM	17	2	1	20	8	1	0	9	17	5	0	22
WEAPONS: CARRYING,												
POSSESSION, ETC.	13	2	0	15	11	0	0	11	1	0	0	1
PROSTITUTION &												
COMMERCIALIZED												
VICE	0	0	0	0	0	0	0	0	0	0	0	0
SEX OFFENSES												
(EXCEPT RAPE &												
PROSTITUTION)	7	1	1	9	1	0	1	2	5	1	0	6
NARCOTIC DRUG												
LAWS	117	11	2	130	64	1	4	69	41	3	0	44
GAMBLING	0	0	0	0	0	0	0	0	0	0	0	0
OFFENSES AGAINST												
FAMILY	23	1	5	29	12	0	2	14	18	0	0	18
DRIVING UNDER THE												
INFLUENCE	242	12	2	256	116	7	1	124	154	3	0	157
LIQUOR LAWS	42	5	0	47	5	0	0	5	12	0	0	12
DRUNKENNESS	246	9	2	257	53	3	1	57	25	1	0	26
DISORDERLY												
CONDUCT	50	2	0	52	18	1	0	19	33	2	1	36
ALL OTHER OFFENSES												
( EXCEPT TRAFFIC)	128	9	7	144	34	0	1	35	46	7	0	53
CURFEW & LOITERING												
LAW VIOLATIONS	0	0	0	0	0	0	0	0	0	0	0	0
RUNAWAYS	0	0	0	0	0	1	0	1	0	0	0	0
TOTAL FOR												
PART II CRIMES	1,308	71	40	1,419	464	18	20	502	562	29	5	596
TOTAL CRIMES	1,524	110	42	1,676	512	24	24	560	610	40	9	659

		TRI	MBLE			UNI	ON		WARREN			
PART I CRIMES	ADULT	JUV	UNK	TOTAL	ADULT	JUV	UNK	TOTAL	ADULT	JUV	UNK	TOTAL
MURDER	3	0	1	4	2	0	0	2	4	0	0	4
FORCIBLE RAPE	2	0	0	2	5	0	0	5	6	4	0	10
ROBBERY	0	0	0	0	3	0	0	3	49	3	0	52
AGGRAVATED												
ASSAULT	3	1	0	4	23	3	0	26	88	8	2	98
BURGLARY	5		1	16	15	4	0	19	103	20	1	124
LARCENY-THEFT	9	2	1	12	70	10	2	82	392	61	15	468
AUTO THEFT	0		0	2	2	2	0	4	19	6	0	25
ARSON	2	0	0	2	0	0	0	0	6	1	0	7
TOTAL FOR												
PART I CRIMES	24	15	3	42	120	19	2	141	667	103	18	788
	•											
PART II CRIMES												
MANSLAUGHTER BY												
NEGLIGENCE	0	0	0	0	0	0	0	0	0	0	0	0
OTHER ASSAULTS	21	4	5	30	140	13	4	157	649	37	49	735
FORGERY &												
COUNTERFEITING	3	0	0	3	15	0	0	15	80	0	4	84
FRAUD	12	0	11	23	130	0	46	176	514	2	78	594
EMBEZZLEMENT	0	0	0	0	4	0	0	4	8	0	4	12
STOLEN PROPERTY:												
BUYING, RECEIVING,												
POSSESSION	3	1	0	4	7	3	0	10	99	7	0	106
VANDALISM	0	1	1	2	9	0	0	9	57	8	7	72
WEAPONS: CARRYING,												
POSSESSION, ETC.	0	0	0	0	7	0	0	7	56	2	1	59
PROSTITUTION &												
COMMERCIALIZED	_	_			_				_	_	_	_
VICE	0	0	0	0	0	0	0	0	3	0	0	3
SEX OFFENSES												
(EXCEPT RAPE &	1	2	0	2	4	2	0		27	4		22
PROSTITUTION)	1	2	0	3	4	2	0	6	27	4	2	33
NARCOTIC DRUG												
LAWS	6	1	0	7	61	8	1	70	570	23	10	603
GAMBLING	0	0	0	0	0	0	0	0	2	0	0	2
OFFENSES AGAINST												
FAMILY	8	0	1	9	9	0	0	9	131	0	6	137
DRIVING UNDER THE	0.2			0.4	1.55		0	1.71	1.465	2.2		1.406
INFLUENCE	82	0	2	84	157	4	0	161	1,467	23	6	1,496
LIQUOR LAWS	21	0	1	3	21	1	0	22	147	4	3	154
DRUNKENNESS	21	1	2	24	59	0	1	60	1,089	3	22	1,114
DISORDERLY	2			,	40	ء ا	1	4.4	247	4	22	204
CONDUCT	3	0	1	4	40	3	1	44	247	4	33	284
ALL OTHER OFFENSES	1.0	0	0	26	70	ا ہ	1	0.0	207	47	1.5	250
(EXCEPT TRAFFIC)	18	0	8	26	79	5	4	88	297	47	15	359
CURFEW & LOITERING	0	0	0	0	0	0	0	0	0	0		0
LAW VIOLATIONS	0	2	0	0 2	0	0	0	0	0	10	0	0
RUNAWAYS	0		0	2	0	1	0	1	U	10	0	10
TOTAL FOR	180	12	32	224	742	40	57	839	5 112	174	240	5 957
PART II CRIMES	180	12	32	224	142	40	3/	839	5,443	1/4	<i>2</i> 40	5,857
TOTAL CRIMES	204	27	35	266	862	59	59	980	6,110	277	258	6,645
	201		22	200	302	27		700	0,110	- , ,		0,010

	1	WASH	INGTO	V		WAY	NE			WEBS	STER	
PART I CRIMES	ADULT	JUV	UNK	TOTAL	ADULT	JUV	UNK	TOTAL	ADULT	JUV	UNK	TOTAL
MURDER	5	0	0	5	0	0	0	0	0	0	0	0
FORCIBLE RAPE	0	0	0	0	6	2	1	9	1	0	0	1
ROBBERY	1	0	0	1	1	0		1	1	0	0	1
AGGRAVATED												
ASSAULT	11	1	0	12	24	3	1	28	15	7	2	24
BURGLARY	23	1	0	24	26	2		28	18	3	0	21
LARCENY-THEFT	23	5	0	28	52	6	1	59	18	5	1	24
AUTO THEFT	0	2	0	2	18	4	0	22	6	14	0	20
ARSON	1	0	0	1	1	0	0	1	0	1	0	1
TOTAL FOR												
PART I CRIMES	64	9	0	73	128	17	3	148	59	30	3	92
	•	•	•				•					
PART II CRIMES												
MANSLAUGHTER BY												
NEGLIGENCE	0	0	0	0	0	0	0	0	0	0	0	0
OTHER ASSAULTS	76	2	0	78	214	15	8	237	121	7	4	132
FORGERY &												
COUNTERFEITING	8	0	0	8	17	0	1	18	5	0	0	5
FRAUD	55	0	1	56	318	0	10	328	186	0	16	202
EMBEZZLEMENT	1	0	1	2	1	0	0	1	0	0	0	0
STOLEN PROPERTY:												
BUYING, RECEIVING,												
POSSESSION	5	1	0	6	14	1	0	15	9	1	0	10
VANDALISM	19	2	0	21	25	8	2	35	18	5	0	23
WEAPONS: CARRYING,												
POSSESSION, ETC.	4	0	0	4	9	0	0	9	5	0	0	5
PROSTITUTION &												
COMMERCIALIZED												
VICE	0	0	0	0	0	0	0	0	0	0	0	0
SEX OFFENSES												
(EXCEPT RAPE &			0		_				2			4
PROSTITUTION)	1	0	0	1	5	1	0	6	3	1	0	4
NARCOTIC DRUG												
LAWS	28	0	0	28	34	0	1	35	28	1	0	29
GAMBLING	0	0	0	0	0	0	0	0	0	0	0	0
OFFENSES AGAINST	_		0		20	0	2	22		0		
FAMILY	5	0	0	5	29	0	3	32	14	0	0	14
DRIVING UNDER THE	70	2	0	7.5	107	1		100	0.6	0	0	0.6
INFLUENCE	73	2	0	75	107	1	1	109	86	0	0	86
LIQUOR LAWS	8	1	0	9	9	1	0	10	6	0	0	6
DRUNKENNESS	43	4	1	48	169	2	0	171	28	0	2	30
DISORDERLY	12	0	0	12	0.5	á	1	07	5.5	0	4	50
CONDUCT	13	0	0	13	85	1	1	87	55	0	4	59
ALL OTHER OFFENSES (EXCEPT TRAFFIC)	36	1	0	37	69	9	0	78	66	5	0	71
CURFEW & LOITERING	30	1	U	37	09	9	U	18	00	3	U	/1
LAW VIOLATIONS	0	0	0	0	0	0	0	0	0	0	0	0
RUNAWAYS	0	0	0	0	0	1	0	1	0	1	0	1
TOTAL FOR	0	U	0	U	0	1	0	1	U	1	0	1
PART II CRIMES	375	13	3	391	1,105	40	27	1,172	630	21	26	677
TAKI II CKIMED	313	1.3	3	371	1,103	70	21	1,172	0.50	21	20	077
TOTAL CRIMES	439	22	3	464	1,233	57	30	1,320	689	51	29	769
I OTTHE CHIMIED	737		5	707	1,200	51	50	1,520	007	J1	27	10)

		WHI	TLEY			WOI	FE				DFORD	
PART I CRIMES	ADULT	JUV	UNK	TOTAL	ADULT	JUV	UNK	TOTAL	ADULT	JUV	UNK	TOTAL
MURDER	9	8	0	17	0	0	0	0	0	0	0	0
FORCIBLE RAPE	3	0	0	3	0	0	0	0	1	0	0	1
ROBBERY	17	3	1	21	0	0	0	0	1	0	0	1
AGGRAVATED												
ASSAULT	89	0	9	98	22	0	1	23	8	23	1	32
BURGLARY	33	6	3	42	6	2	1	9	17	8	1	26
LARCENY-THEFT	97	10	9	116	20	2	0	22	21	7	0	28
AUTO THEFT	5	2	0	7	4	1	2	7	2	5	0	7
ARSON	11	7	0	18	0	0	0	0	0	0	0	0
TOTAL FOR												
PART I CRIMES	264	36	22	322	52	5	4	61	50	43	2	95
	•	•	•				•					
PART II CRIMES												
MANSLAUGHTER BY												
NEGLIGENCE	1	0	0	1	0	0	0	0	0	0	0	0
OTHER ASSAULTS	184	15	27	226	44	5	7	56	78	8	2	88
FORGERY &												
COUNTERFEITING	23	0	6	29	4	0	0	4	19	1	1	21
FRAUD	37	0	13	50	23	1	29	53	92	0	86	178
EMBEZZLEMENT	4	0	1	5	2	0	2	4	1	0	0	1
STOLEN PROPERTY:												
BUYING, RECEIVING,												
POSSESSION	34	8	1	43	1	0	0	1	10	1	0	11
VANDALISM	18	2	12	32	9	5	1	15	5	1	1	7
WEAPONS: CARRYING,												
POSSESSION, ETC.	16	3	0	19	3	0	0	3	18	1	0	19
PROSTITUTION &												
COMMERCIALIZED												
VICE	0	0	1	1	0	0	0	0	0	0	0	0
SEX OFFENSES												
(EXCEPT RAPE &	2	2	1		2	0	1	2	10	2	0	10
PROSTITUTION)	2	3	1	6	2	0	1	3	10	2	0	12
NARCOTIC DRUG		_				_	_			_		
LAWS	158	8	6	172	62	2	5	69	141	7	1	149
GAMBLING	0	0	0	0	0	0	0	0	0	0	0	0
OFFENSES AGAINST	22			25		0	0	_		0		2.1
FAMILY	23	0	4	27	5	0	0	5	21	0	0	21
DRIVING UNDER THE	100	1.2	ارا	400	0.7	4	1	00	20.4		ا ہے	217
INFLUENCE	406	13	4	423	87	1	1	89	304	8	5	317
LIQUOR LAWS	24	0	0	24	5	1	0	6	19	2	0	21
DRUNKENNESS	170	5	0	175	112	1	2	115	95	4	0	99
DISORDERLY	E 4	2	0		20	2	o.	20	26	2	ء ا	4.1
CONDUCT	54	3	9	66	20	2	8	30	36	3	2	41
ALL OTHER OFFENSES (EXCEPT TRAFFIC)	140	5	<i>-</i>	151	51	1	6	61	59	3	2	61
CURFEW & LOITERING	140	3	6	131	31	4	O	01	39	3		64
LAW VIOLATIONS	0	0	0	0	0	0	0	0	0	0	0	0
RUNAWAYS	0	3	0	3	0	0	0	0	0	5	0	5
TOTAL FOR	U	3	U	3	U	U	U	U	U	3	U	3
PART II CRIMES	1,294	68	91	1,453	430	22	62	514	908	46	100	1,054
I AKI II CKIMES	1,474	00	71	1,433	430	22	02	314	700	40	100	1,034
TOTAL CRIMES	1,558	104	113	1,775	482	27	66	575	958	89	102	1,149
TOTAL CRIVIES	1,550	104	113	1,773	702	41	JU	313	750	07	104	1,177

#### 1998 DRUG ARRESTS BY AREA DEVELOPMENT AND DRUG TYPE

(Data Provided by Administrative Office of the Courts)

AREA DEVELOPMENT DISTRICTS	OPIUM OR COCAINE AND THEIR DERIVATIVES	MARIJUANA	SYNTHETIC NARCOTICS WHICH CAN CAUSE DRUG ADDICTION	OTHER DANGEROUS NON-NARCOTIC DRUGS	TOTAL DRUG LAW ARRESTS
PURCHASE	177	588	4	163	932
PENNYRILE	251	739	16	183	1,189
GREEN RIVER	141	592	19	287	1,039
BARREN RIVER	335	923	0	190	1,448
LINCOLN TRAIL	183	746	1	122	1,052
KIPDA	3,403	4,468	9	857	8,737
NORTHERN					
KENTUCKY	612	1,988	1	318	2,919
BUFFALO TRACE	13	176	0	32	221
GATEWAY	41	313	0	47	401
FIVCO	34	563	1	88	686
BIG SANDY	53	334	0	90	477
KENTUCKY RIVER	69	414	1	98	582
CUMBERLAND					
VALLEY	229	852	0	254	1,335
LAKE					
CUMBERLAND	230	591	0	93	914
BLUEGRASS	891	2,184	5	548	3,628
PARK SECURITY	0	0	0	0	0
OTHER AGENCIES	0	0	0	0	0
TOTAL	6,662	15,471	57	3,370	25,560

#### BY COUNTY AND DRUG TYPE

COUNTY	OPIUM OR COCAINE AND THEIR DERIVATIVES	MARIJUANA	SYNTHETIC NARCOTICS WHICH CAN CAUSE DRUG ADDICTION	OTHER DANGEROUS NON-NARCOTIC DRUGS	TOTAL DRUG LAW ARRESTS
ADAIR	123	56	0	7	186
ALLEN	3	56	0	22	81
ANDERSON	5	40	0	6	51
BALLARD	5	46	0	13	64
BARREN	18	155	0	32	205
BATH	0	37	0	8	45
BELL	13	64	0	21	98
BOONE	61	527	0	50	638
BOURBON	42	89	0	34	165
BOYD	9	161	1	26	197

# 1998 DRUG ARRESTS

#### BY COUNTY AND DRUG TYPE

	OPIUM OR	by Administrati	SYNTHETIC NARCOTICS	OTHER	
	COCAINE AND		WHICH CAN CAUSE DRUG	DANGEROUS	TOTAL DRUG
COUNTY	THEIR DERIVATIVES	MARIJUANA	ADDICTION	NON-NARCOTIC DRUGS	LAW ARRESTS
BOYLE	33	WARIJOANA 44	0	6	83
BRACKEN	1	11	0	5	17
BREATHITT	5	69	0	9	83
BRECKINRIDGE	4	46	0	5	55
BULLITT	20	161	0	22	203
BUTLER	8	94	0	14	116
CALDWELL	7	21	0	1	29
CALLOWAY	27	94	0	41	162
CAMPBELL	154	662	0	96	912
CARLISLE	4	28	0	2	34
CARROLL	10	52	0	20	82
CARTER	7	154	0	15	176
CASEY	8	41	0	4	53
CHRISTIAN	132	304	2	46	484
CLARK	22	106	0	18	146
CLAY	81	81	0	23	185
CLINTON	11	63	0	14	88
CRITTENDEN	1	12	2	4	19
CUMBERLAND	1	11	0	0	12
DAVIESS	78	245	3	133	459
EDMONSON	5	25	0	1	31
ELLIOTT	2	31	0	1	34
ESTILL	3	43	0	6	52
FAYETTE	531	862	0	242	1,635
FLEMING	2	26	0	0	28
FLOYD	9	74	0	12	95
FRANKLIN	70	199	0	42	311
FULTON	24	29	1	16	70
GALLATIN	10	26	0	5	41
GARRARD	13	36	0	7	56
GRANT	10	99	0	21	130
GRAVES	29	66	1	20	116
GRAYSON	5	85	0	15	105
GREEN	0	14	0	2	16
GREENUP	11	164	0	34	209
HANCOCK	6	13	0	7	26
HARDIN	81	345	0	57	483
HARLAN	35	143	0	26	204
HARRISON	7	36	0	9	52
HART	13	18	0	9	40
HENDERSON	45	196	2	71	314
HENRY	8	36	0	7	51
HICKMAN	4	9	0	6	19
HOPKINS	59	159	1	41	260

# 1998 DRUG ARRESTS

#### BY COUNTY AND DRUG TYPE

	(Data Provided				
	OPIUM OR		SYNTHETIC NARCOTICS	OTHER	
	COCAINE AND		WHICH CAN	DANGEROUS	TOTAL DRUG
	THEIR		CAUSE DRUG	NON-NARCOTIC	LAW ARRESTS
COUNTY	DERIVATIVES	MARIJUANA	ADDICTION	DRUGS	
JACKSON	1	37	0	2	40
JEFFERSON	3,319	4,080	8	784	8,191
JESSAMINE	14	58	0	28	100
JOHNSON	11	45	0	17	73
KENTON	364	549	1	113	1,027
KNOTT	3	44	0	3	50
KNOX	24	108	0	41	173
LARUE	4	27	0	4	35
LAUREL	39	230	0	76	345
LAWRENCE	5	53	0	12	70
LEE	4	14	0	1	19
LESLIE	1	19	0	2	22
LETCHER	4	49	0	9	62
LEWIS	1	51	0	10	62
LINCOLN	8	27	4	4	43
LIVINGSTON	5	58	1	9	73
LOGAN	47	89	0	15	151
LYON	5	41	0	6	52
MCCRACKEN	77	229	2	43	351
MCCREARY	10	85	0	6	101
MCLEAN	0	14	3	6	23
MADISON	32	215	0	45	292
MAGOFFIN	7	26	0	22	55
MARION	32	38	0	6	76
MARSHALL	7	87	0	22	116
MARTIN	1	18	0	8	27
MASON	9	86	0	14	109
MEADE	4	52	1	17	74
MENIFEE	1	28	0	2	31
MERCER	20	31	0	5	56
METCALFE	0	13	0	4	17
MONROE	24	40	0	2	66
MONTGOMERY	18	38	0	12	68
MORGAN	10	56	0	16	82
MUHLENBERG	10	77	10	62	159
NELSON	40	140	0	16	196
NICHOLAS	6	25	0	0	31
OHIO	1	67	0	50	118
OLDHAM	14	81	0	24	119
OWEN	3	46	0	4	53
OWSLEY	11	45	1	4	61
PENDLETON	0	27	0	9	36
PERRY	38	133	0	45	216
PIKE	25	171	0	31	227

# 1998 DRUG ARRESTS

#### BY COUNTY AND DRUG TYPE

	(= 2200 = = 0 ) = 020 0		SYNTHETIC		
	OPIUM OR		NARCOTICS	OTHER	
	COCAINE AND		WHICH CAN	DANGEROUS	TOTAL DRUG
	THEIR		CAUSE DRUG	NON-NARCOTIC	LAW ARRESTS
COLINTY	DERIVATIVES	MADITIANA	ADDICTION	DRUGS	LAW ARRESTS
COUNTY		MARIJUANA			1.60
POWELL	7	126	0	36	169
PULASKI	23	139	0	20	182
ROBERTSON	0	2	0	3	5
ROCKCASTLE	11	83	0	24	118
ROWAN	12	154	0	9	175
RUSSELL	9	92	0	10	111
SCOTT	52	156	1	28	237
SHELBY	40	81	1	18	140
SIMPSON	49	78	0	11	138
SPENCER	1	23	0	2	26
TAYLOR	38	66	0	26	130
TODD	25	34	0	10	69
TRIGG	7	33	0	4	44
TRIMBLE	1	6	0	0	7
UNION	9	44	6	11	70
WARREN	168	355	0	80	603
WASHINGTON	13	13	0	2	28
WAYNE	7	24	0	4	35
WEBSTER	2	13	5	9	29
WHITLEY	25	106	0	41	172
WOLFE	3	41	0	25	69
WOODFORD	26	91	0	32	149
TOTAL	6,662	15,471	57	3,370	25,560

# 1998 DUI ARRESTS BY AGE, SEX, AND RACE (Data Provided by Administrative Office of the Courts)

	,	AGE			SEX			RAC	CE		
COUNTY	ADULT	JUV	UNK	MALE	FEMALE	UNK	BLACK	WHITE	OTHER	UNK	TOTAL
ADAIR	189	7	0	173	20	3	4	185	0	7	196
ALLEN	140	3	0	127	15	1	5	137	0	1	143
ANDERSON	226	6	2	203	29	2	9	216	0	9	234
BALLARD	110	4	2	104	12	0	7	108	0	1	116
BARREN	364	8	3	329	44	2	22	340	0	13	375
BATH	100	2	0	91	10	1	0	100	0	2	102
BELL	448	6	1	381	73	1	15	437	0	3	455
BOONE	885	9	1	711	175	9	17	851	4	23	895
BOURBON	215	0	1	180	36	0	21	192	0	3	216
BOYD	511	4	1	416	93	7	16	484	2	14	516
BOYLE	183	11	0	159	34	1	16	171	0	7	194
BRACKEN	66 178	3	0	57 157	9 24	0	0	60 181	0	4	191
BREATHITT BRECKINRIDGE	178	3	0	122	14	0	10	181	0	3	181 136
BULLITT	601	11	1	529	83	1	13	588	0	12	613
BUTLER	171	2	2	149	19	7	13	163	1	10	175
CALDWELL	90	3	1	83	11	0	11	83	0	0	94
CALLOWAY	306	13	4	282	41	0	22	296	1	4	323
CAMPBELL	1,277	9	2	1,030	255	3	34	1,243	2	9	1,288
CARLISLE	51	4	0	50	5	0	1	53	1	0	55
CARROLL	202	2	5	172	35	2	8	195	0	6	209
CARTER	276	10	0	261	25	0	0	279	0	7	286
CASEY	231	10	0	204	35	2	1	237	1	2	241
CHRISTIAN	1,220	15	1	1,071	162	3	432	778	2	24	1,236
CLARK	396	7	3	326	79	1	20	376	0	10	406
CLAY	428	5	2	383	51	1	9	423	0	3	435
CLINTON	166	5	1	144	28	0	1	171	0	0	172
CRITTENDEN	64	1	0	57	7	1	0	63	0	2	65
CUMBERLAND	108	0	1	92	17	0	2	106	0	1	109
DAVIESS	795	13	3	667	143	1	41	756	0	14	811
ELLIOTT	69	0	0	61 59	8	0	0	68 61	0	0	69 61
ELLIOTT ESTILL	169	10	1	146	34	0	0	180	0	0	180
FAYETTE	2,548	29	6	2,099	474	10	359	2,195	12	17	2,583
FLEMING	2,348	2	1	40	6	10	0	2,193	0	1	2,363
FLOYD	529	13	3	466	73	6	0	538	0	7	545
FRANKLIN	599	7	6	484	122	6	68	526	2	16	612
FULTON	154	3	0	115	40	2	32	123	0	2	157
GALLATIN	140	3	0	120	23	0	8	132	0	3	143
GARRARD	121	1	1	106	14	3	10	105	0	8	123
GRANT	227	0	0	187	40	0	7	217	1	2	227
GRAVES	333	7	1	285	55	1	30	301	0	10	341
GRAYSON	229	6	5	200	38	2	0	235	1	4	240
GREEN	58	0	0	51	7	0	2	54	0	2	58
GREENUP	379	6	4	317	70	2	2	382	0	5	389

# 1998 DUI ARRESTS BY AGE, SEX, AND RACE (Data Provided by Administrative Office of the Courts)

	l l	AGE		SEX				RAC	CE CE		
COUNTY	ADULT	JUV	UNK	MALE	FEMALE	UNK	BLACK	WHITE	OTHER	UNK	TOTAL
HANCOCK	91	1	1	80	11	2	0	77	1	15	93
HARDIN	777	12	4	667	124	2	124	653	8	8	793
HARLAN	499	4	0	426	77	0	23	475	0	5	503
HARRISON	136	2	2	121	18	1	10	127	0	3	140
HART	120	1	0	107	14	0	15	104	0	2	121
HENDERSON	448	10	1	393	66	0	54	399	1	5	459
HENRY	170	4	1	144	30	1	19	153	0	3	175
HICKMAN	49	1	0	41	9	0	16	34	0	0	50
HOPKINS	376	13	1	338	47	5	25	356	1	8	390
JACKSON	128	3	0	115	16	0	0	131	0	0	131
JEFFERSON	5,512	32	42	4,696	874	16	859	4,613	24	90	5,586
JESSAMINE	280	5	1	233	51	2	11	270	2	3	286
JOHNSON	205	2	2	171	36	2	0	205	0	4	209
KENTON	1,491	17	4	1,235	265	12	61	1,424	6	21	1,512
KNOTT	162	3	0	152	12	1	0	164	0	1	165
KNOX	443	11	14	397	68	3	0	461	1	6	468
LARUE	95	0	0	85	10	0	5	89	0	1	95
LAUREL	838	14	10	718	138	6	12	837	3	10	862
LAWRENCE	158	3	1	138	23	1	0	160	0	2	162
LEE	67	1	1	58	10	1	0	68	0	1	69
LESLIE	131	0	0	117	13	1	0	130	0	1	131
LETCHER	219	1	3	197	24	2	5	215	0	3	223
LEWIS	138	6	0	129	15	0	0	144	0	0	144
LINCOLN	139	3	2	127	17	0	3	134	0	7	144
LIVINGSTON	100	0	0	85	15	0	0	100	0	0	100
LOGAN	265	8	1	235	38	1	47	225	0	2	274
LYON	81	3	0	74	10	0	7	73	0	4	84
MCCRACKEN	795	10	1	653	153	0	54	745	4	3	806
MCCREARY	215	4	2	181	38	2	0	217	0	4	221
MCLEAN	54	0	0	46	8	0	1	53	0	0	54
MADISON	1,014	18	17	862	183	4	72	959	0	18	1,049
MAGOFFIN	137	1	1	124	15	0	0	139	0	0	139
MARION	231	4	3	206	29	3	23	211	0	4	238
MARSHALL	290	5	1	252	41	3	4	288	0	4	296
MARTIN	119	1	1	108	12	1	0	120	0	1	121
MASON	158	6	1	143	22	0	11	150	0	4	165
MEADE	323	5	0	286	41	1	23	299	2	4	328
MENIFEE	66	0	0	64	2	0	0	65	0	10	197
MERCER	180	6	1	166	19	2	13	164	0	10	187
METCALFE	63	1	0	55	9	0	2	62	0	0	64
MONTGOMERY	70	0	0	66	4	0	3	65	0	2	70
MODGAN	236	4	2	195	47	0	9	225		7	242
MORGAN	123	3	0 2	114	12	2	0	125	0	2	127
MUHLENBERG	254	9		219	38		13	244	0		259
NELSON	284	0	1	260	32	2	14	270	0	10	294
NICHOLAS	149		0	124	12	0	0	65	0	1	150
OHIO	148	2	0	134	16	0	17	148	0	1	150
OLDHAM	230	17	0	222	25	0	17	221	1	8	247
OWEN	73	0	0	67	6	0	0	72	0	1	73

# 1998 DUI ARRESTS BY AGE, SEX, AND RACE

		AGE			SEX			RAC	CE		
COUNTY	ADULT	JUV	UNK	MALE	FEMALE	UNK	BLACK	WHITE	OTHER	UNK	TOTAL
OWSLEY	91	0	1	82	10	0	0	92	0	0	92
PENDLETON	120	2	0	108	14	0	0	116	1	5	122
PERRY	421	7	4	352	75	5	7	418	0	7	432
PIKE	679	16	3	599	93	6	7	678	0	13	698
POWELL	201	2	0	185	18	0	0	203	0	0	203
PULASKI	572	14	0	508	74	4	12	565	2	7	586
ROBERTSON	9	0	0	9	0	0	0	9	0	0	9
ROCKCASTLE	281	7	0	243	42	3	1	279	0	8	288
ROWAN	328	7	2	286	49	2	4	322	0	11	337
RUSSELL	193	9	1	162	40	1	0	198	2	3	203
SCOTT	291	1	5	249	43	5	21	262	0	14	297
SHELBY	333	5	8	298	47	1	36	267	0	43	346
SIMPSON	277	5	0	237	43	2	45	228	1	8	282
SPENCER	78	0	1	73	5	1	1	74	0	4	79
TAYLOR	242	12	2	207	41	8	17	226	1	12	256
TODD	116	7	1	110	14	0	19	101	0	4	124
TRIGG	154	3	0	141	16	0	28	128	0	1	157
TRIMBLE	82	0	2	74	10	0		82	0	2	84
UNION	157	4	0	144	16	1	21	135	0	5	161
WARREN	1,467	23	6	1,237	245	14	127	1,327	7	35	1,496
WASHINGTON	73	2	0	72	3	0	16	56	0	3	75
WAYNE	107	1	1	99	9	1	4	102	0	3	109
WEBSTER	86	0	0	76	10	0	9	74	0	3	86
WHITLEY	406	13	4	373	47	3	4	415	0	4	423
WOLFE	87	1	1	74	15	0	1	86	0	2	89
WOODFORD	304	8	5	273	40	4	30	268	0	19	317
STATE TOTALS	41,192	672	236	35,473	6,404	223	3,224	37,997	99	780	42,100

MUNICIPALITY		ULL TIME I		FU	JLL TIME CIV EMPLOYEI		TOTAL EMPLOYEES
	MALE	FEMALE	TOTAL	MALE	FEMALE	TOTAL	ENII EO TEES
ADAIRVILLE	1	0	1	0	0	0	1
ALBANY	5	0	5	2	0	2	7
ALEXANDRIA	10	0	10	0	1	1	11
ALLEN	0	0	0	0	0	0	0
ANCHORAGE	9	1	10	2	2	4	14
ASHLAND	46	2	48	5	4	9	57
AUBURN	2	0	2	0	0	0	2
AUDUBON PARK	6	1	7	0	1	1	8
AUGUSTA	2	0	2	0	0	0	2
BARBOURVILLE	12	0	12	1	2	3	15
BARDSTOWN	18	1	19	0	3	3	22
BARDWELL	10	0	10	2	0	2	12
BARLOW	2	0	2	0	0	0	2
BEATTYVILLE	5	0	5	0	0	0	5
BEAVER DAM	5	0	5	0	0	0	5
BELLEFONTE	1	0	1	0	0	0	1
BELLEVUE	10	0	10	0	1	1	11
BENHAM	2	0	2	0	0	0	2
BENTON	7	0	7	0	2	2	9
BEREA	21	1	22	1	5	6	28
BLOOMFIELD	2	0	2	0	1	1	3
BOWLING GREEN	81	9	90	0	29	29	119
BRANDENBURG	4	0	4	0	0	0	4
BRODHEAD	2	0	2	0	0	0	2
BROOKSVILLE	2	0	2	0	0	0	2
BROWNSVILLE	1	0	1	0	0	0	1
BURGIN	1	4	5	0	0	0	5
BURKESVILLE	4	0	4	2	2	4	8
BURNSIDE	4	0	4	0	0	0	4
BUTLER	1	0	1	0	0	0	1
CADIZ	7	0	7	0	0	0	7
CALHOUN	1	0	1	0	0	0	1
CALVERT CITY	5	0	5	0	0	0	5
CAMPBELLSBURG	1	0	1	0	0	0	1
CAMPBELLSVILLE	14	2	16	0	1	1	17
CAMPTON	1	0	1	0	0	0	1
CANEYILLE	1	0	1	0	0	0	1
CARLISLE	7	0	7	0	0	0	7
CARROLLTON	10	0	10	0	0	0	10
CATLETTSBURG	8	0	8	0	0	0	8
CAVE CITY	6	0	6	0	0	0	6
CENTRAL CITY	10	0	10	0	0	0	10
CLARKSON	2	0	2	0	0	0	2
CLAY CITY	4	0	4	0	0	0	4
CLAY	1	1	2	0	0	0	2
CLINTON	5	0	5	0	0	0	5
CLOVERPORT	2	0	2	0	0	0	2
COLD SPRINGS	6	1	7	0	0	0	7
COLUMBIA	9	0	9	0	0	0	9
CORBIN	17	0	17	4	2	6	23
COVINGTON	100	9	109	7	19	26	135
CRAB ORCHARD	2	0	2	0	0	0	2

MUNICIPALITY		JLL TIME L CEMENT O		FUI	LL TIME CIV		TOTAL EMPLOYEES
	MALE	FEMALE	TOTAL	MALE	FEMALE	TOTAL	
CRITTENDEN	2	0	2	0	0	0	2
CROFTON	1	0	1	0	0	0	1
CUMBERLAND	7	0	7	1	2	3	10
CYNTHIANA	16	0	16	4	2	6	22
DANVILLE	26	1	27	1	6	7	34
DAWSON SPRINGS	5	0	5	3	1	4	9
DAYTON	10	0	10	0	1	1	11
DEVONDALE	4	0	4	0	0	0	4
DIXIE AUTHORITY	0	0	0	0	0	0	0
DRY RIDGE	5	0	5	0	0	0	5
EARLINGTON	3	0	3	0	0	0	3
EDGEWOOD	11	0	11	0	0	0	11
EDMONTON	7	0	7	0	0	0	7
ELIZABETHTOWN	37	1	38	6	7	13	51
ELKHORN CITY	6	0	6	1	0	1	7
ELKTON	8	0	8	0	0	0	8
ELSMERE	11	0	11	0	1	1	12
EMINENCE	6	0	6	0	0	0	6
ERLANGER	29	0	29	7	3	10	39
EUBANK	1	0	1	0	0	0	1
EVARTS	4	0	4	0	0	0	4
FALMOUTH	10	0	10	0	4	4	14
FERGUSON	1	0	1	0	0	0	1
FLATWOODS	10	0	10	1	3	4	14
FLEMING-NEON	3	0	3	0	0	0	3
FLEMINGSBURG	7	0	7	0	0	0	7
FLORENCE	46	2	48	1	4	5	53
FOREST HILLS	1	0	1	0	0	0	1
FRANKFORT	52	3	55	1	3	4	59
FRANKLIN	18	1	19	8	0	8	27
FT MITCHELL	11	1	12	0	1	1	13
FT THOMAS	23	0	23	1	0	1	24
FT WRIGHT	7	1	8	0	0	0	8
FULTON	9	1	10	4	0	4	14
GAMALIEL	2	0	2	0	0	0	2
GEORGETOWN	41	3	44	1	5	6	50
GLASGOW	27	1	28	0	9	9	37
GRAYSON	10	2	12	1	1	2	14
GREENSBURG	5	0	5	0	0	0	5
GREENUP	4	0	4	0	0	0	4
GREENVILLE	8	0	8	0	0	0	8
GUTHRIE	5	0	5	0	0	0	5
HARDINSBURG	4	0	4	0	0	0	4
							15
							24
							4
							1
HARLAN HARRODSBURG HARTFORD HAWESVILLE	10 15 4	0 0	11 15 4	3 3 0	1 6 0	9 0	15 24 4

MUNICIPALITY		JLL TIME L		FU	ILL TIME CIV		TOTAL EMPLOYEES
	MALE	FEMALE	TOTAL	MALE	FEMALE	TOTAL	2201225
HAZARD	22	1	23	6	1	7	30
HENDERSON	50	6	56	1	6	7	63
HICKMAN	6	0	6	0	0	0	6
HIGHLAND HEIGHTS	8	0	8	0	1	1	9
HILLVIEW	10	1	11	0	0	0	11
HINDMAN	2	0	2	0	0	0	2
HODGENVILLE	6	0	6	0	0	0	6
HOPKINSVILLE	53	7	60	3	4	7	67
HORSE CAVE	5	0	5	0	0	0	5
HUSTONVILLE	1	0	1	0	0	0	1
INDEPENDENCE	18	2	20	0	2	2	22
INDIAN HILLS	4	1	5	0	0	0	5
INDIAN HILLS - CHEROKEE	0	0	0	0	0	0	0
INEZ	2	0	2	0	0	0	2
IRVINE	8	0	8	0	0	0	8
IRVINGTON	4	1	5	0	0	0	5
JACKSON	10	0	10	1	0	1	11
JAMESTOWN	4	1	5	0	0	0	5
JEFFERSONTOWN	40	4	44	1	6	7	51
JENKINS	5	0	5	0	1	1	6
JUNCTION CITY	5	0	5	0	0	0	5
LACENTER	2	0	2	0	0	0	2
LAGRANGE	12	1	13	0	1	1	14
LAKESIDE PARK	8	0	8	0	1	1	9
LANCASTER	5	2	7	0	0	0	7
LAWRENCEBURG	15	1	16	3	1	4	20
LEBANON JCT	5	0	5	0	0	0	5
LEBANON JCT	14	1	15	3	3	6	21
LEITCHFIELD	12	1	13	0	0	0	13
LEWISBURG	1	0	13	0	0	0	13
LEWISBORG	2	0	2	0	0	0	2
LEXINGTON	405	46	451	35	108	143	594
LIBERTY	6	0	6	0	2	2	8
LIVERMORE	1	0	1	0	0	0	1
LIVINGSTON	0	0	0	0	0	0	0
LONDON	23	0	23	0	3	3	26
LONE OAK	1	0	1	0	0	0	
LOUISA	6	0	6	4	0	4	10
LOUISVILLE	578	110	688	57	150	207	895
LOYALL	1	0	1	1	0	1	2
LUDLOW	9	0	9	2	1	3	12
LYNCH	2	0	2	0	0	0	2
MADISONVILLE	43	4	47	3	6	9	56
	9	0	9	0	0	0	9
MANCHESTER MARION	7	0	7	0	0	0	7
	5	0	5	0	0	0	
MARTIN MAYEIELD							5 35
MAYFIELD	28	1	29	2	4	6	
MAYSVILLE	23	1	24	3	3	6	30
MCKEE	2	0	2	0	0	0	2

MUNICIPALITY		JLL TIME I		FUI	LL TIME CIV		TOTAL EMPLOYEES
	MALE	CEMENT O FEMALE	TOTAL	MALE	EMPLOYEE FEMALE	TOTAL	EMPLOYEES
MIDDLESBORO	24	1	25	WIALE 4	0	4	29
MILLERSBURG	1	0	1	0	0	0	1
MONTICELLO	8	0	8	3	1	4	12
MOREHEAD	20	4	24	5	0	5	29
MORGANFIELD	6	1	7	2	3	5	12
MORGANTOWN	6	0	6	0	0	0	6
MORTONS GAP	2	0	2	0	0	0	2
MT STERLING	19	1	20	3	3	6	26
MT VERNON	9	0	9	0	4	4	13
MT WASHINGTON	9	1	10	0	0	0	10
MULDRAUGH	3	0	3	0	0	0	3
MUNFORDVILLE	3	0	3	0	0	0	3
MURRAY	25	3	28	3	3	6	34
NEW CASTLE	1	0	1	0	0	0	1
NEW HAVEN	2	0	2	0	0	0	2
NEWPORT	41	2	43	2	8	10	53
NICHOLASVILLE	34	2	36	1	3	4	40
N MIDDLETOWN	0	0	0	0	0	0	0
NORTONVILLE	1	0	1	0	0	0	1
OAK GROVE	10	0	10	1	5	6	16
OLIVE HILL	5	0	5	2	0	2	7
OWENSBORO	99	5	104	2	11	13	117
OWENTON	3	0	3	0	0	0	3
OWINGSVILLE	5	0	5	0	0	0	5
PADUCAH	65	3	68	1	12	13	81
PAINTSVILLE	11	1	12	5	2	7	19
PARIS	17	1	18	2	6	8	26
PARK CITY	1	0	10	0	0	0	
PARK HILLS	3	2	5	0	1	1	6
PEMBROKE	1	0	1	0	0	0	1
		0		0	0	0	1
PERRYVILLE	1 4		1				
PEWEE VALLEY		0	4	0	0	0	4
PIKEVILLE	16	2	18	6	1	7	25
PINEVILLE	6	0	6	0	0	0	6
PIONEER VILLAGE	5	1	6	0	1	1	7
PIPPA PASSES	3	0	3	2	0	2	5
PRESTONSBURG	10	1	11	0	0	0	11
PRINCETON	12	0	12	0	1	1	13
PROSPECT	7	0	7	0	0	0	7
PROVIDENCE	9	0	9	0	0	0	9
RACELAND	4	1	5	0	0	0	5
RADCLIFF	30	2	32	5	8	13	45
RAVENNA	2	0	2	0	0	0	2
RICHMOND	41	6	47	9	4	13	60
RUSSELL	12	0	12	0	0	0	12
RUSSELL SPRINGS	7	0	7	0	0	0	7
RUSSELLVILLE	22	3	25	1	8	9	34
SALYERSVILLE	5	0	5	0	1	1	6
SCIENCE HILL	1	0	1	0	0	0	1
SCOTTSVILLE	14	0	14	0	3	3	17

MUNICIPALITY	_	JLL TIME L CEMENT O		FUI	LL TIME CIVI EMPLOYEE	TOTAL EMPLOYEES	
	MALE	FEMALE	TOTAL	MALE	FEMALE	TOTAL	
SEBREE	2	0	2	0	0	0	2
SHELBYVILLE	16	2	18	0	1	1	19
SHEPHERDSVILLE	10	1	11	0	0	0	11
SHIVELY	20	2	22	6	3	9	31
SOMERSET	34	0	34	0	2	2	36
SOUTH SHORE	3	0	3	0	0	0	3
SOUTHGATE	6	0	6	0	0	0	6
SPRINGFIELD	7	0	7	1	4	5	12
ST MATTHEWS	28	3	31	0	6	6	37
STAMPING GROUND	2	0	2	0	0	0	2
STANFORD	9	0	9	0	0	0	9
STANTON	7	0	7	0	0	0	7
STURGIS	5	0	5	0	0	0	5
TAYLOR MILL	7	1	8	0	1	1	9
TAYLORSVILLE	3	0	3	0	0	0	3
TOMPKINSVILLE	10	0	10	3	0	3	13
TRENTON	1	0	1	0	0	0	1
UNIONTOWN	2	0	2	0	0	0	2
VANCEBURG	5	0	5	0	0	0	5
VERSAILLES	17	1	18	2	4	6	24
VILLA HILLS	8	0	8	0	1	1	9
VINE GROVE	7	0	7	0	1	1	8
WALTON	6	0	6	0	0	0	6
WARSAW	4	0	4	0	0	0	4
WAYLAND	1	0	1	0	0	0	1
WEST BUECHEL	9	1	10	0	0	0	10
WEST LIBERTY	6	0	6	0	0	0	6
WEST POINT	4	0	4	1	1	2	6
WHEELWRIGHT	1	0	1	0	0	0	1
WHITESBURG	6	0	6	0	0	0	6
WICKLIFFE	1	0	1	0	0	0	1
WILDER	7	0	7	0	0	0	7
WILLIAMSBURG	9	0	9	0	1	1	10
WILLIAMSTOWN	5	0	5	0	0	0	5
WILMORE	6	0	6	0	1	1	7
WINCHESTER	28	0	28	0	3	3	31
WINGO	1	0	1	0	0	0	1
WORTHINGTON	2	0	2	0	0	0	2
WURTLAND	2	0	2	0	0	0	2
TOTAL	3,468	296	3,764	270	557	827	4,591

#### SHERIFF'S DEPARTMENTS

COUNTY		ULL TIME LA			L TIME CIVII EMPLOYEES		TOTAL EMPLOYEES
	MALE	FEMALE	TOTAL	MALE	FEMALE	TOTAL	
ADAIR	3	0	3	0	2	2	5
ALLEN	7	2	9	0	0	0	9
ANDERSON	5	2	7	0	0	0	7
BALLARD	6	1	7	0	0	0	7
BARREN	6	2	8	2	0	2	10
BATH	3	1	4	0	0	0	4
BELL	12	2	14	1	0	1	15
BOONE	21	2	23	0	3	3	26
BOURBON	4	2	6	0	0	0	6
BOYD	19	4	23	0	0	0	23
BOYLE	6	1	7	0	0	0	7
BRACKEN	1	1	2	0	0	0	2
BREATHITT	4	1	5	0	0	0	5
BRECKINRIDGE	5	2	7	0	0	0	7
BULLITT	18	5	23	0	1	1	24
BUTLER	5	1	6	0	0	0	6
CALDWELL	4	1	5	0	0	0	5
CALLOWAY	16	4	20	0	0	0	20
CAMPBELL	10	2	12	0	0	0	12
CARLISLE	2	1	3	0	0	0	3
CARROLL	4	1	5	0	0	0	5
CARTER	2	2	4	0	3	3	7
CASEY	3	2	5	0	0	0	5
CHRISTIAN	14	4	18	0	0	0	18
CLARK	8	2	10	0	0	0	10
CLAY	5	2	7	0	0	0	7
CLINTON	4	1	5	0	1	1	6
CRITTENDEN	2	0	2	0	0	0	2
CUMBERLAND	2	1	3	0	0	0	3
DAVIESS	27	2	29	2	9	11	40
EDMONSON	6	1	7	0	0	0	7
ELLIOTT	1	1	2	0	0	0	2
ESTILL	2	0	2	0	0	0	2
FAYETTE	51	8	59	0	11	11	70
FLEMING	5	1	6	0	0	0	6
FLOYD	22	4	26	0	1	1	27
FRANKLIN	10	2	12	0	0	0	12
FULTON	3	1	4	0	0	0	4
GALLATIN	2	0	2	0	0	0	2
GARRARD	5	1	6	0	0	0	6
GRANT	7	0	7	0	2	2	9
GRAVES	12	0	12	0	4	4	16
GRAYSON	8	1	9	0	1	1	10
GREEN	3	1	4	0	0	0	4
GREENUP	6	1	7	0	0	0	7
HANCOCK	3	3	6	0	0	0	6
HARDIN	16	5	21	1	1	2	23
HARLAN	10	3	13	0	0	0	13
HARRISON	5	1	6	0	0	0	6
HART	5	2	7	0	0	0	7
HENDERSON	20	5	25	1	1	2	27

#### SHERIFF'S DEPARTMENTS

COUNTY		ULL TIME LA			L TIME CIVII EMPLOYEES		TOTAL EMPLOYEES
	MALE	FEMALE	TOTAL	MALE	FEMALE	TOTAL	EMILOTEES
HENRY	3	2	5	0	0	0	5
HICKMAN	2	1	3	0	0	0	3
HOPKINS	8	2	10	2	1	3	13
JACKSON	3	1	4	0	0	0	4
JEFFERSON	154	35	189	14	26	40	229
JESSAMINE	15	3	18	0	0	0	18
JOHNSON	6	0	6	0	3	3	9
KENTON	22	1	23	2	3	5	28
KNOTT	6	0	6	0	3	3	9
KNOX	4	0	4	0	0	0	4
LARUE	6	0	6	0	0	0	6
LAUREL	14	4	18	0	0	0	18
LAWRENCE	5	0	5	0	1	1	6
LEE	2	1	3	0	0	0	3
LESLIE	2	1	3	0	0	0	3
LETCHER	5	3	8	0	0	0	8
LEWIS	6	1	7	0	0	0	7
LINCOLN	2	4	6	0	0	0	6
LIVINGSTON	6	1	7	0	0	0	7
LOGAN	11	2	13	0	0	0	13
LYON	2	1	3	0	0	0	3
MADISON	12	3	15	1	0	1	16
MAGOFFIN	2	1	3	0	0	0	3
MARION	4	0	4	0	1	1	5
MARSHALL	13	3	16	1	0	1	17
MARTIN	3	0	3	2	0	2	5
MASON	6	1	7	0	1	1	8
MCCRACKEN	30	3	33	0	2	2	35
MCCREARY	2	1	3	0	0	0	33
MCLEAN	3	1	4	0	0	0	4
MEADE	6	1	7	0	1	1	8
MENIFEE	2	0	2	0	0	0	2
MERCER	5	2	7	0	0	0	7
METCALFE	2	0	2	0	0	0	2
MONROE	3	0	3	0	0	0	3
MONTGOMERY	8	2	10	0	0	0	10
MORGAN	3	1	4	0	0	0	4
MUHLENBERG	10	3	13	0	0	0	13
NELSON	7	0	7	0	3	3	10
NICHOLAS	2	1	3	0	0	0	3
OHIO	9	3	12	0	0	0	12
OLDHAM	10	5	15	0	0	0	15
OWEN	3	1	4	0	0	0	4
OWSLEY	2	1	3	0	0	0	3
PENDLETON	2	0	2	0	1	1	3
PERRY	14	3	17	0	0	0	17
PIKE	20	1	21	3	7	10	31
POWELL	4	2	6	0	0	0	6
PULASKI	22	0	22	4	4	8	30
ROBERTSON	1	0	1	0	1	1	2
ROCKCASTLE	5	1	6	0	0	0	6
NOCKCABILE	J 3	1	0	U	U	U	0

#### SHERIFF'S DEPARTMENTS 1998

COUNTY		FULL TIME LAW ENFORCEMENT OFFICERS			L TIME CIVI EMPLOYEES		TOTAL EMPLOYEES
	MALE	FEMALE	TOTAL	MALE	FEMALE	TOTAL	
ROWAN	4	0	4	0	3	3	7
RUSSELL	3	0	3	0	1	1	4
SCOTT	18	2	20	0	1	1	21
SHELBY	10	2	12	0	0	0	12
SIMPSON	7	0	7	0	2	2	9
SPENCER	4	0	4	0	0	0	4
TAYLOR	8	1	9	0	0	0	9
TODD	4	0	4	0	0	0	4
TRIGG	4	0	4	0	2	2	6
TRIMBLE	2	1	3	0	0	0	3
UNION	5	2	7	0	0	0	7
WARREN	34	13	47	0	0	0	47
WASHINGTON	2	1	3	0	0	0	3
WAYNE	6	2	8	0	0	0	8
WEBSTER	5	2	7	0	0	0	7
WHITLEY	7	1	8	0	0	0	8
WOLFE	4	1	5	0	0	0	5
WOODFORD	6	1	7	0	0	0	7
TOTAL	1,062	227	1,289	36	107	143	1,432

# COUNTY POLICE DEPARTMENTS

COUNTY		ULL TIME L		FUL	L TIME CIV	TOTAL	
	ENFOR	CEMENT O	FFICERS		EMPLOYEE	EMPLOYEES	
	MALE	FEMALE	TOTAL	MALE	FEMALE	TOTAL	
ANDERSON	2	0	2	0	0	0	2
BOONE	51	3	54	0	4	4	58
BOYD	0	0	0	0	0	0	0
CAMPBELL	24	4	28	1	9	10	38
CHRISTIAN	8	1	9	0	1	1	10
JEFFERSON	387	55	442	55	85	140	582
KENTON	34	1	35	9	8	17	52
LYON	0	0	0	0	0	0	0
MCCREARY	0	0	0	0	0	0	0
NELSON	7	1	8	0	0	0	8
OLDHAM	24	1	25	0	2	2	27
PIKE	0	0	0	0	0	0	0
WOODFORD	21	1	22	0	2	2	24
TOTAL	558	67	625	65	111	176	801

#### DRUG TASK FORCES 1998

AGENCY	FULL TIME LAW ENFORCEMENT OFFICERS			FUL	TOTAL EMPLOYEES		
	MALE	FEMALE	TOTAL	MALE	FEMALE	TOTAL	
BUFFALO TRACE / GATEWAY							
NARCOTIC TASK FORCE	3	1	4	0	0	0	4
LAKE CUMBERLAND DRUG							
TASK FORCE	4	0	4	0	1	1	5
F IVCO AREA DRUG TASK							
FORCE (F A D E )	4	0	4	0	1	1	5
NORTHERN KENTUCKY							
NARCOTICS ENFORCEMENT	0	0	0	1	1	2	2
PENNYRILE NARCOTICS TASK							
FORCE	5	0	5	2	0	2	7
TOTAL	16	1	17	3	3	6	23

#### OTHER LAW ENFORCEMENT AGENCIES

AGENCY		ULL TIME LA		FUI	L TIME CIVE	TOTAL EMPLOYEES	
	MALE	FEMALE	TOTAL	MALE	FEMALE	TOTAL	
BLUE GRASS							
AIRPORT	23	1	24	7	1	8	32
CINCINNATI - NORTHERN							
KENTUCKY AIRPORT	35	4	39	5	10	15	54
LOUISVILLE AIRPORT							
AUTHORITY	17	0	17	0	0	0	17
TENNESSEE VALLEY							
AUTHORITY POLICE	37	1	38	1	5	6	44
TOTAL	112	6	118	13	16	29	147

# COLLEGES, SCHOOLS AND UNIVERSITIES 1998

AGENCY	FULL TIME LAW ENFORCEMENT OFFICERS			FUI	L TIME CIVE	TOTAL EMPLOYEES	
	MALE	FEMALE	TOTAL	MALE	FEMALE	TOTAL	
EASTERN KY UNIVERSITY	18	1	19	6	6	12	31
FAYETTE CO SCHOOLS	14	7	21	2	2	4	25
JEFF COMMUNITY COLLEGE	0	0	0	5	0	5	5
JEFFERSON CO SCHOOL SEC	5	0	5	3	2	5	10
KENTUCKY STATE UNIVERSITY	8	1	9	5	1	6	15
MOREHEAD STATE UNIVERSITY	10	0	10	3	4	7	17
MURRAY STATE UNIVERSITY	11	1	12	4	5	9	21
NORTHERN KY UNIVERSITY	16	1	17	7	2	9	26
UNIVERSITY OF KENTUCKY	28	6	34	8	4	12	46
UNIVERSITY OF LOUISVILLE	22	3	25	6	13	19	44
WESTERN KY UNIVERSITY	24	2	26	0	7	7	33
TOTAL	156	22	178	49	46	95	273

# **STATE AGENCIES**

AGENCY	FULL TIME LAW			FUL	L TIME CIVI	TOTAL	
	ENFORCEMENT OFFICERS			EMPLOYEES			EMPLOYEES
	MALE	FEMALE	TOTAL	MALE	FEMALE	TOTAL	
ALCOHOLIC BEVERAGE							
CONTROL	28	4	32	0	2	2	34
DIV OF FORESTRY							
ENFORCEMENT	179	10	189	4	18	22	211
FAIRGROUNDS SECURITY							
POLICE	7	6	13	2	1	3	16
FISH & WILDLIFE RESOURCES/							
KENTUCKY WATER PATROL	177	4	181	6	2	8	189
KENTUCKY HORSE PARK	6	2	8	0	0	0	8
KENTUCKY STATE POLICE	875	23	898	357	336	693	1,591
MOTOR VEHICLE							
ENFORCEMENT	154	12	166	44	63	107	273
PARK SECURITY	76	4	80	0	0	0	80
TOTAL	1,502	65	1,567	413	422	835	2,402
TOTAL ALL AGENCIES	6,874	684	7,558	849	1,262	2,111	9,669

#### LAW ENFORCEMENT OFFICERS ASSAULTED

A total of 610 police officers were assaulted in Kentucky during 1998. The chart below shows the type of activity the officer was performing; type of weapon used in the assault, and type of officer assignment.

Of the 610 officers assaulted, 176 officers received personal injury. This number represents 29% of the total number of officers assaulted. 92% of the police assaults were cleared.

TYPE OF ACTIVITY		TYPE OF WEAPON				TYPE OF ASSIGNMENT						
	TOTAL ASSAULT BY WEAPON	FIRE- ARM	KNIFE OR OTHER CUTTING INSTR- UMENT	OTHER DANGE- ROUS WEAPONS	HANDS, FISTS, FEET, ETC.	TWO- OFFICER VEHICLE	ONE-OFFICER VEHICLE		DETECTIVE OR SPECIAL ASSIGN		OTHER	
							ALONE	ASSIS- TED	ALONE	ASSIS- TED	ALONE	ASSIS- TED
Responding to "Disturbance" calls (family quarrels, man with gun, etc.)	121	17	8	17	79	10	45	64	0	1	0	1
Burglaries in progress or pursuing burglary suspects	9	0	0	4	5	0	6	2	0	0	0	1
Robberies in progress or pursuing robbery suspects	14	1	1	1	11	1	2	11	0	0	0	0
Attempting other arrests	152	8	1	10	133	11	22	99	2	3	4	11
Civil disorder (riot, mass disobedience)	7	1	0	0	6	0	0	5	0	0	0	2
Handling, transporting, custody of prisoners	70	1	2	3	64	3	26	30	0	5	0	6
Investigating suspicious persons or circumstances	33	7	2	4	20	3	13	10	2	3	1	1
Ambush, no warning	2	2	0	0	0	0	0	2	0	0	0	0
Mentally deranged	13	0	2	2	9	0	1	11	1	0	0	0
Traffic pursuits and stops	112	1	0	7.1	40		(2)	20	1	0	0	1
All other	112 77	1 4	0	71 26	40 47	9	62 16	39 37	1	6	5	3
TOTAL	610	42	16	138	414	46	193	310	7	18	10	26