

CALL NO. 402
CONTRACT ID. 192013
BUTLER COUNTY
FED/STATE PROJECT NUMBER 016GR19P001-FE06
DESCRIPTION CANEYVILLE ROAD (KY 79)
WORK TYPE GUARDRAIL
PRIMARY COMPLETION DATE 6/30/2019

LETTING DATE: January 25,2019

Sealed Bids will be received electronically through the Bid Express bidding service until 10:00 AM EASTERN STANDARD TIME January 25,2019. Bids will be publicly announced at 10:00 AM EASTERN STANDARD TIME.

NO PLANS ASSOCIATED WITH THIS PROJECT.

REQUIRED BID PROPOSAL GUARANTY: Not less than 5% of the total bid.

TABLE OF CONTENTS

PART I SCOPE OF WORK

- PROJECT(S), COMPLETION DATE(S), & LIQUIDATED DAMAGES
- CONTRACT NOTES
- STATE CONTRACT NOTES
- DGA BASE
- DGA BASE FOR SHOULDERS
- WASTE AND BORROW SITES
- COORDINATION OF WORK WITH OTHER CONTRACTS
- SHOULDER PREPARATION
- GUARDRAIL
- TYPICAL SECTION DIMENSIONS
- TRAFFIC CONTROL PLAN
- EROSION CONTROL PLAN FOR MAINTENANCE PROJECTS
- SKETCH MAP(S)
- MATERIAL SUMMARY
- SUMMARY SHEET(S)
- TYPICAL SECTION(S)
- DETAIL SHEET(S)

PART II SPECIFICATIONS AND STANDARD DRAWINGS

- SPECIFICATIONS REFERENCE
- SUPPLEMENTAL SPECIFICATION
- 2016 STANDARD DRAWINGS THAT APPLY
- TYPICAL GUARDRAIL INSTALLATIONS
- STEEL BEAM GUARDRAIL ("W" BEAM)
- STEEL GUARDRAIL POSTS
- DELINEATORS FOR GUARDRAIL

PART III EMPLOYMENT, WAGE AND RECORD REQUIREMENTS

- LABOR AND WAGE REQUIREMENTS
- EXECUTIVE BRANCH CODE OF ETHICS
- KENTUCKY EQUAL EMPLOYMENT OPPORTUNITY ACT OF 1978 LOCALITY / STATE
- PROJECT WAGE RATES / STATE

PART IV INSURANCE

PART V BID ITEMS

PART I SCOPE OF WORK

ADMINISTRATIVE DISTRICT - 03

CONTRACT ID - 192013 016GR19P001-FE06

COUNTY - BUTLER

PCN - MP01600791901 FE06 016 0079 015-016

CANEYVILLE ROAD (KY 79) (MP 15.322) 0.157 MILES NORTH OF OLD FLENER MONFORD ROAD EXTENDING NORTH TO 0.272 MILES NORTH OF OLD FLENER MONFORD ROAD (MP 15.436), A DISTANCE OF 0.11 MILES.GUARDRAIL

GEOGRAPHIC COORDINATES LATITUDE 37:17:30.00 LONGITUDE 86:39:52.00

PCN - MP01600791902 FE06 016 0079 018-19

CANEYVILLE ROAD (KY 79) (MP 18.675) 0.100 MILES NORTH OF LONNIE SNODGRASS ROAD EXTENDING NORTH TO 0.344 MILES SOUTH OF EVANS CEMETARY ROAD (MP 18.755), A DISTANCE OF 0.08 MILES.GUARDRAIL

GEOGRAPHIC COORDINATES LATITUDE 37:18:40.00 LONGITUDE 86:36:59.00

COMPLETION DATE(S):

SPECIFIED COMPLETION DATE - COMPLETED BY 06/30/2019 ALL ITEMS IN CONTRACT

CONTRACT NOTES

PROPOSAL ADDENDA

All addenda to this proposal must be applied when calculating bid and certified in the bid packet submitted to the Kentucky Department of Highways. Failure to use the correct and most recent addenda may result in the bid being rejected.

BID SUBMITTAL

Bidder must use the Department's electronic bidding software. The Bidder must download the bid file located on the Bid Express website (www.bidx.com) to prepare a bid packet for submission to the Department. The bidder must submit electronically using Bid Express.

JOINT VENTURE BIDDING

Joint venture bidding is permissible. All companies in the joint venture must be prequalified in one of the work types in the Qualifications for Bidders for the project. The bidders must get a vendor ID for the joint venture from the Division of Construction Procurement and register the joint venture as a bidder on the project. Also, the joint venture must obtain a digital ID from Bid Express to submit a bid. A joint bid bond of 5% may be submitted for both companies or each company may submit a separate bond of 5%.

UNDERGROUND FACILITY DAMAGE PROTECTION

The contractor shall make every effort to protect underground facilities from damage as prescribed in the Underground Facility Damage Protection Act of 1994, Kentucky Revised Statute KRS 367.4901 to 367.4917. It is the contractor's responsibility to determine and take steps necessary to be in compliance with federal and state damage prevention directives. When prescribed in said directives, the contractor shall submit Excavation Locate Requests to the Kentucky Contact Center (KY811) via web ticket entry. The submission of this request does not relieve the contractor from the responsibility of contacting non-member facility owners, whom shall be contacted through their individual Protection Notification Center. Non-compliance with these directives can result in the enforcement of penalties.

REGISTRATION WITH THE SECRETARY OF STATE BY A FOREIGN ENTITY

Pursuant to KRS 176.085(1)(b), an agency, department, office, or political subdivision of the Commonwealth of Kentucky shall not award a state contract to a person that is a foreign entity required by KRS 14A.9-010 to obtain a certificate of authority to transact business in the Commonwealth ("certificate") from the Secretary of State under KRS 14A.9-030 unless the person produces the certificate within fourteen (14) days of the bid or proposal opening. If the foreign entity is not required to obtain a certificate as provided in KRS 14A.9-010, the foreign entity should identify the applicable exception. Foreign entity is defined within KRS 14A.1-070.

For all foreign entities required to obtain a certificate of authority to transact business in the Commonwealth, if a copy of the certificate is not received by the contracting agency within the time frame identified above, the foreign entity's solicitation response shall be deemed non-responsive or the awarded contract shall be cancelled.

Businesses can register with the Secretary of State at https://secure.kentucky.gov/sos/ftbr/welcome.aspx .

SPECIAL NOTE FOR PROJECT QUESTIONS DURING ADVERTISEMENT

Questions about projects during the advertisement should be submitted in writing to the Division of Construction Procurement. This may be done by fax (502) 564-7299 or email to kytc.projectquestions@ky.gov. The Department will attempt to answer all submitted questions. The Department reserves the right not to answer if the question is not pertinent or does not aid in clarifying the project intent.

The deadline for posting answers will be 3:00 pm Eastern Daylight Time, the day preceding the Letting. Questions may be submitted until this deadline with the understanding that the later a question is submitted, the less likely an answer will be able to be provided.

The questions and answers will be posted for each Letting under the heading "Questions & Answers" on the Construction Procurement website (www.transportation.ky.gov/contract). The answers provided shall be considered part of this Special Note and, in case of a discrepancy, will govern over all other bidding documents.

HARDWOOD REMOVAL RESTRICTIONS

The US Department of Agriculture has imposed a quarantine in Kentucky and several surrounding states, to prevent the spread of an invasive insect, the emerald ash borer. Hardwood cut in conjunction with the project may not be removed from the state. Chipping or burning on site is the preferred method of disposal.

INSTRUCTIONS FOR EXCESS MATERIAL SITES AND BORROW SITES

Identification of excess material sites and borrow sites shall be the responsibility of the Contractor. The Contractor shall be responsible for compliance with all applicable state and federal laws and may wish to consult with the US Fish and Wildlife Service to seek protection under Section 10 of the Endangered Species Act for these activities.

ACCESS TO RECORDS

The contractor, as defined in KRS 45A.030 (9) agrees that the contracting agency, the Finance and Administration Cabinet, the Auditor of Public Accounts, and the Legislative Research Commission, or their duly authorized representatives, shall have access to any books, documents, papers, records, or other evidence, which are directly pertinent to this contract for the purpose of financial audit or program review. Records and other pregualification information confidentially

disclosed as part of the bid process shall not be deemed as directly pertinent to the contract and shall be exempt from disclosure as provided in KRS 61.878(1)(c). The contractor also recognizes that any books, documents, papers, records, or other evidence, received during a financial audit or program review shall be subject to the Kentucky Open Records Act, KRS 61.870 to 61.884.

In the event of a dispute between the contractor and the contracting agency, Attorney General, or the Auditor of Public Accounts over documents that are eligible for production and review, the Finance and Administration Cabinet shall review the dispute and issue a determination, in accordance with Secretary's Order 11-004.

April 30, 2018

SPECIAL NOTE FOR RECIPROCAL PREFERENCE

RECIPROCAL PREFERENCE TO BE GIVEN BY PUBLIC AGENCIES TO RESIDENT BIDDERS

By reference, KRS 45A.490 to 45A.494 are incorporated herein and in compliance regarding the bidders residency. Bidders who want to claim resident bidder status should complete the Affidavit for Claiming Resident Bidder Status along with their bid in the electronic bidding software. Submittal of the Affidavit should be done along the bid in Bid Express.

April 30, 2018

BUTLER COUNTY 016GR19P001-FE06

Contract ID: 192013 Page 9 of 48

DGA BASE

Unless otherwise noted, the Department estimates the rate of application for DGA Base to be 115 lbs/sy per inch of depth.

DGA BASE FOR SHOULDERS

Unless otherwise noted, the Department estimates the rate of application for DGA Base for Shoulders to be 115 lbs/sy per inch of depth. The Department will not measure necessary grading and/or shaping of existing shoulders prior to placing of DGA Base, but shall be incidental to the Contract unit price per ton for DGA Base.

Accept payment at the Contract unit price per ton as full compensation for all labor, materials, equipment, and incidentals for grading and/or shaping of existing shoulders and furnishing, placing, and compacting the DGA Base.

BUTLER COUNTY 016GR19P001-FE06

SPECIAL PROVISION FOR WASTE AND BORROW SITES

Obtain U.S. Army Corps of Engineer's approval before utilizing a waste or borrow site that involves "Waters of the United States". The Corps of Engineers defines "Waters of the United States" as perennial or intermittent streams, ponds or wetlands. The Corps of Engineers also considers ephemeral streams, typically dry except during rainfall but having a defined drainage channel, to be jurisdictional waters. Direct questions concerning any potential impacts to "Waters of the United States" to the attention of the appropriate District Office for the Corps of Engineers for a determination prior to disturbance. Be responsible for any fees associated with obtaining approval for waste and borrow sites from the U.S. Army Corps of Engineer or other appropriate regulatory agencies.

1-296 Waste & Borrow Sites 01/02/2012

COORDINATION OF WORK WITH OTHERS FE06 016 0079 015-016 FE06 016 0079 018-019

Be advised, there may be active project(s) adjacent to or within these projects. These may be KYTC administered contracts, work being performed as part of a KYTC issued encroachment permit, or work being performed by Department forces. The Engineer will coordinate the work of the Contractor and others within the limits of these projects. See Sections 105.06, 107.06 and 107.14.

SPECIAL NOTE FOR SHOULDER PREPARATION FE06 016 0079 015-016 FE06 016 0079 018-019

Grade, shape, and compact shoulders, adding additional materials, as shown on the typical section and as directed by the Engineer to provide proper template and foundation for the guardrail. The Department will not measure grading, shaping, and compacting shoulders for separate payment, but shall be incidental to the DGA placed on the shoulder.

SPECIAL NOTES FOR GUARDRAIL FE06 016 0079 015-016 FE06 016 0079 018-019

I. DESCRIPTION

Except as specified herein, perform all work in accordance with the Department's 2012 Standard and Supplemental Specifications and Standard and Sepia Drawings, current editions. Article references are to the Standard Specifications.

Furnish all equipment, labor, materials, and incidentals for the following work:

(1) Site preparation; (2) Shoulder preparation; (3) Install Guardrail, Guardrail Posts, Offset Blocks, and cribbing furnished by the Department; (4) Furnish and construct backfill for cribbing; (5) Furnish and install End Treatments and Terminal Sections; (6) Furnish and install Culvert Pipe, and Metal End Section; (7) Furnish and install Delineators for Guardrail; (8) Maintain and Control Traffic; and (9) All other work specified as part of this contract.

II. MATERIALS

Except as specified herein, provide for all materials to be sampled and tested in accordance with the Department's Sampling Manual, and make the materials available for sampling a sufficient time in advance of the use of the materials to allow for the necessary time for testing.

- A. Maintain and Control Traffic. See Traffic Control Plan.
- **B. Shoulder Preparation.** Use Dense Graded Aggregate (DGA) meeting the requirements of Section 302.02. Do not use Crushed Stone Base in lieu of DGA.
- **C. Guardrail.** The Department will furnish guardrail elements and radius rail, steel posts, approximately 62 Extra Length Steel posts (9 foot length), and Offset Blocks in general conformance to Section 814 and the Sepia Drawings, but may vary in some respects, such as gage, pre-punched hole patterns, etc. The Department will make the materials available to the Contractor at the Department's Bailey Bridge Lot in Frankfort, Kentucky, between the hours of 8:00 a.m. and 3:30 p.m. Monday through Friday. Determine curvature of radius rail for entrances and terminal sections and provide the Engineer a list of requirements fourteen (14) calendar days prior to beginning work. Load and deliver the guardrail materials to the project work site.

Punch additional post bolt slots as required in guardrail and paint with 2 coats of zinc dust-zinc oxide paint conforming to Federal Specification TT-P641.

Guardrail FE06 016 0079 015-016 FE06 016 0079 018-019 Page 2 of 5

The Contractor shall furnish guardrail hardware (nuts, bolts, and washers), End Treatments, and Terminal Sections in accordance with Section 814 and the Sepia Drawings.

D. Crib Wall. The Department will furnish recycled guardrail elements for cribbing. The Department will make the materials available to the Contractor at the Department's Bailey Bridge Lot in Frankfort, Kentucky, between the hours of 8:00 a.m. and 3:30 p.m. Monday through Friday. Provide the Engineer a list of requirements fourteen (14) calendar days prior to beginning work.

Select only structurally sound rail in generally good condition that can perform like new guardrail, including the galvanized coating, uniform thickness, and straight sections so as to prevent the backfill from escaping between installed sections. Prior to installation, obtain the Engineer's approval of cribbing material. Load and deliver the guardrail materials to the project work site.

Furnish Geotextile Fabric Type IV according to Section 843.01.

Furnish DGA for backfill according to Section 302.02. Do not use Crushed Stone Base in lieu of DGA.

- **E. Delineators for Guardrail.** Furnish Delineators for Guardrail according to Sepia Drawing 032.
- F. Culvert Pipe and Metal End Sections. See Special Note for Drainage.
- **G. Erosion Control.** See Special Note for Erosion Control.

III. CONSTRUCTION METHODS

- **A. Maintain and Control Traffic.** See Traffic Control Plan.
- **B. Site Preparation.** Be responsible for all site preparation, including but not limited to, clearing and grubbing, excavation, embankment, and removal of all obstructions or any other items; regrading, reshaping, adding and compacting of suitable materials on the existing shoulders to provide proper template or foundation for the guardrail; temporary pollution and erosion control; disposal, of excess and waste materials and debris; and final dressing, cleanup, and seeding and protection. Perform all site preparation as approved or directed by the engineer.
- **C. Erosion Control**. See Special Note for Erosion Control.
- **D.** Crib Wall. Install cribbing on extra length guardrail posts as shown on the detail drawing or as directed by the Engineer. Attach the cribbing to the guardrail posts by

Guardrail FE06 016 0079 015-016 FE06 016 0079 018-019 Page 3 of 5

welding to the posts with a minimum of three welded connections per section of guardrail, placed so that the guardrail ends align with and overlap at the posts and are not spliced between posts. Construct top of the cribbing flush with proposed DGA shoulder. If necessary, dig a trench adjacent to the cribbing. Place Geotextile Fabric on the cribbing as shown on the detail drawing. Backfill the cribbing with DGA.

E. Guardrail. Except as specified herein, install materials furnished by the Department and construct guardrail system according to Section 719 and the Standard, Sepia, and Detail Drawings. Determine curvature of radius rail for entrances and provide the Engineer a list of requirements fourteen (14) working days prior to beginning work.

Consider locations listed on the summary and/or shown on the drawings to be approximate only. The Engineer will determine the exact termini for individual guardrail installations and locations for Extra Length Posts at the time of construction. Unless directed otherwise by the Engineer, provide a minimum three (3) foot shoulder width. Construct radii at entrances and road intersections as directed by the Engineer.

Erect guardrail to the lines and grades shown on current Standard and Sepia Drawings or as directed by the Engineer by any method approved by the Engineer which allows construction of the guardrail to the true grade without apparent sags.

When installing guardrail, do not leave the blunt end exposed where it would be hazardous to the public. When it is not practical to complete the construction of the guardrail and the permanent end treatments and terminal sections first, provide a temporary end by connecting at least 25 feet of rail to the last post, and by slightly flaring, and burying the end of the rail completely into the existing shoulder. If left overnight, place a drum with bridge panel in advance of the guardrail end and maintain during use.

- **F.** Culvert Pipe and Metal End Sections. See Special Note for Drainage.
- **G. Delineators for Guardrail.** Construct Delineators for Guardrail according to the Delineators for Guardrail Sepia Drawing, except space 50 feet on centers.
- **H. Property Damage.** Be responsible for all damage to public and/or private property resulting from the work. Restore damaged roadway features and private property at no additional cost to the Department.
- **I. Coordination with Utility Companies.** Locate all underground, above ground and overhead utilities prior to beginning construction. Be responsible for contacting and maintaining liaison with all utility companies that have utilities located within the project limits. Do not disturb existing overhead or underground utilities. It is not anticipated that any utility facilities will need to be relocated and/or adjusted; however, in the event that it is discovered that the work does require that utilities be relocated and/or adjusted, the utility companies will work concurrently with the Contractor while relocating their

Guardrail FE06 016 0079 015-016 FE06 016 0079 018-019 Page 4 of 5

facilities. Be responsible for repairing all utility damage that occurs as a result of guardrail operations at no additional cost to the Department.

- **J. Right of Way Limits**. The Department has not established exact limits of the Right-of-Way. Limit work activities to obvious Right-of-Way, permanent or temporary easements, and work areas secured by the Department through consent and release of the adjacent property owners. Be responsible for all encroachments onto private lands.
- **K. Disposal of Waste.** Dispose of all removed concrete, debris, and other waste and debris off the Right-of-Way at sites obtained by the Contractor at no additional cost to thee Department. See Special; Note for Waste and Borrow.
- **L. Final Dressing, Clean Up, and Seeding and Protection.** Apply Class A Final Dressing to all disturbed areas, both on and off the Right-of-Way. Sow all disturbed earthen areas according to the Special Note for Erosion Control.

IV. METHOD OF MEASUREMENT

- A. Maintain and Control Traffic. See Traffic Control Plan.
- **B. Site preparation.** Other than the bid items listed, the Department will not measure Site Preparation for separate payment but shall be incidental to Guardrail, End Treatments, Bridge End Connectors, and Terminal Sections as applicable.
- **C. Crib Wall.** The Department will measure installed cribbing furnished by the Department in square feet of finished in-place area. The Department will not measure laps, cutoffs, excess, and waste. The Department will not measure geotextile fabric for payment but shall be incidental to Cribbing. The Department will measure DGA for backfill in tons according to Section 302.04.
- **D. Shoulder Preparation.** See Special Note for Shouldering.
- **E. Guardrail, Steel W Beam Single Face, Install.** The Department will measure the actual length of guardrail in linear feet furnished by the Department and installed by the Contractor. Contrary to section 719.04.01, the Department will measure the actual length of shop curved guardrail furnished by the Department in linear feet and will not multiply the actual length by a factor of 1.3 to determine the pay quantity. The Department will not measure punching post slot holes in guardrail furnished by the Department for payment bur shall be incidental to Guardrail, Steel W Beam Single Face, Install. The Department will not make a deduction for omitted posts or addition for nested rail, but shall be incidental to Guardrail, Steel W Beam Single Face, Install.
- **F.** Culvert Pipe and Metal End Sections. See Special Note for Drainage.

Guardrail FE06 016 0079 015-016 FE06 016 0079 018-019 Page 5 of 5

- **G. Guardrail Hardware.** The Department will not measure guardrail hardware for separate payment but shall be incidental to Guardrail, Steel W Beam Single Face, Install.
- H. End Treatments and Terminal Sections. See Section 719.04.
- **I. Delineators for Guardrail.** See Delineators for Guardrail Sepia Drawing 32.
- **J. Erosion Control.** See Special Note for Erosion Control.

V. BASIS OF PAYMENT

- A. Maintain and Control Traffic. See Traffic Control Plan.
- **B. Shouldering.** See Special Note for Shouldering.
- C. Dense Graded Aggregate (Shouldering). See Section 305.05.
- **D.** Crib Wall. Accept payment at the Contract unit prices per square foot of finished in place area of Cribbing and per ton of DGA as full compensation for all labor, equipment, materials, and incidentals necessary to load cribbing furnished by the Department, deliver to the project site and install on the guardrail posts; Furnish and place geotextile fabric; and backfill with DGA.
- E. Guardrail, Steel W Beam Single Face, Install. See Section 719.05.
- F. End Treatments and Terminal Sections. See Section 719.05
- G. Culvert Pipe and Metal End Sections. See Special Note for Drainage.
- **H. Delineators for Guardrail.** See Delineators for Guardrail Sepia Drawing 032.

BUTLER COUNTY 016GR19P001-FE06 Contract ID: 192013 Page 18 of 48

SPECIAL NOTE FOR TYPICAL SECTION DIMENSIONS

Consider the dimensions shown on the typical sections for pavement and shoulder widths and thickness' to be nominal or typical dimensions. The Engineer may direct or approve varying the actual dimensions to be constructed to fit existing conditions. Do not widen existing pavement or shoulders unless specified elsewhere in this proposal or directed by the engineer.

1-3725 Typical Section Dimensions 01/02/2012

TRAFFIC CONTROL PLAN FE06 016 0079 015-016 FE06 016 0079 018-019

TRAFFIC CONTROL GENERAL

Except as provided herein, maintain and control traffic in accordance with the 2012 Standard and Supplemental Specifications and the Standard and Sepia Drawings, current editions. Except for the roadway and traffic control bid items listed, all items of work necessary to maintain and control traffic will be paid at the lump sum bid price to "Maintain and Control Traffic".

Contrary to Section 106.01, furnish new, or used in like new condition, traffic control devices at the beginning of the work and maintain in like new condition until completion of the work.

PROJECT PHASING & CONSTRUCTION PROCEDURES

Maintain alternating one-way traffic during construction. Provide a minimum clear lane width of ten (10) feet; however, provide for passage of vehicles of up to 16 feet in width. If traffic is stopped due to construction operations, and a school bus on an official run arrives on the scene, make provisions for the passage of the bus as quickly as possible.

LANE & SHOULDER CLOSURES

The Engineer may specify days and hours when lane closures will not be allowed. Do not leave lane closures in place during non-working hours. Protect partially completed guardrail installations with a shoulder closure during non-working hours. Do not store materials or equipment on shoulders during non-working hours.

SIGNS

The Engineer may require additional signing and/or traffic control devices in addition to the items shown on the Standard Drawings. Provide sign posts and splices compliant with NCHRP 350 or MASH. Provide manufacturer's documentation validating this compliance to the Engineer prior to installation. Install signs, including any splices, according to manufacturer's specifications and installation recommendations. Contrary to section 112.04.02, the Department will measure only long term signs (signs intended to be continuously in place for more than 3 days) for payment. The Department will not measure; short term signs (signs intended to be left in place for 3 days or less) for payment, but shall be incidental to Maintain and Control Traffic. Contrary to Section 112.04.02, the Department will measure individual signs only once for payment, regardless of how many times they are erected or relocated. The Department will not measure replacements for damaged signs directed by the Engineer to be replaced due to poor condition or reflectivity.

Traffic Control Plan FE06 016 0079 015-016 FE06 016 0079 018-019 page 2 of 2

CHANGEABLE MESSAGE SIGNS

If deemed necessary by the Engineer, the Department will furnish, operate, and maintain Changeable Message Signs.

BARRICADES

The Department will not measure barricades used in lieu of barrels and cones for channelization or delineation, but shall be incidental to Maintain and Control Traffic according to Section 112.04.01.

PAVEMENT EDGE DROP-OFFS

Protect pavement edges that traffic is not expected to cross, except accidentally, as follows:

2" or less – No protection required.

Greater than 2" - Protect drop-offs greater the 2 inches within 10 feet of traffic with a shoulder closure.

Pedestrians & Bicycles - Protect pedestrian and bicycle traffic as directed by the Engineer.

SPECIAL NOTE FOR EROSION CONTROL FE06 016 0079 015-016 FE06 016 0079 018-019

I. DESCRIPTION

Perform all erosion and water pollution control work in accordance with the Department's Standard and Interim Supplemental Specifications, Special Provisions and Special Notes, and Standard and Sepia Drawings, current editions, and as directed by the Engineer. Section references are to the Standard Specifications. This work shall consist of:

(1) Developing and preparing a Best Management Practices Plan (BMP) tailored to suit the specific construction phasing for each site within the project; (2) Preparing the project site for construction, including locating, furnishing, installing, and maintaining temporary and/or permanent erosion and water pollution control measures as required by the BMP prior to beginning any earth disturbing activity on the project site; (3) Clearing and grubbing and removal of all obstructions as required for construction; (4) Removing all erosion control devices when no longer needed; (5) Restoring all disturbed areas as nearly as possible to their original condition; (6) Preparing seedbeds and permanently seeding all disturbed areas; (7) Providing a Kentucky Erosion Prevention and Sediment Control Program (KEPSC) qualified inspector; and (8) Performing any other work to prevent erosion and/or water pollution as specified by this contract, required by the BMP, or as directed by the Engineer.

II. MATERIALS

Furnish materials in accordance with these notes, the Standard Specifications and Interim Supplemental Specifications, and applicable Special Provisions and Special Notes, and Standard and Sepia Drawings, current editions. Provide for all materials to be sampled and tested in accordance with the Department's Sampling Manual. Unless directed otherwise by the Engineer, make the materials available for sampling a sufficient time in advance of the use of the materials to allow for the necessary time for testing.

III. CONSTRUCTION

Be advised, these Erosion Control Plan Notes do not constitute a BMP plan for the project. Jointly with the Engineer, prepare a site-specific BMP plan for each drainage area within the project in accordance with Section 213. Provide a unique BMP at each project site using good engineering practices taking into account existing site conditions, the type of work to be performed, and the construction phasing, methods and techniques to be utilized to complete the work. Be responsible for all erosion prevention, sediment control, and water pollution prevention measures required by

Erosion Control FE06 016 0079 015-016 FE06 016 0079 018-019 Page 2 of 3

the BMP for each site. Represent and warrant compliance with the Clean Water Act (33 USC Section 1251 et seq.), the 404 Permit, the 401 Water Quality Certification, and applicable state and local government agency laws, regulations, rules, specifications, and permits. Contrary to Section 105.05, in case of discrepancy between theses notes, the Standard Specifications, Interim Supplemental Specifications, Special and Special Notes, Standard and Sepia Drawings, and such state and local government agency requirements, adhere to the most restrictive requirement.

Conduct operations in such a manner as to minimize the amount of disturbed ground during each phase of the construction and limit the haul roads to the minimum required to perform the work. Preserve existing vegetation not required to be removed by the work or the contract. Seed and/or mulch disturbed areas at the earliest opportunity. Use silt fence, silt traps, temporary ditches, brush barriers, erosion control blankets, sodding, channel lining, and other erosion control measures in a timely manner as required by the BMP and as directed or approved by the Engineer. Prevent sediment-laden water from leaving the project, entering an existing drainage structure, or entering a stream.

Provide for erosion control measures to be in place and functioning prior to any earth disturbance within a drainage area. Compute the volume and size of silt control devices necessary to control sediment during each phase of construction. Remove sediment from silt traps before they become a maximum of ½ full. Maintain silt fence by removing accumulated trappings and/or replacing the geotextile fabric when it becomes clogged, damaged, or deteriorated, or when directed by the Engineer. Properly dispose of all materials trapped by erosion control devices at approved sites off the right of way obtained by the Contractor at no additional cost to the Department (See Special Note for Waste and Borrow).

As work progresses, add or remove erosion control measures as required by the BMP applicable to the Contractor's project phasing and construction methods and techniques. Update the volume calculations and modify the BMP as necessary throughout the duration of the project. Ensure that an updated BMP is kept on site and available for public inspection throughout the life of the project.

After all construction is complete, restore all disturbed areas in accordance with Section 212. Completely remove all temporary erosion control devices not required as part of the permanent erosion control from the construction site. Prior to removal, obtain the Engineer's concurrence of items to be removed. Grade the remaining exposed earth (both on and off the Right of-Way) as nearly as possible to its original condition, or as directed by the Engineer. Prepare the seedbed areas and sow all exposed earthen areas with the applicable seed mixture(s) according to Section 212.03.03.

Erosion Control FE06 016 0079 015-016 FE06 016 0079 018-019 Page 3 of 3

IV. MEASUREMENT

Erosion Control Blanket. If required by the BMP, the Department will measure Erosion Control Blanket according to Section 212.04.07.

Sodding. If required by the BMP, the Department will measure Sodding according to Section 212.04.08.

Channel Lining. See Section 703.04.05.

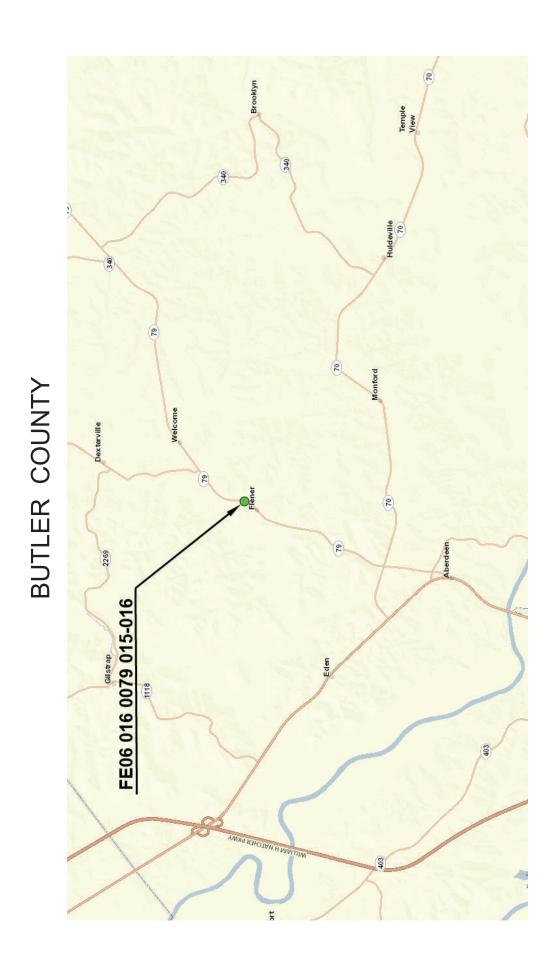
Erosion Control. Contrary to Sections 212.04, 213.04, and 703.04 other than Erosion Control Blankets, Sodding, and Channel Lining, the Department will not measure Erosion Control or developing, updating, and maintaining a BMP plan for each site; providing a KEPSC qualified inspector; locating, furnishing, installing, inspecting, maintaining, and removing erosion and water pollution control items; Roadway Excavation, Borrow Excavation, Embankment In Place, Topsoil Furnished and Placed, and Spreading Stockpiled Topsoil; Topdressing Fertilizer, Temporary and Permanent Seeding and Protection, Special Seeding Crown Vetch, and Temporary Mulch; Sedimentation Basin and Clean Sedimentation Basin, Silt Trap Type "A" and Clean Silt Trap Type "B" and Clean Silt Trap Type "B"; Silt Trap Type "C" and Clean Silt Trap Type "C"; Temporary Silt Fence and Clean Temporary Silt Fence; Plants, Vines, Shrubs, and Trees; Gabion and Dumped Stone Deflectors and Riffle Structures; Boulders; Temporary Ditches and clean Temporary Ditches; Geotextile Fabric, and all other erosion and water pollution control items required by the BMP or the Engineer, but shall be incidental to the applicable items of work.

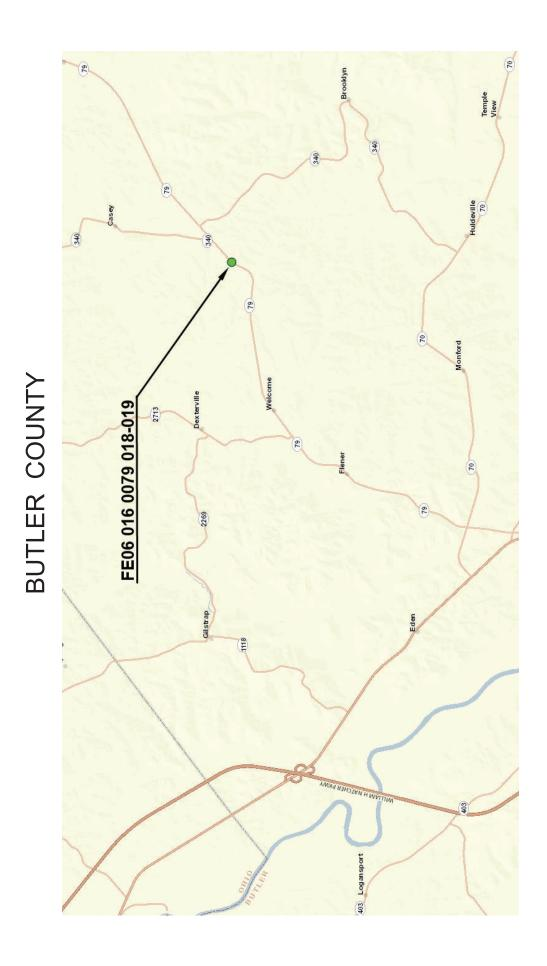
V. Basis of Payment

Erosion Control Blanket. If not listed as a bid item, but required by the BMP, the Department will pay for Erosion Control Blankets as Extra Work according to Sections 104.03 and 109.04.

Sodding. If not listed as a bid item, but required by the BMP, the Department will pay for Sodding as Extra Work according to Sections 104.03 and 109.04.

Channel Lining. If not listed as a bid item, but required by the BMP, the Department will pay for Sodding as Extra Work according to Sections 104.03 and 109.04.





MATERIAL SUMMARY

NTRACT ID: 192013	016GR19P001-FE06	MP01600791901
NTRACT ID: 192013	016GR19P001-FE06	MP01600791901

CANEYVILLE ROAD (KY 79) 0.157 MILES NORTH OF OLD FLENER MONFORD ROAD EXTENDING NORTH TO 0.272 MILES NORTH OF OLD FLENER MONFORD ROAD GUARDRAIL, A DISTANCE OF .11 MILES.

Project Line No	Bid Code	DESCRIPTION	Quantity	Unit
0005	02562	TEMPORARY SIGNS	150.00	SQFT
0010		MAINTAIN & CONTROL TRAFFIC - (FE06 016 0079 015-016)	1.00	LS
0015	00461	CULVERT PIPE-15 IN	130.00	LF
0020	02373	GUARDRAIL END TREATMENT TYPE 3	1.00	EACH
0025	02360	GUARDRAIL TERMINAL SECTION NO 1	1.00	EACH
0030	02353	INSTALL GUARDRAIL-STEEL W BM-S FACE	612.50	LF
0035	01987	DELINEATOR FOR GUARDRAIL BI DIRECTIONAL WHITE	13.00	EACH
0040	00001	DGA BASE - (SHOULDER PRRPARATION)	100.00	TON
0045	01380	METAL END SECTION TY 2-15 IN	1.00	EACH
0050	02569	DEMOBILIZATION	1.00	LS
0055	00001	DGA BASE - (BACKFILL CRIBBING)	25.00	TON
0060	03236	CRIBBING	150.00	SQFT

CONTRACT ID: 192013 016GR19P001-FE06 MP01600791902

CANEYVILLE ROAD (KY 79) 0.100 MILES NORTH OF LONNIE SNODGRASS ROAD EXTENDING NORTH TO 0.344 MILES SOUTH OF EVANS CEMETARY ROAD GUARDRAIL, A DISTANCE OF .08 MILES.

Project Line No	Bid Code	DESCRIPTION	Quantity	Unit
0065	00001	DGA BASE - (SHOULDER PREPARATION)	100.00	TON
0070	00461	CULVERT PIPE-15 IN	150.00	LF
0075	01380	METAL END SECTION TY 2-15 IN	2.00	EACH
0800	01987	DELINEATOR FOR GUARDRAIL BI DIRECTIONAL WHITE	19.00	EACH
0085	02353	INSTALL GUARDRAIL-STEEL W BM-S FACE	875.00	LF
0090	02360	GUARDRAIL TERMINAL SECTION NO 1	2.00	EACH
0095	02373	GUARDRAIL END TREATMENT TYPE 3	2.00	EACH
0100	02562	TEMPORARY SIGNS	150.00	SQFT
0105		MAINTAIN & CONTROL TRAFFIC - (FE06 016 0079 018-19)	1.00	LS
0110	02569	DEMOBILIZATION	1.00	LS
0115	00001	DGA BASE - (BACKFILL CRIBBING)	300.00	TON
0120	03236	CRIBBING	3,000.00	SQFT

GUARDRAIL SUMMARY FE06 016 0079 015-016

	INSTA	INSTALL GUARDRAIL-STEEL W BEA	RAIL-STEE	IL W BEAM-SI	AM-SINGLE FACE			RE	REMOVE GUARDRAIL	DRAIL	
LANE	END TREATMENT	END BEGIN END END TREATMENT MILEPOINT TREATM	END MILEPOINT	END TREATMENT	SINGLE FACE (LF)	REMARKS	LANE	BEGIN MILEPOINT	BEGIN END LENGT MILEPOINT (LF)	LENGTH (LF)	REMARKS
NORTH BOUND	TYPE 3	15.327	15.437	RADIUS & TERM SECT NO. 1	612.5	12 EXTRA LENGTH POSTS					
		TOTALS			612.5						

12 EACH (Furnished by Department)

EXTRA LENTH POSTS (9 Foot)

TERMINAL SECTION NO. 1

0 Each (Furnished by Contractor) 1 Each (Furnished by Contractor) 0 Each (Furnished by Contractor) 1 Each (Furnished by Contractor)

> **END TREATMENT TYPE TYPE 3 END TREATMENT TYPE TYPE 7**

END TREATMENT TYPE TYPE 1

GUARDRAIL SUMMARY FE06 016 0079 018-019

		 		 _
	REMARKS			
RAIL	LENGTH (LF)			
REMOVE GUARDRAIL	END MILEPOINT			
REMO	BEGIN MILEPOINT			
	LANE			
	REMARKS	25 EXTRA LENGTH POSTS	25 EXTRA LENGTH POSTS	
E FACE	SINGLE FACE (LF)	425.0	400.0	825.0
INSTALL GUARDRAIL-STEEL W BEAM-SINGLE FACE	END TREATMENT	RADIUS & TERM SECT NO. 1	RADIUS & TERM SECT NO. 1	
L-STEEL W	END MILEPOINT	18.755	18.749	
GUARDRAII	BEGIN MILEPOINT	18.675	18.675	TOTALS
INSTALL	END TREATMENT	TYPE 3	TYPE 3	
	LANE	NORTH	SOUTH	

END TREATMENT TYPE TYPE 1

END TREATMENT TYPE TYPE 3 END TREATMENT TYPE TYPE 7

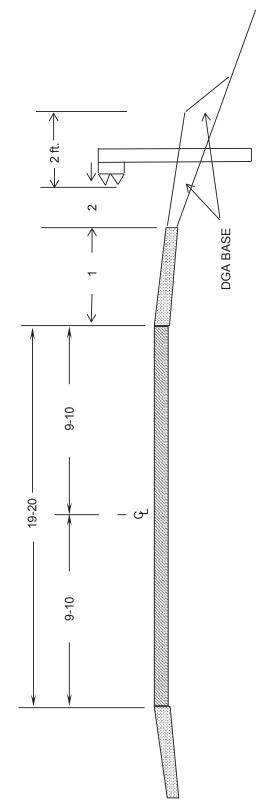
TERMINAL SECTION NO. 1
EXTRA LENTH POSTS (9 foot)

2 Each (Furnished by Contractor) 0 Each (Furnished by Contractor) 2 Each (Furnished by Contractor)

0 Each (Furnished by Contractor)

50 EACH (Furnished by Department)

FE06 016 0079 015-016 FE06 016 0079 018-019 TYPICAL SECTION

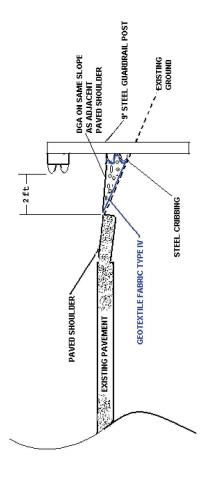


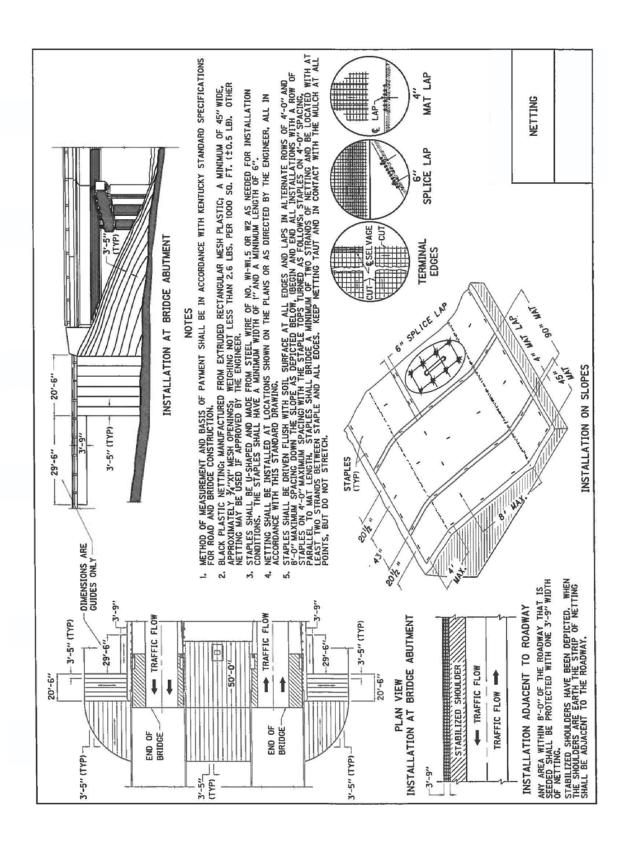
Install Guardrail Face 2.0' minimum from edge of pavement or as directed by the Engineer.
1.) Grade, shape and compact shoulder as shown or as directed by the Engineer. Incidental to DGA, guardrail and end treatments.

- 3.0
- Install cribbing as directed by the Engineer. Grade and shape ditch to install 15" culvert pipe for Type 3 End Treatments. Incidental to pipe.

BUTLER COUNTY

GUARDRAIL SYSTEM WITH CRIBBING





PART II

SPECIFICATIONS AND STANDARD DRAWINGS

SPECIFICATIONS REFERENCE

Any reference in the plans or proposal to previous editions of the *Standard Specifications* for Road and Bridge Construction and Standard Drawings are superseded by Standard Specifications for Road and Bridge Construction, Edition of 2012 and Standard Drawings, Edition of 2016.

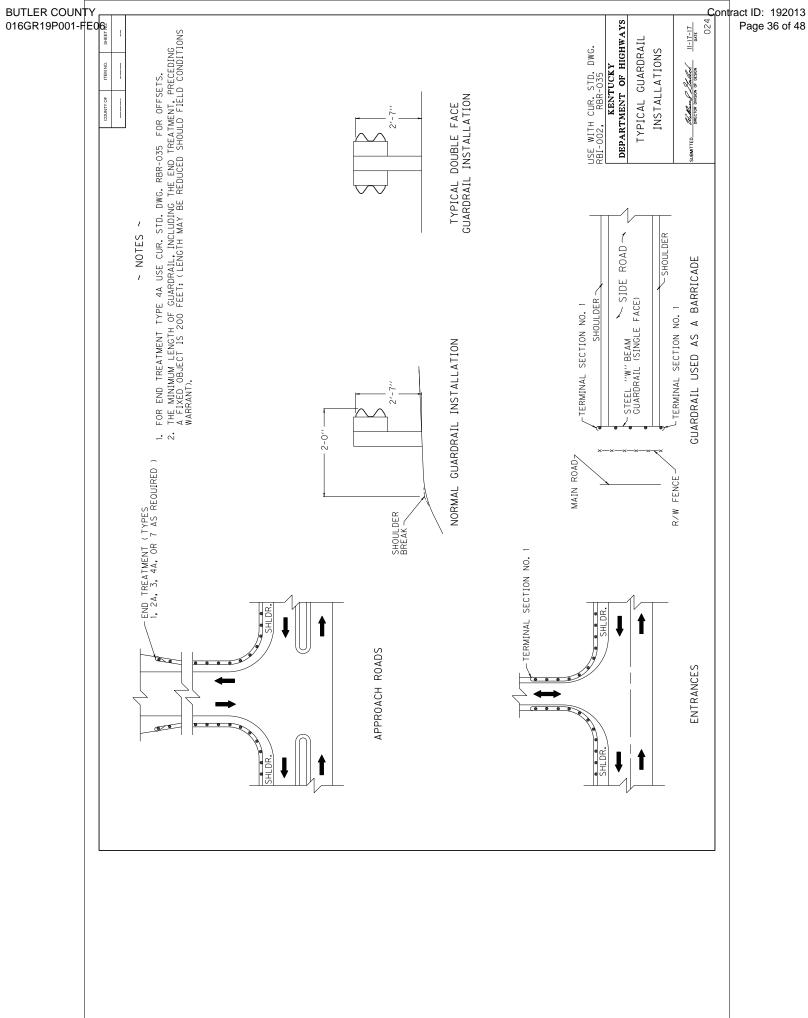
SUPPLEMENTAL SPECIFICATIONS

The contractor shall use the Supplemental Specifications that are effective at the time of letting. The Supplemental Specifications can be found at the following link:

 $\underline{http://transportation.ky.gov/Construction/Pages/Kentucky-Standard-Specifications.aspx}$

2016 APPLICABLE KENTUCKY STANDARD DRAWINGS FE06 016 0079 015-016 FE06 016 0079 015-016

TYPICAL GUARDRAIL INSTALLATIONS	RBI-002-07
GUARDRAIL COMPONENTS	RBR-005-11
GUARDRAIL TERMINAL SECTIONS	RBR-010-06
GUARDRAIL END TREATMENT TYPE 3	RBR-030-05
GUARDRAIL END TREATMENT TYPE 3 PIPE DRAINAGE DETAIL	RBR-031-01
GUARDRAIL END TREATMENT TYPE 3 ALTERNATE ANCHOR	RBR-032
CULVERT, ENTRANCE, & STORM SEWER PIPE TYPES & COVER HEIGHTS	RDI-001-10
PIPE BEDDING FOR CULVERTS, ENTRANCE AND STORM SEWER PIPE	RDI-020-09
PIPE BEDDING FOR CULVERTS, ENTRANCE AND STORM SEWER REINFORCED	
CONCRETE PIPE	
PIPE BEDDING, TRENCH CONDITION	RDI-025-05
PIPE BEDDING, TRENCH CONDITION REINFORCED CONCRETE PIPE	RDI-026-05
COATINGS, LININGS AND PAVINGS FOR NON-STRUCTURAL PLAE PIPE	RDI-035-02
TEMPORARY SILT DENCE	
SILT TRAP TYPE A	RDX-220-05
SILT TRAP TYPE B	RDX-225-01
CURVE WIDENING AND SUPERELEVATION TRANSITIONS	RGS-001-07
MISCELLANEOUS STANDARDS	RGX-001-06
ONE POINT PROCTER FAMILY OF CURVES	RGX-200-01
APPROACHES, ENTRANCES, AND MAIL BOX TURNOUT	RPM-110-07
LANE CLOSURE TWO-LANE HIGHWAY	TTC-100-04
SHOULDER CLOSURE	
PAVEMENT CONDITION WARNING SIGNS	TTD-125-02



BUTLER COUNTY 016GR19P001-FE06 Contract ID: 192013 Page 37 of 48 DEPARTMENT OF HIGHWAYS DIMENSIONAL TOLERANCES NOT SHOWN OR IMPLIED ARE INTENDED TO BE THOSE CONSISTENT WITH THE PROPER FUNCTIONING OF THE PART, INCLUDING ITS APPEARANCE AND ACCEPTED MANUFACTURING PRACTICES. 027 11-17-17 DATE SHEET NO. (4) TOLERANCE + 11/4", -1/4" (5) 8-5g" x 11/4" LONG BUTTON HEAD BOLTS AND HEX HEAD RECESS NUTS REQUIRED FOR EACH RAIL SPLICE.

(6) EINGTH EQUALS POST AND BLOCK WIDTH PLUS 2", FOR BOLT OR 21/4" FOR THREADED ROD.

(7) GALVANIZED STEEL IOG COMMON COATED MAIL (DRIVE NAIL AT THE TOP OR BOTTOM CENTER OF BLOCK AND POST AFTER BOLT IS INSTALLED. 2. THE RAIL ELEMENT SHALL COMPLY WITH AASHTO M-180 -CLASS A, TYPE II. 5g"x8" BUTTON HEAD BOLT, HEX HEAD RECESS NUT AND ONE 5g" ROUND WASHER (TYP.). BOLT SHALL HAVE A MINIMUM THREAD LENGTH OF 2". 10.BOTH 12"-6" AND 25' LENGTHS OF "W" BEAM GUARDRAIL SECTIONS WILL BE PERMITTED UNLESS OTHERWISE DIRECTED BY THE ENGINEER. $\S_6^{\prime\prime}$ & STEEL THREADED ROD AND TWO (2) HEX HEAD NUTS OR $\S_6^{\prime\prime}$ & BUTTON OR HEX HEAD BOLT AND HEX HEAD NUT. 3. ALL LAPS SHALL BE PLACED IN THE DIRECTION OF TRAFFIC FLOW. KENTUCKY STEEL BEAM ITEM NO. GUARDRAIL ("W" BEAM Milliam & Phillick DIRECTOR DIVISION OF DESIGN COUNTY OF BID ITEM AND UNIT TO BID CUARDRAIL-STEEL W BEAM-S FACE OR GUARDRAIL-STEEL W BEAM-D FACE EEQUIRED FOR DOUBLE RAIL ~ NOTES ~ RAIL HEIGHT ٠ι٤ 6 6'-3" C-C POST SPACING TRAFFIC 121/4′′ - TOLERANCE SECTION C-C (RAIL CORRUGATED SHEET STEEL BEAM) : 91/1-1 + 31/4" OFFSET BLOCK TYPE 3 RAIL SPLICE DOUBLE FACE RAIL WITH TIMBER POST !‰" R→ (DOUBLE FACE RAIL OR SINGLE FACE RAIL) 111/32'' 3//16 ¹⁵/6″ R→ SECTION A-A EFFECTIVE LENGTH OF BEAM 6'-3" C-C POST SPACING %"x 1/8" SPLICE BOLT SLOT ELEVATION VIEW BLOCK TYPE -12'-6" OR 25'-0" PLAN VIEW TRAFFIC @ OFFSET BLOCK TYPE 3 **(** OFFSET 0 0 0 121/2" LAP 4" 41/2" DOUBLE FACE RAIL WITH ROUND TIMBER POST RAIL SPLICE SECTION A-A 0 0 34"x 21/2" POST BOLT SLOT 6'-3" 0. GUARDRAIL POST ت **ا** 6'-3" C-C POST SPACING OFFSET BLOCK TYPE 4 9 0 DOUBLE FACE RAIL WITH STEEL POST (W6×9) (TIMBER OR APPROVED COMPOSITE OFFSET BLOCK RAIL SPLICE SECTION B-B

0

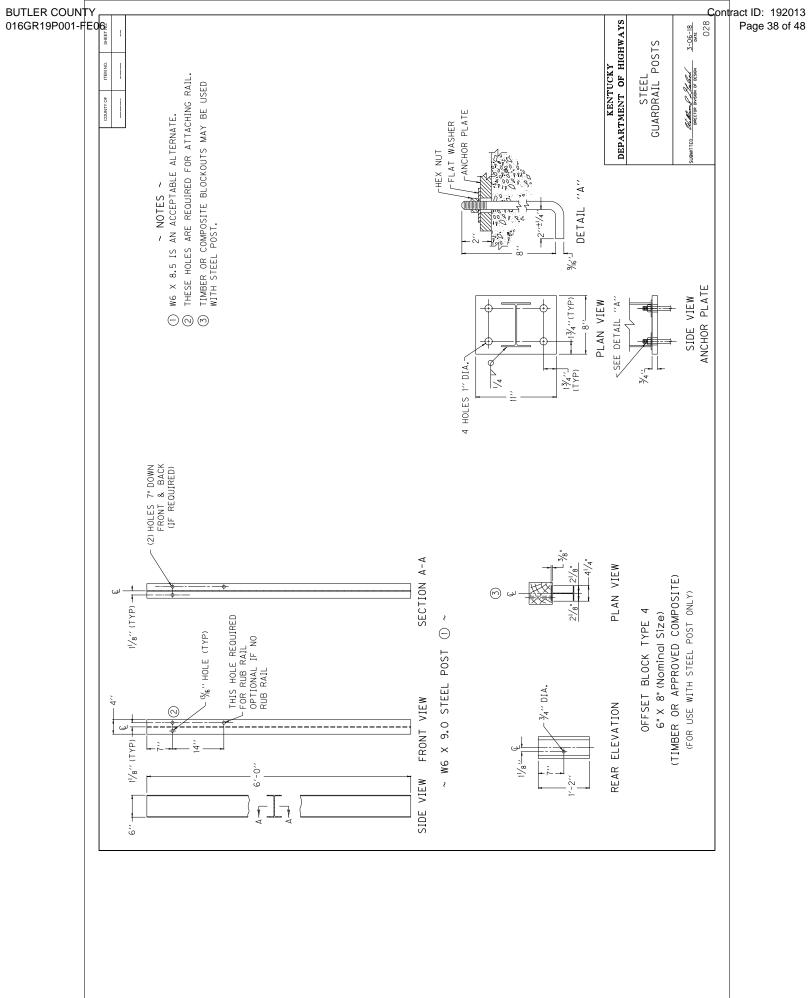
0

0

0

0

SECTION A-A



BUTLER COUNTY 016GR19P001-FE06 Contract ID: 192013 Page 39 of 48 032 DEPARTMENT OF HIGHWAYS 11-17-17 DATE SHEET NO. ISOMETRIC VIEW USE WITH CUR. STD. DWGS. RBM-020, RBR-060 DELINEATORS FOR GUARDRAIL ITEM NO. KENTUCKY Milliam & Halled.
DIRECTOR DIVISION OF DESIGN COUNTY OF WHEN CONCRETE BARRIERS EXTEND ACROSS BRIDGE STRUCTURES IN LIEU OF STEEL BEAM GUARDRAIL, DELINEATORS SHALL BE INSTALLED AT SAME VERTICAL ALIGNMENT AS ON THE GUARDRAIL, AND DELINEATORS SHALL COMPLY WITH CURRENT STANDARD DRAWING RBM-020. DELINEATOR DELINEATORS SHALL BE INSTALLED IN ACCORDANCE WITH MANUFACTURER'S RECOMMENDATIONS, BID ITEMS AND UNIT TO BID
DELINEATOR FOR GUARDRAIL B/W
DELINEATOR FOR GUARDRAIL M/W
DELINEATOR FOR GUARDRAIL M/Y
DELINEATOR FOR GUARDRAIL M/Y
DELINEATORS SHALL BE MEASURED AND PAID FOR AT THE CONTRACT UNIT PRICE EACH AND
SHALL INCLUDE ALL MATERIALS AND LABOR NECESSARY FOR ONE COMPHETE INSTALLATION. DIMENSIONS SHOWN ARE APPROXIMATE AND ARE SUBJECT TO MANUFACTURER'S TOLERANCES. DELINEATORS SHALL NOT BE INSTALLED WITHIN THE PAY LIMITS OF THE END TREATMENT. DELINEATOR SHAPE AND DIMENSIONS ARE SHOWN FOR ILLUSTRATION PURPOSES ONLY. TYPES OF DELINEATORS PERMITTED SHALL BE FROM THE LIST OF APPROVED MATERIALS. SPACING SHOULD BE ADJUSTED IN CURVES SO THAT SEVERAL DELINEATORS ARE ALWAYS SIMULTANEOUSLY VISIBLE TO THE ROAD USER. APPROXIMATE DELINEATOR SPACING - MONO-DIRECTIONAL WHITE DELINEATOR FOR GUARDRAIL FACING TRAFFIC - MONO-DIRECTIONAL YELLOW DELINEATOR BI-DIRECTIONAL WHITE DELINEATOR FOR GUARDRAIL FACING TRAFFIC 100 50, FOR GUARDRAIL FACING TRAFFIC DELINEATORS SHALL BE MANUFACTURED FROM 12 GA. GALVANIZED STEEL. BI-DIRECTIONAL WHITE DELINEATOR FOR GUARDRAIL FACING TRAFFIC GUARDRAIL DELINEATORS SHALL BE REQUIRED ON ALL GUARDRAIL, PLACEMENT OF DELINEATORS FOR GUARDRAIL TANGENT CURVE TRAFFIC TRAFFIC TRAFFIC NOTES TRAFFIC DIMENSIONS SHOWN ARE FOR ONE VERSION OF A WEB-MOUNTED CUARDRAIL DELINEATOR. DELINEATORS WITH ALTERNATE DIMENSIONS MAY BE CONSIDERED FOR INCLUSION ON THE APPROVED PRODUCTS LIST. SIDE VIEW SIDE VIEW GUARDRAIL DELINEATOR ъ. 4. c. o. TYPE IX SHEETING, YELLOW OR WHITE 2 1/2" TRAFFIC 1/2" 2 **DELINEATOR** FRONT VIEW PLAN VIEW - 1 1/2"-2, FRONT VIEW GUARDRAIL

PART III

EMPLOYMENT, WAGE AND RECORD REQUIREMENTS

Contract ID: 192013 Page 41 of 48

TRANSPORTATION CABINET DEPARTMENT OF HIGHWAYS

LABOR AND WAGE REQUIREMENTS APPLICABLE TO OTHER THAN FEDERAL-AID SYSTEM PROJECTS

- I. Application
- II. Nondiscrimination of Employees (KRS 344)

I. APPLICATION

- 1. These contract provisions shall apply to all work performed on the contract by the contractor with his own organization and with the assistance of workmen under his immediate superintendence and to all work performed on the contract by piecework, station work or by subcontract. The contractor's organization shall be construed to include only workmen employed and paid directly by the contractor and equipment owned or rented by him, with or without operators.
- 2. The contractor shall insert in each of his subcontracts all of the stipulations contained in these Required Provisions and such other stipulations as may be required.
- 3. A breach of any of the stipulations contained in these Required Provisions may be grounds for termination of the contract.

II. NONDISCRIMINATION OF EMPLOYEES

AN ACT OF THE KENTUCKY GENERAL ASSEMBLY TO PREVENT DISCRIMINATION IN EMPLOYMENT KRS CHAPTER 344 EFFECTIVE JUNE 16, 1972

The contract on this project, in accordance with KRS Chapter 344, provides that during the performance of this contract, the contractor agrees as follows:

- 1. The contractor shall not fail or refuse to hire, or shall not discharge any individual, or otherwise discriminate against an individual with respect to his compensation, terms, conditions, or privileges of employment, because of such individual's race, color, religion, national origin, sex, disability or age (forty and above); or limit, segregate, or classify his employees in any way which would deprive or tend to deprive an individual of employment opportunities or otherwise adversely affect his status as an employee, because of such individual's race, color, religion, national origin, sex, disability or age forty (40) and over. The contractor agrees to post in conspicuous places, available to employees and applicants for employment, notices to be provided setting forth the provisions of this nondiscrimination clause.
- 2. The contractor shall not print or publish or cause to be printed or published a notice or advertisement relating to employment by such an employer or membership in or any classification or referral for employment by the employment agency, indicating any preference, limitation, specification, or discrimination, based on race, color, religion, national origin, sex, or age forty (40) and over, or because the person is a qualified individual with a disability, except that such a notice or advertisement may indicate a preference, limitation, or specification based on religion, national origin, sex, or age forty (40) and over, or because the person is a qualified individual with a disability, when religion, national origin, sex, or age forty (40) and over, or because the person is a qualified individual with a disability, is a bona fide occupational qualification for employment.

- 3. If the contractor is in control of apprenticeship or other training or retraining, including on-the-job training programs, he shall not discriminate against an individual because of his race, color, religion, national origin, sex, disability or age forty (40) and over, in admission to, or employment in any program established to provide apprenticeship or other training.
- 4. The contractor will send to each labor union or representative of workers with which he has a collective bargaining agreement or other contract or understanding, a notice to be provided advising the said labor union or workers' representative of the contractor's commitments under this section, and shall post copies of the notice in conspicuous places available to employees and applicants for employment. The contractor will take such action with respect to any subcontract or purchase order as the administrating agency may direct as a means of enforcing such provisions, including sanctions for non-compliance.

Revised: January 25, 2017

EXECUTIVE BRANCH CODE OF ETHICS

In the 1992 regular legislative session, the General Assembly passed and Governor Brereton Jones signed Senate Bill 63 (codified as KRS 11A), the Executive Branch Code of Ethics, which states, in part:

KRS 11A.040 (7) provides:

No present or former public servant shall, within six (6) months following termination of his office or employment, accept employment, compensation, or other economic benefit from any person or business that contracts or does business with, or is regulated by, the state in matters in which he was directly involved during the last thirty-six (36) months of his tenure. This provision shall not prohibit an individual from returning to the same business, firm, occupation, or profession in which he was involved prior to taking office or beginning his term of employment, or for which he received, prior to his state employment, a professional degree or license, provided that, for a period of six (6) months, he personally refrains from working on any matter in which he was directly involved during the last thirty-six (36) months of his tenure in state government. This subsection shall not prohibit the performance of ministerial functions, including but not limited to filing tax returns, filing applications for permits or licenses, or filing incorporation papers, nor shall it prohibit the former officer or public servant from receiving public funds disbursed through entitlement programs.

KRS 11A.040 (9) states:

A former public servant shall not represent a person or business before a state agency in a matter in which the former public servant was directly involved during the last thirty-six (36) months of his tenure, for a period of one (1) year after the latter of:

- a) The date of leaving office or termination of employment; or
- b) The date the term of office expires to which the public servant was elected.

This law is intended to promote public confidence in the integrity of state government and to declare as public policy the idea that state employees should view their work as a public trust and not as a way to obtain private benefits.

If you have worked for the executive branch of state government within the past six months, you may be subject to the law's prohibitions. The law's applicability may be different if you hold elected office or are contemplating representation of another before a state agency.

Also, if you are affiliated with a firm which does business with the state and which employs former state executive-branch employees, you should be aware that the law may apply to them.

In case of doubt, the law permits you to request an advisory opinion from the Executive Branch Ethics Commission, 3 Fountain Place, Frankfort, Kentucky 40601; telephone (502) 564-7954.

Revised: January 27, 2017

Kentucky Equal Employment Opportunity Act of 1978

The requirements of the Kentucky Equal Employment Opportunity Act of 1978 (KRS 45.560-45.640) shall apply to this Contract. The apparent low Bidder will be required to submit EEO forms to the Division of Construction Procurement, which will then forward to the Finance and Administration Cabinet for review and approval. No award will become effective until all forms are submitted and EEO/CC has certified compliance. The required EEO forms are as follows:

- EEO-1: Employer Information Report
- Affidavit of Intent to Comply
- Employee Data Sheet
- Subcontractor Report

These forms are available on the Finance and Administration's web page under *Vendor Information*, *Standard Attachments and General Terms* at the following address: https://www.eProcurement.ky.gov.

Bidders currently certified as being in compliance by the Finance and Administration Cabinet may submit a copy of their approval letter in lieu of the referenced EEO forms.

For questions or assistance please contact the Finance and Administration Cabinet by email at **finance.contractcompliance@ky.gov** or by phone at 502-564-2874.

EMPLOYEE RIGHTS
UNDER THE FAIR LABOR STANDARDS ACT

THE UNITED STATES DEPARTMENT OF LABOR WAGE AND HOUR DIVISION

FEDERAL MINIMUM WAGE

\$7.25

BEGINNING JULY 24, 2009

OVERTIME PAY

At least 1½ times your regular rate of pay for all hours worked over 40 in a workweek.

CHILD LABOR

An employee must be at least **16** years old to work in most non-farm jobs and at least **18** to work in non-farm jobs declared hazardous by the Secretary of Labor.

Youths **14** and **15** years old may work outside school hours in various non-manufacturing, non-mining, non-hazardous jobs under the following conditions:

No more than

- 3 hours on a school day or 18 hours in a school week;
- 8 hours on a non-school day or 40 hours in a non-school week.

Also, work may not begin before **7 a.m.** or end after **7 p.m.**, except from June 1 through Labor Day, when evening hours are extended to **9 p.m.** Different rules apply in agricultural employment.

TIP CREDIT

Employers of "tipped employees" must pay a cash wage of at least \$2.13 per hour if they claim a tip credit against their minimum wage obligation. If an employee's tips combined with the employer's cash wage of at least \$2.13 per hour do not equal the minimum hourly wage, the employer must make up the difference. Certain other conditions must also be met.

ENFORCEMENT

The Department of Labor may recover back wages either administratively or through court action, for the employees that have been underpaid in violation of the law. Violations may result in civil or criminal action.

Employers may be assessed civil money penalties of up to \$1,100 for each willful or repeated violation of the minimum wage or overtime pay provisions of the law and up to \$11,000 for each employee who is the subject of a violation of the Act's child labor provisions. In addition, a civil money penalty of up to \$50,000 may be assessed for each child labor violation that causes the death or serious injury of any minor employee, and such assessments may be doubled, up to \$100,000, when the violations are determined to be willful or repeated. The law also prohibits discriminating against or discharging workers who file a complaint or participate in any proceeding under the Act.

ADDITIONAL INFORMATION

- Certain occupations and establishments are exempt from the minimum wage and/or overtime pay provisions.
- Special provisions apply to workers in American Samoa and the Commonwealth of the Northern Mariana Islands.
- Some state laws provide greater employee protections; employers must comply with both.
- The law requires employers to display this poster where employees can readily see it.
- Employees under 20 years of age may be paid \$4.25 per hour during their first 90 consecutive calendar days of employment with an employer.
- Certain full-time students, student learners, apprentices, and workers with disabilities may be paid less than the minimum wage under special certificates issued by the Department of Labor.



Contract ID: 192013

Page 44 of 48

PART IV

INSURANCE

INSURANCE

The Contractor shall procure and maintain the following insurance in addition to the insurance required by law:

- 1) Commercial General Liability-Occurrence form not less than \$2,000,000 General aggregate, \$2,000,000 Products & Completed Aggregate, \$1,000,000 Personal & Advertising, \$1,000,000 each occurrence.
- 2) Automobile Liability- \$1,000,000 per accident
- 3) Employers Liability:
 - a) \$100,000 Each Accident Bodily Injury
 - b) \$500,000 Policy limit Bodily Injury by Disease
 - c) \$100,000 Each Employee Bodily Injury by Disease
- 4) The insurance required above must be evidenced by a Certificate of Insurance and this Certificate of Insurance must contain one of the following statements:
 - a) "policy contains no deductible clauses."
 - b) "policy contains _____ (amount) deductible property damage clause but company will pay claim and collect the deductible from the insured."
- 5) KENTUCKY WORKMEN'S COMPENSATION INSURANCE. The contractor shall furnish evidence of coverage of all his employees or give evidence of self-insurance by submitting a copy of a certificate issued by the Workmen's Compensation Board.

The cost of insurance is incidental to all contract items. All subcontractors must meet the same minimum insurance requirements.

PART V

BID ITEMS

192013

PROPOSAL BID ITEMS

Report Date 12/27/18

Page 1 of 1

Section: 0001 - GUARDRAIL

LINE	BID CODE	ALT	DESCRIPTION	QUANTITY	UNIT	UNIT PRIC	FP	AMOUNT
0010	00001		DGA BASE (BACKFILL CRIBBING)	325.00	TON		\$	
0020	00001		DGA BASE (SHOULDER PREPARATION)	100.00	TON		\$	
0030	00001		DGA BASE (SHOULDER PRRPARATION)	100.00	TON		\$	
0040	00461		CULVERT PIPE-15 IN	280.00	LF		\$	
0050	01380		METAL END SECTION TY 2-15 IN	3.00	EACH		\$	
0060	01987		DELINEATOR FOR GUARDRAIL BI DIRECTIONAL WHITE	32.00	EACH		\$	
0070	02353		INSTALL GUARDRAIL-STEEL W BM-S FACE	1,487.50	LF		\$	
0800	02360		GUARDRAIL TERMINAL SECTION NO 1	3.00	EACH		\$	
0090	02373		GUARDRAIL END TREATMENT TYPE 3	3.00	EACH		\$	
0100	02562		TEMPORARY SIGNS	300.00	SQFT		\$	
0110	02650		MAINTAIN & CONTROL TRAFFIC (FE06 016 0079 015-016)	1.00	LS		\$	
0120	02650		MAINTAIN & CONTROL TRAFFIC (FE06 016 0079 018-19)	1.00	LS		\$	
0130	03236		CRIBBING	3,150.00	SQFT		\$	

Section: 0002 - DEMOBILIZATION

LINE	BID CODE	ALT	DESCRIPTION	QUANTITY	Y	UNIT	UNIT PRIC	FP	AMOUNT
0140	02569		DEMOBILIZATION		1.00	L		\$	