

CALL NO. 309
CONTRACT ID. 162244

MCCRACKEN COUNTY
FED/STATE PROJECT NUMBER FD05 073 1321 000-004
DESCRIPTION BETHEL CHURCH ROAD (KY 1321)
WORK TYPE ASPHALT RESURFACING
PRIMARY COMPLETION DATE 6/30/2017

LETTING DATE: August 26,2016

Sealed Bids will be received electronically through the Bid Express bidding service until 10:00 AM EASTERN DAYLIGHT TIME August 26,2016. Bids will be publicly announced at 10:00 AM EASTERN DAYLIGHT TIME.

NO PLANS ASSOCIATED WITH THIS PROJECT.

DEFERRED PAYMENT

REQUIRED BID PROPOSAL GUARANTY: Not less than 5% of the total bid.

TABLE OF CONTENTS

PART I SCOPE OF WORK

- PROJECT(S), COMPLETION DATE(S), & LIQUIDATED DAMAGES
- CONTRACT NOTES
- STATE CONTRACT NOTES
- 2016 DEFERRED PAY
- SURFACING AREAS
- ASPHALT MIXTURE
- DGA BASE FOR SHOULDERS
- INCIDENTAL SURFACING
- COMPACTION OPTION B
- EDGE KEY
- ASPHALT MILLING AND TEXTURING
- TYPICAL SECTION DIMENSIONS
- TRAFFIC CONTROL PLAN 2 LANE
- SKETCH MAP(S)
- SUMMARY SHEET(S)
- TYPICAL SECTION(S)

PART II SPECIFICATIONS AND STANDARD DRAWINGS

- SPECIFICATIONS REFERENCE
- SUPPLEMENTAL SPECIFICATION
- 2016 STANDARD DRAWINGS THAT APPLY

PART III EMPLOYMENT, WAGE AND RECORD REQUIREMENTS

- LABOR AND WAGE REQUIREMENTS
- EXECUTIVE BRANCH CODE OF ETHICS
- KENTUCKY EQUAL EMPLOYMENT OPPORTUNITY ACT OF 1978 LOCALITY 1,2,3,4 / STATE (OVER 250,000)
- PROJECT WAGE RATES LOCALITY 1 / FEDERAL & STATE

PART IV INSURANCE

PART V BID ITEMS

PART I SCOPE OF WORK

ADMINISTRATIVE DISTRICT - 01

CONTRACT ID - 162244 FD05 073 1321 000-004

COUNTY - MCCRACKEN

PCN - MP07313211601 FD05 073 1321 000-004

BETHEL CHURCH ROAD (KY 1321) (MP 0.000) BEGIN AT KY 725 EXTENDING NORTH TO KY 358 (MP 3.876), A DISTANCE OF 03.87 MILES.ASPHALT RESURFACING

GEOGRAPHIC COORDINATES LATITUDE 37:07:12.00 LONGITUDE 88:50:35.00

COMPLETION DATE(S):

COMPLETED BY 06/30/2017

APPLIES TO ENTIRE CONTRACT

CONTRACT NOTES

PROPOSAL ADDENDA

All addenda to this proposal must be applied when calculating bid and certified in the bid packet submitted to the Kentucky Department of Highways. Failure to use the correct and most recent addenda may result in the bid being rejected.

BID SUBMITTAL

Bidder must use the Department's Expedite Bidding Program available on the Internet web site of the Department of Highways, Division of Construction Procurement. (www.transportation.ky.gov/construction-procurement)

The Bidder must download the bid file located on the Bid Express website (www.bidx.com) to prepare a bid packet for submission to the Department. The bidder must submit electronically using Bid Express.

JOINT VENTURE BIDDING

Joint venture bidding is permissible. All companies in the joint venture must be prequalified in one of the work types in the Qualifications for Bidders for the project. The bidders must get a vendor ID for the joint venture from the Division of Construction Procurement and register the joint venture as a bidder on the project. Also, the joint venture must obtain a digital ID from Bid Express to submit a bid. A joint bid bond of 5% may be submitted for both companies or each company may submit a separate bond of 5%.

UNDERGROUND FACILITY DAMAGE PROTECTION

The contractor shall make every effort to protect underground facilities from damage as prescribed in the Underground Facility Damage Protection Act of 1994, Kentucky Revised Statute KRS 367.4901 to 367.4917. It is the contractor's responsibility to determine and take steps necessary to be in compliance with federal and state damage prevention directives. When prescribed in said directives, the contractor shall submit Excavation Locate Requests to the Kentucky Contact Center (KY811) via web ticket entry. The submission of this request does not relieve the contractor from the responsibility of contacting non-member facility owners, whom shall be contacted through their individual Protection Notification Center. Non-compliance with these directives can result in the enforcement of penalties.

SPECIAL NOTE FOR COMPOSITE OFFSET BLOCKS

Contrary to the Standard Drawings (2016 edition) the Cabinet will allow 6" composite offset blocks in lieu of wooden offset blocks, except as specified on proprietary end treatments and crash cushions. The composite blocks shall be selected from the Cabinet's List of Approved Materials.

REGISTRATION WITH THE SECRETARY OF STATE BY A FOREIGN ENTITY

Pursuant to KRS 176.085(1)(b), an agency, department, office, or political subdivision of the Commonwealth of Kentucky shall not award a state contract to a person that is a foreign entity required by KRS 14A.9-010 to obtain a certificate of authority to transact business in the Commonwealth ("certificate") from the Secretary of State under KRS 14A.9-030 unless the person produces the certificate within fourteen (14) days of the bid or proposal opening. If the foreign entity is not required to obtain a certificate as provided in KRS 14A.9-010, the foreign entity should identify the applicable exception. Foreign entity is defined within KRS 14A.1-070.

For all foreign entities required to obtain a certificate of authority to transact business in the Commonwealth, if a copy of the certificate is not received by the contracting agency within the time frame identified above, the foreign entity's solicitation response shall be deemed non-responsive or the awarded contract shall be cancelled.

Businesses can register with the Secretary of State at https://secure.kentucky.gov/sos/ftbr/welcome.aspx .

SPECIAL NOTE FOR PROJECT QUESTIONS DURING ADVERTISEMENT

Questions about projects during the advertisement should be submitted in writing to the Division of Construction Procurement. This may be done by fax (502) 564-7299 or email to kytc.projectquestions@ky.gov. The Department will attempt to answer all submitted questions. The Department reserves the right not to answer if the question is not pertinent or does not aid in clarifying the project intent.

The deadline for posting answers will be 3:00 pm Eastern Daylight Time, the day preceding the Letting. Questions may be submitted until this deadline with the understanding that the later a question is submitted, the less likely an answer will be able to be provided.

The questions and answers will be posted for each Letting under the heading "Questions & Answers" on the Construction Procurement website (www.transportation.ky.gov/contract). The answers provided shall be considered part of this Special Note and, in case of a discrepancy, will govern over all other bidding documents.

HARDWOOD REMOVAL RESTRICTIONS

The US Department of Agriculture has imposed a quarantine in Kentucky and several surrounding states, to prevent the spread of an invasive insect, the emerald ash borer. Hardwood cut in conjunction with the project may not be removed from the state. Chipping or burning on site is the preferred method of disposal.

INSTRUCTIONS FOR EXCESS MATERIAL SITES AND BORROW SITES

Identification of excess material sites and borrow sites shall be the responsibility of the Contractor. The Contractor shall be responsible for compliance with all applicable state and federal laws and may wish to consult with the US Fish and Wildlife Service to seek protection under Section 10 of the Endangered Species Act for these activities.

ACCESS TO RECORDS

The contractor, as defined in KRS 45A.030 (9) agrees that the contracting agency, the Finance and Administration Cabinet, the Auditor of Public Accounts, and the Legislative Research Commission, or their duly authorized representatives, shall have access to any books, documents, papers, records, or other evidence, which are directly pertinent to this contract for the purpose of financial audit or program review. Records and other prequalification information confidentially disclosed as part of the bid process shall not be deemed as directly pertinent to the contract and shall be exempt from disclosure as provided in KRS 61.878(1)(c). The contractor also recognizes that any books, documents, papers, records, or other evidence, received during a financial audit or program review shall be subject to the Kentucky Open Records Act, KRS 61.870 to 61.884.

In the event of a dispute between the contractor and the contracting agency, Attorney General, or the Auditor of Public Accounts over documents that are eligible for production and review, the Finance and Administration Cabinet shall review the dispute and issue a determination, in accordance with Secretary's Order 11-004.

06/01/16

SPECIAL NOTE FOR RECIPROCAL PREFERENCE

Reciprocal preference to be given by public agencies to resident bidders

By reference, KRS 45A.490 to 45A.494 are incorporated herein and in compliance regarding the bidders residency. Bidders who want to claim resident bidder status should complete the Affidavit for Claiming Resident Bidder Status along with their bid in the Expedite Bidding Program. Submittal of the Affidavit should be done along with the bid in Bid Express.

DEFERRED PAYMENT: The contractor shall have the distinct understanding that payment for any Work Performed Estimates may be delayed until December 31, 2016.

SURFACING AREAS

The Department estimates the mainline surfacing width to be varied 18 to 21 feet.

The Department estimates the total mainline area to be surfaced to be 47,978 square yards.

The Department estimates the shoulder width to be 1.5 feet on each side.

The Department estimates the total shoulder area to be surfaced to be 6,822 square yards.

ASPHALT MIXTURE

Unless otherwise noted, the Department estimates the rate of application for all asphalt mixtures to be 110 lbs/sy per inch of depth.

DGA BASE FOR SHOULDERS

Unless otherwise noted, the Department estimates the rate of application for DGA Base for Shoulders to be 115 lbs/sy per inch of depth. The Department will not measure necessary grading and/or shaping of existing shoulders prior to placing of DGA Base, but shall be incidental to the Contract unit price per ton for DGA Base.

Accept payment at the Contract unit price per ton as full compensation for all labor, materials, equipment, and incidentals for grading and/or shaping of existing shoulders and furnishing, placing, and compacting the DGA Base.

INCIDENTAL SURFACING

The Department has included in the quantities of asphalt mixtures established in the proposal estimated quantities required for resurfacing or surfacing mailbox turnouts, farm field entrances, residential and commercial entrances, curve widening, ramp gores and tapers, and road and street approaches, as applicable. Pave these areas to the limits as shown on Standard Drawing RPM-110-06 or as directed by the Engineer. In the event signal detectors are present in the intersecting streets or roads, pave the crossroads to the right of way limit or back of the signal detector, whichever is the farthest back of the mainline. Surface or resurface these areas as directed by the Engineer. The Department will not measure placing and compacting for separate payment but shall be incidental to the Contract unit price for the asphalt mixtures.

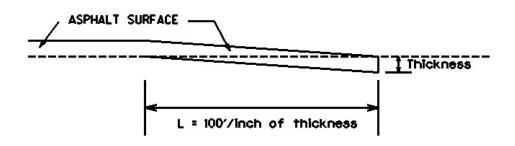
OPTION B

Be advised that the Department will control and accept compaction of asphalt mixtures furnished on this project under OPTION B in accordance with Sections 402 and 403.

SPECIAL NOTE FOR EDGE KEY

Construct Edge Keys at the beginning of project, end of project, at railroad crossings, and at ramps, as applicable. Unless specified in the Contract or directed by the Engineer, do not construct edge keys at intersecting streets, roads, alleys, or entrances. Cut out the existing asphalt surface to the required depth and width shown on the drawing and heel the new surface into the existing surface. The Department will make payment for this work at the Contract unit price per ton for Asphalt Pavement Milling and Texturing, which shall be full compensation for all labor, materials, equipment, and incidentals for removal and disposal of the existing asphalt surface required to construct the edge key.

EDGE KEY



Thickness = 1.0 Inches

L = 100 LF

L= Length of Edge Key

1-3309 Edge key by Ton 01/02//2012

MCCRACKEN COUNTY FD05 073 1321 000-004

SPECIAL NOTE FOR ASPHALT MILLING AND TEXTURING

Begin paving operations within <u>two weeks</u> of commencement of the milling operation. Continue paving operations continuously until completed. If paving operations are not begun within this time period, the Department will assess liquidated damages at the rate prescribed by Section 108.09 until such time as paving operations are begun.

Take possession of the millings and recycle the millings or dispose of the millings off the Right-of-Way at sites obtained by the Contractor at no additional cost to the Department.

1-3505 2 weeks Contractor keeps millings 01/2/2012

MCCRACKEN COUNTY FD05 073 1321 000-004 Contract ID: 162244 Page 12 of 78

SPECIAL NOTE FOR TYPICAL SECTION DIMENSIONS

Consider the dimensions shown on the typical sections for pavement and shoulder widths and thickness' to be nominal or typical dimensions. The Engineer may direct or approve varying the actual dimensions to be constructed to fit existing conditions. Do not widen existing pavement or shoulders unless specified elsewhere in this proposal or directed by the engineer.

1-3725 Typical Section Dimensions 01/02/2012

TRAFFIC CONTROL PLAN

TRAFFIC CONTROL GENERAL

Except as provided herein, maintain and control traffic in accordance with the Standard and Supplemental Specifications and the Standard and Sepia Drawings, current editions. Except for the roadway and traffic control bid items listed, all items of work necessary to maintain and control traffic will be paid at the lump sum bid price to "Maintain and Control Traffic".

Contrary to Section 106.01, furnish new, or used in like new condition, traffic control devices at the beginning of the work and maintain in like new condition until completion of the work.

PROJECT PHASING & CONSTRUCTION PROCEDURES

The Engineer may specify days and hours when lane closures will not be allowed.

Maintain alternating one way traffic during construction. Provide a minimum clear lane width of 8 feet; however, provide for passage of vehicles of up to 16 feet in width. If traffic should be stopped due to construction operations, and a school bus on an official run arrives on the scene, make provisions for the passage of the bus as quickly as possible.

LANE CLOSURES

Do not leave lane closures in place during non-working hours.

SIGNS

Sign posts and splices shall be compliant with NCHRP 350 or MASH. Manufacturer's documentation validating this compliance shall be provided to the Engineer prior to installation. Signs, including any splices, shall be installed according to manufacturer's specifications and installation recommendations. Contrary to section 112.04.02, only long-term signs (signs intended to be continuously in place for more than 3 days) will be measured for payment. Short-term signs (signs intended to be left in place for 3 days or less) will not be measured for payment but will be incidental to Maintain and Control Traffic.

CHANGEABLE MESSAGE SIGNS

If deemed necessary by the Engineer, the Department will furnish, operate, and maintain Changeable Message Signs.

Traffic Control Plan Page 2 of 3

BARRICADES

The Department will not measure barricades used in lieu of barrels and cones for channelization or delineation, but shall be incidental to Maintain and Control Traffic according to Section 112.04.01.

The Department will measure barricades used to protect pavement removal areas in individual units Each. The Department will measure for payment the maximum number of barricades in concurrent use at the same time on a single day on all sections of the contract. The Department will measure individual barricades only once for payment, regardless of how many times they are set, reset, removed, and relocated during the duration of the project. The Department will not measure replacements for damaged barricades the Engineer directs to be replaced due to poor condition or reflectivity. Retain possession of the Barricades upon completion of construction.

PAVEMENT MARKINGS

If there is to be a deviation from the existing striping plan, the Engineer will furnish the Contractor a striping plan prior to placement of the final surface course.

Install Temporary Striping according to Section 112 with the following exception:

If the Contractor's operations or phasing requires temporary markings that must subsequently be removed from the final surface course, use an approved removable lane tape; however, the Department will not measure removable lane tape for separate payment, but will measure and pay for removable lane tape as temporary striping.

PAVEMENT EDGE DROP-OFFS

Do not allow a pavement edge between opposing directions of traffic or lanes that traffic is expected to cross in a lane change situation with an elevation difference greater than 1½". Place Warning signs (MUTCD W8-11 or W8-9A) in advance of and at 1500' intervals throughout the drop-off area. Dual post the signs on both sides of the traveled way. Wedge all transverse transitions between resurfaced and unresurfaced areas which traffic may cross with asphalt mixture for leveling and wedging. Remove the wedges prior to placement of the final surface course.

Protect pavement edges that traffic is not expected to cross, except accidentally, as follows:

Less than 2" - No protection required.

MCCRACKEN COUNTY FD05 073 1321 000-004

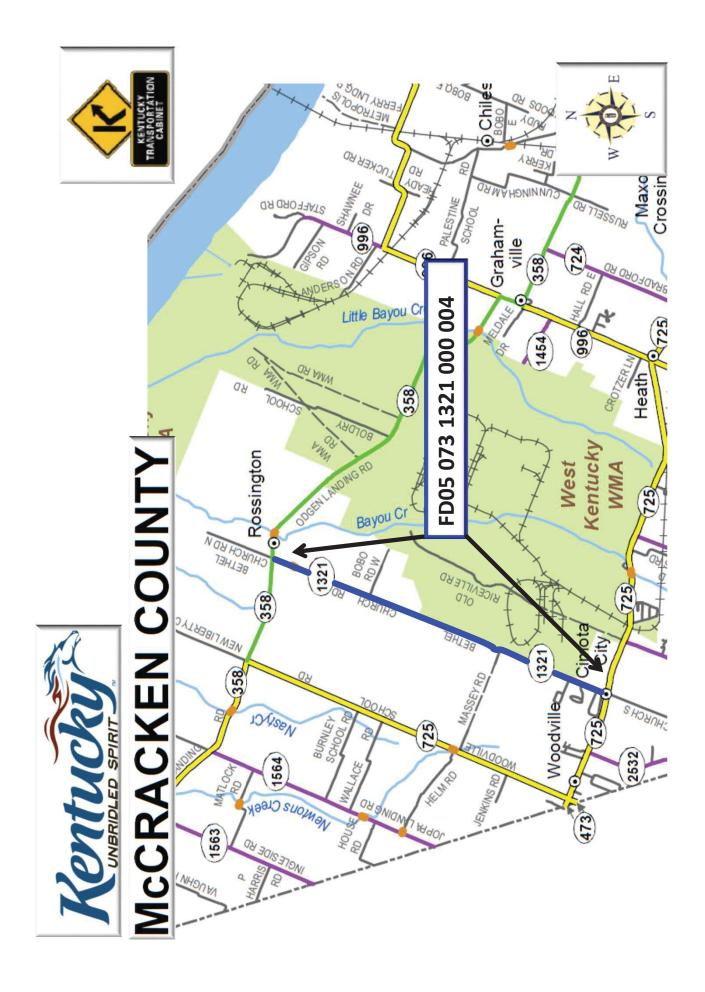
Traffic Control Plan Page 3 of 3

2" to 4" - Place plastic drums, vertical panels, or barricades every 50 feet. During daylight working hours only, the Engineer will allow the Contractor to use cones in lieu of plastic drums, panels, and barricades. Wedge the drop-off with DGA or asphalt mixture for leveling and wedging with a 1:1 or flatter slope in daylight hours, or 3:1 or flatter slope during nighttime hours, when work is not active in the drop-off area.


Greater than 4" - Protect drop-offs greater than 4 inches within 10 feet of traffic by placing drums, vertical panels, or barricades every 25 feet. The Engineer will not allow the use of cones in lieu of drums, vertical panels, or barricades for drop-offs greater than 4". Place Type III Barricades directly in front of the drop-off facing on coming traffic in both directions of travel. Provide warning signs as shown on the Standard Drawings or as directed by the Engineer

Pedestrians & Bicycles - Protect pedestrian and bicycle traffic as directed by the engineer.

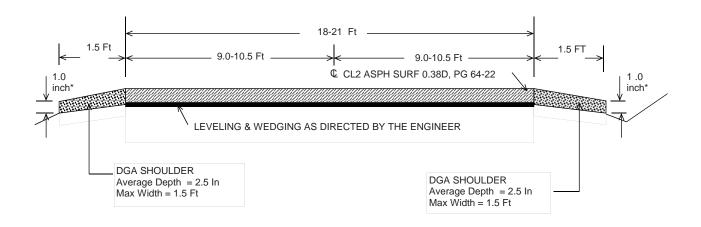
1-3820 Traffic Control Plan 2 Lane 01/02/2012



McCraken County
THERMOPLASTIC INTERSECTION PAVEMENT MARKINGS SUMMARY
FD05 073 1321 000-004



TYPICAL SECTION McCRACKEN COUNTY FD05 073 1321 000-004



^{*} Where Existing Site Conditions Permit

PART II

SPECIFICATIONS AND STANDARD DRAWINGS

SPECIFICATIONS REFERENCE

Any reference in the plans or proposal to previous editions of the *Standard Specifications* for Road and Bridge Construction and Standard Drawings are superseded by Standard Specifications for Road and Bridge Construction, Edition of 2012 and Standard Drawings, Edition of 2016.

Subsection:	101.03 DEFINITIONS								
Revision:	Add the following Definitions to this section:								
210 (101011)	Superpave Mix Design Technologist (SMDT) - An inspector qualified by the KYTC to								
	submit, adjust, or approve asphalt mix designs.								
	Superpave Plant Technologist (SPT) - An inspector qualified by the KYTC to perform								
	routine inspection and process control, acceptance, or verification testing on asphalt mixtures.								
Subsection:	102.15 Process Agent.								
Revision:	Replace the 1st paragraph with the following:								
	Every corporation doing business with the Department shall submit evidence of compliance								
	with KRS Sections 14A.4-010, 271B.11-010, 271B.11-070, 271B.11-080, 271B.5-010 and								
	271B.16-220, and file with the Department the name and address of the process agent upon whom process may be served								
	whom process may be served.								
Subsection:	105.13 Claims Resolution Process.								
Revision:	Delete all references to TC 63-34 and TC 63-44 from the subsection as these forms are no								
	longer available through the forms library and are forms generated within the AASHTO								
	SiteManager software.								
Subsection:	108.01 Subcontracting of Contract.								
Revision:	Replace the section with the following:								
	Do not subcontract, sell, transfer, assign, or otherwise dispose of the Contract or any portion of								
	the Contract or Contracts, or of the right, title, or interest therein, without the Engineer's written consent. If the Contractor chooses to subcontract any portion of the Contract, a written								
	request to sublet work must be submitted on the Subcontract Request (TC 63-35) form for the								
	Engineer's approval. When directed by the Engineer, submit a certified copy of the actual								
	subcontract agreement executed between the parties.								
	•								
	The Engineer will allow the Contractor to subcontract a portion, but the Contractor must								
	perform with his own organization work amounting to no less than 30 percent of the total								
	Contract cost. The Engineer will not allow any subcontractor to exceed the percentage to be								
	performed by the Contractor and will require the Contractor to maintain a supervisory role over								
	the entire project.								
	Do not allow any subcontractor to further subcontract any portion of the work without								
	obtaining written consent from the Engineer. When the Engineer gives such consent, the first								
	tier subcontractor may further subcontract a portion of his work not to exceed 50 percent of the								
	work originally subcontracted to him by the Contractor. Do not allow any second tier								
	subcontractor to subcontract any portion of the work.								
	Extra work performed by subcontractors in accordance with Section 109 will not be utilized in								
	the computation of total dollar amount subcontracted. Subcontract percentages are based upon								
	the original contract amount.								
	Payment to subcontractors for satisfactory performance of their work or materials supplied must								
	be made within 7 calendar days from receipt of payment from the Engineer. Upon request by								
	the Engineer, provide proof that payment has been made to the subcontractor within the 7								
	calendar days. Progress payments may be withheld for failure to comply with this request								

The Engineer's written consent to subcontract, assign, or otherwise dispose of any portion of the Contract does not, under any circumstances, relieve the Contractor or the surety of their respective liabilities and obligations under the Contract. The Engineer will make transactions only with the Contractor. The Engineer will recognize subcontractors only in the similar capacity of employees or workers of the Contractor who are subject to the same requirements as to character and competence as specified in Subsection 108.06.

Lease agreements are acceptable on Department projects. No additional paperwork is needed when equipment is rented from a commercial rental company unless the leased equipment comes with an operator. In these circumstances, payroll records for the operator of the leased equipment must be maintained and submitted by the contractor in accordance with Department policy.

Lease agreements between contractors that involve equipment only will require the submittal of a TC 63-71 Department Equipment Rental Form. If a Contractor is found to be in violation of these requirements, the Engineer reserves the right to withhold payment for the work which was performed in violation of these requirements. This provision does not include the lease or use of equipment from a corporation or company wholly owned by the Contractor. The Contractor shall not use equipment in the performance of the Contract to which title is not held by the Contractor or an approved subcontractor without a submitted lease agreement.

If a public official has provided a documented Declaration of Emergency, then the Engineer may verbally waive the requirement of submitting a TC 63-71 Department Equipment Rental Form until the situation has ended. After the emergency situation ends, immediately remove the equipment from the project or submit a completed TC 63-71 Department Equipment Rental Form to the Engineer.

108.03 Preconstruction Conference.

Revision:

Replace 8) Staking with the following:

8) Staking (designated by a Professional Engineer or Land Surveyor licensed in the Commonwealth of Kentucky.

Subsection:

109.07.02 Fuel.

Revision:

Revise item Crushed Aggregate Used for Embankment Stabilization to the following:

Crushed Aggregate

Used for Stabilization of Unsuitable Materials

Used for Embankment Stabilization

Delete the following item from the table.

Crushed Sandstone Base (Cement Treated)

Subsection:

110.02 Demobilization.

Revision:

Replace the first part of the first sentence of the second paragraph with the following:

Perform all work and operations necessary to accomplish final clean-up as specified in the first paragraph of Subsection 105.12;

Subsection:

112.03.12 Project Traffic Coordinator (PTC).

Revision:

Replace the last paragraph of this subsection with the following:

Ensure the designated PTC has sufficient skill and experience to properly perform the task assigned and has successfully completed the qualification courses.

C14'	112 04 10 Diversions (Dv. Docs Detaurs)							
	112.04.18 Diversions (By-Pass Detours).							
Revision:	Insert the following sentence after the 2nd sentence of this subsection.							
	The Department will not measure temporary drainage structures for payment when the contract							
	documents provide the required drainage opening that must be maintained with the diversion.							
	The temporary drainage structures shall be incidental to the construction of the diversion. If the							
	contract documents fail to provide the required drainage opening needed for the diversion, the							
	cost of the temporary drainage structure will be handled as extra work in accordance with							
	section 109.04.							
	201.03.01 Contractor Staking.							
Revision:	Replace the first paragraph with the following: Perform all necessary surveying under the							
	general supervision of a Professional Engineer or Land Surveyor licensed in the							
	Commonwealth of Kentucky.							
	201.04.01 Contractor Staking.							
Revision:	Replace the last sentence of the paragraph with the following: Complete the general layout of							
	the project under the supervision of a Professional Engineer or Land Surveyor licensed in the							
	Commonwealth of Kentucky.							
	206.04.01 Embankment-in-Place.							
Revision:	Replace the fourth paragraph with the following: The Department will not measure suitable							
	excavation included in the original plans that is disposed of for payment and will consider it							
	incidental to Embankment-in-Place.							
	208.02.01 Cement.							
Revision:	Replace paragraph with the following:							
	Select Type I or Type II cement conforming to Section 801. Use the same type cement							
	throughout the work.							
	208.03.06 Curing and Protection.							
Revision:	Replace the fourth paragraph with the following:							
	Do not allow traffic or equipment on the finished surface until the stabilized subgrade has							
	cured for a total of 7-days with an ambient air temperature above 40 degrees Fahrenheit. A							
	curing day consists of a continuous 24-hour period in which the ambient air temperature does							
	not fall below 40 degrees Fahrenheit. Curing days will not be calculated consecutively, but							
	must total seven (7), 24-hour days with the ambient air temperature remaining at or above 40							
	degrees Fahrenheit before traffic or equipment will be allowed to traverse the stabilized							
	subgrade. The Department may allow a shortened curing period when the Contractor requests.							
	The Contractor shall give the Department at least 3 day notice of the request for a shortened							
	curing period. The Department will require a minimum of 3 curing days after final compaction.							
	The Contractor shall furnish cores to the treated depth of the roadbed at 500 feet intervals for							
	each lane when a shortened curing time is requested. The Department will test cores using an							
	unconfined compression test. Roadbed cores must achieve a minimum strength requirement of							
	80 psi.							
	208.03.06 Curing and Protection.							
Revision:	Replace paragraph eight with the following:							
	At no expense to the Department, repair any damage to the subgrade caused by freezing.							

	Effective with the April 29, 2016 Letting							
Subsection:	212.03.03 Permanent Seeding and Protection.							
Part:	A) Seed Mixtures for Permanent Seeding.							
Revision:	Revise Seed Mix Type I to the mixture shown below:							
	50% Kentucky 31 Tall Fescue (Festuca arundinacea)							
	35% Hard Fescue (Festuca (Festuca longifolia)							
	10% Ryegrass, Perennial (Lolium perenne)							
	5% White Dutch Clover (Trifolium repens)							
Subsection:	212.03.03 Permanent Seeding and Protection.							
Part:	A) Seed Mixtures for Permanent Seeding.							
Number:	2)							
Revision:	Replace the paragraph with the following:							
	Permanent Seeding on Slopes Greater than 3:1 in Highway Districts 4, 5, 6, and 7. Apply seed							
	mix Type II at a minimum application rate of 100 pounds per acre. If adjacent to a golf course							
	replace the crown vetch with Kentucky 31 Tall Fescue.							
Subsection:	212.03.03 Permanent Seeding and Protection.							
Part:	A) Seed Mixtures for Permanent Seeding.							
Number:	3)							
Revision:	Replace the paragraph with the following:							
	Permanent Seeding on Slopes Greater than 3:1 in Highway Districts 1, 2, 3, 8, 9, 10, 11, and							
	12. Apply seed mix Type III at a minimum application rate of 100 pounds per acre. If adjacent							
	to crop land or golf course, replace the Sericea Lespedeza with Kentucky 31 Fescue.							
Subsection:	212.03.03 Permanent Seeding and Protection.							
Part:	B) Procedures for Permanent Seeding.							
Revision:	Delete the first sentence of the section.							
Subsection:	212.03.03 Permanent Seeding and Protection.							
Part:	B) Procedures for Permanent Seeding.							
Revision:	Replace the second and third sentence of the section with the following:							
	Prepare a seedbed and apply an initial fertilizer that contains a minimum of 100 pounds of							
	nitrogen, 100 pounds of phosphate, and 100 pounds of potash per acre. Apply agricultural							
	limestone to the seedbed when the Engineer determines it is needed. When required, place							
	agricultural limestone at a rate of 3 tons per acre.							
Subsection:	212.03.03 Permanent Seeding and Protection.							
Part:	D) Top Dressing.							
Revision:	Change the title of part to D) Fertilizer.							
	212.03.03 Permanent Seeding and Protection.							
Part:	D) Fertilizer.							
Revision:	Replace the first paragraph with the following:							
	Apply fertilizer at the beginning of the seeding operation and after vegetation is established.							
	Use fertilizer delivered to the project in bags or bulk. Apply initial fertilizer to all areas prior to							
	the seeding or sodding operation at the application rate specified in 212.03.03 B). Apply 20-10-							
	10 fertilizer to the areas after vegetation has been established at a rate of 11.5 pounds per 1,000							
	square feet. Obtain approval from the Engineer prior to the 2nd fertilizer application. Reapply							
	fertilizer to any area that has a streaked appearance. The reapplication shall be at no additional							
	cost to the Department. Re-establish any vegetation severely damaged or destroyed because of							
	an excessive application of fertilizer at no cost to the Department.							
	212.03.03 Permanent Seeding and Protection.							
Part:	D) Fertilizer.							
Revision:	Delete the second paragraph.							

Subsections	212.04.04 Agricultural Limestone.								
Revision:	Replace the entire section with the following:								
Kevision.	The Department will measure the quantity of agricultural limestone in tons.								
Subsection:	212.04.05 Fertilizer.								
Revision:	Replace the entire section with the following:								
Kevision:	The Department will measure fertilizer used in the seeding or sodding operations for payment.								
Subsection:	The Department will measure the quantity by tons. 212.05 PAYMENT.								
Revision:	Delete the following item code:								
Kevision:	Code Pay Item Pay Unit								
	05966 Topdressing Fertilizer Ton								
Subsection:	212.05 PAYMENT.								
Revision:	Add the following pay items:								
KCVISIOII.	Code Pay Item Pay Unit								
	05963 Initial Fertilizer Ton								
	05964 20-10-10 Fertilizer Ton								
	05992 Agricultural Limestone Ton								
Subsection:	213.03.02 Progress Requirements.								
Revision:									
	Replace the third paragraph with the following:								
	After exposing areas of erodible material, make every effort to stabilize and protect the areas as								
	quickly as possible. Permanently seed and mulch all areas at final grade within 14 days.								
	Temporary stabilization practices on those portions of the project where construction activities								
	have temporarily ceased shall be initiated within 14 days of the date of activity cessation. The								
	Engineer will suspend grading operations for instances where the Contractor fails to sustain								
	erosion control measures to effectively control erosion and to prevent water pollution in								
	accordance with the KPDES Permit. In addition, the Engineer will withhold monies due on								
	current estimates until corrective work has been initiated and is continuously progressing to								
	remediate noted deficiencies. Additionally, should noted deficiencies not be adequately								
	addressed to the satisfaction of the Engineer within 7 calendar days of receipt of written								
	notification of deficiencies, the Department will apply a penalty equal to the daily liquidated								
G 1 4	damages rate until all aspects of the work have been completed.								
	213.03.05 Temporary Control Measures.								
Part:	E) Temporary Seeding and Protection.								
Revision:	Delete the second sentence of the first paragraph.								
Subsection: Table:	1								
Revision:	Required Geogrid Properties Replace all references to Test Method "GRI-GG2-87" with ASTM D 7737.								
Subsection:	·								
Part:	B) Sampling.								
Revision:	Replace the second sentence with the following:								
IXC VISIUII.	The Department will determine when to obtain the quality control samples using the random-								
	number feature of the mix design submittal and approval spreadsheet. The Department will								
	randomly determine when to obtain the verification samples required in Subsections 402.03.03								
	* *								
1	nd 402.03.04 using the Asphalt Mixture Sample Random Tonnage Generator.								

Contract ID: 162244 Page 26 of 78

Supplemental Specifications to the Standard Specifications for Road and Bridge Construction, 2012 Edition Effective with the April 29, 2016 Letting

Subsection: 402.03.02 Contractor Quality Control and Department Acceptance.

D) Testing Responsibilities. Part:

3) VMA. Number:

Revision: Add the following paragraph below Number 3) VMA:

> Retain the AV/VMA specimens and one additional corresponding G_{mm} sample for 5 working days for mixture verification testing by the Department. For Specialty Mixtures, retain a mixture sample for 5 working days for mixture verification testing by the Department. When the Department's test results do not verify that the Contractor's quality control test results are within the acceptable tolerances according to Subsection 402.03.03, retain the samples and

specimens from the affected sublot(s) for the duration of the project.

Subsection: 402.03.02 Contractor Quality Control and Department Acceptance.

D) Testing Responsibilities. Part:

4) Density. Number:

Revision: Replace the second sentence of the Option A paragraph with the following:

Perform coring by the end of the following work day.

Subsection: 402.03.02 Contractor Quality Control and Department Acceptance.

D) Testing Responsibilities. Part:

Number: 5) Gradation.

Revision: Delete the second paragraph.

Subsection: 402.03.02 Contractor Quality Control and Department Acceptance.

H) Unsatisfactory Work. Part: 1) Based on Lab Data. Number:

Replace the second paragraph with the following: **Revision:**

> When the Engineer determines that safety concerns or other considerations prohibit an immediate shutdown, continue work and the Department will make an evaluation of

acceptability according to Subsection 402.03.05.

402.03.03 Verification. **Subsection:**

Replace the first paragraph with the following: Revision:

> **402.03.03 Mixture Verification.** For volumetric properties, the Department will perform a minimum of one verification test for AC, AV, and VMA according to the corresponding procedures as given in Subsection 402.03.02. The Department will randomly determine when to obtain the verification sample using the Asphalt Mixture Sample Random Tonnage Generator. For specialty mixtures, the Department will perform one AC and one gradation determination per lot according to the corresponding procedures as given in Subsection 402.03.02. However, Department personnel will not perform AC determinations according to KM 64-405. The Contractor will obtain a quality control sample at the same time the Department obtains the mixture verification sample and perform testing according to the procedures given in Subsection 402.03.02. If the Contractor's quality control sample is verified by the Department's test results within the tolerances provided below, the Contractor's sample will serve as the quality control sample for the affected sublot. The Department may perform the mixture verification test on the Contractor's equipment or on the Department's equipment.

Subsection: 402.03.03 Verification.

A) Evaluation of Sublot(s) Verified by Department. Part:

Revision: Replace the third sentence of the second paragraph with the following:

> When the paired t-test indicates that the Contractor's data and Department's data are possibly not from the same population, the Department will investigate the cause for the difference according to Subsection 402.03.05 and implement corrective measures as the Engineer deems appropriate.

Contract ID: 162244 Page 27 of 78

G 1	402 03 03 XI ' ' C' ' ('								
	402.03.03 Verification.								
Part:	B) Evaluation of Sublots Not Verified by Department.								
Revision:	Replace the third sentence of the first paragraph with the following:								
	When differences between test results are not within the tolerances listed below, the								
	Department will resolve the discrepancy according to Subsection 402.03.05.								
	402.03.03 Verification.								
Part:	B) Evaluation of Sublots Not Verified by Department.								
Revision:	Replace the third sentence of the second paragraph with the following:								
	When the F -test or t -test indicates that the Contractor's data and Department's data are possibly								
	not from the same population, the Department will investigate the cause for the difference								
	according to Subsection 402.03.05 and implement corrective measures as the Engineer deems								
	appropriate.								
Subsection:	402.03.03 Verification.								
Part:	C) Test Data Patterns.								
Revision:	Replace the second sentence with the following:								
	When patterns indicate substantial differences between the verified and non-verified sublots,								
	the Department will perform further comparative testing according to subsection 402.03.05.								
Subsection:	402.03 CONSTRUCTION.								
Revision:	Add the following subsection: 402.03.04 Testing Equipment and Technician Verification.								
	For mixtures with a minimum quantity of 20,000 tons and for every 20,000 tons thereafter, the								
	Department will obtain an additional verification sample at random using the Asphalt Mixture								
	Sample Random Tonnage Generator in order to verify the integrity of the Contractor's and								
	Department's laboratory testing equipment and technicians. The Department will obtain a								
	mixture sample of at least 150 lb at the asphalt mixing plant according to KM 64-425 and split								
	it according to AASHTO R 47. The Department will retain one split portion of the sample and								
	provide the other portion to the Contractor. At a later time convenient to both parties, the								
	Department and Contractor will simultaneously reheat the sample to the specified compaction								
	temperature and test the mixture for AV and VMA using separate laboratory equipment								
	according to the corresponding procedures given in Subsection 402.03.02. The Department								
	will evaluate the differences in test results between the two laboratories. When the difference								
	between the results for AV or VMA is not within ± 2.0 percent, the Department will investigate								
	and resolve the discrepancy according to Subsection 402.03.05.								
Subsection:	402.03.04 Dispute Resolution.								
Revision:	Change the subsection number to 402.03.05.								
	402.05 PAYMENT.								
Part:	Lot Pay Adjustment Schedule Compaction Option A Base and Binder Mixtures								
Table:	AC								
Revision:	Replace the Deviation from JMF(%) that corresponds to a Pay Value of 0.95 to ±0.6.								
	403.01 Description.								
Revision:	Replace the sentence three and four of the first paragraph with the following:								
	Provide a Superpave Plant Technologist (SPT) or Superpave Mix Design Technician (SMDT)								
	qualified by the Laboratories' Quality Acceptance program. Be available to address all Quality								
	Control concerns arising during work performed under section 403.								
Subsection:	403.02.10 Material Transfer Vehicle (MTV).								
Revision:	Replace the first sentence with the following:								
	In addition to the equipment specified above, provide a MTV with the following minimum								
	characteristics:								
L									

Contract ID: 162244 Page 28 of 78

Subsection:	403.03.03 Preparation of Mixture						
Part:	C) Mix Design Criteria						
Number:	2)						
Revision:	Revise part 2) to read as follows: Selection of Optimum AC. Normally, the Department will						
	approve the AC at an air-void content of 4.0 percent. The Engineer may assign an AC						
	corresponding to other air-void levels as deemed appropriate. Ensure the optimum AC is a						
	minimum of 5.2 percent by weight of the total mixture for all 0.5-inch nominal surface						
	mixtures and 5.5 percent by weight of the total mixture for all 0.38-inch nominal surface						
	mixtures.						
	412.02.09 Material Transfer Vehicle (MTV).						
Revision:	Replace the paragraph with the following:						
	Provide and utilize a MTV with the minimum characteristics outlined in section 403.02.10.						
	412.03.07 Placement and Compaction.						
Revision:	Replace the first paragraph with the following:						
	Use a MTV when placing SMA mixture in the driving lanes. The MTV is not required on						
	ramps and/or shoulders unless specified in the contract. When the Engineer determines the use						
	of the MTV is not practical for a portion of the project, the Engineer may waive its requirement						
	for that portion of pavement by a letter documenting the waiver.						
	412.04 MEASUREMENT.						
Revision:	Add the following subsection:						
	412.04.03. Material Transfer Vehicle (MTV). The Department will not measure the MTV for						
	payment and will consider its use incidental to the asphalt mixture.						
	501.03.19 Surface Tolerances and Testing Surface.						
Part:	B) Ride Quality.						
Revision:	Add the following to the end of the first paragraph:						
	The Department will specify if the ride quality requirements are Category A or Category B						
	when ride quality is specified in the Contract. Category B ride quality requirements shall apply						
	when the Department fails to classify which ride quality requirement will apply to the Contract.						
Subsection:	501.03.05 Weather Limitations and Protection.						
Revision:	Replace the reference to Subsection 501.03.19 in Paragraph 5, with Subsection 501.03.20.						
	601.02.02 Cement						
Revision:	Replace the third sentence with the following: The Department will allow the use of Type						
	IP(≤20), Type IS(≤30), Type IL, Type II, and Type III when the Engineer approves.						
Subsection:	601.02.02 Cement						
Revision:	Replace the fifth sentence with the following: If unsatisfactory test results are obtained using						
	Type IP(≤20), Type IS(≤30), Type IL, Type II, or Type III cement complete the work using						
	Type I cement.						

Contract ID: 162244 Page 29 of 78

Supplemental Specifications to the Standard Specifications for Road and Bridge Construction, 2012 Edition Effective with the April 29, 2016 Letting

					- 1	-,			
	601.03.02 Concrete Producer Responsibilities.								
Part:	E) Trip Tickets.								
Revision:	Replace the section with the following:								
	Furnish	a trip ticke	t containing the	<mark>minimum in</mark>	formation	<mark>shown in the</mark>	e table below. Certify the		
	the data	a on the tick	et is correct and	that the mix	ture confor	rms to the ap	proved mix design.		
	Ensure that the plant manager or a Level II concrete technician signs the ticket. The								
	Department's jobsite inspector will complete all other necessary information on the back of the								
	trip ticl		*	1		J			
	trip troi								
	-								
	С	ontract Id:	Proj. Number:	Date:	County:				
	T	ruck No:	Producer Name:		SiteManag	er Sample Id:			
	Q	(ty(Yds³):	Time Loaded (Non	Agitated Con	crete Only):				
	В	egin Mixing T	ime: A	M PM _	REV				
	Se	et Retarder Us	sed	Yes	Туре	No			
	W	Vater Reducer	Used	Yes	Type	No			
	W	Vater Underru	inG	al/Yd³	To	tal Gallons			
	D	esign W/C:	Actual W/C:	Slump (inche	s)				
	В	atch Weight I	nformation:						
	N	Material: De	escription: Desig	gn Qty: Requ	ired: Batc	hed: %Var:	%Moisture: Actual:		
	R	emarks:							
	*	The data on th	nis ticket is correc	t for the appro	wed concre	te miv design	*		
	-	rric data orr tr	iis ticket is correc	troi the appre	ved concre	te iiix desigii.			
		Signature:				Date:			
	-	Signature.	KDMCA Level II Te						
	+		KRMCA Level II Te	cnnician or Pi	ant ivianage	er			
Subsection:	601.03	.03 Proportion	<mark>oning and Requi</mark>	irements					
Part:	A) Con	crete							
Revision:	Revise	Table for IN	<mark>IGREDIENT PI</mark>	ROPORTION	NS AND R	<mark>EQUIREMI</mark>	ENTS FOR VARIOUS		
	CLASSES OF CONCRETE as follows: Replace "M1 w/ Type 1 cement" with "M1 w/ Type 1								
	or blended hydraulic cement"								
Subsection:	601.03	.03 Proportio	oning and Requi	irements					
Part:		-	Type IP, IS, and		ent or Min	eral Admixt	ures		
Revision:		_), $IS(\leq 30)$, and IL		
te vision.		* /	al Admixtures.	ilows. Wilke	nes esing	1 / pc 11 (_20	7), 15(<u>_</u> 50), und 12		
Subsoction			oning and Requi	ramants					
			•		ant an Min	anal Admiret	71#0 <i>a</i>		
Part:		tures Using	Type IP, IS, and	i i(SM) Cem	ent or iviin	ierai Admixi	ures		
Number:	1)	~							
Revision:			e to read as foll		P(≤20), IS	(≤30), IL Ce	ment.		
Subsection:			<mark>oning and Requi</mark>						
Part:	C) Mix	tures Using	Type IP, IS, and	d I(SM) Cem	ent or Min	eral Admixt	ures		
Number:	2)								
Revision:		second sent	ence to read as f	follows: The	use of fly	ash, blast fu	rnace slag cement, or		

micosilica in concrete is the Contractor's option.

Contract ID: 162244 Page 30 of 78

Subsection:	601.03.03 Proportioning and Requirements								
Part:	C) Mixtures Using Type IP, IS, and I(SM) Cement or Mineral Admixtures								
Number:	2)								
Revision:	Revise the first sentence in the second paragraph to read as follows: When the ability to use								
	blast furnace slag cement or microsilica has not been demonstrated have the concrete producer								
	provide trial batches in accordance with Subsection 601.03.02 G) 1).								
Subsection:	601.03.03 Proportioning and Requirements								
Part:	C) Mixtures Using Type IP, IS, and I(SM) Cement or Mineral Admixtures								
Number:	2)								
Part:									
Revision:	Revise first sentence to read as follows: Blast Furnace Slag Cement								
Subsection:	601.03.03 Proportioning and Requirements								
Part:	C) Mixtures Using Type IP, IS, and I(SM) Cement or Mineral Admixtures								
Number:	2)								
Part:	b)								
Revision:	Revise second sentence to read as follows: When added as a separate ingredient, use Grade								
	120 or Grade 100 slag to reduce the quantity of cement, except do not use blast furnace slag								
	cement to reduce the quantity of Type IS(\leq 30) cement.								
Subsection:	601.03.03 Proportioning and Requirements								
Part:	C) Mixtures Using Type IP, IS, and I(SM) Cement or Mineral Admixtures								
Number:	2)								
Part:	b)								
Revision:	In part b), replace all references to "GGBF slag" with "blast furnace slag cement".								
	601.03.04 Classes and Primary Uses								
Part:	H) Class M1								
Revision:	Revise part H) to read as follows: High early strength for bridge joint repair and full or partial								
	depth bridge deck patching. (Type 1 cement or blended hydraulic cement)								
Subsection:	603.03.06 Cofferdams.								
Revision:	Replace the seventh sentence of paragraph one with the following:								
	Submit drawings that are stamped by a Professional Engineer licensed in the Commonwealth of								
	Kentucky.								
Subsection:	605.03.04 Tack Welding.								
Revision:	Insert the subsection and the following:								
	605.03.04 Tack Welding. The Department does not allow tack welding.								
Subsection:	606.03.17 Special Requirements for Latex Concrete Overlays.								
Part:	A) Existing Bridges and New Structures.								
Number:	1) Prewetting and Grout-Bond Coat.								
Revision:	Add the following sentence to the last paragraph: Do not apply a grout-bond coat on bridge								
	decks prepared by hydrodemolition.								
Subsection:	609.03 Construction.								
Revision:	Replace Subsection 609.03.01 with the following:								
	609.03.01 A) Swinging the Spans. Before placing concrete slabs on steel spans or precast								
	concrete release the temporary erection supports under the bridge and swing the span free on its								
	supports.								
	609.03.01 B) Lift Loops. Cut all lift loops flush with the top of the precast beam once the								
	beam is placed in the final location and prior to placing steel reinforcement. At locations where								
	lift loops are cut, paint the top of the beam with galvanized or epoxy paint.								
	1 /1 1 S								

C-14	(11 02 02 Propost Unit Construction								
	611.03.02 Precast Unit Construction.								
Revision:	Replace the first sentence of the subsection with the following:								
	Construct units according to ASTM C1577, replacing Table 1 (Design Requirements for								
	Precast Concrete Box Sections Under Earth, Dead and HL-93 Live Load Conditions)								
	with KY Table 1 (Precast Culvert KYHL-93 Design Table), and Section 605 with the								
	following exceptions and additions:								
	513.03.01 Design.								
Number:	2)								
Revision:	Replace "AASHTO Standard Specifications for Highway Bridges" with "AASHTO LRFD								
	Bridge Design Specifications"								
Subsection:	615.06.02								
Revision:	Add the following sentence to the end of the subsection.								
	The ends of units shall be normal to walls and centerline except exposed edges shall be beveled								
	³ / ₄ inch.								
Subsection:	615.06.03 Placement of Reinforcement in Precast 3-Sided Units.								
Revision:	Replace the reference of 6.6 in the section to 615.06.06.								
Subsection:	615.06.04 Placement of Reinforcement for Precast Endwalls.								
Revision:	Replace the reference of 6.7 in the section to 615.06.07.								
Subsection:	615.06.06 Laps, Welds, and Spacing for Precast 3-Sided Units.								
Revision:	Replace the subsection with the following:								
	Tension splices in the circumferential reinforcement shall be made by lapping. Laps may not be								
	tack welded together for assembly purposes. For smooth welded wire fabric, the overlap shall								
	meet the requirements of AASHTO 2012 Bridge Design Guide Section 5.11.2.5.2 and								
	AASHTO 2012 Bridge Design Guide Section 5.11.6.3. For deformed welded wire fabric, the								
	overlap shall meet the requirements of AASHTO 2012 Bridge Design Guide Section 5.11.2.5.1								
	and AASHTO 2012 Bridge Design Guide Section 5.11.6.2. The overlap of welded wire fabric								
	shall be measured between the outer most longitudinal wires of each fabric sheet. For								
	deformed billet-steel bars, the overlap shall meet the requirements of AASHTO 2012 Bridge								
	· · · · · · · · · · · · · · · · · · ·								
	Design Guide Section 5.11.2.1. For splices other than tension splices, the overlap shall be a								
	minimum of 12" for welded wire fabric or deformed billet-steel bars. The spacing center to								
	center of the circumferential wires in a wire fabric sheet shall be no less than 2 inches and no								
	more than 4 inches. The spacing center to center of the longitudinal wires shall not be more								
	than 8 inches. The spacing center to center of the longitudinal distribution steel for either line								
	of reinforcing in the top slab shall be not more than 16 inches.								
	615.06.07 Laps, Welds, and Spacing for Precast Endwalls.								
Revision:	Replace the subsection with the following:								
	Splices in the reinforcement shall be made by lapping. Laps may not be tack welded together								
	for assembly purposes. For smooth welded wire fabric, the overlap shall meet the requirements								
	of AASHTO 2012 Bridge Design Guide Section 5.11.2.5.2 and AASHTO 2012 Bridge Design								
	Guide Section 5.11.6.3. For deformed welded wire fabric, the overlap shall meet the								
	requirements of AASHTO 2012 Bridge Design Guide Section 5.11.2.5.1 and AASHTO 2012								
	Bridge Design Guide Section 5.11.6.2. For deformed billet-steel bars, the overlap shall meet								
	the requirements of AASHTO 2012 Bridge Design Guide Section 5.11.2.1. The spacing center-								
	to-center of the wire fabric sheet shall not be less than 2 inches or more than 8 inches.								
ļ	The result of th								

Subsection:	615.08.01 Type of Test Specimen.								
Revision:	Replace the subsection with the following:								
	Start-up slump, air content, unit weight, and temperature tests will be performed each day on								
	the first batch of concrete. Acceptable start-up results are required for production of the first								
	unit. After the first unit has been established, random acceptance testing is performed daily for								
	each 50 yd ³ (or fraction thereof). In addition to the slump, air content, unit weight, and								
	temperature tests, a minimum of one set of cylinders shall be required each time plastic								
	property testing is performed.								
Subsections									
Revision:	615.08.02 Compression Testing. Delete the second sentence.								
Subsection:	615.08.04 Acceptability of Core Tests.								
Revision:	Delete the entire subsection.								
	615.12 Inspection.								
Revision:	Add the following sentences to the end of the subsection: Units will arrive at jobsite with the								
	"Kentucky Oval" stamped on the unit which is an indication of acceptable inspection at the								
	production facility. Units shall be inspected upon arrival for any evidence of damage resulting								
	from transport to the jobsite.								
Subsection:	701.04.16 Deduction for Pipe Deflection.								
Revision:	Insert the following at the end of the paragraph:								
	The section length is determined by the length of the pipe between joints where the failure								
	occurred.								
Subsection:	716.02.02 Paint.								
Revision:	Replace sentence with the following: Conform to Section 821.								
Subsection:	716.03 CONSTRUCTION.								
Revision:	Replace bullet 5) with the following: 5) AASHTO Standard Specifications for Structural								
	Supports for Highway Signs, Luminaires, and Traffic Signals, 2013-6th Edition with curren								
	interims,								
Subsection:	716.03.02 Lighting Standard Installation.								
Revision:	Replace the paragraph with the following:								
	Locate poles to avoid trees, drainage, structures, etc. Regardless of the station & offset noted,								
	locate all poles/bases behind guardrail a minimum of 4 feet behind the face of the guardrail.								
	All poles shall be placed as close to stations and offsets as stated on Plans to provide proper								
	illumination. If any pole needs to be relocated from stations indicated, the Division of Traffic								
	Operations shall be contacted. When submitting brochures for suggested luminaires include								
	iso lux curves, IES type distribution, lamp lumens, and typical ballast factor used for each type								
	of luminaire. Submit the photometric data in a digital IES format to the Division of Traffic								
	Operations. Include with the submittal a point of contact and phone number to answer								
	technical questions about the luminaire.								
Subsection:	716.03.02 Lighting Standard Installation.								
Part:	A) Conventional Installation.								
Revision:	Replace the third sentence with the following: Orient the transformer base so the door is								
151011	positioned on the side away from on-coming traffic.								
Subsection	716.03.02 Lighting Standard Installation.								
Part:	A) Conventional Installation.								
Number:	1) Breakaway Installation and Requirements.								
	Replace the first sentence with the following: For breakaway supports, conform to Section 12								
Revision:									
	of the AASHTO Standard Specifications for Structural Supports for Highway Signs,								
	Luminaires, and Traffic Signals, 2013-6th Edition with current interims.								

Contract ID: 162244 Page 33 of 78

Supplemental Specifications to the Standard Specifications for Road and Bridge Construction, 2012 Edition Effective with the April 29, 2016 Letting

Subsection: 716.03.02 Lighting Standard Installation.

Part: B) High Mast Installation

Revision: Replace the first three sentences of the first paragraph with the following: Install each high

mast pole as noted on Plans. Install each high mast pole on a separate circuit and use luminaires

with light patterns as indicated. Orient luminaires as shown in Plans.

Subsection: 716.03.02 Lighting Standard Installation.

Part: B) High Mast Installation
Number: 2) Concrete Base Installation

Revision: Modification of Chart and succeeding paragraphs within this section:

Drilled Shaft Depth Data								
		3:1 Ground		2:1 Ground		1.5:1 Ground		
Level Ground		Slope		Slope		Slope (2)		
Soil	Soil Rock Soil Rock		Soil	Rock	Soil	Rock		
17 ft	7 f t	19 ft	7 f t	20 ft	7 f t	(1)	7 ft	

Steel Requirements				
Vertical Bars		Ties or Spiral		
Size			Spacing or	
3126	Total	Size	Pitch	
#10	16	#4	12 inch	

Note 1: Shaft length is 22 feet for cohesive soil only. For cohesionless soil, contact Geotechnical Branch for design.

Note 2: Do not construct high mast drilled shafts on ground slopes steeper than 1.5:1 without the approval of the Division of Traffic Operations.

If rock is encountered during drilling operations and confirmed by the Engineer to be of sound quality, the shaft is only required to be further advanced into the rock by the length of rock socket shown in the design table. The total length of the shaft need not be longer than that of soil alone. Both longitudinal rebar length and number of ties or spiral length shall be adjusted

If a shorter depth is desired for the drilled shaft, the Contractor shall provide, for the state's review and approval, a detailed column design with individual site specific soil and rock analysis performed and approved by a Professional Engineer licensed in the Commonwealth of Kentucky.

Spiral reinforcement may be substituted for ties. If spiral reinforcement is used, one and one-half closed coils shall be provided at the ends of each spiral unit. Subsurface conditions consisting of very soft clay or very loose saturated sand could result in soil parameters weaker than those assumed. Engineer shall consult with the Geotechnical Branch if such conditions

The bottom of the drilled hole shall be firm and thoroughly cleaned so no loose or compressible materials are present at the time of the concrete placement. If the drilled hole contains standing water, the concrete shall be placed using a tremie to displace water. Continuous concrete flow will be required to insure full displacement of any water.

The reinforcement and anchor bolts shall be adequately supported in the proper positions so no movement occurs during concrete placement. Welding of anchor bolts to the reinforcing cage is unacceptable, templates shall be used. Exposed portions of the foundation shall be formed to create a smooth finished surface. All forming shall be removed upon completion of foundation construction.

Contract ID: 162244 Page 34 of 78

	• •		
Subsection:	716.03.03 Trenching.		
Part:	A) Trenching of Conduit for Highmast Ducted Cables.		
Revision:	Add the following after the first sentence: If depths greater than 24 inches are necessary, obtain		
	the Engineer's approval and maintain the required conduit depths coming into the junction		
	boxes. No payment for additional junction boxes for greater depths will be allowed.		
Subsection:	716.03.03 Trenching.		
Part:	B) Trenching of Conduit for Non-Highmast Cables.		
Revision:	Add the following after the second sentence: If depths greater than 24 inches are necessary for		
	either situation listed previously, obtain the Engineer's approval and maintain the required		
	conduit depths coming into the junction boxes.		
Subsection:	716.03.04 Conduit Installation.		
Revision:	Replace the first two sentences of the paragraph with the following: Provide rigid steel		
	conduit encasement for all conductors except as specified in the Contract. Provide conduit that		
	is listed on the Department's List of Approved Materials.		
Subsection:	716.03.04 Conduit Installation.		
Part:	A) Conduit Requirements in Junction Boxes.		
Number:	1) Highmast Ducted Cable.		
Revision:	Replace the first two sentences with the following: Install conduit horizontally through the		
	junction box. Conduit shall be 4 inches from the bottom and 4 inches from the side of the		
	junction box.		
	716.03.04 Conduit Installation.		
Revision:	Add the following to the Part to the Subsection: G) Bore and Jack. Construction		
	methods shall be in accordance with Subsections 706.03.02, paragraphs 1, 2 and 4.		
	716.03.08 Splicing.		
Revision:	Replace the last sentence of the paragraph with the following: Ensure the splices are of the		
G 1 4	correct size for the wire being used.		
	716.03.10 Junction Boxes.		
Revision:	Replace subsection title with the following: Electrical Junction Box and replace the last sentence of the paragraph with the following: Any additional junction boxes shall be approved		
	by the Engineer.		
Subsection	716.03.13 Temporary Lighting.		
Revision:	Change subsection heading to the following: 716.03.13 Temporary/Maintain Lighting.		
	716.03.13 Temporary /Maintain Lighting.		
Revision:	Replace the entire section with the following:		
140 (191011)	The Contractor shall furnish and install all materials necessary to temporarily light the proposed		
	roadway to design standards in Subsection 716.03. The Contractor shall submit his proposed		
	design of temporary lighting to the Division of Traffic Operations for approval at least 30 days		
	before installation.		
	Maintain all lighting elements impacted within or outside the project limits until new lighting		
	elements are installed and a functional inspection has been performed on the new lighting		
	elements. The Contractor shall submit a proposed design for maintaining lighting to the		
	Division of Traffic Operations for approval at least 30 days before installation.		
	1 11		

Contract ID: 162244 Page 35 of 78

Subsection:	716.03.14 Remove Lighting.
Revision:	
	Replace the section with the following: Remove all lighting equipment that is identified by
	the Engineer as no longer necessary including, but not limited to, the following: pole bases, poles, junction boxes, cabinets, and wood poles. Pole bases shall be removed a minimum of
	one foot below finished grade by chipping off or other method that is approved by the
	Engineer. Dispose of all removed concrete off right-of-way. Wood poles shall be removed a
	minimum of one foot below finished grade. Backfill holes with material approved by the
	Engineer. Conduit may be abandoned in the ground. All materials shall be removed from the
	project as directed by the Engineer. Transformers not owned by a utility shall be tested for
	PCB's and disposed of in accordance with state regulations.
Subsection:	716.03.15 Painting.
Revision:	
	Replace the first sentence with the following: Clean non-galvanized or damaged surfaces of
	exposed junction boxes, pull boxes, control panels, poles, and similar equipment, and apply
	one coat of an inhibiting paint and two coats of aluminum paint.
Subsection:	716.04.01. Poles.
Revision:	Change the subsection heading to 716.04.01 Pole and replace the last sentence of the
	subsection with the following: The Department will not measure anchor bolts, washers, nuts,
	anchor bolt covers, ground lugs, and any associated hardware for payment and will consider them incidental to this item of work.
Subsection:	716.04.02 High Mast Pole.
Revision:	710.04.02 High Mast Fole.
ACVISION.	
	Replace the second sentence with the following: The Department will not measure the
	lowering device, anchor bolts, head frame assembly, cables, winch unit, power cables, wiring, connectors, circuit breakers, grounding lugs, ground wire, ground rods, conduits, test plugs,
	adjustment and calibration of the unit to provide the desired operation, and any associated
	hardware for payment and will consider them incidental to this item of work.
Subsection:	716.04.03 Bracket.
Revision:	Replace the second sentence with the following: The Department will not measure any
	associated hardware needed for attaching the bracket to the pole for payment and will consider
	them incidental to this item of work.
Subsection:	716.04.04 Pole Base.
Revision:	Change the subsection heading to 716.04.04 Pole Bases and delete the paragraph. 716.04.04 Pole Bases.
Subsection: Revision:	Insert the following:
Revision.	A. Pole Base. The Department will measure the quantity as each individual unit furnished
	and installed. The Department will not measure excavation, concrete, conduits, fittings, ground
	rods, ground wires, ground lugs, reinforcing steel, restoring disturbed areas to the satisfaction
	of the Engineer, and any associated hardware for payment and will consider them incidental to
	this item of work.
	B. Pole Base High Mast. The Department will measure the quantity in cubic yards
	furnished and installed. The Department will not measure excavation, concrete, conduits,
	fittings, ground rods, ground wires, ground lugs, reinforcing steel, restoring disturbed areas to
	the satisfaction of the Engineer, and any associated hardware for payment and will consider
	them incidental to this item of work.

Contract ID: 162244 Page 36 of 78

fittings, junction boxes, addit and aluminum cover plates (if item of work. Subsection: 716.04.06 Transformer Base. Revision: Replace the last sentence with door, ground lug, anchoring be will consider them incidental to considered incidental to this it. Subsection: 716.04.07 Pole with Secondary Revision: Replace the heading with the first Subsection: Revision: Replace the second and third mounting the cabinet to the pole, electrical inspection feed primary service for payment Department will also not me specified conduits, meter bases.	th the following: The Department will not measure conduits, ional reinforcing steel, ground rods, ground wire, ground lugs, specified) for payment, and will consider them incidental to this the following: The Department will not measure transformer olts, nuts, washers, and any associated hardware for payment and to this item of work. The filling of any unused holes will also be seem of work. Y Equipment. Sollowing: 716.04.07 Pole with Secondary Control Equipment.
Revision: Replace the last sentence with door, ground lug, anchoring be will consider them incidental to considered incidental to this it. Subsection: Revision: Replace the heading with the first Subsection: Replace the heading with Secondary Revision: Replace the second and third mounting the cabinet to the pole, electrical inspection feed primary service for payment Department will also not many specified conduits, meter based on the pole of t	olts, nuts, washers, and any associated hardware for payment and to this item of work. The filling of any unused holes will also be tem of work. The filling
door, ground lug, anchoring be will consider them incidental to considered incidental to this it. Subsection: 716.04.07 Pole with Secondary Replace the heading with the framework. Revision: Replace the second and third mounting the cabinet to the pole, electrical inspection fee primary service for payment Department will also not many specified conduits, meter bases.	olts, nuts, washers, and any associated hardware for payment and to this item of work. The filling of any unused holes will also be tem of work. The filling
Revision: Replace the heading with the final Subsection: 716.04.07 Pole with Secondary Revision: Replace the second and third mounting the cabinet to the pole, electrical inspection feed primary service for payment Department will also not mospecified conduits, meter based on the pole of the primary service for payment also not mospecified conduits, meter based on the pole of the primary service for payment also not mospecified conduits, meter based on the pole of the primary service for payment also not mospecified conduits, meter based on the pole of	collowing: 716.04.07 Pole with Secondary Control Equipment. y Control Equipment. sentence with the following: The Department will not measure pole, backfilling, restoration, any necessary hardware to anchor es, and required building fees involving utility secondary, and
Revision: Replace the heading with the final Subsection: 716.04.07 Pole with Secondary Revision: Replace the second and third mounting the cabinet to the pole, electrical inspection feed primary service for payment Department will also not mospecified conduits, meter based on the pole of the primary service for payment also not mospecified conduits, meter based on the pole of the primary service for payment also not mospecified conduits, meter based on the pole of the primary service for payment also not mospecified conduits, meter based on the pole of	collowing: 716.04.07 Pole with Secondary Control Equipment. y Control Equipment. sentence with the following: The Department will not measure pole, backfilling, restoration, any necessary hardware to anchor es, and required building fees involving utility secondary, and
Revision: 716.04.07 Pole with Secondary Replace the second and third mounting the cabinet to the pole, electrical inspection fee primary service for payment Department will also not many specified conduits, meter based on the pole of the primary service.	y Control Equipment. sentence with the following: The Department will not measure pole, backfilling, restoration, any necessary hardware to anchor es, and required building fees involving utility secondary, and
Revision: Replace the second and third mounting the cabinet to the pole, electrical inspection feed primary service for payment Department will also not many specified conduits, meter bases.	sentence with the following: The Department will not measure pole, backfilling, restoration, any necessary hardware to anchor es, and required building fees involving utility secondary, and
ground lugs, and ground wire	easure furnishing and installing electrical service conductors, use, transformer, service panel, fused cutout, fuses, lighting trol, circuit breaker, contactor, manual switch, ground rods, as for payment and will consider them incidental to this item of les will also be considered incidental to this item of work.
Subsection: 716.04.08 Lighting Control Ed	uipment.
Department will not measure to necessary anchors, electrical in secondary/primary service for The Department will also not a specified conduits, meter base arrestors, photoelectrical contraground lugs, and ground wires work. The Department will not them incidental to this item of	the quantity as each individual unit furnished and installed. The he concrete base, excavation, backfilling, restoration, any aspection fees, and required building fees involving utility payment and will consider them incidental to this item of work. measure furnishing and installing electrical service conductors, transformer, service panel, fused cutout, fuses, lighting ol, circuit breakers, contactor, manual switch, ground rods, for payment and will consider them incidental to this item of the measure the filling of any unused holes with and will consider
Subsection: 716.04.09 Luminaire.	
each individual unit furnished ballasts, drivers, surge protects shielding (if required), and any	e following: The Department will measure the quantity as and installed. The Department will not measure lamps, starters, on, dimming modules, photo-control receptacle, specified adjustments necessary to provide the desired lighting pattern for m incidental to this item of work.
Subsection: 716.04.10 Fused Connector K	its.
	following: 716.04.10 Fuse Connector Kits.

Contract ID: 162244 Page 37 of 78

Subsection:	716.04.10 Fuse Connector Kits.	
Revision:	Replace the paragraph with the following: The Department will measure the quantity as each	
j	individual unit furnished and installed. The Department will not measure fuses/lugs for	
1	payment and will consider them incidental to this item of work.	
ľ		
Subsection	716.04.11 Conduit.	
	Replace the second sentence with the following: The Department will not measure installation	
	in ground or on structures, conduit fittings, test plugs, expansion joints with bonding straps,	
	grounding lugs, drill anchors, clamps, and any additional hardware required for payment and	
	will consider them incidental to this item of work.	
	716.04.12 Markers.	
	Replace the section with the following: The Department will measure the quantity as each	
	individual unit furnished and installed.	
	716.04.13 Junction Box.	
	Replace the subsection title with the following: Electrical Junction Box Type Various.	
	716.04.13 Electrical Junction Box Type Various.	
	Replace the section with the following: The Department will measure the quantity as each	
	individual unit furnished and installed. The Department will not measure additional junction	
	boxes for greater depths than those identified in Plans, #57 aggregate, backfilling, restoration of	
	disturbed areas to the satisfaction of the Engineer, geotextile filter fabric, concrete, hot dipped	
	galvanized cover, stainless steel screws, rubber gasket, and any associated hardware for	
	payment, and will consider them incidental to this item of work.	
ľ		
Subsection:	716.04.13 Junction Box.	
Part:	A) Junction Electrical.	
Revision:	Delete Part A.	
	716.04.14 Trenching and Backfilling.	
Revision:	Replace the section with the following: The Department will measure the quantity in linear	
1	feet. The Department will not measure excavation, backfilling, underground utility warning	
	tape (if required), and the restoration of disturbed areas to original condition for payment and	
	tape (if required), and the restoration of disturbed areas to original condition for payment and will consider them incidental to this item of work.	
Subsection:	will consider them incidental to this item of work. 716.04.15 Wire or Cable.	
Subsection: Revision:	will consider them incidental to this item of work. 716.04.15 Wire or Cable. Replace the section with the following: The Department will measure the quantity in linear feet	
Subsection: Revision:	will consider them incidental to this item of work. 716.04.15 Wire or Cable. Replace the section with the following: The Department will measure the quantity in linear feet furnished and installed. The Department will not measure installation within conduit, splice	
Subsection: Revision:	will consider them incidental to this item of work. 716.04.15 Wire or Cable. Replace the section with the following: The Department will measure the quantity in linear feet furnished and installed. The Department will not measure installation within conduit, splice boots, and any other hardware required for installing cable for payment and will consider them	
Subsection: Revision:	will consider them incidental to this item of work. 716.04.15 Wire or Cable. Replace the section with the following: The Department will measure the quantity in linear feet furnished and installed. The Department will not measure installation within conduit, splice boots, and any other hardware required for installing cable for payment and will consider them incidental to this item of work.	
Subsection: Revision:	will consider them incidental to this item of work. 716.04.15 Wire or Cable. Replace the section with the following: The Department will measure the quantity in linear feet furnished and installed. The Department will not measure installation within conduit, splice boots, and any other hardware required for installing cable for payment and will consider them incidental to this item of work. 716.04.16 Ducted Cable.	
Subsection: Revision: Subsection: Revision:	will consider them incidental to this item of work. 716.04.15 Wire or Cable. Replace the section with the following: The Department will measure the quantity in linear feet furnished and installed. The Department will not measure installation within conduit, splice boots, and any other hardware required for installing cable for payment and will consider them incidental to this item of work. 716.04.16 Ducted Cable. Replace the second sentence of the paragraph with the following: The Department will not	
Subsection: Revision: Subsection: Revision:	will consider them incidental to this item of work. 716.04.15 Wire or Cable. Replace the section with the following: The Department will measure the quantity in linear feet furnished and installed. The Department will not measure installation within conduit, splice boots, and any other hardware required for installing cable for payment and will consider them incidental to this item of work. 716.04.16 Ducted Cable. Replace the second sentence of the paragraph with the following: The Department will not measure installation within trench or conduit and any other necessary hardware for payment	
Subsection: Revision: Subsection: Revision:	will consider them incidental to this item of work. 716.04.15 Wire or Cable. Replace the section with the following: The Department will measure the quantity in linear feet furnished and installed. The Department will not measure installation within conduit, splice boots, and any other hardware required for installing cable for payment and will consider them incidental to this item of work. 716.04.16 Ducted Cable. Replace the second sentence of the paragraph with the following: The Department will not measure installation within trench or conduit and any other necessary hardware for payment and will consider them incidental to this item of work.	
Subsection: Revision: Subsection: Revision: Subsection: Subsection:	will consider them incidental to this item of work. 716.04.15 Wire or Cable. Replace the section with the following: The Department will measure the quantity in linear feet furnished and installed. The Department will not measure installation within conduit, splice boots, and any other hardware required for installing cable for payment and will consider them incidental to this item of work. 716.04.16 Ducted Cable. Replace the second sentence of the paragraph with the following: The Department will not measure installation within trench or conduit and any other necessary hardware for payment	

Subsection:	716.04.17 Tem	orary Lighting/Maintain Lighting.	
Revision:	-	graph and add the following parts:	
		Lighting. The Department will measure	ure the quantity by lump sum. The
	· •	l not measure poles, luminaires, wire	
	_		gn (if required), and any other necessary
	* *	· · ·	nt and will consider them incidental to this
	item of work.		
	B) Maintain Lig	thting. The Department will measure	e the quantity by lump sum. The
	*	I not measure maintenance of lighting II consider them incidental to this ite	g elements and design (if required) for m of work.
Subsection:	716.04.18 Rem		
Revision:		agraph with the following: The Department will not measure backfilling a	partment will measure the quantity by lump
			ral or electrical component of the lighting
		taran da antara da a	s, junction boxes, cabinets, and wood poles
	-	will consider them incidental to this	, ,
	- c · p u y · c · c · c · c · c · c · c · c · c		
Subsection:	716.04.19 Rem	ove Pole Base.	
Revision:	Delete Subsecti	on.	
Subsection:	716.04.20 Bore	and Jack Conduit.	
Revision:		ection to 716.04.19 Bore and Jack C	onduit.
		and Jack Conduit.	
Revision:	Replace the paragraph with the following: The Department will measure the quantity in linear feet. This item shall include all work necessary for boring and installing conduit under an		
	existing roadway.		
	716.05 PAYME		TT 's 'st at CH '
Revision:	Revise the follo	wing under <u>Code</u> , <u>Pay Item</u> , and <u>Pay</u>	Unit with the following:
	<u>Code</u>	Pay Item	Pay Unit
	04700-04701	Pole(Various)Mtg Ht	Each
	04710-04714	Pole(Various)Mtg Ht High Mast	Each
	04810-04811	Electrical Junction Box (Various)	Each
	20391NS835	Electrical Junction Box Type A	Each
	20392NS835	Electrical Junction Box Type C	Each
	04770-04773	Luminaire (Various)	Each
	04780	Fuse Connector Kit	Each
	20410ED	Maintain Lighting	Lump Sum
	04941	Remove Pole Base	
	723.02.02 Paint		ation 921
Revision:	-	ee with the following: Conform to Se	ction 821.
	723.03 CONST		Standard Specifications for Structural
Revision:	_	· · · · · · · · · · · · · · · · · · ·	Standard Specifications for Structural
		gnway Signs, Luminaires, and Traffi	c Signals, 2013-6th Edition with current
C. I	interims,	and Decree Legislist	
		and Bases Installation.	and Daga Installation
Revision:	Replace the title with the following: 723.03.02 Pole and Base Installation.		

Subsection:	723.03.02 Pole and Base Installation.		
Revision:	Replace the first paragraph with the following: Regardless of the station and offset noted,		
	locate all poles/bases behind the guardrail a minimum of four feet from the front face of the		
	guardrail to the front face of the pole base. Orient the handhole door away from traffic travel		
	path. If pole base is installed within a sidewalk the top of the pole base shall be the same grade		
	as the sidewalk.		
Subsection:	723.03.02 Poles and Bases Installation.		
Part:	A) Steel Strain and Mastarm Poles Installation		
Revision:	Replace the title of Part A) Steel Strain and Mast Arm Pole Installation.		
Subsection:	723.03.02 Pole and Base Installation.		
Part:	A) Steel Strain and Mast Arm Pole Installation.		
Revision:	Insert the following sentence at the beginning of the first paragraph: Install pole bases 4 to 6		
	inches above grade.		
Subsection:	723.03.02 Pole and Base Installation.		
Part:	A) Steel Strain and Mast Arm Pole Installation.		
Revision:	Replace the second paragraph with the following: For concrete base installation, see Subsection		
	716.03.02 B), 2), Paragraphs 2-6. Drilled shaft depth shall be based on the soil conditions		
	encountered during drilling and slope condition at the site. Refer to the design chart below:		
Subsection:	723.03.02 Pole and Base Installation.		
	B) Pedestal or Pedestal Post Installation.		
	Replace the second sentence with the following: If over 12 feet high the base shall have the		
	minimum depth and diameter as Subsection 716.03.02 (A), paragraph 2.		
Subsection:	723.03.02 Poles and Bases Installation.		
Part:	B) Pedestal or Pedestal Post Installation.		
Revision:	Replace the fourth sentence of the paragraph with the following: For breakaway supports,		
	conform to Section 12 of the AASHTO Standard Specifications for Structural Supports for		
	Highway Signs, Luminaires, and Traffic Signals, 2013-6th Edition with current interims.		
Subsection:	723.03.03 Trenching.		
Revision:	Replace the first sentence with the following: See Subsection 716.03.03 (B).		
Subsection:	723.03.03 Trenching.		
Part:	A) Under Roadway.		
Revision:	Delete Part A) Under Roadway.		
Subsection:	723.03.05 Conduit Requirements in Junction Boxes.		
Revision:	Delete the Subsection and replace with the following:		
	723.03.05 Fuse Connector Kits. See Subsection 716.03.09.		
	723.03.06 Coupling Installation.		
Revision:	Delete the Subsection and replace with the following:		
	723.03.06 Painting. See Subsection 716.03.15.		
	723.03.07 Bonding Requirements.		
Revision:	Delete the Subsection and replace with the following:		
	723.03.07 Electrical Junction Boxes. See Subsection 716.03.10.		

Contract ID: 162244 Page 40 of 78

G 1	703 03 00 D 1 /	
	723.03.08 Painting.	
Revision:	Replace with 723.03.06 Painting. See Subsection 716.03.15.	
	723.03.09 Underground Warning Tape.	
	Renumber Subsection to 723.03.08 Underground Warning Tape.	
Subsection:	723.03.10 Backfilling and Disturbed Areas.	
Revision:	Renumber Subsection to 723.03.09 Backfilling and Disturbed Areas.	
Subsection:	723.03.11 Wiring Installation.	
Revision:	Renumber Subsection to 723.03.10 Wiring Installation.	
Subsection:	723.03.10 Wiring Installation.	
Revision:	Add the following sentence between the fifth and sixth sentences: Provide an extra two feet of	
	loop wire and lead-in past the installed conduit in poles, pedestals, and junction boxes.	
	Toop with and the published mountain a conduction possess, paddeducts, with june 1011 doi:1011	
Subsection:	723.03.12 Loop Installation.	
Revision:	Renumber Subsection to 723.03.11 Loop Installation.	
Subsection:	723.03.11 Loop Installation.	
Revision:	Replace the fourth sentence of the 2nd paragraph with the following: Provide an extra two feet	
	of loop wire and lead-in past the installed conduit in poles, pedestals, and junction boxes.	
	723.03.13 Grounding Installation.	
Revision:	Renumber Subsection to 723.03.12 Grounding Installation.	
Subsection:	723.03.12 Grounding Installation.	
Revision:	Replace the reference to "Standard Detail Sheets" in the first sentence with "Plans".	
Subsection:	723.03.14 Splicing.	
Revision:	Renumber Subsection to 723.03.13 Splicing.	
Subsection:	723.03.13 Splicing.	
	Delete the reference to (IMSA 19-2) from the 5th sentence of the paragraph.	
	723.03.15 Painting.	
Revision:	Delete Subsection.	
	723.03.14 Splicing.	
	Replace with new Subsection 723.03.14 Remove Signal Equipment.	
	723.03.14 Remove Signal Equipment.	
Revision:	Insert the following for the new subsection: Remove all traffic signal equipment that is	
Kevision.		
	identified by the Engineer as no longer necessary including, but not limited to, the following:	
	pole bases, poles, junction boxes, cabinets, wood poles, and advance warning flashers. Pole	
	bases shall be removed a minimum of one foot below finished grade by chipping off or other	
	method that is approved by the Engineer. Dispose of all removed concrete off right-of-way.	
	Wood poles shall be removed a minimum of one foot below finished grade. Backfill holes with	
	material approved by the Engineer. Conduit may be abandoned in the ground. Contact the	
	district traffic Engineer to determine if any removed signal equipment needs to be returned to	
	the district and to determine the location/time for such deliveries.	
Subsection:	723.05.16 Drawings.	
	Renumber the Subsection to 723.03.15 Drawings.	

Contract ID: 162244 Page 41 of 78

Subsection:	723.03.15 Drawings.		
Revision:	Replace Subsection with the following: Before final inspection of the traffic control device, provide a complete set of reproducible as-built drawings that show the arrangement and locations of all equipment including: junction boxes, conduits, spare conduits, etc. Keep a daily record of all conduits placed in trenches, showing the distance from the pavement edge, the depth, and the length of runs, and indicate this information on the as-built drawings.		
Subsection:	723.03.17 Acceptance and Inspection Requirements.		
Revision:	Renumber Subsection to 723.03.16 Acceptance and Inspection Requirements.		
Subsection: Revision:	723.03.16 Acceptance and Inspection Requirements. Replace the first paragraph of the section with the following: See Subsection 105.12. In coordination with the District Traffic Engineer, energize traffic control device as soon as it is fully functional and ready for inspection. After the work has been completed, conduct an operational test demonstrating that the system operates in accordance with the Plans in the presence of the Engineer. The Department will also conduct its own tests with its own equipment before final acceptance. Ensure that the traffic control device remains operational until the Division of Traffic Operations has provided written acceptance of the electrical work.		
Subsection	723.04.01 Conduit.		
Revision:	Replace the second sentence of the subsection with the following: The Department will not measure conduit fittings, ground lugs, test plugs, expansion joints, and clamps for payment and will consider them incidental to this item of work.		
Subsection:	723.04.02 Junction Box.		
Revision:	Replace subsection title with the following: Electrical Junction Box Type Various.		
	723.04.02 Electrical Junction Box Type Various.		
Revision:	Replace the subsection with the following: The Department will measure the quantity as each individual unit furnished and installed. The Department will not measure additional junction boxes for greater depths than those identified in Plans, Aggregate (#57), backfilling, restoration of disturbed areas to the satisfaction of the Engineer, geotextile fabric, concrete, hot dipped galvanized cover, stainless steel screws, rubber gasket, and any associated hardware for payment and will consider them incidental to this item of work.		
Subsection:	723.04.03 Trenching and Backfilling.		
Revision:	Replace the second sentence with the following: The Department will not measure excavation, backfilling, underground utility warning tape, and the restoration of disturbed areas to original condition for payment and will consider them incidental to this item of work.		
Subsection:	723.04.04 Open Cut Roadway.		
Revision:	Replace the second sentence of the subsection with the following: The Department will not measure concrete, reinforcing steel, and asphalt for payment and will consider them incidental to this item of work.		
Subsection:	: 723.04.05 Loop Wire.		
	Replace the second sentence of the subsection with the following: The Department will not measure splice boots, cable rings, and any other necessary hardware for payment and will consider them incidental to this item of work.		
Subsection:	723.04.06 Cable.		
Revision:	Replace the second sentence of the subsection with the following: The Department will not measure splice boots, cable rings, and any other hardware for payment and will consider them incidental to this item of work.		

Contract ID: 162244 Page 42 of 78

	723.04.07 Pole-Wooden.		
Revision:	Replace the second sentence of the subsection with the following: The Department will not		
	measure excavation, backfilling, and restoring disturbed areas for payment and will consider		
	them incidental to this item of work.		
Revision:	Replace the second sentence of the subsection with the following: The Department will not		
	measure excavation, backfilling, and restoring disturbed areas for payment and will consider		
	them incidental to this item of work.		
200000000000000000000000000000000000000	723.04.09 Mast Arm Pole.		
	Replace the second sentence of the subsection with the following: The Department will not		
	measure anchor bolts, arms, mounting brackets, and any other necessary hardware for payment		
	and will consider them incidental to this item of work.		
	723.04.10 Signal Pedestal.		
Revision:	Replace the second sentence of the subsection with the following: The Department will not		
	measure excavation, concrete, reinforcing steel, conduits, fittings, ground rods, ground wire,		
	ground lugs, backfilling, restoring disturbed areas, and other necessary hardware for payment		
	and will consider them incidental to this item of work.		
Subsection:	723.04.11 Post.		
Revision:	Replace the second sentence of the subsection with the following: The Department will not		
	measure excavation, backfilling, and restoring disturbed areas for payment and will consider		
	them incidental to this item of work.		
Subsection:	723.04.12 Anchor.		
Revision:	Replace the second sentence of the subsection with the following: . The Department will not		
	measure down-guy, messenger, clamps, guy guard, or insulators, and possible installation in		
	various soil conditions for payment and will consider them incidental to this item of work.		
Subsection:	723.04.13 Messenger.		
Revision:	Replace the second sentence of the subsection with the following: The Department will not		
	measure strand vises, bolts, washers, and other necessary hardware for payment and will		
	consider them incidental to this item of work.		
	723.04.14 Install Signal LED.		
	Revise subsection title to 723.04.14 Install Beacon Controller - 2 Circuit.		
	723.04.14 Install Beacon Controller - 2 Circuit.		
Revision:	Replace the subsection with the following: The Department will measure the quantity as each		
	individual unit furnished and installed. The Department will not measure the controller		
	housing, mounting equipment, S5-1 school zone sign, time clock, nema flasher, ground rods,		
	ground wires, ground lugs, metering disconnect hardware, electrical inspection fees, and		
	required building fees involving utility secondary/primary service for payment and will		
	consider them incidental to this item of work.		

Contract ID: 162244 Page 43 of 78

Subsection:	723.04.15 Loop Saw Slot and Fill.		
Revision:	Replace the second sentence of the subsection with the following: The Department will not		
AC VISIOII.	measure sawing, cleaning, filling induction loop saw slot, loop sealant, backer rod, drilling hole		
	for conduit, and grout for payment and will consider them incidental to this item of work.		
Subsection:	723.04.16 Pedestrian Detector.		
Revision:	Replace the subsection with the following: The Department will measure the quantity as each		
Kevision.	individual unit furnished, installed and connected to pole/pedestal. The Department will not		
	measure installing R10-3e signs, detector housing, and installing mounting hardware for sign		
	for payment and will consider them incidental to this item of work.		
Subsection:			
Revision:	Replace the second sentence of the subsection with the following: The Department will not		
Kevision.	measure furnishing and installing LED modules, retroreflective tape, back plates, and any other		
	hardware for payment and will consider them incidental to this item of work.		
Subsection:	723.04.18 Signal Controller- Type 170.		
Revision:			
Revision:	Replace the second sentence of the subsection with the following: The Department will not		
	measure the concrete base, mounting the cabinet, connecting the signal and detectors,		
	excavation, backfilling, restoration, any necessary pole mounting hardware, electric service,		
	electrical inspection fees, and building fees involving secondary/primary service for payment		
	and will consider them incidental to this item of work. The Department will also not measure		
	furnishing and connecting the induction of loop amplifiers, pedestrian isolators, load switches,		
	model 400 modem card, electrical service conductors, conduits, anchors, meter base, fused		
	cutout, fuses, ground rods, ground wires, and ground lugs for payment and will consider them		
G 1 4°	incidental to this item of work.		
	723.04.19 Beacon Controller - 2 Circuit.		
Revision:	Replace the second sentence of the subsection with the following: The Department will not		
	measure the controller housing, mounting equipment, S5-1 school zone sign, time clock, nema		
	flasher, ground rods, ground wires, ground lugs, metering disconnect hardware, electrical		
	inspection fees, and required building fees involving utility secondary/primary service for		
Calaratian	payment and will consider them incidental to this item of work.		
Revision:	723.04.20 Install Signal Controller - Type 170.		
Revision:	Replace the paragraph with the following: The Department will measure the quantity as each		
	individual unit installed. The Department will not measure the concrete base, mounting the		
	cabinet, connecting the signal and detectors, excavation, backfilling, restoration, any necessary		
	pole mounting hardware, electric service, electrical inspection fees, and required building fees		
	involving utility secondary/primary service for payment and will consider them incidental to		
	this item of work. The Department will also not measure connecting the induction loop		
	amplifiers, pedestrian isolators, load switches, model 400 modem card for payment and will		
	consider them incidental to this item of work. The Department will also not measure furnishing		
	and installing electrical service conductors, conduits, anchors, meter base, fused cutout, fuses,		
	ground rods, ground lugs, and ground wires for payment and will consider them incidental to		
Subsection:	this item of work. 723.04.21 Install Steel Strain Pole.		
Revision:	Replace the second sentence of the subsection with the following: The Department will not		
Revision:	measure any necessary clamp assemblies for payment and will consider them incidental to this		
	item of work.		

Contract ID: 162244 Page 44 of 78

Subsection:	723.04.22 Remove Signal Equipment.		
Revision:	Replace the paragraph with the following: The Department will measure the quantity by lump sum. The Department will not measure backfilling and the disposal or transportation of equipment and materials associated with any structural or electrical component of the signal system including, but not limited to pole bases, poles, junction boxes, cabinets, and wood poles for payment and will consider them incidental to this item of work.		
Subsection: Revision:	723.04.23 Install Span/Pole Mounted Sign. Replace the second sentence of the subsection with the following: The Department will not measure the hanger or any other hardware necessary to install the sign for payment and will consider them incidental to this item of work.		
Subsection: Revision:	723.04.24 Install Pedestrian Head LED. Insert the following sentence at the end of the paragraph: The Department will not measure the installation of LED modules and any other necessary hardware for payment and will consider them incidental to this item of work.		
Subsection: Revision:	723.04.25 Install Signal LED. Insert the following sentence at the end of the paragraph: The Department will not measure the installation of LED modules, retroreflective tape, back plates, and any other necessary hardware for payment and will consider them incidental to this item of work.		
Subsection: Revision:	723.04.26 Install Coordinating Unit. Replace the subsection with the following: The Department will measure the quantity as each individual unit installed. The Department will not measure radio, modem, cable(s), antenna(s), router, repeater, and any other necessary hardware for payment and will consider them incidental to this item of work.		
Subsection: Revision:	723.04.27 Video Camera. Replace the second sentence of the subsection with the following: The Department will not measure video modules, mounting bracket, truss type arm, power cable, coaxial cable, and any other necessary hardware for payment and will consider them incidental to this item of work.		
Subsection: Revision:	723.04.28 Install Pedestrian Detector Audible. Replace the second sentence with the following: The Department will not measure installing R10-3e sign, detector housing, and installing mounting hardware for payment and will consider them incidental to this item of work.		
Subsection: Revision:	723.04.29 Audible Pedestrian Detector. Replace the second sentence with the following: The Department will not measure furnishing and installing the R10-3e sign, detector housing, and installing mounting hardware for payment and will consider them incidental to this item of work.		
Subsection: Revision:	723.04.30 Bore and Jack Conduit. Replace the paragraph with the following: The Department will measure the quantity in linear feet. This item shall include all work necessary for boring and installing conduit under an existing roadway.		

Contract ID: 162244 Page 45 of 78

G 1 4	702 04 21 Install Padactains Districts		
	723.04.31 Install Pedestrian Detector.		
Revision:	Replace the paragraph with the following: The Department will measure the quantity as each		
	individual unit installed and connected to pole/pedestal. The Department will not measure		
	installing R 10-3e sign, detector housing, and installing mounting hardware for payment and		
	will consider them incidental to this item of work.		
Revision:	Replace the second sentence with the following: The Department will not measure installation		
	of arms, signal mounting brackets, anchor bolts, and any other necessary hardware for payment		
	and will consider them incidental to this item of work.		
Subsection:	723.04.33 Pedestal Post.		
Revision:	Replace the second sentence with the following: The Department will not measure excavation,		
	backfilling, restoration, furnishing and installing concrete, reinforcing steel, anchor bolts,		
	conduit, fittings, ground rod, ground wire, ground lugs, or any other necessary hardware for		
	payment and will consider them incidental to this item of work.		
	payment and white contract them increasing to the recinition when the property of the payment of		
C-14'	702 04 24 Survey Manusch 1 Single		
	723.04.34 Span Mounted Sign.		
Revision:	Revise subsection title to 723.04.34 Span/Pole-Mounted Sign.		
	723.04.34 Span/Pole-Mounted Sign.		
Revision:	Replace the second sentence of the subsection with the following: The Department will not		
	measure the hanger, sign, and any other necessary hardware for payment and will consider		
	them incidental to this item of work.		
	723.04.35 Remove and Reinstall Coordinating Unit.		
Revision:	Add the following sentence to the end of the subsection: The Department will not measure		
	removing, storage, reinstalling, and connecting radio, modem, cable(s), antenna(s), router,		
	repeater, and any other necessary hardware for payment and will consider them incidental to		
	this item of work.		
Subsection:	723.04.36 Traffic Signal Pole Base.		
Revision:	Replace the second sentence of the subsection with the following: The Department will not		
	measure excavation, backfilling, restoration, furnishing and installing reinforcing steel, anchor		
	bolts, conduits, ground rods, ground wires, and ground lugs for payment and will consider		
	them incidental to this item of work.		
Subsection:	723.04.37 Install Signal Pedestal.		
Revision:	Replace the second sentence of the subsection with the following: . The Department will not		
	measure excavation, backfilling, restoration, furnishing and installing concrete, reinforcing		
	steel, conduits, fittings, ground rod, ground wire, ground lugs, and any other necessary		
	hardware for payment and will consider them incidental to this item of work.		
~ · · · ·			
Subsection:	723.04.38 Install Pedestal Post.		
Revision:	Replace the second sentence of the subsection with the following: The Department will not		
	measure excavation, backfilling, restoration, furnishing and installing concrete, reinforcing		
	steel, conduit, fittings, ground rod, ground wire, ground lugs, and any other necessary hardware		
	for payment and will consider them incidental to this item of work.		
Carlage 4	723.04.39 Install Antenna.		
Subsection:			
Revision:	Replace the second sentence of the subsection with the following: The Department will not		
	measure any other materials necessary to complete the installation for payment and will		
	consider them incidental to this item of work.		

Contract ID: 162244 Page 46 of 78

Subsection:	723.05 PAYMENT.			
Revision:			NS835.23052NN and add item number	
110 (181011)	24526ED under <u>Code</u> , <u>Pay Item</u> , and <u>Pay Unit</u> with the following:			
			ar and removing.	
	Code	Pay Item	Pay Unit	
		Electrical Junction Box	Each	
		Electrical Junction Box Type B	Each	
		Electrical Junction Box Type A	Each	
		Electrical Junction Box Type C	Each	
		Span/Pole-Mounted Sign	Each	
	24526ED	Install Beacon Controller 2 Cir	Each	
Subsection			Ducii	
Revision:	801.01 REQUIREMENTS Replace first sentence in paragraph one with the following: Provide Portland cement <i>or</i>			
Revision.			sted in the Department's List of Approved	
	Materials.	e cement from approved mins no	sted in the Department's List of Approved	
Subsection	801.01 REQUIR	EMENTS		
Number:	1)	EMENTO		
Revision:		tence with the following: Type I	, II, III, and IV <i>Portland cement</i> conforms to	
Kevision.	ASTM C 150.	tence with the following. Type 1,	, ii, iii, and i v i ornana cemem comornis to	
Subsection	801.01 REQUIR	EMENTS		
Number:	3)	LIVILIVIS		
Revision:	· /	sentance with the following: Tw	pe IP (≤20), Portland-pozzolan cement,	
Kevision.	A		tional requirements to Type IP (\leq 20).	
	comornis to AST	W C393, and the following addition	tional requirements to Type IF (\$20).	
Subsections	201 01 DEOLUD	EMENTS		
Number:	801.01 REQUIREMENTS			
Part:	3) b)			
Revision:	b) Delete next b)			
	Delete part b)			
Number:	801.01 REQUIREMENTS			
Part:	3)			
Revision:	Panama Port a) to Port b) and replace the tayt with the following: The coment manufacturer			
Kevision.	Rename Part c) to Part b) and replace the text with the following: The cement manufacturer shall furnish to the Engineer reports showing the results of tests performed on the fly ash used			
			*	
	in the manufacture of the Type IP(≤20) cement shipped to the project.			
~ -				
Subsection	801.01 REQUIREMENTS			
Number:	· /	3)		
Part:	d)			
Revision:	Rename Part d) to Part c)			
	801.01 REQUIR	EMENTS		
Number:	3)			
Part:	e)			
Revision:			n the following: Use only one brand of Type	
		hroughout the project, unless the	Engineer approved a change in brand in	
	writing.			
	801.01 REQUIR	EMENTS		
Number:	4)			
Revision:			S(≤30), Portland blast furnace slag cement,	
	conforms to ASTM C 595 and the following requirements:			

Contract ID: 162244 Page 47 of 78

1	
	801.01 REQUIREMENTS
Number:	4)
Part:	a)
Revision:	Replace part a) with the following: Use Grade 100 or 120 blast furnace slag cement
	conforming to the requirements of ASTM C 989.
Subsection:	801.01 REQUIREMENTS
Number:	4)
Part:	b)
Revision:	Delete part b)
	801.01 REQUIREMENTS
Number:	4)
Part:	c)
Revision:	Rename Part c) to Part b) and replace the text with the following: The cement manufacturer
Revision.	shall furnish to the Engineer reports showing the results of the tests performed on the blast
	furnace slag cement used in the manufacturing of the Type IS(\leq 30) shipped to the project.
	Turnace stag cement used in the manufacturing of the Type 15(\$50) shipped to the project.
Subsection:	801.01 REQUIREMENTS
Number:	4)
Part:	d)
Revision:	Rename Part d) to Part c)
Subsection:	801.01 REQUIREMENTS
Number:	4)
Part:	e)
Revision:	Rename Part e) to Part d) and replace the text with the following: Use only one brand of Type
Ac vision.	IS(\leq 30) cement throughout the project, unless the Engineer approves otherwise.
	15(250) coment unoughout the project, unless the Engineer approves otherwise.
Subsection	801.01 REQUIREMENTS
Number:	5)
Revision:	Insert part 5) as the following: Type IL(5-15), Portland-limestone cement, conforms to ASTM
Kevision.	C 595 and the following additional requirements:
Cubaatian	801.01 REQUIREMENTS
	5)
Part:	a)
Revision:	Insert part a) as the following: The cement manufacturer shall furnish to the Engineer reports
	showing the results of test performed on the limestone used in the manufacture of the Type IL
G 1	cement shipped to the project.
	801.01 REQUIREMENTS
Number:	5)
Part:	b)
Revision:	Insert part b) as the following: Use only one brand of Type IL cement throughout the project,
	unless the Engineer approves a brand change in writing.
	801.01 REQUIREMENTS
Number:	5)
Part:	c)
Revision:	Insert part c) as the following: The Type IL blended cement shall be an intimate and uniform
	blend produced by intergrinding of the Portland cement and limestone.
Subsection:	804.01.02 Crushed Sand.
Revision:	Delete last sentence of the section.

Contract ID: 162244 Page 48 of 78

Cbasatis	204.01.06.510		
	804.01.06 Slag.		
Revision:	Add subsection and following sentence.		
	Provide blast furnace slag sand where permitted. The Department will allow steel slag sand		
~	only in asphalt surface applications.		
	804.04 Asphalt Mixtures.		
Revision:	Replace the subsection with the following:		
	Provide natural, crushed, conglomerate, or blast furnace slag sand, with the addition of filler		
	necessary, to meet gradation requirements. The Department will allow any combination of		
	natural, crushed, conglomerate or blast furnace slag sand when the combination is achieved		
	using cold feeds at the plant. The Engineer may allow other fine aggregates.		
Subsection:	806.03.01 General Requirements.		
Revision:	Replace the second sentence of the paragraph with the following:		
	Additionally, the material must have a minimum solubility of 99.0 percent when tested		
	according to AASHTO T 44 and PG 76-22 must exhibit a minimum recovery of 60 percent,		
	with a J_{NR} (non-recoverable creep compliance) between 0.1 and 0.5, when tested according to		
	AASHTO TP 70.		
Subsection:	806.03.01 General Requirements.		
Table:	PG Binder Requirements and Price Adjustment Schedule		
Revision:	Replace the Elastic Recovery, % (3) (AASHTO T301) and all corresponding values in the table		
	with the following:		
	Test Specification 100% Pay 90% Pay 80% Pay 70% Pay 50% Pay 50% Pay 100% Pa		
	MSCR recovery, $\%^{(3)}$ 60 Min. ≥ 58 56 55 54 <53		
	(AASHTO TP 70)		
Subsection:	806.03.01 General Requirements.		
Table:	PG Binder Requirements and Price Adjustment Schedule		
Superscript:			
Revision:			
Ac vision.	Replace (3) with the following:		
Cubaatian	Perform testing at 64°C. 808.07 Polypropylene Waterproofing Membrane.		
Revision:	Replace the paragraph and table with the following: Furnish a layered waterproofing		
Revision:	membrane. The layers will consist of an internal puncture resistant woven polypropylene fabric		
	sandwiched between two rubberized mastic layers. The mastic will have a heavy polyethylene		
	membrane attached on the top and the bottom mastic layer will be covered by a protective		
	release film.		
G 1			
	808.09 Acceptance.		
Revision:	Replace the reference to "KMIMS" in the second paragraph with SiteManager.		
	811.10.04 Properties of the Coated Bar.		
Part: Revision:	B) Flexibility of Coating.		
Kevision:	Replace the second sentence of the paragraph with the following: Ensure that the coated bars are capable of being bent to 180 degrees (after rebound) over a mandrel, without any visible		
Subcotions	evidence of cracking the coating.		
	813.04 Gray Iron Castings. Perland the reference to "A A SHTO M105" with "A STM A 48"		
Revision: Subsection:	Replace the reference to "AASHTO M105" with "ASTM A48".		
Subsection: Number:			
Number: Revision:	A) Bolts. Delate first paragraph and "Hardness Number" Table. Replace with the following:		
Revision:	Delete first paragraph and "Hardness Number" Table. Replace with the following:		
	A) Bolts. Conform to ASTM A325 (AASHTO M164) or ASTM A490 (AASHTO 253) as		
	applicable.		

Subsection:	814.04.02 Timber Guardrail Posts.
Revision:	Third paragraph, replace the reference to "AWPA C14" with "AWPA U1, Section B,
	Paragraph 4.1".
Subsection:	814.04.02 Timber Guardrail Posts.
Revision:	Replace the first sentence of the fourth paragraph with the following:
	Use any of the species of wood for round or square posts covered under AWPA U1.
Subsection:	814.04.02 Timber Guardrail Posts.
Revision:	Fourth paragraph, replace the reference to "AWPA C2" with "AWPA U1, Section B,
	Paragraph 4.1".
Subsection:	814.04.02 Timber Guardrail Posts.
Revision:	Delete the second sentence of the fourth paragraph.
	814.05.02 Composite Plastic.
Revision:	1) Add the following to the beginning of the first paragraph: Select composite offset blocks
	conforming to this section and assure blocks are from a manufacturer included on the
	Department's List of Approved Materials.
	2) Delete the last paragraph of the subsection.
Subsection:	816.07.02 Wood Posts and Braces.
Revision:	First paragraph, replace the reference to "AWPA C5" with "AWPA U1, Section B, Paragraph
	4.1".
Subsection:	816.07.02 Wood Posts and Braces.
Revision:	Delete the second sentence of the first paragraph.
Subsection:	818.07 Preservative Treatment.
Revision:	First paragraph, replace all references to "AWPA C14" with "AWPA U1, Section A".
Cubaastian	833.01.02 Sheeting Signs.
Revision:	Replace the second sentence with the following: Provide a thickness of 125 mils if any single
C14	edge dimension of the sign exceeds 3 feet.
	834.14 Lighting Poles.
Revision:	Replace the first sentence with the following: Lighting pole design shall be in accordance with
	loading and allowable stress requirements of the AASHTO Standard Specifications for
	Structural Supports for Highway Signs, Luminaires, and Traffic Signals, 2013-6th Edition with
	current interims, with the exception of the following: The Cabinet will waive the requirement
	stated in the first sentence of Section 5.14.6.2 – Reinforced Holes and Cutouts for high mast
	poles (only). The minimum diameter at the base of the pole shall be 22 inches for high mast
	poles (only).
Subsection	834.14.03 High Mast Poles.
Revision:	Remove the second and fourth sentence from the first paragraph.
	834.14.03 High Mast Poles.
Revision:	Replace the third paragraph with the following: Provide calculations and drawings that are
	stamped by a Professional Engineer licensed in the Commonwealth of Kentucky.

Supplemental Specifications to the Standard Specifications for Road and Bridge Construction, 2012 Edition Effective with the April 29, 2016 Letting

Revision:

Subsection: 834.14.03 High Mast Poles.

Replace paragraph six with the following: Provide a pole section that conforms to ASTM A 595 grade A with a minimum yield strength of 55 KSI or ASTM A 572 with a minimum yield strength of 55 KSI. Use tubes that are round or 16 sided with a four inch corner radius, have a constant linear taper of .144 in/ft and contain only one longitudinal seam weld.

Circumferential welded tube butt splices and laminated tubes are not permitted. Provide pole sections that are telescopically slip fit assembled in the field to facilitate inspection of interior surface welds and the protective coating. The minimum length of the telescopic slip splices shall be 1.5 times the inside diameter of the exposed end of the female section. Use longitudinal seam welds as commended in Section 5.15 of the AASHTO 2013 Specifications. The thickness of the transverse base shall not be less than 2 inches. Plates shall be integrally welded to the tubes with a telescopic welded joint or a full penetration groove weld with backup bar.

The handhole cover shall be removable from the handhole frame. One the frame side opposite the hinge, provide a mechanism on the handhole cover/frame to place the Department's standard padlock as specified in Section 834.25. The handhole frame shall have two stainless studs installed opposite the hinge to secure the handhole cover to the frame which includes providing stainless steel wing nuts and washers. The handhole cover shall be manufactured from 0.25 inch thick galvanized steel (ASTM A 153) and have a neoprene rubber gasket that is permanently secured to the handhole frame to insure weather-tight protection. The hinge shall be manufactured from 7-guage stainless steel to provide adjustability to insure weather-tight fit for the cover. The minimum clear distance between the transverse plate and the bottom opening of the handhole shall not be less than the diameter of the bottom tube of the pole but needs to be at least 15 inches. Provide products that are hot-dip galvanized to the requirements of either ASTM A123 (fabricated products) or ASTM A 153 (hardware items).

Subsection:

834.16 ANCHOR BOLTS.

Revision:

Insert the following sentence at the beginning of the paragraph: The anchor bolt design shall follow the NCHRP Report 494 Section 2.4 and NCHRP 469 Appendix A Specifications.

Subsection:

834.17.01 Conventional.

Revision:

Add the following sentence after the second sentence: Provide a waterproof sticker mounted on the bottom of the housing that is legible from the ground and indicates the wattage of the fixture by providing the first two numbers of the wattage.

Subsection: | 834.21.01 Waterproof Enclosures.

Revision:

Replace the last five sentences in the second paragraph with the following sentences: Provide a cabinet door with a louvered air vent, filter-retaining brackets and an easy to clean metal filter. Provide a cabinet door that is keyed with a factory installed standard no. 2 corbin traffic control key. Provide a light fixture with switch and bulb. Use a 120-volt fixture and utilize a L.E.D. bulb (equivalent to 60 watts minimum). Fixture shall be situated at or near the top of the cabinet and illuminate the contents of the cabinet. Provide a 120 VAC GFI duplex receptacle in the enclosure with a separate 20 amp breaker.

Subsection:	835.07 Traffic Poles.
Revision:	Replace the first sentence of the first paragraph with the following: Pole diameter and wall thickness shall be calculated in accordance with the AASHTO Standard Specifications for
	Structural Supports for Highway Signs, Luminaires, and Traffic Signals, 2013-6th Edition with current interims.
Subsection:	835.07 Traffic Poles.
Revision:	*Replace the first sentence of the fourth paragraph with the following: Ensure transverse plates
Kevision:	have a thickness ≥ 2 inches.
	*Add the following sentence to the end of the fourth paragraph: The bottom pole diameter
G 1 4	shall not be less than 16.25 inches.
	835.07 Traffic Poles.
Revision:	Replace the third sentence of the fifth paragraph with the following: For anchor bolt design,
	pole forces shall be positioned in such a manner to maximize the force on any individual
	anchor bolt regardless of the actual anchor bolt orientation with the pole.
10 021010 0 0 0 0 0 0 0 0 0 0 0 0 0 0 0	835.07 Traffic Poles.
Revision:	Replace the first and second sentence of the sixth paragraph with the following: The pole handhole shall be 25 inches by 6.5 inches. The handhole cover shall be removable from the handhole frame. On the frame side opposite the hinge, provide a mechanism on the handhole cover/frame to place the Department's standard padlock as specified in Section
	834.25. The handhole frame shall have two stainless studs installed opposite the hinge to secure the handhole cover to the frame which includes providing stainless steel wing nuts and washers. The handhole cover shall be manufactured from 0.25 inch thick galvanized steel
	(ASTM 153) and have a neoprene rubber gasket that is permanently secured to the handhole frame to insure weather-tight protection. The hinge shall be manufactured from 7 gauge
	stainless steel to provide adjustability to insure a weather-tight fit for the cover. The minimum clear distance between the transverse plate and the bottom opening of the handhole shall not be less than the diameter of the bottom tube but needs to be at least 12 inches.
Calara d'ann	835.07 Traffic Poles.
Revision:	*Replace the first sentence of the last paragraph with the following: Provide calculations and drawings that are stamped by a Professional Engineer licensed in the Commonwealth of
	Kentucky. *Replace the third sentence of the last paragraph with the following: All tables referenced in 835.07 are found in the AASHTO Standard Specifications for Structural Supports for Highway Signs, Luminaires, and Traffic Signals, 2013-6th Edition with current interims.
Subsection:	835.07.01 Steel Strain Poles.
Revision:	Replace the second sentence of the second paragraph with the following:
	The detailed analysis shall be certified by a Professional Engineer licensed in the
	Commonwealth of Kentucky.
Subsection:	835.07.01 Steel Strain Poles.
Revision:	Replace number 7. after the second paragraph with the following: 7. Fatigue calculations
TC VISIOII.	should be shown for all fatigue related connections. Provide the corresponding detail, stress
	category and example from table 11.9.3.1-1.
Subsection:	835.07.02 Mast Arm Poles.
Revision:	Replace the second sentence of the fourth paragraph with the following: The detailed analysis
	shall be certified by a Professional Engineer licensed in the Commonwealth of Kentucky.

G 1	025.07.02.14	1			
	835.07.02 Mast Arm Po				
Revision:	Replace number 7) after the fourth paragraph with the following: 7) Fatigue calculations				
		fatigue related connections. Provid	le the corresponding detail, stress		
	category and example fr				
Subsection:	835.07.03 Anchor Bolts				
Revision:		e end of the paragraph: There shall			
	used for the headed part	of the anchor bolt when designed i	n this manner) provided per pole.		
	Templates shall be conta	ained within a 26.5 inch diameter.	All templates shall be fully		
	galvanized (ASTM A 153).				
Subsection:	835.16.05 Optical Units	•			
Revision:	Replace the 3rd paragra	ph with the following:			
			website: http://www.intertek.com.		
Subsection:	835.19.01 Pedestrian De		•		
Revision:		ee with the following: Provide a fou	r holed pole mounted aluminum		
	•	is compatible with the pedestrian d	•		
Subsection:	843.01.01 Geotextile Fa				
Table:		TEXTILES FOR SLOPE PROTECT	TION AND CHANNEL LINING		
Revision:	Add the following to the				
110 (151011)	Property Property	Minimum Value ⁽¹⁾	Test Method		
	CBR Puncture (lbs)	494	ASTM D6241		
	` /				
	Permittivity (1/s)	0.7	ASTM D4491		
Subsection:	843.01.01 Geotextile Fa	bric.			
Table:	TYPE II FABRIC GEOTEXTILES FOR UNDERDRAINS				
Revision:	Add the following to the chart:				
110 (151011)	Property	Minimum Value ⁽¹⁾	Test Method		
	CBR Puncture (lbs)	210	ASTM D6241		
	` ′	0.5	ASTM D0241 ASTM D4491		
	Permittivity (1/s)	0.3	ASTW D4491		
Subsection:	843.01.01 Geotextile Fa	bric.			
Table:		TEXTILES FOR SUBGRADE OF	R EMBANKMENT		
	STABILIZATION				
Revision:	Add the following to the	e chart:			
110 (151011)	Property Property	Minimum Value ⁽¹⁾	Test Method		
	CBR Puncture (lbs)	370	ASTM D6241		
	Permittivity (1/s)	0.05	ASTM D0241 ASTM D4491		
	Permittivity (1/8)	0.03	ASTM D4491		
Subsection:	843.01.01 Geotextile Fa	bric.			
Table:		OTEXTILES FOR EMBANKMEN'	T DRAINAGE BLANKETS AND		
	PAVEMENT EDGE DI				
Revision:	Add the following to the				
IXC VISIUII.		Minimum Value ⁽¹⁾	Toot Matha J		
	Property CDD D (11)		Test Method		
	CBR Puncture (lbs)	309	ASTM D6241		
	Permittivity (1/s)	0.5	ASTM D4491		

Contract ID: 162244 Page 53 of 78

Supplemental Specifications to the Standard Specifications for Road and Bridge Construction, 2012 Edition Effective with the April 29, 2016 Letting

Subsection: 843.01.01 Geotextile Fabric.

 Table:
 TYPE V HIGH STRENGTH GEOTEXTILE FABRIC

Revision: Make the following changes to the chart:

PropertyMinimum Value(1)Test MethodCBR Puncture (lbs)618ASTM D6241

Apparent Opening Size U.S. #40⁽³⁾ ASTM D4751

(3) Maximum average roll value.

2016 KENTUCKY STANDARD DRAWINGS

CURVE WIDENING AND SUPERELEVATION TRANSITIONS	RGS-001-07
SUPERELEVATION FOR MULTILANE PAVEMENT	RGS-002-06
MISCELLANEOUS STANDARDS	RGX-001-06
APPROACHES, ENTRANCES, AND MAIL BOX TURNOUT	RPM-110-07
LANE CLOSURE TWO-LANE HIGHWAY	TTC-100-04
SHOULDER CLOSURE	TTC-135-02
PAVEMENT CONDITION WARNING SIGNS	TTD-125-02
MOBILE OPERATION FOR PAINT STRIPING CASE I	TTS-100-02
MOBILE OPERATION FOR PAINT STRIPING CASE II	TTS-105-02

PART III

EMPLOYMENT, WAGE AND RECORD REQUIREMENTS

MCCRACKEN COUNTY FD05 073 1321 000-004

TRANSPORTATION CABINET DEPARTMENT OF HIGHWAYS

LABOR AND WAGE REQUIREMENTS APPLICABLE TO OTHER THAN FEDERAL-AID SYSTEM PROJECTS

- I. Application
- II. Nondiscrimination of Employees (KRS 344)
- III. Payment of Predetermined Minimum Wages
- IV. Statements and Payrolls

I. APPLICATION

- 1. These contract provisions shall apply to all work performed on the contract by the contractor with his own organization and with the assistance of workmen under his immediate superintendence and to all work performed on the contract by piecework, station work or by subcontract. The contractor's organization shall be construed to include only workmen employed and paid directly by the contractor and equipment owned or rented by him, with or without operators.
- 2. The contractor shall insert in each of his subcontracts all of the stipulations contained in these Required Provisions and such other stipulations as may be required.
- 3. A breach of any of the stipulations contained in these Required Provisions may be grounds for termination of the contract.

II. NONDISCRIMINATION OF EMPLOYEES

AN ACT OF THE KENTUCKY GENERAL ASSEMBLY TO PREVENT DISCRIMINATION IN EMPLOYMENT KRS CHAPTER 344 EFFECTIVE JUNE 16, 1972

The contract on this project, in accordance with KRS Chapter 344, provides that during the performance of this contract, the contractor agrees as follows:

- 1. The contractor shall not fail or refuse to hire, or shall not discharge any individual, or otherwise discriminate against an individual with respect to his compensation, terms, conditions, or privileges of employment, because of such individual's race, color, religion, national origin, sex, disability or age (between forty and seventy); or limit, segregate, or classify his employees in any way which would deprive or tend to deprive an individual of employment opportunities or otherwise adversely affect his status as an employee, because of such individual's race, color, religion, national origin, sex, disability or age (between forty and seventy). The contractor agrees to post in conspicuous places, available to employees and applicants for employment, notices to be provided setting forth the provisions of this nondiscrimination clause.
- 2. The contractor shall not print or publish or cause to be printed or published a notice or advertisement relating to employment by such an employer or membership in or any classification or referral for employment by the employment agency, indicating any preference, limitation, specification, or discrimination, based on race, color, religion, national origin, sex, disability or age (between forty and seventy), except that such notice or advertisement may indicate a preference, limitation, or specification based on religion, or national origin when religion, or national origin is a bona fide occupational qualification for employment.
- 3. If the contractor is in control of apprenticeship or other training or retraining, including on-the-job training programs, he shall not discriminate against an individual

because of his race, color, religion, national origin, sex, disability or age (between forty and seventy), in admission to, or employment in any program established to provide apprenticeship or other training.

4. The contractor will send to each labor union or representative of workers with which he has a collective bargaining agreement or other contract or understanding, a notice to be provided advising the said labor union or workers' representative of the contractor's commitments under this section, and shall post copies of the notice in conspicuous places available to employees and applicants for employment. The contractor will take such action with respect to any subcontract or purchase order as the administrating agency may direct as a means of enforcing such provisions, including sanctions for non-compliance.

III. PAYMENT OF PREDETERMINED MINIMUM WAGES

- 1. These special provisions are supplemented elsewhere in the contract by special provisions which set forth certain predetermined minimum wage rates. The contractor shall pay not less than those rates.
- 2. The minimum wage determination schedule shall be posted by the contractor, in a manner prescribed by the Department of Highways, at the site of the work in prominent places where it can be easily seen by the workers.

IV. STATEMENTS AND PAYROLLS

- 1. All contractors and subcontractors affected by the terms of KRS 337.505 to 337.550 shall keep full and accurate payroll records covering all disbursements of wages to their employees to whom they are required to pay not less than the prevailing rate of wages. Payrolls and basic records relating thereto will be maintained during the course of the work and preserved for a period of one (1) year from the date of completion of this contract.
- 2. The payroll records shall contain the name, address and social security number of each employee, his correct classification, rate of pay, daily and weekly number of hours worked, itemized deductions made and actual wages paid.
- 3. The contractor shall make his daily records available at the project site for inspection by the State Department of Highways contracting office or his authorized representative.

Periodic investigations shall be conducted as required to assure compliance with the labor provisions of the contract. Interrogation of employees and officials of the contractor shall be permitted during working hours.

Aggrieved workers, Highway Managers, Assistant District Engineers, Resident Engineers and Project Engineers shall report all complaints and violations to the Division of Contract Procurement.

The contractor shall be notified in writing of apparent violations. The contractor may correct the reported violations and notify the Department of Highways of the action taken or may request an informal hearing. The request for hearing shall be in writing within ten (10) days after receipt of the notice of the reported violation. The contractor may submit

records and information which will aid in determining the true facts relating to the reported violations.

Any person or organization aggrieved by the action taken or the findings established as a result of an informal hearing by the Division of Contract Procurement may request a formal hearing.

- 4. The wages of labor shall be paid in legal tender of the United States, except that this condition will be considered satisfied if payment is made by a negotiable check, on a solvent bank, which may be cashed readily by the employee in the local community for the full amount, without discount or collection charges of any kind. Where checks are used for payments, the contractor shall make all necessary arrangements for them to be cashed and shall give information regarding such arrangements.
- 5. No fee of any kind shall be asked or accepted by the contractor or any of his agents from any person as a condition of employment on the project.
- 6. No laborers shall be charged for any tools used in performing their respective duties except for reasonably avoidable loss or damage thereto.
- 7. Every employee on the work covered by this contract shall be permitted to lodge, board, and trade where and with whom he elects and neither the contractor nor his agents, nor his employees shall directly or indirectly require as a condition of employment that an employee shall lodge, board or trade at a particular place or with a particular person.
- 8. Every employee on the project covered by this contract shall be an employee of either the prime contractor or an approved subcontractor.
- 9. No charge shall be made for any transportation furnished by the contractor or his agents to any person employed on the work.
- 10. No individual shall be employed as a laborer or mechanic on this contract except on a wage basis, but this shall not be construed to prohibit the rental of teams, trucks or other equipment from individuals.

No Covered employee may be employed on the work except in accordance with the classification set forth in the schedule mentioned above; provided, however, that in the event additional classifications are required, application shall be made by the contractor to the Department of Highways and (1) the Department shall request appropriate classifications and rates from the proper agency, or (2) if there is urgent need for additional classification to avoid undue delay in the work, the contractor may employ such workmen at rates deemed comparable to rates established for similar classifications provided he has made written application through the Department of Highways, addressed to the proper agency, for the supplemental rates. The contractor shall retroactively adjust, upon receipt of the supplemental rates schedule, the wages of any employee paid less than the established rate and may adjust the wages of any employee overpaid.

11. No contractor or subcontractor contracting for any part of the contract work which may require or involve the employment of laborers or mechanics shall require or permit any laborer or mechanic in any work-week in which he is employed on such work, to work in excess of eight hours in any calendar day or in excess of forty hours in such workweek unless such laborer or mechanic receives compensation at a rate not less than one and one half times his basic rate of pay for all hours worked in excess of eight hours in any calendar day or in excess of forty hours in such work-week. A laborer, workman or mechanic and an employer may enter into a written agreement or a collective bargaining agreement to work more than eight (8) hours a calendar day but not more than ten (10) hours a calendar day for the straight time hourly rate. This agreement shall be in writing and shall be executed prior to the employee working in excess of eight (8) hours, but not more than ten (10) hours, in any one (1) calendar day.

12. Payments to the contractor may be suspended or withheld due to failure of the contractor to pay any laborer or mechanic employed or working on the site of the work, all or part of the wages required under the terms of the contract. The Department may suspend or withhold payments only after the contractor has been given written notice of the alleged violation and the contractor has failed to comply with the wage determination of the Department of Highways.

13. Contractors and subcontractors shall comply with the sections of Kentucky Revised Statutes, Chapter 337

relating to contracts for Public Works.

Revised 2-16-95

EXECUTIVE BRANCH CODE OF ETHICS

In the 1992 regular legislative session, the General Assembly passed and Governor Brereton Jones signed Senate Bill 63 (codified as KRS 11A), the Executive Branch Code of Ethics, which states, in part:

KRS 11A.040 (6) provides:

No present or former public servant shall, within six (6) months of following termination of his office or employment, accept employment, compensation or other economic benefit from any person or business that contracts or does business with the state in matters in which he was directly involved during his tenure. This provision shall not prohibit an individual from returning to the same business, firm, occupation, or profession in which he was involved prior to taking office or beginning his term of employment, provided that, for a period of six (6) months, he personally refrains from working on any matter in which he was directly involved in state government. This subsection shall not prohibit the performance of ministerial functions, including, but not limited to, filing tax returns, filing applications for permits or licenses, or filing incorporation papers.

KRS 11A.040 (8) states:

A former public servant shall not represent a person in a matter before a state agency in which the former public servant was directly involved, for a period of one (1) year after the latter of:

- a) The date of leaving office or termination of employment; or
- b) The date the term of office expires to which the public servant was elected.

This law is intended to promote public confidence in the integrity of state government and to declare as public policy the idea that state employees should view their work as a public trust and not as a way to obtain private benefits.

If you have worked for the executive branch of state government within the past six months, you may be subject to the law's prohibitions. The law's applicability may be different if you hold elected office or are contemplating representation of another before a state agency.

Also, if you are affiliated with a firm which does business with the state and which employs former state executive-branch employees, you should be aware that the law may apply to them.

In case of doubt, the law permits you to request an advisory opinion from the Executive Branch Ethics Commission, Room 136, Capitol Building, 700 Capitol Avenue, Frankfort, Kentucky 40601; telephone (502) 564-7954.

Kentucky Equal Employment Opportunity Act of 1978

The requirements of the Kentucky Equal Employment Opportunity Act of 1978 (KRS 45.560-45.640) shall apply to this Contract. The apparent low Bidder will be required to submit EEO forms to the Division of Construction Procurement, which will then forward to the Finance and Administration Cabinet for review and approval. No award will become effective until all forms are submitted and EEO/CC has certified compliance. The required EEO forms are as follows:

- EEO-1: Employer Information Report
- Affidavit of Intent to Comply
- Employee Data Sheet
- Subcontractor Report

These forms are available on the Finance and Administration's web page under *Vendor Information*, *Standard Attachments and General Terms* at the following address: https://www.eProcurement.ky.gov.

Bidders currently certified as being in compliance by the Finance and Administration Cabinet may submit a copy of their approval letter in lieu of the referenced EEO forms.

For questions or assistance please contact the Finance and Administration Cabinet by email at **finance.contractcompliance@ky.gov** or by phone at 502-564-2874.

General Decision Number: KY160102 07/01/2016 KY102

Superseded General Decision Number: KY20150102

State: Kentucky

Construction Type: Highway

Counties: Allen, Ballard, Butler, Caldwell, Calloway, Carlisle, Christian, Crittenden, Daviess, Edmonson, Fulton, Graves, Hancock, Henderson, Hickman, Hopkins, Livingston, Logan, Lyon, Marshall, McCracken, McLean, Muhlenberg, Ohio, Simpson, Todd, Trigg, Union, Warren and Webster Counties in Kentucky.

HIGHWAY CONSTRUCTION PROJECTS (excluding tunnels, building structures in rest area projects & railroad construction; bascule, suspension & spandrel arch bridges designed for commercial navigation, bridges involving marine construction; and other major bridges).

Note: Under Executive Order (EO) 13658, an hourly minimum wage of \$10.15 for calendar year 2016 applies to all contracts subject to the Davis-Bacon Act for which the solicitation was issued on or after January 1, 2015. If this contract is covered by the EO, the contractor must pay all workers in any classification listed on this wage determination at least \$10.15 (or the applicable wage rate listed on this wage determination, if it is higher) for all hours spent performing on the contract in calendar year 2016. The EO minimum wage rate will be adjusted annually. Additional information on contractor requirements and worker protections under the EO is available at www.dol.gov/whd/govcontracts.

Number	Publication	Date
	01/08/2016	
	02/19/2016	
	03/25/2016	
	04/22/2016	
	05/06/2016	
	05/13/2016	
	06/03/2016	
	07/01/2016	
	Number	01/08/2016 02/19/2016 03/25/2016 04/22/2016 05/06/2016 05/13/2016 06/03/2016

BRIN0004-002 06/01/2015

BALLARD, BUTLER, CALDWELL, CARLISLE, CRITTENDEN, DAVIESS, EDMONSON, FULTON, GRAVES, HANCOCK, HENDERSON, HICKMAN, HOPKINS, LIVINGSTON, LYON, MARSHALL, MCCRACKEN, MCLEAN, MUHLENBERG, OHIO, UNION, and WEBSTER COUNTIES

Rates Fringes

BRICKLAYER

Ballard, Caldwell, Carlisle, Crittenden,

Fulton, Graves, Hickman,	
Livingston, Lyon,	
Marshall, and McCracken	
Counties\$ 29.52	13.37
Butler, Edmonson, Hopkins,	
Muhlenberg, and Ohio	
Counties\$ 25.96	10.64
Daviess, Hancock,	
Henderson, McLean, Union,	
and Webster Counties\$ 28.68	13.72

BRTN0004-005 06/01/2015

ALLEN, CALLOWAY, CHRISTIAN, LOGAN, SIMPSON, TODD, TRIGG, and WARREN COUNTIES

	Rates	Fringes	
BRICKLAYER	\$ 25.96	10.64	
CARRO357 002 04/01/2016			

CARP0357-002 04/01/2016

	Rates	Fringes
CARPENTER Diver PILEDRIVERMAN	\$ 41.93	17.03 17.03 17.03

ELEC0369-006 06/01/2016

BUTLER, EDMONSON, LOGAN, TODD & WARREN COUNTIES:

	Rates	Fringes	
ELECTRICIAN	\$ 30.56	16.10	
ELEC0429-001 06/01/2015			_

ALLEN & SIMPSON COUNTIES:

	Rates	Fringes
ELECTRICIAN	.\$ 24.84	11.90
ELEC0816-002 06/01/2015		

BALLARD, CALDWELL, CALLOWAY, CARLISLE, CHRISTIAN, CRITTENDEN, FULTON (Except a 5 mile radius of City Hall in Fulton), GRAVES, HICKMAN, LIVINGSTON, LYON, MARSHALL, MCCRACKEN & TRIGG COUNTIES:

	Rates	Fringes	
ELECTRICIAN	.\$ 31.03	25.5%+6.35	
Cable spicers receive \$.25 per hour additional.			
ELEC1701-003 01/01/2015			

DAVIESS, HANCOCK, HENDERSON, HOPKINS, MCLEAN, MUHLENBERG, OHIO, UNION & WEBSTER COUNTIES:

Rates Fringes
ELECTRICIAN.....\$30.15 14.69

Cable spicers receive \$.25 per hour additional.

ELEC1925-002 01/01/2015

FULTON COUNTY (Up to a 5 mile radius of City Hall in Fulton):

	Rates	Fringes	
CABLE SPLICER		10.27 11.51	

ENGI0181-017 07/01/2015

	Rates	Fringes
POWER EQUIPMENT OPERATOR		
GROUP 1	\$ 29.95	14.40
GROUP 2	\$ 27.26	14.40
GROUP 3	\$ 27.68	14.40
GROUP 4	3 26.96	14.40

OPERATING ENGINEER CLASSIFICATIONS

GROUP 1 - A-Frame Winch Truck; Auto Patrol; Backfiller; Batcher Plant; Bituminous Paver; Bituminous Transfer Machine; Boom Cat; Bulldozer; Mechanic; Cableway; Carry-All Scoop; Carry Deck Crane; Central Compressor Plant; Cherry Picker; Clamshell; Concrete Mixer (21 cu. ft. or Over); Concrete Paver; Truck-Mounted Concrete Pump; Core Drill; Crane; Crusher Plant; Derrick; Derrick Boat; Ditching & Trenching Machine; Dragline; Dredge Operator; Dredge Engineer; Elevating Grader & Loaders; Grade-All; Gurries; Heavy Equipment Robotics Operator/Mechanic; High Lift; Hoe-Type Machine; Hoist (Two or More Drums); Hoisting Engine (Two or More Drums); Horizontal Directional Drill Operator; Hydrocrane; Hyster; KeCal Loader; LeTourneau; Locomotive; Mechanic; Mechanically Operated Laser Screed; Mechanic Welder; Mucking Machine; Motor Scraper; Orangepeel Bucket; Overhead Crane; Piledriver; Power Blade; Pumpcrete; Push Dozer; Rock Spreader, attached to equipment; Rotary Drill; Roller (Bituminous); Rough Terrain Crane; Scarifier; Scoopmobile; Shovel; Side Boom; Subgrader; Tailboom; Telescoping Type Forklift; Tow or Push Boat; Tower Crane (French, German & other types); Tractor Shovel; Truck Crane; Tunnel Mining Machines, including Moles, Shields or similar types of Tunnel Mining Equipment

GROUP 2 - Air Compressor (Over 900 cu. ft. per min.); Bituminous Mixer; Boom Type Tamping Machine; Bull Float; Concrete Mixer (Under 21 cu. ft.); Dredge Engineer; Electric Vibrator; Compactor/Self-Propelled Compactor; Elevator (One Drum or Buck Hoist); Elevator (When used to Hoist Building Material); Finish Machine; Firemen & Hoist (One Drum); Flexplane; Forklift (Regardless of Lift Height); Form Grader; Joint Sealing Machine; Outboard Motor Boat; Power Sweeper (Riding Type); Roller (Rock); Ross Carrier; Skid Mounted or Trailer Mounted Conrete Pump; Skid Steer Machine with all Attachments; Switchman or Brakeman; Throttle Valve Person; Tractair & Road Widening Trencher; Tractor (50 H.P. or Over); Truck Crane Oiler; Tugger; Welding Machine; Well Points; & Whirley Oiler

GROUP 3 -All Off Road Material Handling Equipment, including Articulating Dump Trucks; Greaser on Grease Facilities servicing Heavy Equipment

GROUP 4 - Bituminous Distributor; Burlap & Curing Machine; Cement Gun; Concrete Saw; Conveyor; Deckhand Oiler; Grout Pump; Hydraulic Post Driver; Hydro Seeder; Mud Jack; Oiler; Paving Joint Machine; Power Form Handling Equipment; Pump; Roller (Earth); Steerman; Tamping Machine; Tractor (Under 50 H.P.); & Vibrator

CRANES - with booms 150 ft. & Over (Including JIB), and where the length of the boom in combination with the length of the piling equals or exceeds 150 ft. - \$1.00 above Group 1 rate

EMPLOYEES ASSIGNED TO WORK BELOW GROUND LEVEL ARE TO BE PAID 10% ABOVE BASIC WAGE RATE. THIS DOES NOT APPLY TO OPEN CUT WORK.

IRON0070-005 06/01/2016

BUTLER COUNTY (Eastern eighth, including the Townships of Decker, Lee & Tilford);
EDMONSON COUNTY (Northern three-fourths, including the Townships of Asphalt, Bee Spring, Brownsville, Grassland, Huff, Kyrock, Lindseyville, Mammoth Cave, Ollie, Prosperity, Rhoda, Sunfish & Sweden)

Rates Fringes

IRONWORKER

Structural; Ornamental;
Reinforcing; Precast
Concrete Erectors......\$ 27.91

IRON0103-004 08/01/2015

DAVIESS, HANCOCK, HENDERSON, HOPKINS, MCLEAN, OHIO, UNION & WEBSTER COUNTIES

BUTLER COUNTY (Townships of Aberdeen, Bancock, Casey, Dexterville, Dunbar, Elfie, Gilstrap, Huntsville, Logansport, Monford, Morgantown, Provo, Rochester, South Hill & Welchs Creek);

CALDWELL COUNTY (Northeastern third, including the Township of Creswell);

CHRISTIAN COUNTY (Northern third, including the Townships of Apex, Crofton, Kelly, Mannington & Wynns);

CRITTENDEN COUNTY (Northeastern half, including the Townships of Grove, Mattoon, Repton, Shady Grove & Tribune); MUHLENBERG COUNTY (Townships of Bavier, Beech Creek Junction, Benton, Brennen, Browder, Central City, Cleaton, Depoy, Drakesboro, Eunis, Graham, Hillside, Luzerne, Lynn City, Martwick, McNary, Millport, Moorman, Nelson, Paradise, Powderly, South Carrollton, Tarina & Weir)

Rates Fringes

Ironworkers:.....\$ 28.14 18.675

IRON0492-003 05/01/2014

ALLEN, LOGAN, SIMPSON, TODD & WARREN COUNTIES BUTLER COUNTY (Southern third, including the Townships of Boston, Berrys Lick, Dimple, Jetson, Quality, Sharer, Sugar Grove & Woodbury); CHRISTIAN COUNTY (Eastern two-thirds, including the Townships of Bennettstown, Casky, Herndon, Hopkinsville, Howell, Masonville, Pembroke & Thompsonville); EDMONSON COUNTY (Southern fourth, including the Townships of Chalybeate & Rocky Hill);

MUHLENBERG COUNTY (Southern eighth, including the Townships of Dunnior, Penrod & Rosewood)

Rates Fringes Ironworkers:.....\$ 24.33

IRON0782-006 05/01/2016

BALLARD, CALLOWAY, CARLISLE, FULTON, GRAVES, HICKMAN, LIVINGSTON, LYON, MARSHALL, MCCRACKEN & TRIGG COUNTIES CALDWELL COUNTY (Southwestern two-thirds, including the Townships of Cedar Bluff, Cider, Claxton, Cobb, Crowtown, Dulaney, Farmersville, Fredonia, McGowan, Otter Pond & Princeton);

CHRISTIAN COUNTY (Western third, Excluding the Townships of Apex, Crofton, Kelly, Mannington, Wynns, Bennettstown, Casky, Herndon, Hopkinsville, Howell, Masonville, Pembroke & Thompsonville);

CRITTENDEN COUNTY (Southwestern half, including the Townships of Crayne, Dycusburg, Frances, Marion, Mexico, Midway, Sheridan & Told)

> Rates Fringes

Ironworkers:

Projects with a total contract cost of \$20,000,000.00 or above....\$ 27.59 22.94 All Other Work.....\$ 26.00 21.52

LABO0189-005 07/01/2015

BALLARD, CALLOWAY, CARLISLE, FULTON, GRAVES, HICKMAN,

LIVINGSTON, LYON, MARSHALL & MCCRACKEN COUNTIES

	I	Rates	Fringes
Laborers:			
GROUP	1\$	22.30	12.46
GROUP	2\$	22.55	12.46
GROUP	3\$	22.60	12.46
GROUP	4\$	23.20	12.46

LABORER CLASSIFICATIONS

GROUP 1 - Aging & Curing of Concrete; Asbestos Abatement Worker; Asphalt Plant; Asphalt; Batch Truck Dump; Carpenter Tender; Cement Mason Tender; Cleaning of Machines; Concrete; Demolition; Dredging; Environmental - Nuclear, Radiation, Toxic & Hazardous Waste - Level D; Flagperson; Grade Checker; Hand Digging & Hand Back Filling; Highway Marker Placer; Landscaping, Mesh Handler & Placer; Puddler; Railroad; Rip-rap & Grouter; Right-of-Way; Sign, Guard Rail & Fence Installer; Signal Person; Sound Barrier Installer; Storm & Sanitary Sewer; Swamper; Truck Spotter & Dumper; Wrecking of Concrete Forms; General Cleanup

GROUP 2 - Batter Board Man (Sanitary & Storm Sewer);
Brickmason Tender; Mortar Mixer Operator; Scaffold Builder;
Burner & Welder; Bushammer; Chain Saw Operator; Concrete
Saw Operator; Deckhand Scow Man; Dry Cement Handler;
Environmental - Nuclear, Radiation, Toxic & Hazardous Waste
- Level C; Forklift Operator for Masonary; Form Setter;
Green Concrete Cutting; Hand Operated Grouter & Grinder
Machine Operator; Jackhammer; Pavement Breaker; Paving
Joint Machine; Pipelayer; Plastic Pipe Fusion; Power Driven
Georgia Buggy & Wheel Barrow; Power Post Hole Digger;
Precast Manhole Setter; Walk-Behind Tamper; Walk-Behind
Trencher; Sand Blaster; Concrete Chipper; Surface
Grinder; Vibrator Operator; Wagon Driller

GROUP 3 - Asphalt Luteman & Raker; Gunnite Nozzleman; Gunnite Operator & Mixer; Grout Pump Operator; Blaster; Side Rail Setter; Rail Paved Ditches; Screw Operator; Tunnel (Free Air); Water Blaster

GROUP 4 - Caisson Worker (Free Air); Cement Finisher; Environmental - Nuclear, Radiation, Toxic & Hazardous Waste - Levels A & B; Miner & Driller (Free Air); Tunnel Blaster; & Tunnel Mucker (Free Air); Directional & Horizontal Boring; Air Track Drillers (All Types); Powdermen & Blasters; Troxler & Concrete Tester if Laborer is Utilized

LABO0189-006 07/01/2014

ALLEN, BUTLER, CALDWELL, CHRISTIAN, DAVIESS, EDMONSON, HANCOCK, HOPKINS, LOGAN, MCLEAN, MUHLENBERG, OHIO, SIMPSON, TODD, TRIGG & WARREN COUNTIES

Rates Fringes

Laborers:

GROUP	1\$	22.66	11.10
GROUP	2\$	22.91	11.10
GROUP	3\$	22.96	11.10
GROUP	4\$	23.56	11.10

LABORER CLASSIFICATIONS

GROUP 1 - Aging & Curing of Concrete; Asbestos Abatement Worker; Asphalt Plant; Asphalt; Batch Truck Dump; Carpenter Tender; Cement Mason Tender; Cleaning of Machines; Concrete; Demolition; Dredging; Environmental - Nuclear, Radiation, Toxic & Hazardous Waste - Level D; Flagperson; Grade Checker; Hand Digging & Hand Back Filling; Highway Marker Placer; Landscaping, Mesh Handler & Placer; Puddler; Railroad; Rip-rap & Grouter; Right-of-Way; Sign, Guard Rail & Fence Installer; Signal Person; Sound Barrier Installer; Storm & Sanitary Sewer; Swamper; Truck Spotter & Dumper; Wrecking of Concrete Forms; General Cleanup

GROUP 2 - Batter Board Man (Sanitary & Storm Sewer);
Brickmason Tender; Mortar Mixer Operator; Scaffold Builder;
Burner & Welder; Bushammer; Chain Saw Operator; Concrete
Saw Operator; Deckhand Scow Man; Dry Cement Handler;
Environmental - Nuclear, Radiation, Toxic & Hazardous Waste
- Level C; Forklift Operator for Masonary; Form Setter;
Green Concrete Cutting; Hand Operated Grouter & Grinder
Machine Operator; Jackhammer; Pavement Breaker; Paving
Joint Machine; Pipelayer; Plastic Pipe Fusion; Power Driven
Georgia Buggy & Wheel Barrow; Power Post Hole Digger;
Precast Manhole Setter; Walk-Behind Tamper; Walk-Behind
Trencher; Sand Blaster; Concrete Chipper; Surface
Grinder; Vibrator Operator; Wagon Driller

GROUP 3 - Asphalt Luteman & Raker; Gunnite Nozzleman; Gunnite Operator & Mixer; Grout Pump Operator; Blaster; Side Rail Setter; Rail Paved Ditches; Screw Operator; Tunnel (Free Air); Water Blaster

GROUP 4 - Caisson Worker (Free Air); Cement Finisher; Environmental - Nuclear, Radiation, Toxic & Hazardous Waste - Levels A & B; Miner & Driller (Free Air); Tunnel Blaster; & Tunnel Mucker (Free Air); Directional & Horizontal Boring; Air Track Drillers (All Types); Powdermen & Blasters; Troxler & Concrete Tester if Laborer is Utilized

CRITTENDEN, HENDERSON, UNION & WEBSTER COUNTIES

	I	Rates	Fringes
Laborers:			
GROUP	1\$	22.01	14.00
GROUP	2\$	22.26	14.00
GROUP	3\$	22.31	14.00
GROUP	4\$	22.91	14.00

^{*} LABO0561-001 07/01/2016

LABORER CLASSIFICATIONS

GROUP 1 - Aging & Curing of Concrete; Asbestos Abatement Worker; Asphalt Plant; Asphalt; Batch Truck Dump; Carpenter Tender; Cement Mason Tender; Cleaning of Machines; Concrete; Demolition; Dredging; Environmental - Nuclear, Radiation, Toxic & Hazardous Waste - Level D; Flagperson; Grade Checker; Hand Digging & Hand Back Filling; Highway Marker Placer; Landscaping, Mesh Handler & Placer; Puddler; Railroad; Rip-rap & Grouter; Right-of-Way; Sign, Guard Rail & Fence Installer; Signal Person; Sound Barrier Installer; Storm & Sanitary Sewer; Swamper; Truck Spotter & Dumper; Wrecking of Concrete Forms; General Cleanup

GROUP 2 - Batter Board Man (Sanitary & Storm Sewer);
Brickmason Tender; Mortar Mixer Operator; Scaffold Builder;
Burner & Welder; Bushammer; Chain Saw Operator; Concrete
Saw Operator; Deckhand Scow Man; Dry Cement Handler;
Environmental - Nuclear, Radiation, Toxic & Hazardous Waste
- Level C; Forklift Operator for Masonary; Form Setter;
Green Concrete Cutting; Hand Operated Grouter & Grinder
Machine Operator; Jackhammer; Pavement Breaker; Paving
Joint Machine; Pipelayer; Plastic Pipe Fusion; Power Driven
Georgia Buggy & Wheel Barrow; Power Post Hole Digger;
Precast Manhole Setter; Walk-Behind Tamper; Walk-Behind
Trencher; Sand Blaster; Concrete Chipper; Surface
Grinder; Vibrator Operator; Wagon Driller

GROUP 3 - Asphalt Luteman & Raker; Gunnite Nozzleman; Gunnite Operator & Mixer; Grout Pump Operator; Blaster; Side Rail Setter; Rail Paved Ditches; Screw Operator; Tunnel (Free Air); Water Blaster

GROUP 4 - Caisson Worker (Free Air); Cement Finisher; Environmental - Nuclear, Radiation, Toxic & Hazardous Waste - Levels A & B; Miner & Driller (Free Air); Tunnel Blaster; & Tunnel Mucker (Free Air); Directional & Horizontal Boring; Air Track Drillers (All Types); Powdermen & Blasters; Troxler & Concrete Tester if Laborer is Utilized

PAIN0032-002 05/01/2016

BALLARD COUNTY

F	Rates	Fringes
Painters:		
Bridges\$	33.56	15.18
All Other Work\$	31.26	15.18

Spray, Blast, Steam, High & Hazardous (Including Lead Abatement) and All Epoxy - \$1.00 Premium

PAIN0118-003 06/01/2014

EDMONSON COUNTY:

Rates Fringes

Pa	in	+ 6	r	9	•
rа	T 11			\sim	•

Brush & Roller	\$ 18.50	11.97
Spray, Sandblast, E	Power	
Tools, Waterblast &	a Steam	
Cleaning	\$ 19.50	11.97

PAIN0156-006 04/01/2015

DAVIESS, HANCOCK, HENDERSON, MCLEAN, OHIO, UNION & WEBSTER COUNTIES

	Rates	Fringes
Painters:		
BRIDGES		
GROUP 1	\$ 27.60	12.85
GROUP 2	\$ 27.85	12.85
GROUP 3	\$ 28.60	12.85
GROUP 4	\$ 29.60	12.85
ALL OTHER WORK:		
GROUP 1	\$ 26.45	12.85
GROUP 2	\$ 26.70	12.85
GROUP 3	\$ 27.45	12.85
GROUP 4	\$ 28.45	12.85

PAINTER CLASSIFICATIONS

GROUP 1 - Brush & Roller

GROUP 2 - Plasterers

GROUP 3 - Spray; Sandblast; Power Tools; Waterblast; Steamcleaning; Brush & Roller of Mastics, Creosotes, Kwinch Koate & Coal Tar Epoxy

GROUP 4 - Spray of Mastics, Creosotes, Kwinch Koate & Coal Tar $\mbox{\ \ Epoxy}$

PAIN0456-003 01/01/2015

ALLEN, BUTLER, LOGAN, MUHLENBERG, SIMPSON, TODD & WARREN COUNTIES:

I	Rates	Fringes
Painters:		
BRIDGES		
Brush & Roller\$	23.25	9.95
Spray; Sandblast; Power		
Tools; Waterblast & Steam		
Cleaning\$	24.25	9.95
ALL OTHER WORK		
Brush & Roller\$	19.25	9.95
Spray; Sandblast; Power		
Tools; Waterblast & Steam		
Cleaning\$	20.25	9.95

ALL OTHER WORK - HIGH TIME PAY

Over 35 feet (up to 100 feet) - \$1.00 above base wage

100 feet and over - \$2.00 above base wage

DURING SPRAY PAINTING AND SANDBLASTING OPERATIONS, POT TENDERS SHALL RECEIVE THE SAME WAGE RATES AS THE SPRAY PAINTER OR NOZZLE OPERATOR

PAIN0500-002 06/01/2015

CALDWELL, CALLOWAY, CARLISLE, CHRISTIAN, CRITTENDEN, FULTON, GRAVES, HICKMAN, HOPKINS, LIVINGSTON, LYON, MARSHALL, MCCRACKEN & TRIGG COUNTIES:

	Rates	Fringes
Painters: Bridges		12.35
All Other Work	\$ 20.60	12.35

Waterblasting units with 3500 PSI and above - \$.50 premium Spraypainting and all abrasive blasting - \$1.00 premium Work 40 ft. and above ground level - \$1.00 premium

PLUM0184-002 07/01/2013

BALLARD, CALDWELL, CALLOWAY, CARLISLE, CHRISTIAN, CRITTENDEN, FULTON, GRAVES, HICKMAN, LIVINGSTON, LYON, MARSHALL, MCCRACKEN and TRIGG COUNTIES

	Rates	Fringes
Plumber; Steamfitter	\$ 33.11	14.83
PLUM0502-004 08/01/2015		
ALLEN, BUTLER, EDMONSON, SIM	PSON & WARREN	

	Rates	Fringes	
Plumber; Steamfitter	\$ 32.00	19.13	
PLUM0633-002 07/01/2015			

NAVITEGO HANGOOV HENDEDOON HODVING LOCAN MO

DAVIESS, HANCOCK, HENDERSON, HOPKINS, LOGAN, MCLEAN, MUHLENBERG, OHIO, TODD, UNION & WEBSTER COUNTIES:

	Rates	Fringes
PLUMBER/PIPEFITTER	.\$ 31.54	14.78
TEAM0089-003 03/30/2014		

ALLEN, BUTLER, EDMONSON, LOGAN, SIMPSON & WARREN COUNTIES

	Rates	Fringes
Truck drivers: Zone 1:		
Group 1	\$ 19.76 \$ 19.84	17.83 17.83 17.83

GROUP 1 - Greaser; Tire Changer

GROUP 2 - Truck Mechanic; Single Axle Dump; Flat Bed; All Terrain Vehicles when used to haul materials; Semi Trailer or Pole Trailer when used to pull building materials and equipment; Tandem Axle Dump; Driver of Distributors

GROUP 3 - Mixer All Types

GROUP 4 - Winch and A-Frame when used in transporting materials; Ross Carrier; Fork Lift when used to transport building materials; Driver on Pavement Breaker; Euclid and Other Heavy Earth Moving Equipment; Low Boy; Articulator Cat; Five Axle Vehicle

TEAM0215-003 03/31/2013

DAVIESS, HANCOCK, HENDERSON, HOPKINS, MCLEAN, MUHLENBERG, OHIO & WEBSTER COUNTIES

	Rates	Fringes
TRUCK DRIVER		
Group 1	\$ 20.93	16.85
Group 2	\$ 21.16	16.85
Group 3	\$ 21.23	16.85
Group 4	\$ 21.24	16.85

GROUP 1: Greaser, Tire Changer

GROUP 2: Truck Mechanic

GROUP 3: Single Axle Dump; Flat Bed; All Terrain Vehicle when used to haul materials; Semi Trailer or Pole Trailer when used to pull building materials and equipment; Tandem Axle Dump; Driver of Distributors; Mixer All Types

GROUP 4: Euclid and other heavy earth moving equipment; Low Boy; Articulator Cat; 5 Axle Vehicle; Winch and A- Frame when used in transporting materials; Ross Carrier; Fork Lift when used to transport building materials; Driver on Pavement Breaker

TEAM0236-001 03/31/2013

BALLARD, CALDWELL, CALLOWAY, CARLISLE, CHRISTIAN, CRITTENDEN, FULTON, GRAVES, HICKMAN, LIVINGSTON, LYON, MARSHALL,

MCCRACKEN, TODD & TRIGG COUNTIES

1	Rates	Fringes
TRUCK DRIVER		
Group 1\$	19.38	16.85
Group 2\$	19.56	16.85
Group 3\$	19.56	16.85
Group 4\$	19.66	16.85
Group 5\$	19.64	16.85

GROUP 1: Greaser, Tire Changer

GROUP 2: Truck Mechanic

GROUP 3: Single Axle Dump; Flat Bed; All Terrain Vehicle when used to haul materials; Semi Trailer or Pole Trailer when used to pull building materials and equipment; Tandem Axle Dump; Drivers of Distributors

GROUP 4: Euclid and other heavy earth moving equipment; Low Boy; Articulator Cat; Five Axle Vehicle; Winch and A-Frame when used in transporting materials; Ross Carrier

GROUP 5: Mixer All Types

WELDERS - Receive rate prescribed for craft performing operation to which welding is incidental.

Unlisted classifications needed for work not included within the scope of the classifications listed may be added after award only as provided in the labor standards contract clauses (29CFR 5.5 (a) (1) (ii)).

The body of each wage determination lists the classification and wage rates that have been found to be prevailing for the cited type(s) of construction in the area covered by the wage determination. The classifications are listed in alphabetical order of "identifiers" that indicate whether the particular rate is a union rate (current union negotiated rate for local), a survey rate (weighted average rate) or a union average rate (weighted union average rate).

Union Rate Identifiers

A four letter classification abbreviation identifier enclosed in dotted lines beginning with characters other than "SU" or "UAVG" denotes that the union classification and rate were prevailing for that classification in the survey. Example: PLUM0198-005 07/01/2014. PLUM is an abbreviation identifier of

the union which prevailed in the survey for this classification, which in this example would be Plumbers. 0198 indicates the local union number or district council number where applicable, i.e., Plumbers Local 0198. The next number, 005 in the example, is an internal number used in processing the wage determination. 07/01/2014 is the effective date of the most current negotiated rate, which in this example is July 1, 2014.

Union prevailing wage rates are updated to reflect all rate changes in the collective bargaining agreement (CBA) governing this classification and rate.

Survey Rate Identifiers

Classifications listed under the "SU" identifier indicate that no one rate prevailed for this classification in the survey and the published rate is derived by computing a weighted average rate based on all the rates reported in the survey for that classification. As this weighted average rate includes all rates reported in the survey, it may include both union and non-union rates. Example: SULA2012-007 5/13/2014. SU indicates the rates are survey rates based on a weighted average calculation of rates and are not majority rates. LA indicates the State of Louisiana. 2012 is the year of survey on which these classifications and rates are based. The next number, 007 in the example, is an internal number used in producing the wage determination. 5/13/2014 indicates the survey completion date for the classifications and rates under that identifier.

Survey wage rates are not updated and remain in effect until a new survey is conducted.

Union Average Rate Identifiers

Classification(s) listed under the UAVG identifier indicate that no single majority rate prevailed for those classifications; however, 100% of the data reported for the classifications was union data. EXAMPLE: UAVG-OH-0010 08/29/2014. UAVG indicates that the rate is a weighted union average rate. OH indicates the state. The next number, 0010 in the example, is an internal number used in producing the wage determination. 08/29/2014 indicates the survey completion date for the classifications and rates under that identifier.

A UAVG rate will be updated once a year, usually in January of each year, to reflect a weighted average of the current negotiated/CBA rate of the union locals from which the rate is based.

WAGE DETERMINATION APPEALS PROCESS

- 1.) Has there been an initial decision in the matter? This can be:
- * an existing published wage determination

- * a survey underlying a wage determination
- * a Wage and Hour Division letter setting forth a position on a wage determination matter
- * a conformance (additional classification and rate) ruling

On survey related matters, initial contact, including requests for summaries of surveys, should be with the Wage and Hour Regional Office for the area in which the survey was conducted because those Regional Offices have responsibility for the Davis-Bacon survey program. If the response from this initial contact is not satisfactory, then the process described in 2.) and 3.) should be followed.

With regard to any other matter not yet ripe for the formal process described here, initial contact should be with the Branch of Construction Wage Determinations. Write to:

Branch of Construction Wage Determinations Wage and Hour Division U.S. Department of Labor 200 Constitution Avenue, N.W. Washington, DC 20210

2.) If the answer to the question in 1.) is yes, then an interested party (those affected by the action) can request review and reconsideration from the Wage and Hour Administrator (See 29 CFR Part 1.8 and 29 CFR Part 7). Write to:

Wage and Hour Administrator U.S. Department of Labor 200 Constitution Avenue, N.W. Washington, DC 20210

The request should be accompanied by a full statement of the interested party's position and by any information (wage payment data, project description, area practice material, etc.) that the requestor considers relevant to the issue.

3.) If the decision of the Administrator is not favorable, an interested party may appeal directly to the Administrative Review Board (formerly the Wage Appeals Board). Write to:

Administrative Review Board U.S. Department of Labor 200 Constitution Avenue, N.W. Washington, DC 20210

4.) All decisions by the Administrative Review Board are final.

END OF GENERAL DECISION

Fringe benefit amounts are applicable for all hours worked except when otherwise noted.

These rates are listed pursuant to the Kentucky Determination No. CR-16-I-HWY dated July 1, 2016.

No laborer, workman or mechanic shall be paid at a rate less than that of a Journeyman except those classified as bona fide apprentices.

Apprentices or trainees shall be permitted to work as such subject to Administrative Regulations adopted by the Commissioner of Workplace Standards. Copies of these regulations will be furnished upon request from any interested person.

Before using apprentices on the job the contractor shall present to the Contracting Officer written evidence of registration of such employees in a program of a State apprenticeship and training agency approved and recognized by the U. S. Bureau of Apprenticeship and Training. In the absence of such a State agency, the contractor shall submit evidence of approval and registration by the U. S. Bureau of Apprenticeship and Training.

The contractor shall submit to the Contracting Officer, written evidence of the established apprenticeship-journeyman ratios and wage rates in the project area, which will be the basis for establishing such ratios and rates for the project under the applicable contract provisions.

TO: EMPLOYERS/EMPLOYEES

PREVAILING WAGE SCHEDULE:

The wages indicated on this wage schedule are the least permitted to be paid for the occupations indicated. When an employee works in more than one classification, the employer must record the number of hours worked in each classification at the prescribed hourly base rate.

OVERTIME:

Overtime is to be paid after an employee works eight (8) hours a day or forty (40) hours a week, whichever gives the employee the greater wages. At least time and one-half the base rate is required for all overtime. A laborer, workman or mechanic and an employer may enter into a written agreement or a collective bargaining agreement to work more than eight (8) hours a calendar day but not more than ten (10) hours a calendar day for the straight time hourly rate. Wage violations or questions should be directed to the designated Engineer or the undersigned.

Director Division of Construction Procurement Frankfort, Kentucky 40622 502-564-3500

PART IV

INSURANCE

INSURANCE

The Contractor shall procure and maintain the following insurance in addition to the insurance required by law:

- 1) Commercial General Liability-Occurrence form not less than \$2,000,000 General aggregate, \$2,000,000 Products & Completed Aggregate, \$1,000,000 Personal & Advertising, \$1,000,000 each occurrence.
- 2) Automobile Liability- \$1,000,000 per accident
- 3) Employers Liability:
 - a) \$100,000 Each Accident Bodily Injury
 - b) \$500,000 Policy limit Bodily Injury by Disease
 - c) \$100,000 Each Employee Bodily Injury by Disease
- 4) The insurance required above must be evidenced by a Certificate of Insurance and this Certificate of Insurance must contain one of the following statements:
 - a) "policy contains no deductible clauses."
 - b) "policy contains _____ (amount) deductible property damage clause but company will pay claim and collect the deductible from the insured."
- 5) KENTUCKY WORKMEN'S COMPENSATION INSURANCE. The contractor shall furnish evidence of coverage of all his employees or give evidence of self-insurance by submitting a copy of a certificate issued by the Workmen's Compensation Board.

The cost of insurance is incidental to all contract items. All subcontractors must meet the same minimum insurance requirements.

PART V

BID ITEMS

Contract ID: 162244 Page 78 of 78

162244

PROPOSAL BID ITEMS

Report Date 8/1/16

Page 1 of 1

Section: 0001 - PAVING

LINE	BID CODE	ALT	DESCRIPTION	QUANTITY	UNIT	UNIT PRIC	FP	AMOUNT
0010	00001		DGA BASE	985.00	TON		\$	
0020	00190		LEVELING & WEDGING PG64-22	1,358.00	TON		\$	
0030	00301		CL2 ASPH SURF 0.38D PG64-22	2,640.00	TON		\$	
0040	02562		TEMPORARY SIGNS	410.00	SQFT		\$	
0050	02650		MAINTAIN & CONTROL TRAFFIC	1.00	LS		\$	
0060	02676		MOBILIZATION FOR MILL & TEXT	1.00	LS		\$	
0070	02677		ASPHALT PAVE MILLING & TEXTURING	45.00	TON		\$	
0800	06510		PAVE STRIPING-TEMP PAINT-4 IN	15,000.00	LF		\$	
0090	06514		PAVE STRIPING-PERM PAINT-4 IN	25,250.00	LF		\$	
0100	06568		PAVE MARKING-THERMO STOP BAR-24IN	21.00	LF		\$	

Section: 0002 - DEMOBILIZATION

LINE	BID CODE	ALT DESCRIPTION	QUANTITY	UNIT	UNIT PRIC	FP	AMOUNT
0110	02569	DEMOBILIZATION	1.00	LS		\$	